CONSTRAINTS ON THE HADRONIC CONTENT OF GAMMA RAY BURSTS

Lee Yacobi

Department of Physics, Technion, Israel

DAFNE GUETTA

Osservatorio astronomico di Roma, v. Frascati 33, 00040 Monte Porzio Catone, Italy Department of Physics Optical Engineering, ORT Braude, P.O. Box 78, Carmiel, Israel and Department of Physics, Technion, Israel

Ehud Behar

Department of Physics, Technion, Israel Draft version October 29, 2018

ABSTRACT

The IceCube high-energy neutrino telescope has been collecting data since 2006. Conversely, hundreds of Gamma Ray Bursts (GRBs) have been detected by the GBM on board Fermi, since its launch in 2008. So far no neutrino event has been associated with a GRB, despite many models predicting the generation of high energy neutrinos through GRB photon interaction with PeV protons in the GRB jet. We use the non-detection of neutrinos to constrain the hadronic content of GRB jets independent of jet model parameters. Assuming a generic particle spectrum of $E^{-\alpha}$ with $\alpha = 2$, we find that the ratio of the energy carried by pions to that in electrons has to be small $f_{\pi}/f_e \lesssim 0.24$ at 95% confidence level. A distribution of spectral slopes can lower f_{π}/f_e by orders of magnitude. Another limit, independent of neutrinos, is obtained if one ascribes the measured Fermi/LAT GeV gamma-ray emission to pair-photon cascades of high-energy photons resulting from (the same photon-hadronic interactions and subsequent) neutral pion decays. Based on the generally observed MeV to GeV GRB fluence ratio of ≈ 10 , we show that $f_{\pi}/f_e \lesssim 0.3$. In some bursts, where this ratio is as low as unity, $f_{\pi}/f_e \lesssim 0.03$. These findings add to the mounting doubts regarding the presence of PeV protons in GRB jets.

Keywords: Gamma-ray: bursts, Neutrinos

1. INTRODUCTION

Gamma Ray Bursts (GRBs) are powerful explosions, and are among the highest-redshift point sources observed. The most common phenomenological interpretation of these cosmological sources is through the so called fireball model (Piran 2000; Mészáros 1999, 2006). In this model, part of the energy is carried out (e.g., from a collapsed star) by hadrons at highly-relativistic energies, some of which is dissipated internally and eventually radiated as γ -rays by synchrotron and inverse-Compton emission by shock-accelerated electrons. As the fireball sweeps up ambient material, it energizes the surrounding medium through, e.g., forward shocks, which are believed to be responsible for the longer-wavelength afterglow emission (Mészáros 1999).

If the GRB jet comprises PeV protons, it should produce energetic neutrinos through photon-hadron interactions. The photons for this process can be supplied by the GRB gamma rays during its prompt phase, or during the afterglow phase (Waxman & Bahcall 1997; Dermer 2002). These would lead to the production of charged pions, which subsequently decay to produce neutrinos. Within this picture, GRBs should produce neutrinos with energies of ~ 100 TeV (observed frame) from the same region in which the GRB photons are produced (Guetta et al. 2001). These neutrinos, if present, could be readily detected. Hence, the detectability of TeV to PeV neutrinos depends on the presence of (>) PeV protons and on the efficiency at which their energy is converted into neutrinos, as compared to how much of the energy is in electrons, which is manifested primarily in the prompt GRB photon emission.

The high-energy neutrinos from GRBs should be detected by large neutrino telescopes, such as IceCube and in the future KM3NeT¹. IceCube, is a Cherenkov detector (Halzen & Klein 2010) with photomultipliers (PMTs) at depths between 1450 and 2450 meters in the Antarctic ice designed specifically to detect neutrinos at TeV-PeV energies. Since May 2011 (Aartsen et al. 2013a), IceCube has been working with a full capacity of 86 strings (IC86). Since GRB neutrino events need to be correlated both in time and in direction with the gamma-rays, they are sought after in small angular and short time windows. In this context, IceCube has recently developed a powerful model-independent analysis tool for neutrinos detection, which is coincident in direction and in time to within 1,000 seconds with GRB flares reported by the gamma ray satellites. IceCube reported no detection of any GRB-associated neutrino in a data set taken from April 2008 to May 2010 (Abbasi et al. 2012); None of the high energy neu-

¹ http://km3net.org/home.php

trinos reported for the next two years (Aartsen et al. 2013b) is GRB-associated either, and as far as we know no neutrino event has been associated with any GRB to date. This non-detection is in conflict with earlier models (Waxman & Bahcall 1997; Rachen & Mészáros 1998; Guetta et al. 2004; Ahlers et al. 2011; He et al. 2012), all of which predicted the detection of approximately ten GRB neutrinos by IceCube during this period. Those earlier estimates were largely calibrated based on the fireball hypothesis, and were motivated by the assumption that UHECRs are produced primarily by GRBs. The IceCube results thus appear to rule out GRBs as the main sources of UHECRs (Ahlers et al. 2011; Abbasi et al. 2012). This implies either that GRBs do not have the (>)PeV protons, hypothesized in the fireball model, or that the efficiency of neutrino production from these protons is much lower than had been estimated (Baerwald et al. 2011; Hümmer et al. 2012; Zhang & Kumar 2012).

In this paper, we use the data from the GRB Monitor (GBM) on board Fermi to calibrate the photon (representing electrons) energy content of the GRB jet. Subsequently, we compare this with the upper limit on proton (turned pion) energy content, given the non-detection of GRB neutrinos. Furthermore, the first catalog of the Large Area Telescope (LAT) on board Fermi includes 35 GRBs with gamma ray emission above 100 GeV (Ackermann et al. 2013). Several models have been proposed to explain this high energy emission (Mészáros 1999; Guetta & Granot 2003; Guetta, Pian, & Waxman 2011) including hadronic models (Gupta & Zhang 2007; Böttcher & Dermer 2000). The same photon-hadron process that produces the charged pions and subsequently the 100 TeV neutrinos, would also generate neutral pions that decay to photons of similar energy. These high-energy photons have been hypothesized to cascade through pair production processes down to the GeV regime, where they can escape the jet and be observed by LAT. Within this scenario, we use the observed GeV burst fluence to put another upper limit on the energy content of the protons in the jet.

2. Methodology

In a relativistic outflow (fireball), the energy carried by the hadrons can be dissipated internally, or through interactions with ambient matter. Thus, a substantial part of the bulk kinetic energy is converted to internal energy, which is then distributed between electrons, protons and the magnetic field. We denote the ratio between the energy carried by electrons and that of the protons as f_e . If the plasma is in equipartition, $f_e \approx 1$, but in our analysis this is not a requirement. The internally accelerated electrons presumably are responsible for the keV-MeV photons observed in the GRB, which are emitted through synchrotron or inverse Compton processes. The measured GBM burst fluence is, thus, proportional to the energy carried by electrons.

Accelerated protons may interact with these ($\sim MeV$) photons to produce pions via the Delta resonance,

$$p + \gamma \to \Delta^+ \to \begin{cases} n + \pi^+ \\ p + \pi^0 \end{cases}$$
 (1)

The branching ratios for π^+ and π^0 production in

this process are 1/3 and 2/3, respectively. Taking into account higher-energy resonances, this interaction could lead to a higher yield of charged pions (Waxman & Bahcall 1997; Hümmer et al. 2010). The π^0 decays to two photons, which are discussed below in Sec. 2.2. The associated proton may interact with the photons to produce secondary pions, which could increase the expected neutrino flux from the GRB, but we neglect these here. Including them would only tighten the constraints on the hadronic content that we derive below from the non-detection of neutrinos. The charged pion decays to produce e and μ neutrinos and anti-neutrinos:

$$\pi^+ \to e^+ + \nu_e + \nu_\mu + \bar{\nu}_\mu \tag{2}$$

The energy in this decay is split about evenly between the products, i.e. 3/4 of the π^+ energy goes to neutrinos.

2.1. Neutrino Fluence Estimate

Although IceCube can detect neutrinos of all flavors (Halzen & Klein 2010), it is most sensitive to tracks produced by ν_{μ} . On the other hand, the atmospheric background of ν_{μ} is very high, which calls for the exploitation of shower events of ν_e and ν_{τ} (Halzen & Klein 2010; Aartsen et al. 2013b). However, within the short time window of an individual GRB, IceCube is essentially background-free. In other words, a muon track of sufficiently high energy that is associated in direction and in time with a GRB would most surely be a real detection. This allows IceCube to exploit its high effective area for ν_{μ} events, without the downside of the ν_{μ} background. Allowing for effective neutrino oscillations, which results in an equal flux of the three flavors at the detector, and since in point source searches the detector is about 10 times more sensitive to ν_{μ} than to the other flavors, Ice-Cube can be expected to detect 1/3 of the neutrinos, and hence 1/4 of the π^+ energy in the form of ν_{μ} .

Denoting the fraction of proton energy that goes into pions as f_{π} , the fraction of proton energy that ends up in neutrinos is consequently $f_{\pi}/4$. Simulations by Guetta et al. (2001) suggest that $f_{\pi} \approx 0.2$. It has been suggested that if the resulting neutron (equation 1) remains in the plasma, f_{π} can be much higher (Baerwald et al. 2013). However, in this work we leave f_{π} as a free parameter and attempt to constrain it from the IceCube results. One can now relate the hadron energy content of the GRB jet to that of the gamma ray emitting electrons through the ratio f_{π}/f_e .

The GRB fluence serves as a proxy of the electron energy in the jet. The electrons are assumed to follow a power-law energy distribution with a spectral slope of α , namely $dN_e/dE_e \propto E_e^{-\alpha}$. Noting that the prompt GRB energy fluence measured in the MeV (GBM) band, $F_{\rm GBM}$, is due only to the electron population in a limited energy range $E_{e,\rm min} - E_{e,\rm max}$, one can write:

$$F_{\rm GBM} \propto \int_{E_{e,\rm min}}^{E_{e,\rm max}} E_e^{1-\alpha} dE_e \tag{3}$$

Assuming the electrons, protons, and thus (pions and) neutrinos all adhere to the same slope, and that all their energies range the same number of decades, the ν_{μ} energy fluence of a GRB, F_{ν} , can be directly related to $F_{\rm GBM}$ through:

$$F_{\nu} = \frac{1}{12} \frac{f_{\pi}}{f_e} \frac{2 - \alpha}{E_{e,\text{max}}^{2-\alpha} - E_{e,\text{min}}^{2-\alpha}} F_{\text{GBM}}$$
(4)

What is the neutrino spectral slope? $\alpha = 2$ is motivated by Fermi acceleration, as well as by the Ice-Cube measured slope for diffuse neutrinos (Aartsen et al. 2013b). An independent indication of the slope could come from the photon (GRB) spectra. However, the relation between the photon and neutrino spectral slopes is not totally clear. While Waxman & Bahcall (1997) assume they are the same, more detailed fireball models use more parameters to relate the two (Guetta et al. 2004; Becker et al. 2010). Since we wish to avoid model-dependent assessments, we limit ourselves to the generic slope of $\alpha = 2$. In Section 3.3, we will discuss the scenario of a neutrino power-law that deviates from the canonical -2 slope.

In the limit of $\alpha = 2$, equation (4) provides a simple expression for F_{ν} :

$$F_{\nu} = \frac{1}{12} \frac{f_{\pi}}{f_e} \frac{F_{\rm GBM}}{\ln 10}$$
(5)

which is conveniently independent of $E_{e,\max}$, $E_{e,\min}$. The factor of ln 10 is due to the fact that the GBM band is roughly two decades of photon energy from 0.01 MeV to 1 MeV, which arises from only one decade of electrons energy (i.e., $E_{e,\max}/E_{e,\min} = 10$), since the energy of photons emitted by both synchrotron and inverse Compton scale as E_e^2 . $F_{\text{GBM}}/(f_e \ln 10)$ in equation (5) merely represents the total energy in protons. Using equation (5), the neutrino number fluence is:

$$\frac{dN_{\nu}}{dE_{\nu}dA} = \frac{1}{12} \frac{f_{\pi}}{f_e} \frac{F_{\rm GBM}}{\ln 10} E_{\nu}^{-2} \tag{6}$$

Employing the IceCube effective area curves $A_{\text{eff}}(E_{\nu})$ as a function of declination, we can now estimate the number N_{ν} of neutrinos expected to be detected by Ice-Cube for each individual GRB, and as a function of the single parameter f_{π}/f_e representing the hadronic fraction in the GRB jet:

$$N_{\nu} = \frac{1}{12} \frac{f_{\pi}}{f_e} \frac{F_{\text{GBM}}}{\ln 10} \int A_{\text{eff}}(E_{\nu}) E_{\nu}^{-2} dE_{\nu}$$
(7)

In Figure 1, we plot the effective area curves of the complete IC86 array for point source detection of ν_{μ} (A. Karle, J. Feintzeig, private communications). The efficiency of detecting ν_e and ν_{τ} from a point source is much smaller, and we neglect it here.

The IceCube effective area curves for negative declinations (overhead at the South Pole) continue to rise with neutrino energy. However, given the declining energy spectrum (equation 6), the most GRB neutrinos are expected in IceCube around 30 TeV. This is demonstrated in Figure 2, where the IceCube effective area is averaged over declination and the expected number of neutrinos per logarithmic energy bin is plotted, assuming an E_{ν}^{-2} spectrum. Spectra that are markedly different could produce neutrinos at much higher energies (e.g., Razzaque 2013). IceCube is even more sensitive to those, if they exist.

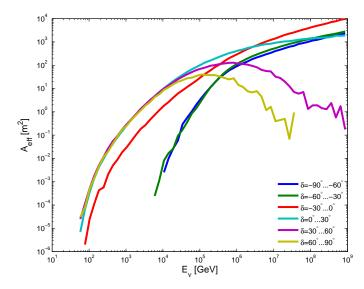


Figure 1. Effective area of the complete IC86 for ν_{μ} point sources versus neutrino energy (A. Karle, J. Feintzeig, private communications). Different declinations (δ) on the sky are plotted separately.

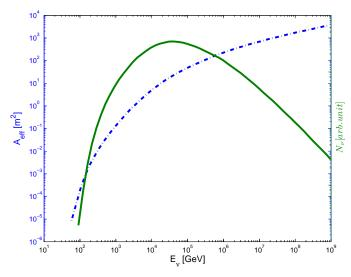


Figure 2. Effective area (dashed curve) of the complete IC86 for ν_{μ} point sources versus neutrino energy averaged over declination (see Fig. 1) and the expected energy distribution of detected neutrinos given an E_{ν}^{-2} source spectrum (solid curve).

Finally, in addition to the estimate for each GRB, we can obtain the total number of neutrinos expected from the full sample of GBM GRBs, by using their co-added fluences in equation (7).

2.2. GeV Photon Fluence Estimate

The photons resulting from π^0 decay, according to some models, cascade through pair production processes down to GeV energies at which point they can escape the jet. These photons can be detected by LAT, whose sensitivity ranges from 0.02 - 300 GeV (Atwood et al. 2009). They would add to any other electron emission at these energies if present. Recall that 2/3 of pions produced by the photon-hadron interactions (equation 1) are π^0 . For a spectral slope of $\alpha = 2$, and by analogy to equation (5), their (maximal) expected contribution to the

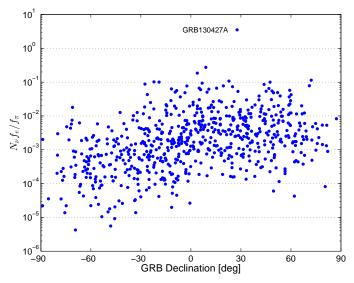


Figure 3. Expected number of ν_{μ} from all of the GBM detected GRBs between 2011, Jun and 2014, Feb, as a function of declination, and factored by the unknown electron to pion energy ratio f_e/f_{π} . Note the reduced ν_{μ} numbers at low southern declinations where the effective area for TeV energies is smallest (Fig. 2).

fluence measured by LAT would be:

$$F_{\gamma}^{\pi^{0}} = \frac{2}{3} \frac{f_{\pi}}{f_{e}} \frac{F_{GBM}}{\ln 10} \tag{8}$$

If the spectral slope α deviates from 2, the more general factor needs to be used here (c.f., equations 4) instead of ln 10. The cascade products would, thus, carry out from the GRB most of the energy that was initially in protons. Additional GeV photon fluence $F_{\gamma}^{\pi^+}$ could arise from the positrons produced in the charged pion decay (equation 2) that takes about 1/4 of the π^+ energy, or 1/12 of the total pion energy

$$F_{\gamma}^{\pi^{+}} = \frac{1}{12} \frac{f_{\pi}}{f_{e}} \frac{F_{GBM}}{\ln 10} \tag{9}$$

Finally, the original electrons in the jet may also emit GeV photons with fluence F_{γ}^{e} . Accounting for all of these potential GeV photon emission processes, one can express, most generally, the total LAT fluence as:

$$F_{\rm LAT} = F_{\gamma}^{\pi^0} + F_{\gamma}^{\pi^+} + F_{\gamma}^e = \frac{3}{4} \frac{f_{\pi}}{f_e} \frac{F_{GBM}}{\ln 10} + F_{\gamma}^e \qquad (10)$$

The hadronic contribution of the detected LAT fluence is the first term on the right hand side of equation (10), which allows us to write the hadronic fraction of the LAT fluence as:

$$f_{\text{Had}} = \frac{3}{4\ln 10} \frac{f_{\pi}}{f_e} \frac{F_{\text{GBM}}}{F_{\text{LAT}}}$$
(11)

The actual contribution of the hadrons to the GeV emission is model dependent. However, an absolute upper limit to this contribution is $f_{\text{Had}} \leq 1$. Since both F_{GBM} and F_{LAT} are measured quantities, equation (11) provides an absolute upper limit to f_{π}/f_e .

3. Results

3.1. Constraints from IceCube Non-Detection

We use equation (7) to estimate the expected number of neutrinos from each GRB based on its declination. For this, we take the fluence of all 668 GRBs between 2011 Jun - 2014 May, from the GBM burst catalog², co-temporal with the running of IC86. For simplicity, at this point, we assume the neutrino spectrum has a standard spectral slope of -2, e.g. the neutrino spectrum is that of equation (6). The expected number of IceCube ν_{μ} events factored by the electron to pion energy ratio in the jet, namely $N_{\nu}(f_e/f_{\pi})$, is plotted in Figure 3 versus declination. Note the exceptionally bright GRB130427A, whose favorable declination of 27.7°, yields 3.5 expected ν_{μ} neutrinos for f_e/f_{π} of unity, which is an order of magnitude more than any other GRB. The lack of detected neutrinos from GRB130427A was recently discussed by Gao et al. (2013) in the context of the physical jet parameters.

The IceCube non-detection of neutrinos during the GRB130427A time window constrains the ratio of f_{π}/f_e . Using Bayesian statistics, Astone & Pizzella (2000) propose that with no background, a non-detection implies an interval of 0 - N neutrinos at a confidence-level-equivalent(CL) of $1 - e^{-N}$. For a 95% CL, N = 3. Consequently, GRB130427A alone implies $N_{\nu}(f_e/f_{\pi}) < 3(f_e/f_{\pi})$ at 95% CL. Or, $f_{\pi}/f_e \lesssim 0.85$ at 95% CL, and $f_{\pi}/f_e \lesssim 0.35$ at 68% CL. This limit can be tightened, if we take into account that no neutrinos were detected from any GRB in Figure 3. The total expected ν_{μ} counts over the 36 months period from all 668 GRBs combined increases the expected counts by (only) 146% over that of GRB130427A, i.e. $N_{\nu}(f_e/f_{\pi}) = 8.7$, leading to a stricter constraint of $f_{\pi}/f_e < 0.35 (0.12)$ at 95% (68%) CL.

A reasonable next step would be to include in the above analysis also the non-detection of GRB neutrinos since the IceCube 2008-2009 season (Abbasi et al. 2012). This exercise is somewhat complicated by the gradual increase in number of strings (i.e., effective area), and varying operation periods in each season. Nonetheless, the operation-period weighted sum of the IceCube seasonal effective area, based on Aartsen et al. (2013a), suggests that the five seasons before IceCube's completion are roughly equivalent to 788 days or ~ 26 months of operation with 86 strings. The estimated IC86 equivalent periods are listed in Table 1. We now assume that the GRB occurrence over these years is the same as during the IC86 36 months sample, but excluding the anomalously bright GRB130427A, i.e., $N_{\nu} = 5.2(f_e/f_{\pi})$ (c.f., 8.7 with GRB130427A) ν_{μ} events are anticipated over 36 months. Thus, for 26 months we anticipate $N_{\nu}(f_e/f_{\pi}) = 3.7$ (to be added to the 8.7). All in all, the constraint on the hadronic component in GRB jets over the operation period of IceCube since 2008 improves to $f_{\pi}/f_e < 3/12.4 \approx 0.24 (0.08)$ at 95% (68%) CL. Note that for a branching ratio more favorable of charged pions in equation 1, e.g. 1/2 and 1/2 (Waxman & Bahcall 1997) instead of 1/3 and 2/3, all of these constraints would be stronger, reducing f_{π}/f_e by a factor of 3/2.

3.2. Constraints from LAT Fluence

² http://heasarc.gsfc.nasa.gov/W3Browse/fermi/fermigbrst.html

Season	# Strings	A_{eff}	Period	IC86 equivalent
		(% of IC86)	(days)	(days)
2011-2014	86	100	1096	1096
2010-2011	79	90	316	284.4
2009-2010	59	80	348	278.4
2008-2009	40	60	375	225
Total				1884

Table 1 IceCube seasons

The most conservative estimation for the hadronic contribution to the GeV photon fluence measured by LAT is $f_{\text{Had}} \leq 1$, i.e. all LAT fluence is hadronic (via pairphoton cascades). Using the typical ratio $F_{\rm GBM}/F_{\rm LAT} \approx$ 10 (Ackermann et al. 2013) in equation (11) we can constrain the typical GRB hadronic fraction to be $f_{\pi}/f_e \lesssim$ 0.3. For LAT detected bursts, as with the neutrinos, this analysis can be carried out for each individual GRB. In the extreme cases, where $F_{\text{GBM}}/F_{\text{LAT}}$ is lowest, of the order of unity, for example GRB 090510 and GRB 080916C (Ackermann et al. 2013), the constrain on the hadronic fraction is strongest, i.e., $f_{\pi}/f_e \lesssim 0.03$. Specifically for the bright GRB130427A $F_{\rm GBM}/F_{\rm LAT} \approx 5$, which yields $f_{\pi}/f_e \lesssim 0.15$. For a branching ratio less favorable for π^0 in equation 1, e.g. 1/2 and 1/2 (Waxman & Bahcall 1997) instead of 1/3 and 2/3, this constrain would be weaker, increasing all the above values of f_{π}/f_e by a factor of 3/2.

Note that the constraint from LAT on $f_{\pi}/f_e \lesssim 0.15$ for GRB 130427A appears to be tighter than that from the non-detection of neutrinos $(f_{\pi}/f_e \lesssim 0.85, \text{Sec. 3.1})$. However, the LAT constrain relies on the assumption that all π^0 energy cascades down to GeV photons, while the neutrino constraint assumes nothing but that charged pions are produced in the jet.

3.3. Dependence on Spectral Slope

In this section, we analyze the sensitivity of the number of GRB neutrinos $N_{\nu}(f_e/f_{\pi})$ expected from the analysis in Sec. 3.1 to the assumed neutrino spectral slope α . Therefore, we repeat the analysis for the number of neutrinos expected from GRB 130427A with varying spectral slopes. Instead of the simple expression for N_{ν} obtained in equation (5), we need to use the more general form of equation (3). As before, we assume all particles (protons, electrons, neutrinos) have the same spectral slope. Equation (7) thus obtains the more general form of:

$$N_{\nu} = \frac{1}{4} \frac{f_{\pi}}{f_e} \frac{(2-\alpha)}{E_{e,\max}^{2-\alpha} - E_{e,\min}^{2-\alpha}} F_{\text{GBM}} \int A_{\text{eff}}(E_{\nu}) E_{\nu}^{-\alpha} dE_{\nu}$$
(12)

The number of expected neutrinos in Eq. 12 now depends on $E_{e,\max}$ and $E_{e,\min}$, as opposed to the special case of $\alpha = 2$ (c.f., equation 7). We retain the singledecade electron energy window $E_{e,\max}/E_{e,\min} = 10$, which still corresponds to the two decades of photon energy detected by GBM (Sec. 2.1). It is less clear what should be assumed for $E_{e,\max}$ and $E_{e,\min}$, as the energy of electrons producing the GBM (MeV) photons strongly depends on the mechanism, whether synchrotron or inverse Compton, and on the energy density of the magnetic field or seed photons, respectively. We therefore test a range of electron energies for slope parameters

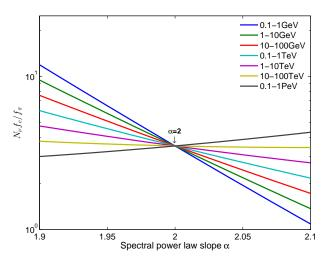


Figure 4. Expected number of nuctrinos from GRB 130427A as a function of the spectral slope α , factored by the unknown electron to pion energy ratio f_e/f_{π} , and for a range of gamma-ray emitting electron energies as represented by the different colors.

 $1.9 < \alpha < 2.1$. The results are plotted in Fig. 4. It can be seen that the expected number of neutrinos $N_{\nu}(f_e/f_{\pi})$ is rather sensitive to the spectral slope, and can vary by up to an order of magnitude for $1.9 < \alpha < 2.1$ (Figure 4), especially for low electron energies of ~ GeV. If the electron energies are much higher, namely TeV and above, the constrain on f_{π}/f_e would depend more weakly on the assumed spectral slope.

From Fig. 4, it is clear that the expected number of neutrinos can vary dramatically even if the spectral slope is only slightly different than $\alpha = 2$. Since there could be a distribution of neutrino slopes around $\alpha = 2$, some of them would necessarily produce appreciably higher numbers than the values plotted in Fig. 3. In that sense, our estimates above are the most conservative.

In order to further demonstrate the dependence on α , we computed $N_{\nu}(f_e/f_{\pi})$ for the 250 individual bursts whose photon spectral index is given in the GBM catalog. For this purpose, we assume that the neutrino spectral index is the power law spectral index of the GRB (Waxman & Bahcall 1999). Since on average, the measured slope in this sample is $< \alpha > \approx 1.5$, the expected number of neutrinos increases by orders of magnitude compared to our previous estimate. For example, if the GRBs are emitted by electrons in the 10 - 100 GeV range (Bosnjak et al. 2009, see Fig. 4 above), $N_{\nu}(f_e/f_{\pi})$ in this limited sample increases from ~ 2 to ~ 770 . The results for each individual GRB are plotted in Fig. 5, which shows many GRBs yielding high values of $N_{\nu}(f_e/f_{\pi})$, and thus tightening the upper limit on the f_{π}/f_e by more than two orders of magnitude.

The precise neutrino numbers here depend strongly on the prescription for assigning a spectral slope to the neutrinos and on the chosen electron energy range, while the previous estimate with $\alpha = 2$ depends only on the total GRB fluence F_{GBM} . Most importantly, any distribution of neutrino slopes around $\alpha = 2$ would result in a huge increase in the number of predicted neutrinos, and make the contrast with the non-detection even starker.

4. CONCLUSIONS

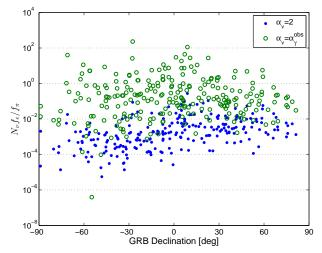


Figure 5. Expected number of ν_{μ} from 250 GBM detected GRBs, which have a measured spectral slope, as a function of declination, and factored by the unknown electron to pion energy ratio f_e/f_{π} . The neutrino spectral slope is assumed to be that of the photons.

We find that both the non-detection of any neutrinos from GRBs and the observed GeV GRB fluence point consistently to a low hadronic energy fraction in the GRB jet. More quantitatively, the lack of detected neutrinos from Fermi/GBM GRBs since 2008 points to $f_{\pi}/f_e \lesssim 0.24$ with a 95% CL. As far as we know, this is the first time this fraction has been constrained from observations. These numbers hold for a canonical spec-tral slope of $F_{\nu} \propto E_{\nu}^{-2}$, which is expected from standard acceleration mechanisms and is consistent with the observed spectrum of diffuse neutrinos reported recently by the IceCube collaboration. Given that there could be a distribution of neutrino spectral slopes, the constrain on

 f_{π}/f_e would tighten, even by a few orders of magnitude. The obtained value of $f_{\pi}/f_e \leq 0.2$ is still consistent with the values of $f_e \approx 1$ (Waxman & Bahcall 1997), and of $f_{\pi} \approx 0.2$ (Guetta et al. 2001). More realistic models, however, that include the cooling of electrons in the GRB jet predict $f_e \ll 1$ (e.g., Gao et al. 2013). Given the limited efficiency of pion production, these models are in strong contrast with the current findings.

The observed LAT fluence from GRBs, independent of neutrino physics, provides on average a constrain of $f_{\pi}/f_e \lesssim 0.3$, which is consistent with the neutrino estimate. However, much more stringent limits of $f_{\pi}/f_e \lesssim 0.03$ are obtained for individual GRBs whose MeV (GBM) to GeV (LAT) fluence ratio is particularly low (≤ 1).

The presently found low hadronic fractions, along with the failure of GRBs to explain the observed UHECRs (Abbasi et al. 2012) contribute to the growing questions regarding the physical presence of PeV protons in GRBs. Ultimately, these protons would necessarily produce neutrinos that would need to be observed by IceCube. The longer IceCube goes without detecting a GRB neutrino, the constraint on f_{π}/f_e will tighten.

We thank Albrecht Karle and Jacob Feintzeig for providing the unpublished effective area curves and for most helpful discussions regarding the response of the Ice-Cube detector. We acknowledge useful comments on the manuscript from Charles Dermer, Hagar Landsman, Francis Halzen, Arnon Dar, and Demos Kazanas. This research is supported by the I-CORE program of the Planning and Budgeting Committee and the Israel Science Foundation (grant numbers 1937/12 and 1163/10), and by a grant from Israel's Ministry of Science and Technology. D.G. is supported by a grant from the U.S. Israel Binational Science Foundation.

REFERENCES

- Aartsen et al. 2013a, ApJ 779, 132
- Aartsen et al. 2013b, Science, 342, 6161
- Abbasi R. et al. 2012, Nature 484, 351.
- Ackermann, M. et al., 2013, ApJ 209, 11
- Ahlers M., Gonzalez-Garcia M. C., & Halzen F., Astroparticle Physics 2011, 35, 87.
- Astone P. & Pizzella G., Proceedings of the workshop on Confidence Limits, CERN REPORT 2000-005
- Atwood W.B. et al. 2009, ApJ 697, 1071
- Baerwald P., Hümmer S., & Winter W. 2011, Phys. Rev. D83, 067303
- Baerwald, M., Bustamante, M., & Winter, W. 2013, ApJ768 186 Becker, J. K. Halzen, F., Murchadha, A., & Olivo, M. 2010,
- ApJ721 1891
- Bosnjak, Z., Daigne, F., & Dubus, G. 2009, A&A, 498, 677
- Böttcher M. & Dermer C. D. 2000, Proceedings of the International School of Cosmic Ray Astrophysics 20th Anniversary, 11th Course. Held 15-23 July 1998 in Erice, Italy. Dermer, C. D. 2002, ApJ 574, 65.
- Gao, S., Kashiyama, K., & Mészáros, P. 2013 ApJ 772 L4
- Guetta, D., Spada M., & Waxman E. 2001, ApJ 559,101
- Guetta D. & Granot J. 2003, ApJ 585, 885
- Guetta D., Hooper D., Alvarez-Miniz J., Halzen F., & Reuveni E. 2004, Astroparticle Physics 20, 429
- Guetta D., Pian E., & Waxman E. 2011, A&A 525, 53.
- Gupta N. & Zhang B. 2007, MNRAS 380, 78
- Halzen F. & Klein S. 2010 Rev. Sci. Instrum., Vol. 81. 081101.
- He et al. 2012, ApJ, 752, 29
- Hümmer, S., Rüger, M., Spanier, F, & Winter. W. 2010 ApJ 721, 630
- Hümmer S., Baerwald P., & Winter W., 2012 Phys. Rev. Lett. 108, 231101
- Li Z. 2013, ApJ 770, 40
- Mészáros, P. 1999 A&AS 138, 533
- Mészáros 2006, Rep. Prog. Phys. 69, 2259
- Piran, T. 2000, Phys. Rep. 333, 529.
- Rachen J. P. & Mészáros, P. 2004, arXiv:astro-ph/9811266 [in C.A. Meegan, R.D. Preece, & T.M. Koshut (ed.), American
- Institute of Physics Conference Series 428, 776]
- Razzaque, S. 2013, Phys. Rev. D88, 103003
- Waxman E. & Bahcall J. N. 1997, Phys. Rev. Lett., 78, 2292.
- Waxman E. & Bahcall J. N. 1999, Phys. Rev. D59, 023002
- Waxman E. & Bahcall J. N. 2000, ApJ 541, 707.
- Zhang B. & Kumar P., arXiv:1210.0647