Performance Analysis of Ad-Hoc Routing in Clustered Multi-hop Wireless Networks

Amin Azari^{*}, Jalil S. Harsini⁺ and Farshad Lahouti^{*}(Corresponding Author)

*Center for Wireless Multimedia Communications,

School of Electrical & Computer Engineering, University of Tehran

⁺Department of Electrical Engineering, University of Guilan

Email: {aazari,lahouti}@ut.ac.ir, harsini@guilan.ac.ir, WEB: http://wmc.ut.ac.ir

Abstract

This paper analyzes the performance of clustered decode-and-forward multi-hop relaying (CDFMR) wireless Rayleigh fading networks, and sheds light on their design principles for energy and spectral efficiency. The focus is on a general performance analysis (over all SNR range) of heterogeneous wireless networks with possibly different numbers of relays in clusters of various separations. For clustered multi-hop relaying systems, ad-hoc routing is known as an efficient decentralized routing algorithm which selects the best relay node on a hop-by-hop basis using local channel state information. In this article, we combine ad-hoc routing and cooperative diversity in CDFMR systems, and we derive (i) a closed-form expression for the probability distribution of the end-to-end SNR at the destination node; (ii) the system symbol error rate (SER) performance for a wide class of modulation schemes; and (iii) exact analytical expressions for the system ergodic capacity, the outage probability and the achievable probability of the SNR (power) gain. We also provide simple analytical asymptotic expressions for SER and the outage probability in high SNR regime. Simulation results are provided to validate the correctness of the presented analyses.

Index Terms

Heterogeneous wireless networks, Performance analysis, Multi-hop transmission, Ad-Hoc routing, Decode-andforward relay clusters, Rayleigh fading, Energy and spectral efficiency.

I. INTRODUCTION

Wireless networks with multi-hop transmission capability facilitate forwarding packets from one node to other nodes in the network that may not be within direct wireless transmission range of each other. Recently, different aspects of multi-hop wireless networks, including both mobile ad-hoc networks (MANETs) and hybrid cellular networks, are explored from signal processing, networking and information theory perspectives and prototypes are developed (see, e.g., [1]-[3] and the references therein). Among three main relaying schemes, i.e., decode-andforward (DF), compress-and-forward, and amplify-and-forward (AF), the DF protocol has the benefit of avoiding noise propagation, and therefore it provides a better link reliability. In addition, when in multi-hop transmission systems the cooperative relay in each hop may be selected among several adjacent relays, in a so-called relay cluster, better transmission reliability may be provided by achieving diversity gain through the cooperation among cluster nodes. In this scheme, each relay node participates in an ad-hoc routing protocol that allows to discover the best multi-hop path through the network towards the destination node. In practice, the networks are heterogeneous in the sense that they are composed of multiple clusters with possibly different distances and numbers of relays. This paper analyzes the performance of heterogeneous clustered decode-and-forward multi-hop relaying (CDFMR) wireless networks and aims to quantify how design parameters affect the network energy and spectrum efficiencies.

A. Previous Works

There have been significant efforts on the study of cooperative systems, e.g., [4]-[6], and more also on combining routing and cooperative diversity in multi-hop fading wireless networks [7] [10]. In [11][12], for dual-hop cooperative systems, composed of one source-destination pair and a number of relays, the problem of finding the transmission path that achieves full diversity and the associated performance analysis are studied under AF and DF relaying protocols. Relay protocol design for IEEE 802.16 relay networks is considered in [13]-[14]. Deplying relays in cellular network is considered in [15]-[16] for satisfying users increased bit rate requirements while still retaining the benefits of a cellular structure. Addressing the same problem in general multi-hop networks with more than two hops is of great interest and is studied in, e.g., [17][18]. The main idea is to group the relay nodes in each hop into clusters and develop multi-hop transmission protocols based on data communication between adjacent cluster heads. Following this approach, several routing strategies and their asymptotic outage probability performance in high SNR regime are investigated for CDFMR systems in [17]. As shown in [17], in a DF multi-hop network with L cooperating relays per hop, the maximum diversity order is L regardless of the number of hops. This is where the optimal routing strategy is defined as the one which identifies the path with the minimum end-to-end outage probability among all possible paths. In fact, the resulting routing protocol aims at finding the path with the greatest minimum SNR among hops, while relying on the knowledge of the channel state information (CSI) of all links. In [19], it is shown that arbitrary relay selection in the first N-1 clusters of an N cluster CDFMR system, and relay selection based on channel quality in the final cluster could achieve the same diversity gain as the optimal routing algorithm. Although, this leads to much lower power gain, but it only relies on the CSI of the last hop. A decentralized and more efficient ad-hoc routing strategy is also reported in which the relay selection is performed in a per-hop manner using only the CSI of relay links in the associated cluster. As verified in [17], when the number of hops in the network is small, the ad-hoc routing provides an outage performance very close to that of the optimal routing strategy, making it an attractive protocol with low algorithmic complexity and overhead.

The problem of maximizing the achievable rates by selecting a relaying subset and the allocation of transmission time in DF multi-relay systems is investigated in [20]. In [21], efficient routing algorithms for linear multi-hop networks are presented, which minimize the end-to-end system outage probability when equal-power or optimal-power allocation at the physical layer is employed. The performance analysis for an interference-aware opportunistic relay selection protocol in a multi-hop line network is considered in [22].

As relay assisted transmission has shown its merits for data transfer purposes, most recent wireless standards already provision for multi-hop relay networking [23]- [25]. It is expected that multi-hop networks also play key roles in next generation wireless systems for example in backhauling wireless mesh networks.

B. Outline of Contributions and Structure of the Article

In this work, we present an exact analysis of the performance of ad-hoc routing over heterogeneous clustered decode-and-forward multi-hop relaying wireless networks. The proposed analyses quantify the performance in terms of outage probability, ergodic capacity and symbol error rate (SER) over all range of channel conditions. We combine ad-hoc routing and cooperative diversity in CDFMR systems, with the consideration of a more realistic system and channel model. In particular, in the considered system model the number of relays in each cluster in addition to the distance between the relay clusters may be different, making the model more general compared to the prior art. Considering this general CDFMR network model, the main contributions of the current article are as follows:

- 1) We derive a closed-form expression for the probability distribution function (PDF) of the end-to-end SNR at the destination node.
- 2) Using the PDF in item 1, we derive exact analytical expressions for the system outage probability, the ergodic capacity, and the achievable probability of the SNR gain. Furthermore, we analyze the system symbol error rate performance for a wide class of modulation schemes. The first two metrics quantify how efficiently the spectrum is utilized and the last two are indicators of energy efficiency of the multi-hop network.
- 3) We also investigate the asymptotic behavior of the outage performance and SER in high SNR regime. In this line, we present simple analytical asymptotic expressions for SER and the outage probability.

Moreover, simulation results are provided to validate the correctness of the proposed analytical performance assessments.

The rest of this paper is organized as follows. In the next Section, the system model is introduced. The exact performance of CDFMR network with ad-hoc routing in terms of outage, SER, rate, and probability of SNR gains is presented in Section III. In Section IV, the asymptotic performance analyses are presented. Section V is devoted

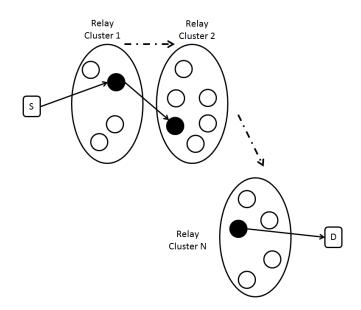


Fig. 1: System model. Ad-Hoc routing in CDFMR network is considered (see Section II for details).

to numerical results and discussions. The concluding remarks are given in Section VI.

II. SYSTEM MODEL

As shown in Fig. 1, we consider a N + 1 hop clustered network model in which N intermediate relay clusters are placed on the path between the source and the destination nodes. In this model, the *i*th relay cluster includes L_i single antenna relay nodes, out of which only one node is selected during each time-slot interval. To model the wireless link between any two nodes in the system we adopt a narrowband Rayleigh fading channel model with additive white Gaussian noise (AWGN). The fading gains of different relay links in each hop are assumed to be statistically independent, as the relays are usually spatially well separated. Moreover, we assume that the distance between clusters is much larger than those between the relay nodes in each cluster, hence the links in each hop are modeled with the same Rayleigh distribution, which is independent from the other hops. The objective of the system is to transmit a data packet generated at the source node to the destination node. To this end, a time division multiple access (TDMA) scheme is adopted so that at each time-slot only transmission in one hop is active and relays have the half duplex constraint. The relays are constant power and the fading channel gains are assumed constant during one time-slot duration.

In the ad-hoc routing algorithm, the relay selection is performed in a per-hop manner, thus at the *i*th hop only the CSI of L_i links is needed [17]. In each of the first N-1 hops, only the best relay, i.e, the one with the highest received SNR, is selected to forward the source packet. The routing in the last two hops is different, as there is only one destination node (D) in the last hop. In fact, to achieve the maximum diversity gain relay selection in the

TABLE I: Ad-Hoc routing algorithm in CDFMR network. The relays selected in different hops $\{r_1^*, \ldots, r_N^*\}$ set the route from the source to the destination.

1.
$$r_0^* = S$$

2. for $i = 1 : N - 1$
 $r_i^* = \arg \max_{l=1,...,L_i} (\gamma_{r_{i-1}^*,l,i})$
end
3. $r_N^* = \arg \max_{l=1,...,L_N} \min(\gamma_{r_{N-1}^*,l,N}, \gamma_{l,D,N+1})$

Nth hop takes into account the CSI of the links in both N and N + 1 hops. Table I summarizes the ad-hoc routing algorithm in the CDFMR network based on the following notations: The capital letter S refers to the source node, r_i^* indicates the index of the selected relay node in the *i*th hop, and $\gamma_{r_{i-1}^*,j,i}$ is the received SNR for the link from the selected node in the (i - 1)th hop to the *j*th node in the *i*th hop.

III. EXACT PERFORMANCE ANALYSIS

In this Section, we first derive the PDF of the end-to-end SNR of the CDFMR system employing the ad-hoc routing protocol. We then use this PDF to derive closed-form expressions for the outage probability, the ergodic capacity and the SER performance of the considered system model.

A. PDF of the End-to-End SNR

For the purpose of performance evaluation, we need the PDF of the received SNR at the destination node. For DF multi-hop relaying transmission, the instantaneous data rate is the minimum rate between the N+1 hops [26]. As a result, the hop with the lowest SNR creates a performance bottleneck. Hence, the equivalent end-to-end received SNR is expressed as

$$\gamma_t = \min_{i=1:N} (\gamma_t^i) \tag{1}$$

where based on the relay selection rule in Table I, we define

$$\gamma_t^i = \max_{l=1,\dots,L_i} (\gamma_{r_{i-1}^*,l,i}) \quad \text{for } i = 1: N-1$$
(2)

and γ_t^N is the received SNR over the last two hops, expressed as

$$\gamma_t^N = \max_{l=1,\dots,L_N} \min(\gamma_{r_{N-1}^*,l,N}, \gamma_{l,D,N+1}).$$
(3)

Using (1), the cumulative density function (CDF) of the variable γ_t can be written as

$$F_{\gamma_t}(x) = \Pr(\gamma_t \le x) = \Pr(\min_{i=1:N}(\gamma_t^i) \le x)$$
$$= 1 - \Pr(\min_{i=1:N}(\gamma_t^i) \ge x).$$
(4)

Since SNRs of different links are independent random variables, one can rewrite (4) as

$$F_{\gamma_t}(x) = 1 - \prod_{i=1}^N \Pr(\gamma_t^i \ge x).$$
(5)

$$= 1 - (1 - F_{\gamma_t^1}(x))(1 - F_{\gamma_t^2}(x)) \cdots (1 - F_{\gamma_t^{N-1}}(x))(1 - F_{\gamma_t^N}(x))$$
(6)

Since the fading gain of each channel at the *i*th hop has Rayleigh distribution, the CDF of the SNR $\gamma_{r_{i-1}^*,l,i}$ is given by $F_{\gamma_{r_{i-1}^*,l,i}}(x) = 1 - \exp\left(-\frac{x}{\Gamma_i}\right)$, where Γ_i is the expected value of all link SNRs at the *i*th hop. Using order statistics [27], and the binomial expansion, the CDF $F_{\gamma_i^t}(x)$ in (6) can then be obtained as follows

$$F_{\gamma_t^i}(x) = \left(1 - \exp\left(-\frac{x}{\Gamma_i}\right)\right)^{L_i}$$

= $\sum_{j=0}^{L_i} {L \choose j} (-1)^j \exp\left(-j\frac{x}{\Gamma_i}\right), \quad \text{for } i = 1, ..., N-1.$ (7)

Also, using (3) the CDF $F_{\gamma_t^N}(x)$ is obtained as

$$F_{\gamma_t^N}(x) = [1 - (1 - F_{\gamma_N}(x))(1 - F_{\gamma_{N+1}}(x))]^{L_N}$$

= $\sum_{j=0}^{L_N} {L_N \choose j} (-1)^j \exp\left(-j\frac{x}{\Gamma_N} - j\frac{x}{\Gamma_{N+1}}\right)$
= $\sum_{j=0}^{L_N} {L_N \choose j} (-1)^j \exp\left(-j\frac{x}{\Gamma_N^t}\right)$ (8)

where we define $\Gamma_N^t = \frac{\Gamma_N \times \Gamma_{N+1}}{\Gamma_N + \Gamma_{N+1}}$, and $\Gamma_i^t = \Gamma_i$ for i = 1 : N - 1, as will be used in the sequel. Substituting (7) and (8) into (6) yields

$$F_{\gamma_t}(x) = 1 - \prod_{i=1}^{N} \left[1 - \sum_{j=0}^{L_i} {L_i \choose j} (-1)^j \exp\left(-j\frac{x}{\Gamma_i^t}\right) \right].$$
 (9)

Using the binomial expansion and following some mathematical manipulations, the CDF in (9) can be rewritten as

$$F_{\gamma_t}(x) = 1 - (-1)^N \prod_{i=1}^N \left[\left(\sum_{j=1}^{L_i} {L_i \choose j} (-1)^j \exp\left(-j\frac{x}{\Gamma_i^t}\right) \right) \right]$$

= $1 + \sum_{j_1=1}^{L_1} \sum_{j_2=1}^{L_2} \cdots \sum_{j_N=1}^{L_N} {L_1 \choose j_1} {L_2 \choose j_2} \cdots {L_N \choose j_N} (-1)^{(j_1 + \dots + j_N + N + 1)} \exp\left(-Kx\right)$ (10)

where $K = \sum_{i=1}^{N} \frac{j_i}{\Gamma_i^t}$.

The PDF of the end-to-end received SNR is obtained by computing the derivative of $F_{\gamma_t}(x)$ with respect to x, as

follows

$$f_{\gamma_t}(x) = \sum_{j_1=1}^{L_1} \sum_{j_2=1}^{L_2} \cdots \sum_{j_N=1}^{L_N} {L_1 \choose j_1} {L_2 \choose j_2} \cdots {L_N \choose j_N} (-1)^{(j_1 + \dots + j_N + N)} K \exp\left(-Kx\right).$$
(11)

B. Ergodic Capacity

Using the derived PDF in (11), the ergodic capacity of the considered CDFMR system can be computed in bits/s/Hz as follows

$$C_{E} = \frac{1}{N+1} \int_{0}^{\infty} \log_{2}(1+x) f_{\gamma_{t}}(x) dx$$

$$= \frac{1}{(N+1) \ln 2} \int_{0}^{\infty} \ln(1+x) f_{\gamma_{t}}(x) dx$$

$$= \frac{1}{(N+1) \ln 2} \sum_{j_{1}=1}^{L_{1}} \sum_{j_{2}=1}^{L_{2}} \cdots \sum_{j_{N}=1}^{L_{N}} {L_{1} \choose j_{1}} {L_{2} \choose j_{2}} \cdots {L_{N} \choose j_{N}} (-1)^{(j_{1}+\dots+j_{N}+N)} K \int_{0}^{\infty} \ln(1+x) \exp(-Kx) dx,$$
(12)

where the factor $\frac{1}{N+1}$ is due to the half duplex operation of relays. Using the equality $\int_0^\infty \ln(1+x) \exp(-ax) dx = \frac{\exp(a)E_1(a)}{a}$, the ergodic capacity can be expressed as follows

$$C_E = \frac{1}{(N+1)\ln 2} \sum_{j_1=1}^{L_1} \sum_{j_2=1}^{L_2} \cdots \sum_{j_N=1}^{L_N} {L_1 \choose j_1} {L_2 \choose j_2} \cdots {L_N \choose j_N} (-1)^{(j_1+\dots+j_N+N)} \exp(K) \mathbb{E}_1(K)$$
(13)

where $E_1(x) = \int_x^\infty \frac{e^{-t}}{t} dt$ is the exponential integral [28], and K is defined in Subsection III.A.

C. Outage Probability

For the CDFMR network under consideration, we define the outage probability as the probability that the instantaneous end-to-end transmission rate falls below a predefined target rate, denoted by R_{th} . The instantaneous end-to-end rate can be written as

$$R = \frac{1}{N+1}\log(1+\gamma_t). \tag{14}$$

Hence, the outage probability is given by

$$P_{out} = \Pr(R < R_{th})$$

= $\Pr(\gamma_t < 2^{(N+1)R_{th}} - 1).$ (15)

Let $A = 2^{(N+1)R_{th}} - 1$. Using the CDF of the SNR γ_t in (10), the probability in (15) is obtained as

$$P_{out} = 1 + \sum_{j_1=1}^{L_1} \sum_{j_2=1}^{L_2} \cdots \sum_{j_N=1}^{L_N} {L_1 \choose j_1} {L_2 \choose j_2} \cdots {L_N \choose j_N} (-1)^{(j_1 + \dots + j_N + N + 1)} \exp\left(-AK\right)$$
(16)

It is noteworthy that the outage probability expression in (16) is exact and novel for the CDFMR network with arbitrary number of hops. For N=1, i.e., dual-hop transmission system, the outage probability expression in (16) reduces to (5) in [29].

Modulation	α	β	Comment
BPSK	0.5	1	Exact
MPSK,	1	$\sin^2(\frac{\pi}{M})$	Approx.
M > 2			
MQAM	$2(1-\frac{1}{\sqrt{M}})$	$\frac{3}{2(M-1)}$	Approx.
BFSK	0.5	0.5	Exact
MPAM	$\frac{M-1}{M}$	$\frac{3}{M^2-1}$	Exact

TABLE II: Parameters for SER in (17)

D. SER Performance

In this Section, we derive the symbol error probability for the CDFMR network with ad-hoc routing and different modulation schemes. In general, the SER performance for a wide class of modulation schemes can be calculated as [30]

$$SER = 2\alpha \int_0^\infty Q(\sqrt{2\beta x}) f_{\gamma_t}(x) dx$$

$$= \alpha \int_0^\infty \operatorname{erfc}\left(\sqrt{\beta x}\right) f_{\gamma_t}(x) dx$$
(17)

where $Q(\cdot)$ is the Q function, $\operatorname{erfc}(\cdot)$ is the complementary error function, and the parameters α and β depend on the specific modulation scheme being used. Table II gives these parameters for some common modulation schemes [30][31]. Substituting the end-to-end channel PDF of CDFMR network in (11) into (17) leads to

$$SER = \alpha \sum_{j_1=1}^{L_1} \sum_{j_2=1}^{L_2} \cdots \sum_{j_N=1}^{L_N} {L_1 \choose j_1} {L_2 \choose j_2} \cdots {L_N \choose j_N} (-1)^{(j_1 + \dots + j_N + N)} K \int_0^\infty \operatorname{erfc}\left(\sqrt{\beta x}\right) \exp\left(-Kx\right) dx.$$
(18)

Using Eq. (7.4.19) in [28], i.e., $\int_0^\infty \operatorname{erfc}(\sqrt{bx}) \exp(-ax) dx = \frac{1}{a} \left(1 - \sqrt{\frac{b}{b+a}}\right)$, the SER expression can be more simplified as follows

$$SER = \alpha \sum_{j_1=1}^{L_1} \sum_{j_2=1}^{L_2} \cdots \sum_{j_N=1}^{L_N} {L_1 \choose j_1} {L_2 \choose j_2} \cdots {L_N \choose j_N} (-1)^{(j_1 + \dots + j_N + N)} \left(1 - \sqrt{\frac{\beta}{\beta + K}}\right)$$
(19)

In [29], for a dual-hop relaying system with relay selection a closed form SER expression is derived in terms of the incomplete beta function. Here, we derived the SER of the clustered multi-hop relay network with an arbitrary number of hops without the use of the beta function. In Section V, the SER performance of CDFMR network is evaluated over Rayleigh fading channels.

E. Probability of SNR Gain

In this Subsection, we present a closed-form expression for the probability of the SNR gain achievable by the CDFMR network under consideration over the single-hop (direct link) transmission. This performance metric is utilized to quantify the SNR gain of relaying networks [32] and is defined by a ratio of the end-to-end SNR through relays to the SNR of the single-hop transmission without a relay. The probability of SNR gain achieved by multi-hop systems over direct transmission could be defined as

$$\Omega = \Pr\left\{\frac{\gamma_t}{\gamma_d} > \mu\right\} = 1 - \int_0^\infty F_{\gamma_t}\left(\mu x\right) f_{\gamma_d}\left(x\right) dx \tag{20}$$

where $f_{\gamma_d}(x) = \frac{1}{\Gamma_d} \exp(\frac{-x}{\Gamma_d})$ is the PDF of direct link SNR with the average Γ_d , and μ is a predefined threshold for SNR gain. Using (10), the probability of SNR gain can be calculated as follows:

$$\Omega = \frac{-1}{\Gamma_d} \sum_{j_1=1}^{L_1} \sum_{j_2=1}^{L_2} \cdots \sum_{j_N=1}^{L_N} {L_1 \choose j_1} {L_2 \choose j_2} \cdots {L_N \choose j_N} (-1)^{(j_1 + \dots + j_N + N + 1)} \int_0^\infty \exp(-(K\mu + \frac{1}{\Gamma_d})) dx
= \sum_{j_1=1}^{L_1} \sum_{j_2=1}^{L_2} \cdots \sum_{j_N=1}^{L_N} {L_1 \choose j_1} {L_2 \choose j_2} \cdots {L_N \choose j_N} (-1)^{(j_1 + \dots + j_N + N)} \frac{1}{K\mu\Gamma_d + 1}$$
(21)

Note that as we have adopted TDMA in our multi-hop system, i.e., at each time-slot only transmission in one hop is active, then the power consumptions in the multi-hop system and the one-hop system (without intermediate relays) are the same. Hence, the quantified SNR gain is indeed a measure of energy efficiency of the multi-hop network.

IV. ASYMPTOTIC PERFORMANCE ANALYSIS

In this Section, we derive simple closed-form analytical expressions for the outage and SER performance of the CDFMR network in high SNR regime. High SNR approximations are especially useful for the performance analysis of data communications scenarios in which the effect of fading is severe, and therefore a large average SNR is necessary to achieve a target bit error rate. Moreover, asymptotic expressions could shed light on the diversity order of the system and may be used for resource allocation purposes among the relay nodes.

A. Asymptotic SER Behavior

In [29], a general parametric model has been proposed to evaluate the asymptotic behavior of the SER of communication schemes over fading channels. In this model, it is shown that under appropriate conditions on the PDF of the end-to-end system SNR, the behavior of the SER, as the average SNR goes to infinity, can be characterized by the behavior of the pdf $f_{\gamma_t}(x)$ as $x \to 0^+$. Following a similar approach, here we derive the

asymptotic SER performance of CDFMR system in high SNR regime. From (17), the SER can be written as

$$SER = 2\alpha \int_0^\infty Q(\sqrt{2\beta x}) f_{\gamma_t}(x) dx$$

$$= 2\alpha \int_0^\infty Q(\sqrt{2\beta x}) \sum_{j_1=1}^{L_1} \cdots \sum_{j_N=1}^{L_N} {L_1 \choose j_1} \cdots {L_N \choose j_N} (-1)^{(j_1+\dots+j_N+N)} K \exp(-Kx) dx$$
(22)

Using Maclaurin series expansion for the exponential function [28], we rewrite the SER as follows

$$SER = 2\alpha \sum_{j_1=1}^{L_1} \cdots \sum_{j_N=1}^{L_N} {L_1 \choose j_1} \cdots {L_N \choose j_N} (-1)^{(j_1+\dots+j_N+N)} \int_0^\infty Q(\sqrt{2\beta x}) K\left[\sum_{l=0}^\infty \frac{(-Kx)^l}{l!}\right] dx$$
(23)

For $z = 1, 2, ..., L_m - 1$, with $L_m = \min(L_1, L_2, \cdots, L_N)$, we have

$$\sum_{j_1=1}^{L_1} \cdots \sum_{j_N=1}^{L_N} {L_1 \choose j_1} \cdots {L_N \choose j_N} (-1)^{(j_1+\dots+j_N)} K^z = 0,$$
(24)

hence, the SER expression can be more simplified as

$$SER = 2\alpha \sum_{j_1=1}^{L_1} \cdots \sum_{j_N=1}^{L_N} {L_1 \choose j_1} \cdots {L_N \choose j_N} (-1)^{(j_1+\dots+j_N+N-1)} \int_0^\infty Q(\sqrt{2\beta x}) \left[\sum_{l=L_m-1}^\infty \frac{(-K)^{l+1}(x)^l}{(l)!} \right] dx$$
(25)

We next evaluate the integral term in (25). Let X_0 be a fixed small positive number. The integral term in the SER expression in (25), for any given K (which is a function of indices of series) could be written as follows

$$I = \int_0^\infty Q(\sqrt{2\beta x}) \left[\sum_{l=L_m-1}^\infty A_l(K) x^l \right] dx$$

= $\int_0^{X_0} Q(\sqrt{2\beta x}) \left[\sum_{l=L_m-1}^\infty A_l(K) x^l \right] dx + \int_{X_0}^\infty Q(\sqrt{2\beta x}) \left[\sum_{l=L_m-1}^\infty A_l(K) x^l \right] dx$ (26)

where $A_l(K)$ is a function of K, defined as $A_l(K) = \frac{(-K)^{l+1}}{l!}$. Note that as $x \to 0^+$, the summation $\sum_{l=L_m-1}^{\infty} A_l(K)x^l$ can be well approximated ¹ by a single term polynomial as $A_l(L_m-1)x^{L_m-1} + O(x^{L_m-1})$. Using this approximation, (26) could be rewritten as

$$\begin{split} I &= \int_{0}^{X_{0}} Q(\sqrt{2\beta x}) \left[A_{l}(L_{m}-1)x^{L_{m}-1} + O(x^{L_{m}-1}) \right] dx + \\ \int_{X_{0}}^{\infty} Q(\sqrt{2\beta x}) \left[\sum_{l=L_{m}-1}^{\infty} A_{l}(K)x^{l} \right] dx \\ &= \int_{0}^{\infty} Q(\sqrt{2\beta x}) \left[A_{l}(L_{m}-1)x^{L_{m}-1} + O(x^{L_{m}-1}) \right] dx - \int_{X_{0}}^{\infty} Q(\sqrt{2\beta x}) \left[A_{l}(L_{m}-1)x^{L_{m}-1} + O(x^{L_{m}-1}) \right] dx \\ &+ \int_{X_{0}}^{\infty} Q(\sqrt{2\beta x}) \left[\sum_{l=L_{m}-1}^{\infty} A_{l}(K)x^{l} \right] dx \end{split}$$

$$(27)$$

Using Eq. (4a-4c) in [33], we can see that the last two integral terms in (27) are $O(\Gamma_m^{-L_m})$, where $\Gamma_m =$

¹One could write a function a(x) of x as O(x), if $\lim_{x \to 0} \frac{a(x)}{x} = 0$

 $\min(\Gamma_1^t, \Gamma_2^t, \cdots, \Gamma_N^t)$. Moreover, using Eq. (6.281) in [28] for the first integral term in (27), we have

$$I = \int_0^\infty Q(\sqrt{2\beta x}) \left[\frac{(-K)^{L_m} x^{L_m - 1}}{(L_m - 1)!} + O(x^{L_m - 1}) \right] dx = \frac{(-K)^{L_m} G(L_m + 0.5)}{2\sqrt{\pi} (L_m !) \beta^{L_m}} + O(\Gamma_m^{-L_m})$$
(28)

where $G(\cdot)$ is the Gamma function.

Finally, the asymptotic SER expression could be written as

$$SER = 2\alpha \sum_{j_1=1}^{L_1} \cdots \sum_{j_N=1}^{L_N} {L_1 \choose j_1} \cdots {L_N \choose j_N} (-1)^{(j_1 + \dots + j_N + N - 1)} \times I$$

$$= \alpha \sum_{j_1=1}^{L_1} \cdots \sum_{j_N=1}^{L_N} {L_1 \choose j_1} \cdots {L_N \choose j_N} (-1)^{(j_1 + \dots + j_N + N + L_m - 1)} \frac{K^{L_m} G(L_m + 0.5)}{\sqrt{\pi} (L_m!)\beta^{L_m}} + O(\Gamma_m^{-L_m}).$$
(29)

Defining the index set $M = \{i | i \in \{1, ..., N\}, L_i = L_m\}$, we then have

$$SER = \alpha \left(\sum_{i \in M} \Gamma_i^{t^{-L_m}}\right) \frac{G(L_m + 0.5)}{\sqrt{\pi\beta^{L_m}}} + O(\Gamma_m^{-L_m}).$$
(30)

One sees that the diversity order of this system is limited by the minimum number of relays in clusters, i.e., L_m . For the special case of system with $L_1 = L_2 = \cdots = L_N = L$, the SER expression reduces to

$$SER = \alpha \left(\Gamma_1^{t - L} + \dots + \Gamma_N^{t - L} \right) \frac{G(L + 0.5)}{\sqrt{\pi}\beta^L} + O(\Gamma_m^{-L})$$
(31)

For the more special case of system with $\Gamma_1 = \Gamma_2 = \cdots = \Gamma_N = \Gamma_{N+1} = \Gamma$, and $L_1 = L_2 = \cdots = L_N = L$, the SER expression reduces to

$$SER = \frac{\alpha (2^L + N - 1)G(L + 0.5)}{\sqrt{\pi} (\beta \Gamma)^L} + O(\Gamma^{-L})$$
(32)

The dependence of SER to the number of relays in each cluster, L, the number of clusters, N, and the average SNR of each hop Γ is evident in (32).

B. Asymptotic Outage Analysis

By using a Maclaurin series expansion for the exponential function, the expression for outage probability in Eq. (16) can be rewritten as follows

$$P_{out} = 1 + \sum_{j_1=1}^{L_1} \sum_{j_2=1}^{L_2} \cdots \sum_{j_N=1}^{L_N} {L_1 \choose j_1} {L_2 \choose j_2} \cdots {L_N \choose j_N} (-1)^{(j_1 + \dots + j_N + N + 1)} \left[\sum_{l=0}^{\infty} \frac{(-KA)^l}{l!} \right]$$
(33)

Using (24), we then have

$$P_{out} = 1 + \sum_{j_1=1}^{L_1} \sum_{j_2=1}^{L_2} \cdots \sum_{j_N=1}^{L_N} {L_1 \choose j_1} {L_2 \choose j_2} \cdots {L_N \choose j_N} (-1)^{(j_1 + \dots + j_N + N + 1)} \left[\sum_{l=L_m}^{\infty} \frac{(-KA)^l}{l!} \right]$$
(34)

Then, one could rewrite the outage expression in (34) as follows

$$P_{out} = \sum_{j_1=1}^{L_1} \sum_{j_2=1}^{L_2} \cdots \sum_{j_N=1}^{L_N} {\binom{L_1}{j_1} \binom{L_2}{j_2} \cdots \binom{L_N}{j_N} (-1)^{(j_1+\dots+j_N+L_m+N+1)} K^{L_m} \frac{A^{L_m}}{L_m!} + O(\Gamma_m^{-L_m})$$
(35)

where Γ_m , and L_m are as defined in the previous Subsection. Based on the index set M, (35) is rewritten as follows

$$P_{out} = \left(\sum_{i \in M} \Gamma_i^{t-L_m}\right) \times A^{L_m} + O(\Gamma_m^{-L_m})$$
(36)

One sees in (36) that the SNR of hops in which, the number of relays is more than L_m , do not affect the outage probability in the high SNR regime. For the special case of system with $L_1 = L_2 = \cdots = L_N = L$, the outage expression reduces to

$$P_{out} = (\Gamma_1^{t-L} + \dots + \Gamma_N^{t-L}) \times A^{L_m} + O(\Gamma_m^{-L_m})$$
(37)

For the more special case of system with $\Gamma_1 = \Gamma_2 = \cdots = \Gamma_N = \Gamma_{N+1} = \Gamma$, and $L_1 = L_2 = \cdots = L_N = L$, the outage expression reduces to

$$P_{out} = \left(2^L + N - 1\right) \times \left(\frac{A}{\Gamma}\right)^L + O(\Gamma^{-L}).$$
(38)

In Section V, the performance of CDFMR network with ad-hoc routing is evaluated using numerical and simulation results.

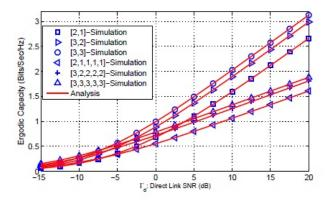


Fig. 2: Ergodic capacity versus the source-destination average SNR, Γ_d .

V. PERFORMANCE EVALUATION

In this Section, we investigate the performance of the CDFMR network with ad-hoc routing in terms of probability of outage, ergodic capacity, SER and probability of SNR gain based on the derived analytical results and simulations. The first two metrics quantify how efficiently the spectrum is utilized and the last two are indicators of energy efficiency of the multi-hop network. We describe the structure of the system model with the notation $[L_1, L_2, ... L_N]$,

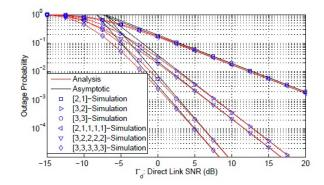


Fig. 3: Outage probability versus the source-destination average SNR, Γ_d .

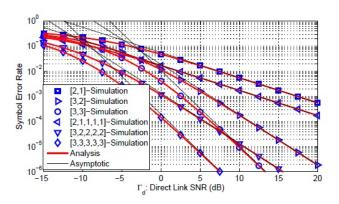


Fig. 4: SER performance of CDFMR network with BPSK modulation as a function of the source-destination average SNR, Γ_d .

where N is the number of relay clusters, and L_i is the number of relay nodes in *i*th cluster, as described in Section II. In this Section, we evaluate the performance of several different CDFMR systems including the 3-hop networks [2, 1], [3, 2], [3, 3], and 6-hop networks [2, 1, 1, 1, 1], [3, 2, 2, 2, 2], and <math>[3, 3, 3, 3, 3]. For modeling unbalanced links in clustered multi-hop system, we adopt the method of [34], and assume that the *k*th terminal, k = 1, ..., N+1 is located at the distance $d_k = \frac{2k}{(N+1)(N+2)}d$ from its previous terminal, where *d* is the distance between source and destination. Hence, using the Friis propagation formula [35], the average SNR of *k*th hop is given by $\Gamma_k = \left(\frac{(N+1)(N+2)}{2k}\right)^{\delta} \Gamma_d$, where δ is the path loss exponent and Γ_d is the average SNR of direct link.

Fig. 2 shows the ergodic capacity of the CDFMR network as a function of the average SNR per hop for 3-hop, and 6-hop systems, and $\delta = 4$. As evident, the analytical results based on Eq. (13) are consistent with simulation results. From this figure one sees that for a fixed L_m (minimum number of relays in clusters), as the number of hops (or relay clusters) increases, the ergodic capacity decreases (N = 5 vs. N = 2). Note that by adding more relay clusters between source and destination, when the source-destination distance is constant, the factor K in (13)

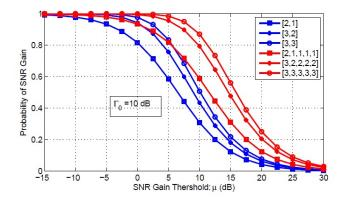


Fig. 5: Probability of SNR gain for CDFMR network with balanced links (BL), and unbalanced links (UBL) as a function of the SNR gain threshold, μ .

assumes larger values, but because of the factor $\frac{1}{N+1}$ for the half-duplex operation of relays, the ergodic capacity decreases. Another observation is that for fixed number of hops, N+1, as the minimum number of relays in clusters (diversity paths= L_m) increases, the ergodic capacity also increases.

Fig. 3 shows the outage probability as a function of the average SNR per hop, γ , for 3-hop and 6-hop systems with the predefined outage rate R = 0.3 bit/s/Hz. This figure indicates that the analytical results based on Eq. (16) closely follow the simulation results. In simulations, we first generate Rayleigh distributed channel gains for the CDFMR network and then compare the instantaneous data rate of the system with the outage rate. As evident, with constant source-destination distance, when the number of relay clusters, N, increases, the outage probability improves; however, adding more relay clusters does not affect the slope of the outage probability curves. On the other hand, a larger minimum number of relays in clusters, L_m , enhances the slope of the outage curves and hence significantly improves the performance. This is because the diversity order of system is limited by the minimum number of relays in clusters. In Fig. 3, the dashed lines indicate the asymptotic outage probability in high SNR regime based on Eq. (36), which precisely match both analytical and simulation results.

Fig. 4 depicts the SER performance of the CDFMR network with ad-hoc routing and BPSK modulation as a function of the average SNR per hop. As evident, the numerical results based on the analysis in Section III.B perfectly match with the simulation results. We also observe that (i) for the same L_m , increasing the number of hops, N, results in a lower system SER; and (ii) for the same N, increasing the minimum number of relays in clusters decreases the SER with a rate proportional with the diversity order. In Fig. 4, the asymptotic SER performance based on Eq. (30) are also depicted using dashed lines. One could see that in high SNR regime, the proposed asymptotic SER expression perfectly follows the analysis presented in Section III.D. The probability of SNR gain for multi-hop system over direct transmission in a CDFMR network with ad-hoc routing is depicted for balanced and unbalanced links scenarios in Fig. 5. As evident, in comparing the probabilities of SNR gain for different communication scenarios the benefit of multi-hop systems (energy efficiency) increases with (i) more hops between source and destination nodes, and (ii) more relays in each cluster. In the balanced and unbalanced link scenarios under consideration, the longest hop distance is respectively $\frac{1}{N+1}$ or $\frac{2(N+1)}{(N+1)(N+2)} = \frac{2}{N+2}$ for d = 1. This translates to weakest average SNR per hop of $\Gamma_k = (N+1)^{\delta}\Gamma_d$, and $\Gamma_{N+1} = (\frac{N+2}{2})^{\delta}\Gamma_d$. The larger value of the former clearly explains the superior performance of the CDFMR network with balanced links in Fig. 5, as the weakest hop dominates the performance in this decode-and-forward wireless network.

Examining Figs. 2-5, for a given number of relays per cluster, it is expectedly evident that increasing the number of relay clusters (hops) between a given source and destination pair, improves the reliability of communications at the cost of reduced average rate. In other words, increasing the number of hops reduces both the average and the variations of the capacity of the CDFMR network with ad-hoc routing, but improves the reliability or accordingly the power (energy) efficiency of the network. The former manifests itself as a smaller pre-log factor for a greater number of hops in ergodic capacity.

VI. CONCLUSIONS

In this paper, the performance of clustered decode-and-forward multi-hop transmission networks with ad-hoc routing is analyzed, and the effects of different design parameters on network energy and spectrum efficiencies are investigated. We consider a general heterogeneous network topology where the relay clusters are arbitrarily distanced between source and destination and may contain different numbers of nodes. In particular, closed form analytical expressions for the PDF of the end-to-end system SNR, the ergodic capacity, the outage probability, the symbol error rate, and the probability of SNR gain have been derived. The provided analyses are exact and enable the performance evaluation in all low, medium, and high SNR regimes. Moreover, simple asymptotic expressions for the outage probability and SER performance in high SNR regime have been presented. The results reveal that increasing the number of hops or the minimum number of relays in intermediate clusters reduces the outage probability and improves the SER performance of the system. In addition, the proposed analysis quantifies how ergodic capacity and the probability of SNR (power) gain improve with increasing the minimum number of relays in clusters.

REFERENCES

 Broch J, Maltz DA, Johnson DB, Hu YC, Jetcheva J. A performance comparison of multi-hop wireless ad hoc network routing protocols. *Proceedings of the 4th annual ACM/IEEE international conference on Mobile computing and networking*, MobiCom '98, ACM: New York, NY, USA, 1998; 85–97.

- [2] Ananthapadmanabha R, Manoj BS, Murthy C. Multi-hop cellular networks: the architecture and routing protocols. *IEEE International Symposium on Personal, Indoor and Mobile Radio Communications*, vol. 2, 2001; G–78–G–82.
- [3] Tam Y, Hassanein H, Akl S, Benkoczi R. Optimal multi-hop cellular architecture for wireless communications. IEEE Conference on Local Computer Networks, Proceedings, 2006; 738–745.
- [4] Kramer G, Gastpar M, Gupta P. Cooperative strategies and capacity theorems for relay networks. *IEEE Transactions on Information Theory* Sep 2005; 51(9):3037 – 3063, doi:10.1109/TIT.2005.853304.
- [5] Laneman J, Tse D, Wornell G. Cooperative diversity in wireless networks: efficient protocols and outage behavior. *IEEE Transactions on Information Theory* Dec 2004; 50(12):3062 3080, doi:10.1109/TIT.2004.838089.
- [6] Herhold P, Zimmermann E, Fettweis G. Cooperative multi-hop transmission in wireless networks. *Computer Networks* 2005; 49(3):299 324, doi:http://dx.doi.org/10.1016/j.comnet.2005.05.009.
- [7] Xing F, Wang W. Toward robust multi-hop data forwarding in large scale wireless networks. *Computer Networks* 2011; 55(11):2608 2621, doi:http://dx.doi.org/10.1016/j.comnet.2011.04.014.
- [8] Li D, Xu Y, Liu J. Distributed relay selection over multi-source and multi-relay wireless cooperative networks with selfish nodes. *Computer Communications* 2010; 33(17):2145 2153, doi:http://dx.doi.org/10.1016/j.comcom.2010.07.017.
- [9] Chen CW, Weng CC. A power efficiency routing and maintenance protocol in wireless multi-hop networks. *Journal of Systems and Software* 2012; 85(1):62 76, doi:http://dx.doi.org/10.1016/j.jss.2011.07.012.
- [10] Agero R, Choque J, ngel Irastorza J, Muoz L. Coverage extension by means of non-conventional multi-hop communications. *Computer Communications* 2011; 34(18):2195 2206, doi:http://dx.doi.org/10.1016/j.comcom.2011.01.003.
- [11] Bletsas A, Khisti A, Reed D, Lippman A. A simple cooperative diversity method based on network path selection. *IEEE Journal on Selected Areas in Communications* March 2006; 24(3):659 672, doi:10.1109/JSAC.2005.862417.
- [12] da Costa DB, Aissa S. Amplify-and-forward relaying in channel noise-assisted cooperative networks with relay selection. IEEE Communications Letters July 2010; 14(7):608–610.
- [13] Lin HT, Lin YY, Sun CJ. Efficient and adaptive resource scheduling in {IEEE} 802.16j transparent relay networks. *Computer Networks* 2013; 57(13):2514 2535, doi:http://dx.doi.org/10.1016/j.comnet.2013.04.012.
- [14] Liang JM, Wang YC, Chen JJ, Liu JH, Tseng YC. Energy-efficient uplink resource allocation for {IEEE} 802.16j transparent-relay networks. *Computer Networks* 2011; 55(16):3705 – 3720.
- [15] Jiang P, Bigham J, Wu J. Self-organizing relay stations in relay based cellular networks. *Computer Communications* 2008; **31**(13):2937 2945, doi:http://dx.doi.org/10.1016/j.comcom.2008.02.024.
- [16] Park WH, Bahk S. Resource management policies for fixed relays in cellular networks. *Computer Communications* 2009; 32(4):703 711, doi:http://dx.doi.org/10.1016/j.comcom.2008.11.039.
- [17] Gui B, Dai L, Cimini LJ. Routing strategies in multihop cooperative networks. *IEEE Transactions on Wireless Communication* Feb 2009; 8(2):843–855.
- [18] Yuan Y, He Z, Chen M. Virtual MIMO-based cross-layer design for wireless sensor networks. *IEEE Transactions on Vehicular Technology* May 2006; 55(3):856 –864, doi:10.1109/TVT.2006.873837.
- [19] Deng Q, Klein A. Diversity of multi-hop cluster-based routing with arbitrary relay selection. *IET Communications* 2012; 6(9):1054-1060, doi:10.1049/iet-com.2011.0457.
- [20] Beres E, Adve R. Optimal relay-subset selection and time-allocation in decode-and-forward cooperative networks. *IEEE Transactions on Wireless Communications* July 2010; 9(7):2145 –2155, doi:10.1109/TWC.2010.07.081669.
- [21] Babaee R, Beaulieu N. Cross-layer design for multihop wireless relaying networks. *IEEE Transactions on Wireless Communications* Nov 2010; 9(11):3522 –3531, doi:10.1109/TWC.2010.091510.100125.
- [22] Stamatiou K, Chiarotto D, Librino F, Zorzi M. Performance analysis of an opportunistic relay selection protocol for multi-hop networks. *IEEE Communications Letters* Nov 2012; 16(11):1752 –1755, doi:10.1109/LCOMM.2012.092112.121221.

- [23] IEEE draft amendment to IEEE standard for local and metropolitan area networks part 16: Air interface for fixed and mobile broadband wireless access systems multihop relay specification. IEEE 802.16j/D9 Feb 2009; .
- [24] Peters SW, Panah AY, Truong KT, Heath RW. Relay architectures for 3GPP LTE-Advanced. EURASIP Journal on Wireless Communications and Networking 2009; 1.
- [25] Chang JM, Lai CF, Chao HC, Chen JL. Optimized path selection mechanism for IEEE 802.16j multi-hop relay networks. *IEEE International Conference on Communications*, 2012; 1938 –1942, doi:10.1109/ICC.2012.6364288.
- [26] Sikora M, Laneman JN, Haenggi M, D J Costello J, Fuja TE. Bandwidth- and power-efficient routing in linear wireless networks. *IEEE Transactions on Information Theory* June 2006; 52(6):2624–2633.
- [27] David HA, Nagaraja HN. Order Statistics. 3 edn., Wiley, 2003.
- [28] Gradshteyn I, Ryzhik I. Table of Integrals, Series, and Products. 7 edn., MA 01803, USA, 2007.
- [29] Adinoyi A, Fan Y, Yanikomeroglu H, Poor HV, Al-Shaalan F. Performance of selection relaying and cooperative diversity. *IEEE Transactions on Wireless Communication* Dec 2009; 8(12):5790–5795.
- [30] Barry JR, Lee EA, Messerschmitt DG. Digital Communication. 3 edn., Springer, 2004.
- [31] Ferdinand NS, Rajatheva N, Latva-aho M. Effects of feedback delay in partial relay selection over Nakagami-m fading channels. *IEEE Transactions on Vehicular Technology* May 2012; 61(4):1420–1634.
- [32] Lee IH, Kim D. Probability of SNR gain by dual-hop relaying over single-hop transmission in SISO Rayleigh fading channels. *IEEE Communications Letters* 2008; 12(10):734–736.
- [33] Wang Z, Giannakis GB. A simple and general parameterization quantifying performance in fading channels. *IEEE Transactions on Communication* Aug 2003; 51(8):1389–1398.
- [34] Farhadi G, Beaulieu NC. Power-optimized amplify-and-forward multi-hop relaying systems. IEEE Transactions on Wireless Communication Sep 2009; 8(9):4634–4643.
- [35] Rappaport TS. Wireless communications: principles and practice. Prentice Hall communications engineering and emerging technologies series, Dorling Kindersley, 2009.