SPECTRAL RANKING USING SERIATION

FAJWEL FOGEL, ALEXANDRE D'ASPREMONT, AND MILAN VOJNOVIC

ABSTRACT. We describe a seriation algorithm for ranking a set of items given pairwise comparisons between these items. Intuitively, the algorithm assigns similar rankings to items that compare similarly with all others. It does so by constructing a similarity matrix from pairwise comparisons, using seriation methods to reorder this matrix and construct a ranking. We first show that this spectral seriation algorithm recovers the true ranking when all pairwise comparisons are observed and consistent with a total order. We then show that ranking reconstruction is still exact when some pairwise comparisons are corrupted or missing, and that seriation based spectral ranking is more robust to noise than classical scoring methods. Finally, we bound the ranking error when only a random subset of the comparions are observed. An additional benefit of the seriation formulation is that it allows us to solve semi-supervised ranking problems. Experiments on both synthetic and real datasets demonstrate that seriation based spectral ranking achieves competitive and in some cases superior performance compared to classical ranking methods.

1. Introduction

We study the problem of ranking a set of n items given pairwise comparisons between these items¹. The problem of aggregating binary relations has been formulated more than two centuries ago, in the context of emerging social sciences and voting theories [de Borda, 1781; de Condorcet, 1785]. The setting we study here goes back at least to [Zermelo, 1929; Kendall and Smith, 1940] and seeks to reconstruct a ranking of items from pairwise comparisons reflecting a total ordering. In this case, the directed graph of all pairwise comparisons, where every pair of vertices is connected by exactly one of two possible directed edges, is usually called a *tournament* graph in the theoretical computer science literature or a "round robin" in sports, where every player plays every other player once and each preference marks victory or defeat. The motivation for this formulation often stems from the fact that in many applications, e.g. music, images, and movies, preferences are easier to express in relative terms (e.g. a is better than b) rather than absolute ones (e.g. a should be ranked fourth, and a seventh). In practice, the information about pairwise comparisons is usually *incomplete*, especially in the case of a large set of items, and the data may also be *noisy*, that is some pairwise comparisons could be incorrectly measured and inconsistent with a total order.

Ranking is a classical problem but its formulations vary widely. In particular, assumptions about how the pairwise preference information is obtained vary a lot from one reference to another. A subset of preferences is measured adaptively in [Ailon, 2011; Jamieson and Nowak, 2011], while [Freund et al., 2003; Negahban et al., 2012] extract them at random. In other settings, the full preference matrix is observed, but is perturbed by noise: in e.g. [Bradley and Terry, 1952; Luce, 1959; Herbrich et al., 2006], a parametric model is assumed over the set of permutations, which reformulates ranking as a maximum likelihood problem.

Loss functions, performance metrics and algorithmic approaches vary as well. Kenyon-Mathieu and Schudy [2007], for example, derive a PTAS for the minimum feedback arc set problem on tournaments, i.e. the problem of finding a ranking that minimizes the number of upsets (a pair of players where the player ranked lower on the ranking beats the player ranked higher). In practice, the complexity of this method is relatively high, and other authors [see e.g. Keener, 1993; Negahban et al., 2012] have been using spectral

1

Date: September 17, 2018.

²⁰¹⁰ Mathematics Subject Classification. 62F07, 06A07, 90C27.

Key words and phrases. Ranking, seriation, spectral methods.

¹A subset of these results appeared at NIPS 2014.

methods to produce more efficient algorithms (each pairwise comparison is understood as a link pointing to the preferred item). In other cases, such as the classical Analytic Hierarchy Process (AHP) [Saaty, 1980; Barbeau, 1986] preference information is encoded in a "reciprocal" matrix whose Perron-Frobenius eigenvector provides the global ranking. Simple scoring methods such as the point difference rule [Huber, 1963; Wauthier et al., 2013] produce efficient estimates at very low computational cost. Website ranking methods such as PageRank [Page et al., 1998] and HITS [Kleinberg, 1999] seek to rank web pages based on the hyperlink structure of the web, where links do not necessarily express consistent preference relationships (e.g. a can link to b and b can link c, and c can link to a). [Negahban et al., 2012] adapt the PageRank argument to the ranking from pairwise comparisons and Vigna [2009] provides a review of ranking algorithms given pairwise comparisons, in particular those involving the estimation of the stationary distribution of a Markov chain. Ranking has also been approached as a prediction problem, i.e. learning to rank [Schapire et al., 1998; Rajkumar and Agarwal, 2014], with [Joachims, 2002] for example using support vector machines to learn a score function. Finally, in the Bradley-Terry-Luce framework, where multiple observations on pairwise preferences are observed and assumed to be generated by a generalized linear model, the maximum likelihood problem is usually solved using fixed point algorithms or EM-like majorization-minimization techniques [Hunter, 2004]. Jiang et al. [2011] describes the HodgeRank algorithm, which formulates ranking given pairwise comparisons as a least-square problem. This formulation is based on Hodge theory and provides tools to measure the consistency of a set of pairwise comparisons with the existence of a global ranking. Duchi et al. [2010, 2013] analyze the consistency of various ranking algorithms given pairwise comparisons and a query. Preferences are aggregated through standard procedures, e.g., computing the mean of comparisons from different users, then ranking are derived using classical algorithms, e.g., Borda Count, Bradley-Terry-Model maximum likelihood estimation, least squares, odd-ratios [Saaty, 2003].

Here, we show that the ranking problem is directly related to another classical ordering problem, namely *seriation*. Given a similarity matrix between a set of n items and assuming that the items can be ordered along a chain (path) such that the similarity between items decreases with their distance within this chain (i.e. a total order exists), the seriation problem seeks to reconstruct the underlying linear ordering based on unsorted, possibly noisy, pairwise similarity information. Atkins et al. [1998] produced a spectral algorithm that exactly solves the seriation problem in the noiseless case, by showing that for similarity matrices computed from serial variables, the ordering of the eigenvector corresponding to the second smallest eigenvalue of the Laplacian matrix (a.k.a. the Fiedler vector) matches that of the variables. In practice, this means that performing spectral ordering on the similarity matrix exactly reconstructs the correct ordering provided items are organized in a chain.

We adapt these results to ranking to produce a very efficient *spectral ranking algorithm with provable recovery and robustness guarantees*. Furthermore, the seriation formulation allows us to handle semi-supervised ranking problems. Fogel et al. [2013] show that seriation is equivalent to the 2-SUM problem and study convex relaxations to seriation in a semi-supervised setting, where additional structural constraints are imposed on the solution. Several authors [Blum et al., 2000; Feige and Lee, 2007] have also focused on the directly related Minimum Linear Arrangement (MLA) problem, for which excellent approximation guarantees exist in the noisy case, albeit with very high polynomial complexity.

The main contributions of this paper can be summarized as follows. We link seriation and ranking by showing how to construct a consistent similarity matrix based on consistent pairwise comparisons. We then recover the true ranking by applying the spectral seriation algorithm in [Atkins et al., 1998] to this similarity matrix (we call this method SerialRank in what follows). In the noisy case, we then show that spectral seriation can perfectly recover the true ranking even when some of the pairwise comparisons are either corrupted or missing, provided that the pattern of errors is somewhat unstructured. We show in particular that, in a regime where a high proportion of comparisons are observed, some incorrectly, the spectral solution is more robust to noise than classical scoring based methods. On the other hand, when only few comparisons are observed, we show that for Erdös-Rényi graphs, i.e., when pairwise comparisons are observed independently with a given probability, $\Omega(n \log^4 n)$ comparisons suffice for ℓ_2 consistency

of the Fiedler vector and hence ℓ_2 consistency of the retreived ranking w.h.p. On the other hand we need $\Omega(n^{3/2}\log^4 n)$ comparisons to retrieve a ranking whose local perturbations are bounded in ℓ_∞ norm. Since for Erdös-Rényi graphs the induced graph of comparisons is connected with high probability only when the total number of pairs sampled scales as $\Omega(n\log n)$ (aka the coupon collector effect), we need at least that many comparisons in order to retrieve a ranking, therefore the ℓ_2 consistency result can be seen as optimal up to a polylogarithmic factor. Finally, we use the seriation results in [Fogel et al., 2013] to produce semi-supervised ranking solutions.

The paper is organized as follows. In Section 2 we recall definitions related to seriation, and link ranking and seriation by showing how to construct well ordered similarity matrices from well ranked items. In Section 3 we apply the spectral algorithm of [Atkins et al., 1998] to reorder these similarity matrices and reconstruct the true ranking in the noiseless case. In Section 4 we then show that this spectral solution remains exact in a noisy regime where a random subset of comparisons is corrupted. In Section 5 we analyze ranking perturbation results when only few comparisons are given following an Erdös-Rényi graph. Finally, in Section 6 we illustrate our results on both synthetic and real datasets, and compare ranking performance with classical MLE, spectral and scoring based approaches.

2. SERIATION, SIMILARITIES & RANKING

In this section we first introduce the seriation problem, i.e. reordering items based on pairwise similarities. We then show how to write the problem of ranking given pairwise comparisons as a seriation problem.

2.1. **The Seriation Problem.** The seriation problem seeks to reorder n items given a similarity matrix between these items, such that the more similar two items are, the closer they should be. This is equivalent to supposing that items can be placed on a chain where the similarity between two items decreases with the distance between these items in the chain. We formalize this below, following [Atkins et al., 1998].

Definition 2.1. We say that a matrix $A \in \mathbf{S}_n$ is an R-matrix (or Robinson matrix) if and only if it is symmetric and $A_{i,j} \leq A_{i,j+1}$ and $A_{i+1,j} \leq A_{i,j}$ in the lower triangle, where $1 \leq j < i \leq n$.

Another way to formulate R-matrix conditions is to impose $A_{ij} \ge A_{kl}$ if $|i-j| \le |k-l|$ off-diagonal, i.e. the coefficients of A decrease as we move away from the diagonal. We also introduce a definition for strict R-matrices A, whose rows and columns cannot be permuted without breaking the R-matrix monotonicity conditions. We call *reverse identity* permutation the permutation that puts rows and columns $1, 2, \ldots, n$ of a matrix A in reverse order $n, n-1, \ldots, 1$.

Definition 2.2. An R-matrix $A \in \mathbf{S}_n$ is called strict-R if and only if the identity and reverse identity permutations of A are the only permutations reordering A as an R-matrix.

Any R-matrix with only strict R-constraints is a strict R-matrix. Following [Atkins et al., 1998], we will say that A is pre-R if there is a permutation matrix Π such that $\Pi A \Pi^T$ is an R-matrix. Given a pre-R matrix A, the seriation problem consists in finding a permutation Π such that $\Pi A \Pi^T$ is an R-matrix. Note that there might be several solutions to this problem. In particular, if a permutation Π is a solution, then the reverse permutation is also a solution. When only two permutations of A produce R-matrices, A will be called pre-strict-R.

2.2. Constructing Similarity Matrices from Pairwise Comparisons. Given an ordered input pairwise comparison matrix, we now show how to construct a similarity matrix which is *strict-R* when all comparisons are given and consistent with the identity ranking (i.e., items are ranked in increasing order of indices). This means that the similarity between two items decreases with the distance between their ranks. We will then be able to use the spectral seriation algorithm by [Atkins et al., 1998] described in Section 3 to reconstruct the true ranking from a disordered similarity matrix.

We first show how to compute a pairwise similarity from pairwise comparisons between items by counting the number of matching comparisons. Another formulation allows us to handle the generalized linear model.

These two examples are only two particular instances of a broader class of ranking algorithms derived here. Any method which produces R-matrices from pairwise preferences yields a valid ranking algorithm.

2.2.1. Similarities from Pairwise Comparisons. Suppose we are given a matrix of pairwise comparisons $C \in \{-1, 0, 1\}^{n \times n}$ such that $C_{i,j} = -C_{j,i}$ for every $i \neq j$ and

$$C_{i,j} = \begin{cases} 1 & \text{if } i \text{ is ranked higher than } j \\ 0 & \text{if } i \text{ and } j \text{ are not compared or in a draw} \\ -1 & \text{if } j \text{ is ranked higher than } i \end{cases}$$
 (1)

setting $C_{i,i}=1$ for all $i\in\{1,\ldots,n\}$. We define the pairwise similarity matrix S^{match} as

$$S_{i,j}^{\text{match}} = \sum_{k=1}^{n} \left(\frac{1 + C_{i,k} C_{j,k}}{2} \right). \tag{2}$$

Since $C_{i,k}C_{j,k}=1$, if $C_{i,k}$ and $C_{j,k}$ have matching signs, and $C_{i,k}C_{j,k}=-1$ if they have opposite signs, $S_{i,j}^{\mathrm{match}}$ counts the number of matching comparisons between i and j with other reference items k. If i or j is not compared with k, then $C_{i,k}C_{j,k}=0$ and the term $(1+C_{i,k}C_{j,k})/2$ has an neutral effect on the similarity of 1/2. Note that we also have

$$S^{\text{match}} = \frac{1}{2} \left(n \mathbf{1} \mathbf{1}^T + C C^T \right). \tag{3}$$

The intuition behind the similarity S^{match} is easy to understand in a tournament setting: players that beat the same players and are beaten by the same players should have a similar ranking.

The next result shows that when all comparisons are given and consistent with the identity ranking, then the similarity matrix S^{match} is a strict R-matrix. Without loss of generality, we assume that items are ranked in increasing order of their indices. In the general case, we can simply replace the *strict-R* property by the *pre-strict-R* property.

Proposition 2.3. Given all pairwise comparisons between items ranked according to the identity permutation (with no ties), the similarity matrix S^{match} constructed in (2) is a strict R-matrix and

$$S_{i,j}^{\text{match}} = n - |i - j| \tag{4}$$

for all $i, j = 1, \ldots, n$.

Proof. Since items are ranked as 1, 2, ..., n with no ties and all comparisons given, $C_{i,j} = -1$ if i < j and $C_{i,j} = 1$ otherwise. Therefore we obtain from definition (2)

$$S_{i,j}^{\text{match}} = \sum_{k=1}^{\min(i,j)-1} \left(\frac{1+1}{2}\right) + \sum_{k=\min(i,j)}^{\max(i,j)-1} \left(\frac{1-1}{2}\right) + \sum_{k=\max(i,j)}^{n} \left(\frac{1+1}{2}\right)$$

$$= n - (\max(i,j) - \min(i,j))$$

$$= n - |i-j|$$

This means in particular that S^{match} is strictly positive and its coefficients are strictly decreasing when moving away from the diagonal, hence S^{match} is a strict R-matrix.

2.2.2. Similarities in the Generalized Linear Model. Suppose that paired comparisons are generated according to a generalized linear model (GLM), i.e., we assume that the outcomes of paired comparisons are independent and for any pair of distinct items, item i is observed ranked higher than item j with probability

$$P_{i,j} = H(\nu_i - \nu_j) \tag{5}$$

where $\nu \in \mathbb{R}^n$ is a vector of skill parameters and $H : \mathbb{R} \to [0,1]$ is a function that is increasing on \mathbb{R} and such that H(-x) = 1 - H(x) for all $x \in \mathbb{R}$, and $\lim_{x \to -\infty} H(x) = 0$ and $\lim_{x \to \infty} H(x) = 1$. A

well known special instance of the generalized linear model is the Bradley-Terry-Luce model for which $H(x) = 1/(1 + e^{-x})$, for $x \in \mathbb{R}$.

Let $m_{i,j}$ be the number of times items i and j were compared, $C_{i,j}^s \in \{-1,1\}$ be the outcome of comparison s and Q be the matrix of corresponding sample probabilities, i.e. if $m_{i,j} > 0$ we have

$$Q_{i,j} = \frac{1}{m_{i,j}} \sum_{s=1}^{m_{i,j}} \frac{C_{i,j}^s + 1}{2}$$

and $Q_{i,j} = 1/2$ in case $m_{i,j} = 0$. We define the similarity matrix S^{glm} from the observations Q as

$$S_{i,j}^{\text{glm}} = \sum_{k=1}^{n} \mathbf{1}_{\{m_{i,k}m_{j,k} > 0\}} \left(1 - |Q_{i,k} - Q_{j,k}| \right) + \frac{\mathbf{1}_{\{m_{i,k}m_{j,k} = 0\}}}{2}.$$
 (6)

Since the comparison observations are independent we have that $Q_{i,j}$ converges to $P_{i,j}$ as $m_{i,j}$ goes to infinity and the central limit theorem implies that $S_{i,j}^{\text{glm}}$ converges to a Gaussian variable with mean

$$\sum_{k=1}^{n} (1 - |P_{i,k} - P_{j,k}|).$$

The result below shows that this limit similarity matrix is a strict R-matrix when items are properly ordered.

Proposition 2.4. If items are ordered according to the order in decreasing values of the skill parameters, the similarity matrix S^{glm} is a strict R matrix with high probability as the number of observations goes to infinity.

Proof. Without loss of generality, we suppose the true order is 1, 2, ..., n, with $\nu(1) > ... > \nu(n)$. For any i, j, k such that i > j, using the GLM assumption (i) we get

$$P_{i,k} = H(\nu(i) - \nu(k)) < H(\nu(j) - \nu(k)) = P_{j,k}.$$

Since empirical probabilities $Q_{i,j}$ converge to $P_{i,j}$, when the number of observations is large enough, we also have $Q_{i,k} < Q_{j,k}$ for any i,j,k such that i>j (we focus w.l.o.g. on the lower triangle), and we can therefore remove the absolute value in the expression of $S_{i,j}^{\text{glm}}$ for i>j. Hence for any i>j we have

$$S_{i+1,j}^{\text{glm}} - S_{i,j}^{\text{glm}} = -\sum_{k=1}^{n} |Q_{i+1,k} - Q_{j,k}| + \sum_{k=1}^{n} |Q_{i,k} - Q_{j,k}|$$

$$= \sum_{k=1}^{n} (Q_{i+1,k} - Q_{j,k}) - (Q_{i,k} - Q_{j,k})$$

$$= \sum_{k=1}^{n} Q_{i+1,k} - Q_{i,k} < 0.$$

Similarly for any i>j, $S_{i,j-1}^{\rm glm}-S_{i,j}^{\rm glm}<0$, so $S^{\rm glm}$ is a strict R-matrix.

Notice that we recover the original definition of S^{match} in the case of binary comparisons, though it does not fit in the Generalized Linear Model. Note also that these definitions can be directly extended to the setting where multiple comparisons are available for each pair and aggregated in comparisons that take fractional values (e.g., a tournament setting where participants play several times against each other).

3. Spectral Algorithms

We first recall how spectral ordering can be used to recover the true ordering in seriation problems. We then apply this method to the ranking problem.

3.1. **Spectral Seriation Algorithm.** We use the spectral computation method originally introduced in [Atkins et al., 1998] to solve the seriation problem based on the similarity matrices defined in the previous section. We first recall the definition of the Fiedler vector (which is shown to be unique in our setting in Lemma 3.3).

Definition 3.1. The Fiedler value of a symmetric, nonnegative and irreducible matrix A is the smallest non-zero eigenvalue of its Laplacian matrix $L_A = \mathbf{diag}(A\mathbf{1}) - A$. The corresponding eigenvector is called Fiedler vector and is the optimal solution to $\min\{y^T L_A y : y \in \mathbb{R}^n, y^T \mathbf{1} = 0, ||y||_2 = 1\}$.

The main result from [Atkins et al., 1998], detailed below, shows how to reorder pre-R matrices in a noise free case.

Proposition 3.2. [Atkins et al., 1998, Th. 3.3] Let $A \in \mathbf{S}_n$ be an irreducible pre-R-matrix with a simple Fiedler value and a Fiedler vector v with no repeated values. Let $\Pi_1 \in \mathcal{P}$ (respectively, Π_2) be the permutation such that the permuted Fiedler vector $\Pi_1 v$ is strictly increasing (decreasing). Then $\Pi_1 A \Pi_1^T$ and $\Pi_2 A \Pi_2^T$ are R-matrices, and no other permutations of A produce R-matrices.

The next technical lemmas extend the results in Atkins et al. [1998] to strict R-matrices and will be used to prove Theorem 3.6 in next section. The first one shows that without loss of generality, the Fiedler value is simple.

Lemma 3.3. If A is an irreducible R-matrix, up to a uniform shift of its coefficients, A has a simple Fiedler value and a monotonic Fiedler vector.

Proof. We use [Atkins et al., 1998, Th. 4.6] which states that if A is an irreducible R-matrix with $A_{n,1} = 0$, then the Fiedler value of A is a simple eigenvalue. Since A is an R-matrix, $A_{n,1}$ is among its minimal elements. Subtracting it from A does not affect the nonnegativity of A and we can apply [Atkins et al., 1998, Th. 4.6]. Monotonicity of the Fiedler vector then follows from [Atkins et al., 1998, Th. 3.2].

The next lemma shows that the Fiedler vector is strictly monotonic if A is a strict R-matrix.

Lemma 3.4. Let $A \in \mathbf{S}_n$ be an irreducible R-matrix. Suppose there are no distinct indices r < s such that for any $k \notin [r, s]$, $A_{r,k} = A_{r+1,k} = \ldots = A_{s,k}$, then, up to a uniform shift, the Fiedler value of A is simple and its Fiedler vector is strictly monotonic.

Proof. By Lemma 3.3, the Fiedler value of A is simple (up to a uniform shift of A). Let x be the corresponding Fiedler vector of A, x is monotonic by Lemma 3.3. Suppose [r, s] is a nontrivial maximal interval such that $x_r = x_{r+1} = \ldots = x_s$, then by [Atkins et al., 1998, lemma 4.3], for any $k \notin [r, s]$, $A_{r,k} = A_{r+1,k} = \ldots = A_{s,k}$, which contradicts the initial assumption. Therefore x is strictly monotonic.

In fact, we only need a small portion of the R-constraints to be strict for the previous lemma to hold. We now show that the main assumption on A in Lemma 3.4 is equivalent to A being strict-R.

Lemma 3.5. An irreducible R-matrix $A \in \mathbf{S}_n$ is strictly R if and only if there are no distinct indices r < s such that for any $k \notin [r, s], A_{r,k} = A_{r+1,k} = \ldots = A_{s,k}$.

Proof. Let $A \in \mathbf{S}_n$ an R-matrix. Let us first suppose there are no distinct indices r < s such that for any $k \notin [r,s], A_{r,k} = A_{r+1,k} = \ldots = A_{s,k}$. By Lemma 3.4 the Fiedler value of A is simple and its Fiedler vector is strictly monotonic. Hence by Proposition 3.2, only the identity and reverse identity permutations of A produce R-matrices. Now suppose there exist two distinct indices r < s such that for any $k \notin [r,s], A_{r,k} = A_{r+1,k} = \ldots = A_{s,k}$. In addition to the identity and reverse identity permutations, we can locally reverse the order of rows and columns from r to s, since the sub matrix $A_{r:s,r:s}$ is an R-matrix and for any $k \notin [r,s], A_{r,k} = A_{r+1,k} = \ldots = A_{s,k}$. Therefore at least four different permutations of A produce R-matrices, which means that A is not strictly R. \blacksquare

Algorithm 1 (SerialRank)

Input: A set of pairwise comparisons $C_{i,j} \in \{-1,0,1\}$ or [-1,1].

- 1: Compute a similarity matrix S as in §2.2
- 2: Compute the Laplacian matrix

$$L_S = \mathbf{diag}(S1) - S \tag{SerialRank}$$

3: Compute the Fiedler vector of S.

Output: A ranking induced by sorting the Fiedler vector of S (choose either increasing or decreasing order to minimize the number of upsets).

3.2. **SerialRank: a Spectral Ranking Algorithm.** In Section 2, we showed that similarities S^{match} and S^{glm} are *pre-strict-R* when all comparisons are available and consistent with an underlying ranking of items. We now use the spectral seriation method in [Atkins et al., 1998] to reorder these matrices and produce a ranking. Spectral ordering requires computing an extremal eigenvector, at a cost of $O(n^2 \log n)$ flops [Kuczynski and Wozniakowski, 1992]. We call this algorithm SerialRank and prove the following result.

Theorem 3.6. Given all pairwise comparisons for a set of totally ordered items and assuming there are no ties between items, algorithm SerialRank, i.e., sorting the Fiedler vector of the matrix S^{match} defined in (3), recovers the true ranking of items.

Proof. From Proposition 2.3, under assumptions of the proposition S^{match} is a pre-strict R-matrix. Now combining the definition of strict-R matrices in Lemma 3.5 with Lemma 3.4, we deduce that Fiedler value of S^{match} is simple and its Fiedler vector has no repeated values. Hence by Proposition 3.2, only the two permutations that sort the Fiedler vector in increasing and decreasing order produce strict R-matrices and are candidate rankings (by Proposition 2.3 S^{match} is a strict R-matrix when ordered according to the true ranking). Finally we can choose between the two candidate rankings (increasing and decreasing) by picking the one with the least upsets.

Similar results apply for S^{glm} given enough comparisons in the Generalized Linear Model. This last result guarantees recovery of the true ranking of items in the noiseless case. In the next section, we will study the impact of corrupted or missing comparisons on the inferred ranking of items.

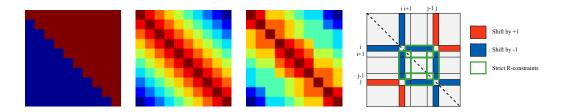


FIGURE 1. The matrix of pairwise comparisons C (far left) when the rows are ordered according to the true ranking. The corresponding similarity matrix S^{match} is a strict R-matrix (center left). The same S^{match} similarity matrix with comparison (3,8) corrupted (center right). With one corrupted comparison, S^{match} keeps enough strict R-constraints to recover the right permutation. In the noiseless case, the difference between all coefficients is at least one and after introducing an error, the coefficients inside the green rectangles still enforce strict R-constraints (far right).

4. EXACT RECOVERY WITH CORRUPTED AND MISSING COMPARISONS

In this section we study the robustness of SerialRank using $S^{\rm match}$ with respect to noisy and missing pairwise comparisons. We will see that noisy comparisons cause ranking ambiguities for the point score method and that such ambiguities are to be lifted by the spectral ranking algorithm. We show in particular that the SerialRank algorithm recovers the exact ranking when the pattern of errors is random and errors are not too numerous. We first study the impact of one corrupted comparison on SerialRank, then extend the result to multiple corrupted comparisons. A similar analysis is provided for missing comparisons as Corollary 8.3. in the Appendix. Finally, Proposition 4.4 provides an estimate of the number of randomly corrupted entries that can be tolerated for perfect recovery of the true ranking. We begin by recalling the definition of the *point score* of an item.

Definition 4.1. The point score w_i of an item i, also known as point-difference, or row-sum is defined as $w_i = \sum_{k=1}^n C_{k,i}$, which corresponds to the number of wins minus the number of losses in a tournament setting.

In the following we will denote by w the point score vector.

Proposition 4.2. Given all pairwise comparisons $C_{s,t} \in \{-1,1\}$ between items ranked according to their indices, suppose the sign of one comparison $C_{i,j}$ (and its counterpart $C_{j,i}$) is switched, with i < j. If j - i > 2 then S^{match} defined in (3) remains strict-R, whereas the point score vector w has ties between items i and i + 1 and items j and j - 1.

Proof. We give some intuition for the result in Figure 1. We write the true score and comparison matrix w and C, while the observations are written \hat{w} and \hat{C} respectively. This means in particular that $\hat{C}_{i,j} = -C_{i,j} = 1$ and $\hat{C}_{j,i} = -C_{j,i} = -1$. To simplify notations we denote by S the similarity matrix S^{match} (respectively \hat{S} when the similarity is computed from observations). We first study the impact of a corrupted comparison $C_{i,j}$ for i < j on the point score vector \hat{w} . We have

$$\hat{w}_i = \sum_{k=1}^n \hat{C}_{k,i} = \sum_{k=1}^n C_{k,i} + \hat{C}_{j,i} - C_{j,i} = w_i - 2 = w_{i+1},$$

similarly $\hat{w}_j = w_{j-1}$, whereas $\hat{w}_k = w_k$ for $k \neq i, j$. Hence, the incorrect comparison induces two ties in the point score vector w. Now we show that the similarity matrix defined in (3) breaks these ties, by showing that it is a strict R-matrix. Writing \hat{S} in terms of S, we get for any $t \neq i, j$

$$[\hat{C}\hat{C}^T]_{i,t} = \sum_{k \neq j} \left(\hat{C}_{i,k} \hat{C}_{t,k} \right) + \hat{C}_{i,j} \hat{C}_{t,j} = \sum_{k \neq j} \left(C_{i,k} C_{t,k} \right) + \hat{C}_{i,j} C_{t,j} = \begin{cases} [CC^T]_{i,t} - 2 & \text{if } t < j \\ [CC^T]_{i,t} + 2 & \text{if } t > j. \end{cases}$$

Thus we obtain

$$\hat{S}_{i,t} = \begin{cases} S_{i,t} - 1 & \text{if } t < j \\ S_{i,t} + 1 & \text{if } t > j, \end{cases}$$

(remember there is a factor 1/2 in the definition of S). Similarly we get for any $t \neq i, j$

$$\hat{S}_{j,t} = \begin{cases} S_{j,t} + 1 & \text{if } t < i \\ S_{j,t} - 1 & \text{if } t > i. \end{cases}$$

Finally, for the single corrupted index pair (i, j), we get

$$\hat{S}_{i,j} = \frac{1}{2} \left(n + \sum_{k \neq i,j} \left(\hat{C}_{i,k} \hat{C}_{j,k} \right) + \hat{C}_{i,i} \hat{C}_{j,i} + \hat{C}_{i,j} \hat{C}_{j,j} \right) = S_{i,j} - 1 + 1 = S_{i,j}.$$

The diagonal of S is not impacted since $[\hat{C}\hat{C}^T]_{i,i} = \sum_{k=1}^n \left(\hat{C}_{i,k}\hat{C}_{i,k}\right) = n$. For all other coefficients (s,t) such that $s,t \neq i,j$, we also have $\hat{S}_{s,t} = S_{s,t}$, which means that all rows or columns outside of i,j are left

unchanged. We first observe that these last equations, together with our assumption that j-i>2 and the fact that the elements of the exact S in (4) differ by at least one, imply that

$$\hat{S}_{s,t} \leq \hat{S}_{s+1,t}$$
 and $\hat{S}_{s,t+1} \leq \hat{S}_{s,t}$, for $s < t$

so \hat{S} remains an R-matrix. Note that this result remains true even when j-i=2, but we need some strict inequalities to show uniqueness of the retrieved order. Indeed, because j-i>2 all these R constraints are strict except between elements of rows i and i + 1, and rows j - 1 and j (and similarly for columns). These ties can be broken using the fact that

$$\hat{S}_{i,j-1} = S_{i,j-1} - 1 < S_{i+1,j-1} - 1 = \hat{S}_{i+1,j-1} - 1 < \hat{S}_{i+1,j-1}$$

which means that \hat{S} is still a strict R-matrix (see Figure 1) since j-1>i+1 by assumption.

We now extend this result to multiple errors.

Proposition 4.3. Given all pairwise comparisons $C_{s,t} \in \{-1,1\}$ between items ranked according to their indices, suppose the signs of m comparisons indexed $(i_1, j_1), \ldots, (i_m, j_m)$ are switched. If the following condition (7) holds true,

$$|s-t| > 2$$
, for all $s, t \in \{i_1, \dots, i_m, j_1, \dots, j_m\}$ with $s \neq t$, (7)

then S^{match} defined in (3) remains strict-R, whereas the point score vector w has 2m ties.

Proof. We write the true score and comparison matrix w and C, while the observations are written \hat{w} and \hat{C} respectively, and without loss of generality we suppose $i_l < j_l$. This implies that $\hat{C}_{i_l,j_l} = -C_{i_l,j_l} = 1$ and $\hat{C}_{j_l,i_l} = -C_{j_l,i_l} = -1$ for all l in $\{1,\ldots,m\}$. To simplify notations, we denote by S the similarity matrix S^{match} (respectively \hat{S} when the similarity is computed from observations).

As in the proof of Proposition 4.2, corrupted comparisons indexed (i_l, j_l) induce shifts of ± 1 on columns and rows i_l and j_l of the similarity matrix S^{match} , while $S^{\mathrm{match}}_{i_l,j_l}$ values remain the same. Since there are several corrupted comparisons, we also need to check the values of \hat{S} at the intersections of rows and columns with indices of corrupted comparisons. Formally, for any $(i,j) \in \{(i_1,j_1),\dots,(i_m,j_m)\}$ and $t \notin \{i_1, \ldots, i_m, j_1, \ldots, j_m\}$

$$\hat{S}_{i,t} = \begin{cases} S_{i,t} + 1 & \text{if } t < j \\ S_{i,t} - 1 & \text{if } t > j, \end{cases}$$

Similarly for $t \notin \{i_1, \ldots, i_m, j_1, \ldots, j_m\}$

$$\hat{S}_{j,t} = \begin{cases} S_{j,t} - 1 & \text{if } t < i \\ S_{j,t} + 1 & \text{if } t > i. \end{cases}$$

Let (s, s') and $(t, t') \in \{(i_1, j_1), \dots (i_m, j_m)\}$, we have

$$\hat{S}_{s,t} = \frac{1}{2} \left(n + \sum_{k \neq s',t'} \left(\hat{C}_{s,k} \hat{C}_{t,k} \right) + \hat{C}_{s,s'} \hat{C}_{t,s'} + \hat{C}_{s,t'} \hat{C}_{t,t'} \right)
= \frac{1}{2} \left(n + \sum_{k \neq s',t'} \left(C_{s,k} C_{t,k} \right) - C_{s,s'} C_{t,s'} - C_{s,t'} C_{t,t'} \right)$$

Without loss of generality we suppose s < t, and since s < s' and t < t', we obtain

$$\hat{S}_{s,t} = \begin{cases} S_{s,t} & \text{if } t > s' \\ S_{s,t} + 2 & \text{if } t < s'. \end{cases}$$

Similar results apply for other intersections of rows and columns with indices of corrupted comparisons (i.e., shifts of 0, +2, or -2). For all other coefficients (s,t) such that $s,t \notin \{i_1,\ldots,i_m,j_1,\ldots,j_m\}$, we have $\hat{S}_{s,t} = S_{s,t}$. We first observe that these last equations, together with our assumption that $j_l - i_l > 2$, mean that

$$\hat{S}_{s,t} \leq \hat{S}_{s+1,t}$$
 and $\hat{S}_{s,t+1} \leq \hat{S}_{s,t}$, for any $s < t$

so \hat{S} remains an R-matrix. Moreover, since $j_l - i_l > 2$ all these R constraints are strict except between elements of rows i_l and $i_l + 1$, and rows $j_l - 1$ and j_l (similar for columns). These ties can be broken using the fact that for $k = j_l - 1$

$$\hat{S}_{i_l,k} = S_{i_l,k} - 1 < S_{i_l+1,k} - 1 = \hat{S}_{i_l+1,k} - 1 < \hat{S}_{i_l+1,k}$$

which means that \hat{S} is still a strict R-matrix since $k = j_l - 1 > i_l + 1$. Moreover, using the same argument as in the proof of Proposition 4.2, corrupted comparisons induces 2m ties in the point score vector w.

For the case of one corrupted comparison, note that the separation condition on the pair of items (i, j) is necessary. When the comparison $C_{i,j}$ between two adjacent items is corrupted, no ranking method can break the resulting tie. For the case of arbitrary number of corrupted comparisons, condition (7) is a sufficient condition only. We study exact ranking recovery conditions with missing comparisons in the Appendix, using similar arguments. We now estimate the number of randomly corrupted entries that can be tolerated while maintaining exact recovery of the true ranking.

Proposition 4.4. Given a comparison matrix for a set of n items with m corrupted comparisons selected uniformly at random from the set of all possible item pairs. Algorithm SerialRank guarantees that the probability of recovery p(n,m) satisfies $p(n,m) \ge 1 - \delta$, provided that $m = O(\sqrt{\delta n})$. In particular, this implies that p(n,m) = 1 - o(1) provided that $m = o(\sqrt{n})$.

Proof. Let \mathcal{P} be the set of all distinct pairs of items from the set $\{1, 2, \ldots, n\}$. Let \mathcal{X} be the set of all admissible sets of pairs of items, i.e. containing each $X \subseteq \mathcal{P}$ such that X satisfies condition (7). We consider the case of $m \geq 1$ distinct pairs of items sampled from the set \mathcal{P} uniformly at random without replacement. Let X_i denote the set of sampled pairs given that i pairs are sampled. We seek to bound $p(n,m) = \mathbf{Prob}(X_m \in \mathcal{X})$. Given a set of pairs $X \in \mathcal{X}$, let T(X) be the set of non-admissible pairs, i.e. containing $(i,j) \in \mathcal{P} \setminus X$ such that $X \cup (i,j) \notin \mathcal{X}$. We have

$$\mathbf{Prob}(X_m \in \mathcal{X}) = \sum_{x \in \mathcal{X}: |x| = m - 1} \left(1 - \frac{|T(x)|}{|\mathcal{P}| - (m - 1)} \right) \mathbf{Prob}(X_{m - 1} = x). \tag{8}$$

Note that every selected pair from \mathcal{P} contributes at most 15n non-admissible pairs. Indeed, given a selected pair (i,j), a non-admissible pair (s,t) should respect one of the following conditions $|s-i| \leq 2$, $|s-j| \leq 2$, $|t-i| \leq 2$, $|t-j| \leq 2$ or $|s-t| \leq 2$. Given any item s, there are 15 possible choice of t to output a non-admissible pair (s,t), resulting in at most 15n non-admissible pairs for the selected pair (i,j).

Hence, for every $x \in \mathcal{X}$ we have

$$|T(x)| \le 15n|x|.$$

Combining this with (8) and the fact that $|\mathcal{P}| = \binom{n}{2}$, we have

$$\mathbf{Prob}(X_m \in \mathcal{X}) \ge \left(1 - \frac{15n}{\binom{n}{2} - (m-1)}(m-1)\right) \mathbf{Prob}(X_{m-1} \in \mathcal{X}).$$

From this it follows

$$p(n,m) \geq \prod_{i=1}^{m-1} \left(1 - \frac{15n}{\binom{n}{2} - (i-1)} i \right)$$
$$\geq \prod_{i=1}^{m-1} \left(1 - \frac{i}{a(n,m)} \right)$$

where

$$a(n,m) = \frac{\binom{n}{2} - (m-1)}{15n}.$$

Notice that when m=o(n) we have $\left(1-\frac{i}{a(n,m)}\right)\sim \exp(-30i/n)$ and

$$\prod_{i=1}^{m-1} \left(1 - \frac{i}{a(n,m)} \right) \sim \prod_{i=1}^{m-1} \exp(-30i/n) \sim \exp\left(-\frac{15m^2}{n}\right) \text{ for large } n.$$

Hence, given $\delta>0,$ $p(n,m)\geq 1-\delta$ provided that $m=O(\sqrt{n\delta}).$ If $\delta=o(1),$ the condition is $m=o(\sqrt{n}).$

5. SPECTRAL PERTURBATION ANALYSIS

In this section we analyze how SerialRank performs when only a small fraction of pairwise comparisons are given. We show that for Erdös-Rényi graphs, i.e., when pairwise comparisons are observed independently with a given probability, $\Omega(n\log^4 n)$ comparisons suffice for ℓ_2 consistency of the Fiedler vector and hence ℓ_2 consistency of the retreived ranking w.h.p. On the other hand we need $\Omega(n^{3/2}\log^4 n)$ comparisons to retrieve a ranking whose local perturbations are bounded in ℓ_∞ norm. Since Erdös-Rényi graphs are connected with high probability only when the total number of pairs sampled scales as $\Omega(n\log n)$, we need at least that many comparisons in order to retrieve a ranking, therefore the ℓ_2 consistency result can be seen as optimal up to a polylogarithmic factor.

Our bounds are mostly related to the work of [Wauthier et al., 2013]. In its simplified version [Theorem 4.2 Wauthier et al., 2013] shows that when ranking items according to their point score, for any precision parameter $\mu \in (0,1)$, sampling independently with fixed probability $\Omega\left(\frac{n\log n}{\mu^2}\right)$ comparisons guarantees that the maximum displacement between the retrieved ranking and the true ranking, i.e., the ℓ_{∞} distance to the true ranking, is bounded by μn with high probability for n large enough.

Sample complexity bounds have also been studied for the Rank Centrality algorithm [Dwork et al., 2001; Negahban et al., 2012]. In their analysis, [Negahban et al., 2012] suppose that some pairs are sampled independently with fixed probability, and then k comparisons are generated for each sampled pair, under a Bradley-Terry-Luce model (BTL). When ranking items according to the stationary distribution of a transition matrix estimated from comparisons, sampling $\Omega(n \cdot \operatorname{polylog}(n))$ pairs are enough to bound the relative ℓ_2 norm perturbation of the stationary distribution. However, as pointed out by [Wauthier et al., 2013], repeated measurements are not practical, e.g., if comparisons are derived from the outcomes of sports games or the purchasing behavior of a customer (a customer typically wants to purchase a product only once). Moreover, [Negahban et al., 2012] do not provide bounds on the relative ℓ_{∞} norm perturbation of the ranking.

We also refer the reader to the recent work of Rajkumar and Agarwal [2014], who provide a survey of sample complexity bounds for Rank Centrality, maximum likelihood estimation, least-square ranking and an SVM based ranking, under a more flexible sampling model. However, those bounds only give the sampling complexity for exact recovery of ranking, which is usually prohibitive when n is large, and are more difficult to interpret.

Finally, we refer the interested reader to [Huang et al., 2008; Shamir and Tishby, 2011] for sampling complexity bounds in the context of spectral clustering.

Limitations. We emphasize that sampling models based on Erdös-Rényi graphs are not the most realistic, though they have been studied widely in the literature [see for instance Feige et al., 1994; Braverman and Mossel, 2008; Wauthier et al., 2013]. Indeed, pairs are not likely to be sampled independently. For instance, when ranking movies, popular movies in the top ranks are more likely to be compared. Corrupted comparisons are also more likely between items that have close rankings. We hope to extend our perturbation analysis to more general models in future work.

A second limitation of our perturbation analysis comes from the setting of ordinal comparisons, i.e., binary comparisons, since in many applications, several comparisons are provided for each sampled pair. Nevertheless, the setting of ordinal comparisons is interesting for the analysis of SerialRank, since numerical

experiments suggest that it is the setting for which SerialRank provides the best results compared to other methods. Note that in practice, we can easily get rid of this limitation (see Section 2.2.2 and 6). We refer the reader to numerical experiments in Section 6, as well as a recent paper by Cucuringu [2015], which introduces another ranking algorithm called SyncRank, and provides extensive numerical experiments on state-of-the-art ranking algorithms, including SerialRank.

Choice of Laplacian: normalized vs. unnormalized. In the spectral clustering literature, several constructions for the Laplacian operators are suggested, namely the unnormalized Laplacian (used in Serial-Rank), the symmetric normalized Laplacian, and the non-symmetric normalized Laplacian. Von Luxburg et al. [2008] show stronger consistency results for spectral clustering by using the non-symmetric normalized Laplacian. Here, we show that the Fiedler vector of the normalized Laplacian is an affine function of the ranking, hence sorting the Fiedler vector still guarantees exact recovery of the ranking, when all comparisons are observed and consistent with a global ranking. In contrast, we only get an asymptotic expression for the unnormalized Laplacian (cf. section 8). This motivated us to provide an analysis of SerialRank robustness based on the normalized Laplacian, though in practice the use of the unnormalized Laplacian is valid and seems to give better results (cf. Figures 2 and 5).

Notations. Throughout this section, we only focus on the similarity S^{match} in (3) and write it S to simplify notations. W.l.o.g. we assume in the following that the true ranking is the identity, hence S is an R-matrix. We write $\|\cdot\|_2$ the operator norm of a matrix, which corresponds to the maximal absolute eigenvalue for symmetric matrices. $\|\cdot\|_F$ denotes the Frobenius norm. We refer to the eigenvalues of the Laplacian as λ_i , with $\lambda_1=0\leq \lambda_2\leq \ldots \leq \lambda_n$. For any quantity x, we denote by \tilde{x} its perturbed analogue. We define the residual matrix $R=\tilde{S}-S$ and write f the normalized Fiedler vector of the Laplacian matrix L_S . We define the degree matrix $D_S=\operatorname{\mathbf{diag}}(D\mathbf{1})$ the diagonal matrix whose elements are the row-sums of matrix S. Whenever we use the abreviation w.h.p., this means that the inequality is true with probability greater than 1-2/n. Finally, we will use c>0 for absolute constants, whose values are allowed to vary from one equation to another.

We assume that our information on preferences is both incomplete and corrupted. Specifically, pairwise comparisons are independently sampled with probability q and these sampled comparisons are consistent with the underlying total ranking with probability p. Let us define $\tilde{C}=B\circ C$ the matrix of observed comparisons, where C is the true comparison matrix defined in (1), \circ is the Hadamard product and B is a symmetric matrix with entries

$$B_{i,j} = \begin{cases} 0 & \text{with probability } 1 - q \\ 1 & \text{with probability } qp \\ -1 & \text{with probability } q(1 - p). \end{cases}$$

In order to obtain an unbiased estimator of the comparison matrix defined in (1), we normalize \tilde{C} by its mean value q(2p-1) and redefine \tilde{S} as

$$\tilde{S} = \frac{1}{q^2(2p-1)^2} \tilde{C}\tilde{C}^T + n\mathbf{1}\mathbf{1}^T.$$

For ease of notations we have dropped the factor 1/2 in (3) w.l.o.g. (positive multiplicative factors of the Laplacian do not affect its eigenvectors).

5.1. **Results.** We now state our main results. The first one bounds ℓ_2 perturbations of the Fiedler vector f with both missing and corrupted comparisons. Note that f and \tilde{f} are normalized.

Theorem 5.7. For every $\mu \in (0,1)$ and n large enough, if $q > \frac{\log^4 n}{\mu^2 (2p-1)^4 n}$, then

$$\|\tilde{f} - f\|_2 \le c \frac{\mu}{\sqrt{\log n}}$$

with probability at least 1 - 2/n, where c > 0 is an absolute constant.

As n goes to infinity the perturbation of the Fiedler vector goes to zero, and we can retrieve the "true" ranking by reordering the Fiedler vector. Hence this bounds provides ℓ_2 consistency of the ranking, with an optimal sampling complexity (up to a polylogarithmic factor).

The second result bounds local perturbations of the ranking with π referring to the "true" ranking and $\tilde{\pi}$ to the ranking retrieved by SerialRank.

Theorem 5.10. For every $\mu \in (0,1)$ and n large enough, if $q > \frac{\log^4 n}{\mu^2(2p-1)^4\sqrt{n}}$, then

$$\|\tilde{\pi} - \pi\|_{\infty} \le c\mu n$$

with probability at least 1 - 2/n, where c > 0 is an absolute constant.

This bound quantifies the maximum displacement of any item's ranking. μ can be seen a "precision" parameter. For instance, if we set $\mu = 0.1$, Theorem 5.10 means that we can expect the maximum displacement of any item's ranking to be less than $0.1 \cdot n$ when observing $c^2 \cdot 100 \cdot n \sqrt{n} \cdot \log^4 n$ comparisons (with p = 1).

We conjecture Theorem 5.10 still holds true if the condition $q > \log^4 n/\mu^2 (2p-1)^4 \sqrt{n}$ is replaced by the weaker condition $q > \log^4 n/\mu^2 (2p-1)^4 n$.

- 5.2. **Sketch of the proof.** The proof of these results relies on classical perturbation arguments and is structured as follows.
 - Step 1: Bound $\|\tilde{D}_S D_S\|_2$, $\|\tilde{S} S\|_2$ with high probability using concentration inequalities on quadratic forms of Bernoulli variables and results from [Achlioptas and McSherry, 2007].
 - Step 2. Show that the normalized Laplacian $L = \mathbf{I} D^{-1}S$ has a linear Fiedler vector and bound the eigengap between the Fiedler value and other eigenvalues.
 - Step 3. Bound $||f f||_2$ using Davis-Kahan theorem and bounds of steps 1 and 2.
 - Step 4. Use the linearity of the Fiedler vector to translate this result into a bound on the maximum displacement of the retrieved ranking $\|\tilde{\pi} \pi\|_{\infty}$.

We now turn to the proof itself.

- 5.3. Step 1: Bounding $\|\tilde{D}_S D_S\|_2$ and $\|\tilde{S} S\|_2$. Here, we seek to bound $\|\tilde{D}_S D_S\|_2$ and $\|\tilde{S} S\|_2$ with high probability using concentration inequalities.
- 5.3.1. *Bounding the norm of the degree matrix.* We first bound perturbations of the degree matrix with both missing and corrupted comparisons.

Lemma 5.1. For every $\mu \in (0,1)$ and $n \geq 100$, if $q \geq \frac{\log^4 n}{\mu^2 (2p-1)^4 n}$ then

$$\|\tilde{D}_S - D_S\|_2 \le \frac{3\mu n^2}{\sqrt{\log n}}$$

with probability at least 1 - 1/n.

Proof. Let $R = \tilde{S} - S$ and $\delta = \operatorname{diag} D_R = \operatorname{diag}((\tilde{S} - S)\mathbf{1})$. Since D_S and \tilde{D}_S are diagonal matrices, $\|\tilde{D}_S - D_S\|_2 = \max |\delta_i|$. We first seek a concentration inequality for each δ_i and then derive a bound on $\|\tilde{D}_S - D_S\|_2$.

By definition of the similarity matrix S and its perturbed analogue \tilde{S} we have

$$R_{ij} = \sum_{k=1}^{n} C_{ik} C_{jk} \left(\frac{B_{ik} B_{jk}}{q^2 (2p-1)^2} - 1 \right).$$

Hence

$$\delta_i = \sum_{j=1}^n R_{ij} = \sum_{j=1}^n \sum_{k=1}^n C_{ik} C_{jk} \left(\frac{B_{ik} B_{jk}}{q^2 (2p-1)^2} - 1 \right).$$

Notice that we can arbitrarily fix the diagonal values of R to zeros. Indeed, the similarity between an element and itself should be a constant by convention, which leads to $R_{ii} = \tilde{S}_{ii} - S_{ii} = 0$ for all items i. Hence we could take $j \neq i$ in the definition of δ_i , and we can consider B_{ik} independent of B_{jk} in the associated summation.

We first seek a concentration inequality for each δ_i . Notice that

$$\delta_{i} = \sum_{j=1}^{n} \sum_{k=1}^{n} C_{ik} C_{jk} \left(\frac{B_{ik} B_{jk}}{q^{2} (2p-1)^{2}} - 1 \right)$$

$$= \sum_{k=1}^{n} \left(\frac{C_{ik} B_{ik}}{q (2p-1)} \sum_{j=1}^{n} C_{jk} \left(\frac{B_{jk}}{q (2p-1)} - 1 \right) \right) + \sum_{k=1}^{n} \sum_{j=1}^{n} C_{ik} C_{jk} \left(\frac{B_{ik}}{q (2p-1)} - 1 \right).$$
Ouad

Lin

The first term (denoted Quad in the following) is quadratic with respect to the B_{jk} while the second term (denoted Lin in the following) is linear. Both terms have mean zero since the B_{ik} are independent of the B_{jk} . We begin by bounding the quadratic term Quad. Let $X_{jk} = C_{jk} \left(\frac{1}{q(2p-1)} B_{jk} - 1 \right)$. We have

$$\mathbf{E}(X_{jk}) = C_{jk} \left(\frac{qp - q(1-p)}{q(2p-1)} - 1 \right) = 0,$$

$$\mathbf{var}(X_{jk}) = \frac{\mathbf{var}(B_{jk})}{q^2(2p-1)^2} = \frac{1}{q^2(2p-1)^2} (q - q^2(2p-1)^2) = \frac{1}{q(2p-1)^2} - 1 \le \frac{1}{q(2p-1)^2},$$

$$|X_{jk}| = \left| \frac{B_{jk}}{q(2p-1)} - 1 \right| \le 1 + \frac{1}{q(2p-1)} \le \frac{2}{q(2p-1)} \le \frac{2}{q(2p-1)^2}.$$

By applying Bernstein's inequality for any t > 0

$$\mathbf{Prob}\left(\left|\sum_{j=1}^{n} X_{jk}\right| > t\right) \le 2\exp\left(\frac{-q(2p-1)^{2}t^{2}}{2(n+2t/3)}\right) \le 2\exp\left(\frac{-q(2p-1)^{2}t^{2}}{2(n+t)}\right). \tag{9}$$

Now notice that

and

$$\begin{aligned} \mathbf{Prob}(|\mathrm{Quad}| > t) &= \mathbf{Prob}\left(\left|\sum_{k=1}^{n} \left(C_{ik} \frac{B_{ik}}{q(2p-1)} \sum_{j=1}^{n} X_{jk}\right)\right| > t\right) \\ &\leq \mathbf{Prob}\left(\sum_{k=1}^{n} \left(\frac{|B_{ik}|}{q(2p-1)}\right) \max_{l} |\sum_{j=1}^{n} X_{jl}| > t\right). \end{aligned}$$

By applying a union bound to the first Bernstein inequality (9), for any t > 0

Prob
$$\left(\max_{l} \left| \sum_{j=1}^{n} X_{jl} \right| > \sqrt{t} \right) \le 2n \exp \left(\frac{-tq(2p-1)^2}{2(n+\sqrt{t})} \right).$$

Moreover, since $\mathbf{E} |B_{ik}| = q$ we also get from Bernstein's inequality that for any t > 0

Prob
$$\left(\sum_{k=1}^{n} \frac{|B_{ik}|}{q(2p-1)} > \frac{n}{2p-1} + \sqrt{t} \right) \le \exp\left(\frac{-tq(2p-1)^2}{2(n+\sqrt{t})} \right).$$

We deduce from these last three inequalities that for any t>0

$$\mathbf{Prob}(|\mathsf{Quad}| > t) \le (2n+1) \exp\left(\frac{-tq(2p-1)^2}{2(n+\sqrt{t})}\right).$$

Taking $t = \mu^2 (2p-1)^2 n^2 / \log n$ and $q \ge \frac{\log^4 n}{\mu^2 (2p-1)^4 n}$, with $\mu \le 1$, we have $\sqrt{t} \le n$ and we deduce that

$$\mathbf{Prob}\left(|\mathsf{Quad}| > \frac{2\mu n^2}{\sqrt{\log n}}\right) \le (2n+1)\exp\left(-\frac{\log^3 n}{4}\right). \tag{10}$$

We now bound the linear term Lin.

$$\begin{aligned} \mathbf{Prob}(|\mathrm{Lin}| > t) &= & \mathbf{Prob}\left(\left|\sum_{j=1}^{n}\sum_{k=1}^{n}C_{ik}C_{jk}\left(\frac{B_{ik}}{q(2p-1)} - 1\right)\right| > t\right) \\ &\leq & \mathbf{Prob}\left(\sum_{k=1}^{n}|C_{ik}|\max_{l}|\sum_{j=1}^{n}X_{jl}| > t\right) \\ &\leq & \mathbf{Prob}\left(\max_{k}|\sum_{j=1}^{n}X_{jk}| > t/n\right), \end{aligned}$$

hence

Prob(|Lin| > t)
$$\leq 2n \exp\left(\frac{-t^2 q (2p-1)^2}{2n^2 (n+t/n)}\right)$$
.

Taking $t = \mu n^2/(\log n)^{1/2}$ and $q \ge \frac{\log^4 n}{\mu^2(2p-1)^4 n}$, with $\mu \le 1$, we have $t \le n^2$ and we deduce that

$$\mathbf{Prob}(|\mathsf{Lin}| > t) \le 2n \exp\left(-\frac{\log^3 n}{4}\right). \tag{11}$$

Finally, combining equations (10) and (11), we obtain for $q \ge \frac{\log^4 n}{\mu^2 (2p-1)^4 n}$, with $\mu \le 1$

$$\operatorname{Prob}\left(|\delta_i| > \frac{3\mu n^2}{\sqrt{\log n}}\right) \leq (4n+1)\exp\left(-\frac{\log^3 n}{4}\right).$$

Now, using a union bound, this shows that for $q \ge \frac{\log^4 n}{\mu^2 (2p-1)^4 n}$,

Prob
$$\left(\max |\delta_i| > \frac{3\mu n^2}{\sqrt{\log n}} \right) \le n(4n+1) \exp\left(-\frac{\log^3 n}{4} \right),$$

which is less than 1/n for $n \ge 100$.

5.3.2. Bounding perturbations of the comparison matrix C. Here, we adapt results in [Achlioptas and McSherry, 2007] to bound perturbations of the comparison matrix. We will then use bounds on the perturbations of C to bound $\|\tilde{S} - S\|_2$.

Lemma 5.2. For $n \ge 104$ and $q \ge \frac{\log^3 n}{n}$,

$$||C - \tilde{C}||_2 \le \frac{c}{2p-1} \sqrt{\frac{n}{q}},\tag{12}$$

with probability at least 1 - 2/n, where c is an absolute constant.

Proof. The main argument of the proof is to use the independence of the C_{ij} for i < j in order to bound $\|\tilde{C} - C\|_2$ by a constant times $\sigma \sqrt{n}$, where σ is the standard deviation of C_{ij} . To isolate independent entries in the perturbation matrix, we first need to break the anti-symmetry of $\tilde{C} - C$ by decomposing $X = \tilde{C} - C$ into its upper triangular part and its lower triangular part, i.e., $\tilde{C} - C = X_{\rm up} + X_{\rm low}$, with $X_{\rm up} = -X_{\rm low}^T$

(diagonal entries of $\tilde{C}-C$ can be arbitrarily set to 0). Entries of $X_{\rm up}$ are all independent, with variance less than the variance of \tilde{C}_{ij} . Indeed, lower entries of $X_{\rm up}$ are equal to 0 and hence have variance 0. Notice that

$$\|\tilde{C} - C\|_2 = \|X_{\text{up}} + X_{\text{low}}\|_2 \le \|X_{\text{up}}\|_2 + \|X_{\text{low}}\|_2 \le 2\|X_{\text{up}}\|_2,$$

so bounding $||X_{up}||_2$ will give us a bound on $||X||_2$. In the rest of the proof we write X_{up} instead of X to simplify notations. We can now apply [Achlioptas and McSherry, 2007, Th. 3.1] to X. Since

$$X_{ij} = \tilde{C}_{ij} - C_{ij} = C_{ij} \left(\frac{B_{ij}}{q(2p-1)} - 1 \right),$$

we have (cf. proof of Lemma 5.1) $\mathbf{E}(X_{ij}) = 0$, $\mathbf{var}(X_{ij}) \leq \frac{1}{q(2p-1)^2}$, and $|X_{ij}| \leq \frac{2}{q(2p-1)}$. Hence for a given $\epsilon > 0$ such that

$$\frac{4}{q(2p-1)} \le \left(\frac{\log(1+\epsilon)}{2\log(2n)}\right)^2 \frac{\sqrt{2n}}{\sqrt{q}(2p-1)},\tag{13}$$

for any $\theta > 0$ and $n \geq 76$,

$$\mathbf{Prob}\left(\|X\|_2 \ge 2(1+\epsilon+\theta)\frac{1}{\sqrt{q}(2p-1)}\sqrt{2n}\right) < 2\exp\left(-16\frac{\theta^2}{\epsilon^4}\log^3 n\right). \tag{14}$$

For $q \geq \frac{(\log 2n)^3}{n}$ and taking $\epsilon \geq \exp(\sqrt(16/\sqrt(2))) - 1$ (so $\log(1+\epsilon)^2 \geq 16/\sqrt{2}$) means inequality (13) holds. Taking (14) with $\epsilon = 30$ and $\theta = 30$ we get

$$\mathbf{Prob}\left(\|X\|_{2} \ge \frac{2\sqrt{2}(1+30+30)}{2p-1}\sqrt{\frac{n}{q}}\right) < 2\exp\left(-10^{-2}\log^{3}n\right). \tag{15}$$

Hence for $n \ge 104$, we have $\log^3 n > 100$ and

Prob
$$\left(\|X\|_2 \ge \frac{173}{2p-1} \sqrt{\frac{n}{q}} \right) < 2/n.$$

Noting that $\log 2n \le 1.15 \log n$ for $n \ge 104$, we obtain the desired result by choosing $c = 2 \times 173 \times \sqrt{1.15} \le 371$.

5.3.3. Bounding the perturbation of the similarity matrix ||S||. We now seek to bound $||\tilde{S} - S||$ with high probability.

Lemma 5.3. For every $\mu \in (0,1)$, $n \ge 104$, if $q > \frac{\log^4 n}{\mu^2 (2p-1)^2 n}$, then

$$\|\tilde{S} - S\|_2 \le c \frac{\mu n^2}{\sqrt{\log n}},$$

with probability at least 1 - 2/n, where c is an absolute constant.

Proof. Let $X = \tilde{C} - C$. We have

$$\tilde{C}\tilde{C}^T = (C+X)(C+X)^T = CC^T + XX^T + XC^T + CX^T,$$

hence

$$\tilde{S} - S = XX^T + XC^T + CX^T,$$

and

$$\|\tilde{S} - S\|_2 \le \|XX^T\|_2 + \|XC^T\|_2 + \|CX^T\|_2 \le \|X\|_2^2 + 2\|X\|_2\|C\|_2.$$

From Lemma 5.2 we deduce that for $n \ge 104$ and $q \ge \frac{\log^4 n}{n}$, with probability at least 1 - 2/n

$$\|\tilde{S} - S\|_2 \le \frac{c^2 n}{q(2p-1)^2} + \frac{2c}{2p-1} \sqrt{\frac{n}{q}} \|C\|_2.$$
 (16)

Notice that $||C||_2^2 \leq \mathbf{Tr}(CC^T) = n^2$, hence $||C||_2 \leq n$ and

$$\|\tilde{S} - S\|_2 \le \frac{c^2 n}{q(2p-1)^2} + \frac{2cn}{2p-1} \sqrt{\frac{n}{q}}.$$
 (17)

By taking $q > \frac{\log^4 n}{\mu^2 (2p-1)^2 n}$, we get for $n \ge 104$ with probability at least 1 - 2/n

$$\|\tilde{S} - S\|_2 \le \frac{c^2 \mu^2 n^2}{\log^4 n} + \frac{2c\mu n^2}{\log^2 n}.$$

Hence setting a new constant c with $c = \max(c^2(\log 104)^{-7/2}, 2c(\log 104)^{-3/2}) \le 270$,

$$\|\tilde{S} - S\|_2 \le c \frac{\mu n^2}{\sqrt{\log n}}$$

with probability at least 1-2/n, which is the desired result.

5.4. Step 2: Controlling the eigengap. In the following proposition we show that the normalized Laplacian of the similarity matrix S has a constant Fiedler value and a linear Fiedler vector. We then deduce bounds on the eigengap between the first, second and third smallest eigenvalues of the Laplacian.

Proposition 5.4. Let $L^{\text{norm}} = \mathbf{I} - D^{-1}S$ be the non-symmetric normalized Laplacian of S. L^{norm} has a linear Fiedler vector, and its Fiedler value is equal to 2/3.

Proof. Let $x_i = i - \frac{n+1}{2}$ (x is linear with mean zero). We want to show that $L^{\text{norm}}x = \lambda_2 x$ or equivalently $Sx = (1 - \lambda_2)Dx$. We develop both sides of the last equation, and use the following facts

$$S_{i,j} = n - |j - i|, \quad \sum_{k=1}^{n} k = \frac{n(n+1)}{2}, \quad \sum_{k=1}^{n} k^2 = \frac{n(n+1)(2n+1)}{6}.$$

We first get an expression for the degree of S, defined by $d = S\mathbf{1} = \sum_{i=1}^{n} S_{i,k}$, with

$$d_{i} = \sum_{k=1}^{i-1} S_{i,k} + \sum_{k=i}^{n} S_{i,k}$$

$$= \sum_{k=1}^{i-1} (n-i+k) + \sum_{k=i}^{n} (n-k+i)$$

$$= \frac{n(n-1)}{2} + i(n-i+1).$$

Similarly we have

$$\sum_{k=1}^{n} k S_{i,k} = \sum_{k=1}^{i-1} k(n-i+k) + \sum_{k=i}^{n} k(n-k+i)$$

$$= \frac{n^2(n+1)}{2} + \frac{i(i-1)(2i-1)}{3} - \frac{n(n+1)(2n+1)}{6} - i^2(i-1) + i\frac{n(n+1)}{2}.$$

Finally, setting $\lambda_2 = 2/3$, notice that

$$[Sx]_{i} = \sum_{k=1}^{n} S_{i,k} \left(k - \frac{n+1}{2} \right)$$

$$= \sum_{k=1}^{n} k S_{i,k} - \frac{n+1}{2} d_{i}$$

$$= \frac{1}{3} \left(\frac{n(n-1)}{2} + i(n-i+1) \right) \left(i - \frac{n+1}{2} \right)$$

$$= (1 - \lambda_{2}) d_{i} x_{i},$$

which shows that $Sx = (1 - \lambda_2)Dx$.

The next corollary will be useful in following proofs.

Corollary 5.5. The Fiedler vector f of the unperturbed Laplacian satisfies $||f||_{\infty} \leq 2/\sqrt{n}$.

Proof. We use the fact that f is collinear to the vector x defined by $x_i = i - \frac{n+1}{2}$ and verifies $||f||_2 = 1$. Let us consider the case of n odd. The Fiedler vector verifies $f_i = \frac{i - (n+1)/2}{a_n}$, with

$$a_n^2 = 2 \sum_{k=0}^{(n-1)/2} k^2 = \frac{2}{6} \frac{n-1}{2} \left(\frac{n-1}{2} + 1 \right) ((n-1)+1) = \frac{n^3 - n}{12}.$$

Hence

$$||f||_{\infty} = f_n = \frac{n-1}{2a_n} \le \sqrt{\frac{3}{n-1}} \le \frac{2}{\sqrt{n}} \text{ for } n \ge 5.$$

A similar reasoning applies for n even.

Lemma 5.6. The minimum eigengap between the Fiedler value and other eigenvalues is bounded below by a constant for n sufficiently large.

Proof. The first eigenvalue of the Laplacian is always 0, so we have for any n, $\lambda_2 - \lambda_1 = \lambda_2 = 2/3$. Moreover, using results from [Von Luxburg et al., 2008], we know that eigenvalues of the normalized Laplacian that are different from one converge to an asymptotic spectrum, and that the limit eigenvalues are "isolated". Hence there exists $n_0 > 0$ and c > 0 such that for any $n \ge n_0$ we have $\lambda_3 - \lambda_2 > c$.

Numerical experiments show that λ_3 converges to 0.93... very fast when n grows towards infinity.

5.5. Step 3: Bounding the perturbation of the Fiedler vector $\|\tilde{f} - f\|_2$. We can now compile results from previous sections to get a first perturbation bound and show ℓ_2 consistency of the Fiedler vector when comparisons are both missing and corrupted.

Theorem 5.7. For every $\mu \in (0,1)$ and n large enough, if $q > \frac{\log^4 n}{\mu^2 (2p-1)^4 n}$, then

$$\|\tilde{f} - f\|_2 \le c \frac{\mu}{\sqrt{\log n}},$$

with probability at least 1 - 2/n.

Proof. In order to use Davis-Kahan theorem, we need to relate perturbations of the normalized Laplacian matrix to perturbations of the similarity and degree matrices. To simplify notations, we write $L = \mathbf{I} - D^{-1}S$ and $\tilde{L} = \mathbf{I} - \tilde{D}^{-1}\tilde{S}$.

Since the normalized Laplacian is not symmetric, we will actually apply Davis-Kahan theorem to the symmetric normalized Laplacian $L_{sym} = \mathbf{I} - D^{-1/2}SD^{-1/2}$. It is easy to see that L_{sym} and L have the

same Fiedler value, and that the Fiedler vector f_{sym} of L_{sym} is equal to $D^{1/2}f$ (up to normalization). Indeed, if v is the eigenvector associated to the i^{th} eigenvalue of L (denoted by λ_i), then

$$L_{sym}D^{1/2}v = D^{-1/2}(D-S)D^{-1/2}D^{1/2}v = D^{-1/2}(D-S)v = D^{1/2}(\mathbf{I} - D^{-1}S)v = \lambda_i D^{1/2}v.$$

Hence perturbations of the Fiedler vector of L_{sym} are directly related to perturbations of the Fiedler vector of L.

The proof relies mainly on Lemma 5.1, which states that for $n \ge 100$, denoting by d the vector of diagonal elements of D_S ,

$$||D_R||_2 = \max |\tilde{d}_i - d_i| \le \frac{3\mu n^2}{\sqrt{\log n}}$$

with probability at least $1-\frac{2}{n}$. Combined with the fact that $d_i=\frac{n(n-1)}{2}+i(n-i+1)$ (cf. proof of Proposition 5.4), this guarantees that d_i and \tilde{d}_i are strictly positive. Hence $D^{-1/2}$ and $\tilde{D}^{-1/2}$ are well defined. We now decompose the perturbation of the Laplacian matrix. Let $\Delta=D^{-1/2}$, we have

$$\begin{split} \|\tilde{L}_{sym} - L_{sym}\|_{2} &= \|\tilde{\Delta}\tilde{S}\tilde{\Delta} - \Delta S\Delta\|_{2} \\ &= \|\tilde{\Delta}\tilde{S}\tilde{\Delta} - \tilde{\Delta}S\tilde{\Delta} + \tilde{\Delta}S\tilde{\Delta} - \Delta S\Delta\|_{2} \\ &= \|\tilde{\Delta}(\tilde{S} - S)\tilde{\Delta} + \tilde{\Delta}S\tilde{\Delta} - \Delta S\tilde{\Delta} + \Delta S\tilde{\Delta} - \Delta S\Delta\|_{2} \\ &= \|\tilde{\Delta}(\tilde{S} - S)\tilde{\Delta} + (\tilde{\Delta} - \Delta)S\tilde{\Delta} + \Delta S(\tilde{\Delta} - \Delta)\|_{2} \\ &\leq \|\tilde{\Delta}\|_{2}^{2} \|\tilde{S} - S\|_{2} + \|S\|_{2} (\|\tilde{\Delta}\|_{2} + \|\Delta\|_{2}) \|\tilde{\Delta} - \Delta\|_{2}. \end{split}$$

We first bound $\|\tilde{\Delta} - \Delta\|_2$. Notice that

$$\|\tilde{\Delta} - \Delta\|_2 = \max_i |\tilde{d}_i^{-1/2} - d_i^{-1/2}|,$$

where d_i (respectively \tilde{d}_i) is the sum of elements of the i^{th} row of S (respectively \tilde{S}). Hence

$$\|\tilde{\Delta} - \Delta\|_2 = \max_i \frac{\left|\sqrt{\tilde{d}_i} - \sqrt{d_i}\right|}{\sqrt{\tilde{d}_i d_i}} = \max_i \frac{\left|\tilde{d}_i - d_i\right|}{\sqrt{\tilde{d}_i d_i}(\sqrt{\tilde{d}_i} + \sqrt{d_i})}.$$

Using Lemma 5.1 we obtain

$$\|\tilde{\Delta} - \Delta\|_2 \le \max_i \frac{\frac{3\mu n^2}{\sqrt{\log n}}}{\sqrt{d_i}(d_i - \frac{3\mu n^2}{\sqrt{\log n}}) + d_i\sqrt{d_i - \frac{3\mu n^2}{\sqrt{\log n}}}}, \quad i = 1, \dots, n, \text{ w.h.p.}$$

Since $d_i = \frac{n(n-1)}{2} + i(n-i+1)$ (cf. proof of Proposition 5.4), for $\mu < 1$ there exists a constant c such that $d_i > d_i - \frac{3\mu n^2}{\sqrt{\log n}} > cn^2$. We deduce that there exists an absolute constant c such that

$$\|\tilde{\Delta} - \Delta\|_2 \le \frac{c\mu}{n\sqrt{\log n}} \text{ w.h.p.}$$
 (18)

Similarly we obtain that

$$\|\Delta\|_2 \le \frac{c}{n} \text{ w.h.p,} \tag{19}$$

and

$$\|\tilde{\Delta}\|_2 \le \frac{c}{n} \text{ w.h.p.} \tag{20}$$

Moreover, we have

$$||S||_2 = ||CC^T + n\mathbf{1}\mathbf{1}^T||_2 \le ||C||_2^2 + n||\mathbf{1}\mathbf{1}^T||_2 \le 2n^2.$$

Hence,

$$||S||_2(||\tilde{\Delta}||_2 + ||\Delta||_2)||\tilde{\Delta} - \Delta||_2 \le \frac{c\mu}{\sqrt{\log n}} \text{ w.h.p},$$

where $c := 4c^2$. Using Lemma 5.3, we can similarly bound $\|\tilde{\Delta}\|_2^2 \|\tilde{S} - S\|_2$ and obtain

$$\|\tilde{L}_{sym} - L_{sym}\|_{2} \le \frac{c\mu}{\sqrt{\log n}} \text{ w.h.p,}$$
(21)

where c is an absolute constant. Finally, for small μ , Weyl's inequality, equation (21) together with Lemma 5.6 ensure that for n large enough with high probability $|\tilde{\lambda}_3 - \lambda_2| > |\lambda_3 - \lambda_2|/2$ and $|\tilde{\lambda}_1 - \lambda_2| > |\lambda_1 - \lambda_2|/2$. Hence we can apply Davis-Kahan theorem. Compiling all constants into c we obtain

$$\|\tilde{f}_{sym} - f_{sym}\|_2 \le \frac{c\mu}{\sqrt{\log n}} \text{ w.h.p.}$$
 (22)

Finally we relate the perturbations of f_{sym} to the perturbations of f. Since $f_{sym} = \frac{D^{1/2}f}{\|D^{1/2}f\|_2}$, letting $\alpha_n = \|D^{1/2}f\|$, we deduce that

$$\begin{split} \|\tilde{f} - f\|_2 &= \|\tilde{\alpha}_n \tilde{\Delta} \tilde{f}_{sym} - \alpha_n \Delta f_{sym}\|_2 \\ &= \|\Delta (\tilde{\alpha}_n \tilde{f}_{sym} - \alpha_n f_{sym}) + \tilde{\alpha}_n (\tilde{\Delta} - \Delta) \tilde{f}_{sym}\|_2 \\ &\leq \|\Delta\|_2 \|\tilde{\alpha}_n \tilde{f}_{sym} - \alpha_n f_{sym}\|_2 + \|\tilde{\alpha}_n\|_2 \|\tilde{\Delta} - \Delta\|_2. \end{split}$$

Similarly as for inequality (18), we can show that $\|\tilde{D}^{1/2}\|$ and $\|D^{1/2}\|$ are of the same order O(n). Since $\|f\|_2 = \|\tilde{f}\|_2 = 1$, this is also true for $\|\alpha_n\|_2$ and $\|\tilde{\alpha}_n\|_2$. We conclude the proof using inequalities (18), (19) and (22).

5.6. Bounding ranking perturbations $\|\tilde{\pi} - \pi\|_{\infty}$. SerialRank's ranking is derived by sorting the Fiedler vector. While the consistency result in Theorem 5.7 shows the ℓ_2 estimation error going to zero as n goes to infinity, this is not sufficient to quantify the maximum displacement of the ranking. To quantify the maximum displacement of the ranking, as in [Wauthier et al., 2013], we need to bound $\|\tilde{\pi} - \pi\|_{\infty}$ instead.

We bound the maximum displacement of the ranking here with an extra factor \sqrt{n} compared to the sampling rate in [Wauthier et al., 2013]. We would only need a better component-wise bound on $\tilde{S}-S$ to get rid of this extra factor \sqrt{n} , and we hope to achieve it in future work.

The proof is in two parts: we first bound the ℓ_{∞} norm of the perturbation of the Fiedler vector, then translate this perturbation of the Fiedler vector into a perturbation of the ranking.

5.6.1. Bounding the ℓ_{∞} norm of the Fiedler vector perturbation. We start by a technical lemma bounding $\|(\tilde{S} - S)f\|_{\infty}$.

Lemma 5.8. Let r > 0, for every $\mu \in (0,1)$ and n large enough, if $q > \frac{\log^4 n}{\mu^2 (2p-1)^4 n}$, then

$$\|(\tilde{S} - S)f\|_{\infty} \le \frac{3\mu n^{3/2}}{\sqrt{\log n}}$$

with probability at least 1 - 2/n.

Proof. The proof is very much similar to the proof of Lemma 5.1 and can be found the Appendix (section 8.2).

We now prove the main result of this section, bounding $\|\tilde{f} - f\|_{\infty}$ with high probability when roughly $O(n^{3/2})$ comparisons are sampled.

Lemma 5.9. For every $\mu \in (0,1)$ and n large enough, if $q > \frac{\log^4 n}{\mu^2 (2p-1)^4 \sqrt{n}}$, then

$$\|\tilde{f} - f\|_{\infty} \le c \frac{\mu}{\sqrt{n \log n}}$$

with probability at least 1 - 2/n, where c is an absolute constant.

Proof. Notice that by definition $\tilde{L}\tilde{f} = \tilde{\lambda}_2\tilde{f}$ and $Lf = \lambda_2f$. Hence for $\tilde{\lambda}_2 > 0$

$$\tilde{f} - f = \frac{\tilde{L}\tilde{f}}{\tilde{\lambda}_2} - f$$

$$= \frac{\tilde{L}\tilde{f} - Lf}{\tilde{\lambda}_2} + \frac{(\lambda_2 - \tilde{\lambda}_2)f}{\tilde{\lambda}_2}.$$

Moreover

$$\begin{split} \tilde{L}\tilde{f} - Lf &= (\mathbf{I} - \tilde{D}^{-1}\tilde{S})\tilde{f} - (\mathbf{I} - D^{-1}S)f \\ &= (\tilde{f} - f) + D^{-1}Sf - \tilde{D}^{-1}\tilde{S}\tilde{f} \\ &= (\tilde{f} - f) + D^{-1}Sf - \tilde{D}^{-1}\tilde{S}f + \tilde{D}^{-1}\tilde{S}f - \tilde{D}^{-1}\tilde{S}\tilde{f} \\ &= (\tilde{f} - f) + (D^{-1}S - \tilde{D}^{-1}\tilde{S})f + \tilde{D}^{-1}\tilde{S}(f - \tilde{f}) \end{split}$$

Hence

$$(\mathbf{I}(\tilde{\lambda}_2 - 1) + \tilde{D}^{-1}\tilde{S})(\tilde{f} - f) = (D^{-1}S - \tilde{D}^{-1}\tilde{S} + (\lambda_2 - \tilde{\lambda}_2)\mathbf{I})f.$$
(23)

Writing S_i the i^{th} row of S and d_i the degree of row i, using the triangle inequality, we deduce that

$$|\tilde{f}_i - f_i| \le \frac{1}{|\tilde{\lambda}_2 - 1|} \left(|(d_i^{-1} S_i - \tilde{d}_i^{-1} \tilde{S}_i) f| + |\lambda_2 - \tilde{\lambda}_2| |f_i| + |\tilde{d}_i^{-1} \tilde{S}_i(\tilde{f} - f)| \right). \tag{24}$$

It remains to bound each term separately, using Weyl's inequality for the denominator and previous lemmas for numerator terms, which is detailed in the Appendix (section 8.2). ■

5.6.2. Bounding the ℓ_{∞} norm of the ranking perturbation. First note that the ℓ_{∞} -norm of the ranking perturbation is equal to the number of pairwise disagreements between the true ranking and the retrieved one, i.e., for any i

$$|\tilde{\pi}_i - \pi_i| = \sum_{j < i} \mathbf{1}_{\tilde{f}_j > \tilde{f}_i} + \sum_{j > i} \mathbf{1}_{\tilde{f}_j < \tilde{f}_i}.$$

Now we will argue that when i and j are far apart, with high probability

$$\tilde{f}_j - \tilde{f}_i = (\tilde{f}_j - f_j) + (f_j - f_i) + (f_i - \tilde{f}_i)$$

will have the same sign as j-i. Indeed $|\tilde{f}_j - f_j|$ and $|\tilde{f}_i - f_i|$ can be bounded with high probability by a quantity less than $|f_j - f_i|/2$ for i and j sufficiently "far apart". Hence, $|\tilde{\pi}_i - \pi_i|$ is bounded by the number of pairs that are not sufficiently "far apart". We quantify the term "far apart" in the following proposition.

Theorem 5.10. For every $\mu \in (0,1)$ and n large enough, if $q > \frac{\log^4 n}{\mu^2(2p-1)^2\sqrt{n}}$, then

$$\|\tilde{\pi} - \pi\|_{\infty} \le c\mu n,$$

with probability at least 1 - 2/n, where c is an absolute constant.

Proof. We assume w.l.o.g. in the following that the true ranking is the identity, hence the unperturbed Fiedler vector f is strictly increasing. We first notice that for any j > i

$$\tilde{f}_j - \tilde{f}_i = (\tilde{f}_j - f_j) + (f_j - f_i) + (f_i - \tilde{f}_i).$$

Hence for any j > i

$$\|\tilde{f} - f\|_{\infty} \le \frac{|f_j - f_i|}{2} \implies \tilde{f}_j \ge \tilde{f}_i.$$

Consequently, fixing an index i_0 ,

$$\sum_{j>i_0} \mathbf{1}_{\tilde{f}_j < \tilde{f}_{i_0}} \le \sum_{j>i_0} \mathbf{1}_{\|\tilde{f}-f\|_{\infty} > \frac{|f_j - f_{i_0}|}{2}}.$$

Now recall that by Lemma 5.9, for $q > \frac{\log^4 n}{\mu^2 (2p-1)^2 \sqrt{n}}$

$$\|\tilde{f} - f\|_{\infty} \le c \frac{\mu}{\sqrt{n \log n}}$$

with probability at least 1 - 2/n. Hence

$$\sum_{j>i_0} \mathbf{1}_{\tilde{f}_j < \tilde{f}_{i_0}} \leq \sum_{j>i_0} \mathbf{1}_{\|\tilde{f} - f\|_{\infty} > \frac{|f_j - f_{i_0}|}{2}} \leq \sum_{j>i_0} \mathbf{1}_{\frac{c\mu}{\sqrt{n \log n}} > \frac{|f_j - f_{i_0}|}{2}} \quad \text{w.h.p.}$$

We now consider the case of n odd (a similar reasoning applies for n even). We have $f_j = \frac{j - (n+1)/2}{a_n}$ for all j, with

$$a_n^2 = 2\sum_{k=0}^{(n-1)/2} k^2 = \frac{2}{6} \frac{n-1}{2} \left(\frac{n-1}{2} + 1 \right) ((n-1)+1) = \frac{n^3 - n}{12}.$$

Therefore

$$\frac{c\mu}{\sqrt{n\log n}} > \frac{|f_j - f_{i_0}|}{2} \iff \frac{c\mu}{\sqrt{n\log n}} > \frac{|j - i_0|\sqrt{3}}{n^{3/2}} \iff \frac{c\mu n}{\sqrt{3\log n}} > |j - i_0|.$$

Dividing c by $\sqrt{3}$, we deduce that

$$\sum_{j>i_0} \mathbf{1}_{\tilde{f}_j < \tilde{f}_{i_0}} \leq \sum_{j>i_0} \mathbf{1}_{\frac{c\mu n}{\sqrt{\log n}} > |j-i_0|} = \left\lfloor \frac{c\mu n}{\sqrt{\log n}} \right\rfloor \leq \frac{c\mu n}{\sqrt{\log n}} \quad \text{w.h.p.}$$

Similarly

$$\sum_{j \leqslant i_0} \mathbf{1}_{\tilde{f}_j > \tilde{f}_{i_0}} \leq \frac{c \mu n}{\sqrt{\log n}} \quad \text{w.h.p.}$$

Finally, we obtain

$$|\tilde{\pi}_{i_0} - \pi_{i_0}| = \sum_{j < i_0} \mathbf{1}_{\tilde{f}_j > \tilde{f}_{i_0}} + \sum_{j > i_0} \mathbf{1}_{\tilde{f}_j < \tilde{f}_{i_0}} \le \frac{c\mu n}{\sqrt{\log n}} \quad \text{w.h.p.},$$

where c is an absolute constant. Since the last inequality relies on $\|\tilde{f} - f\|_{\infty} \le \frac{c\mu}{\sqrt{n\log n}}$, it is true for all i_0 with probability 1 - 2/n, which concludes the proof.

6. NUMERICAL EXPERIMENTS

We now describe numerical experiments using both synthetic and real datasets to compare the performance of SerialRank with several classical ranking methods.

6.1. Synthetic Datasets. The first synthetic dataset consists of a matrix of pairwise comparisons derived from a given ranking of n items with uniform, randomly distributed corrupted or missing entries. A second synthetic dataset consists of a full matrix of pairwise comparisons derived from a given ranking of n items, with added "local" noise on the similarity between nearby items. Specifically, given a positive integer m, we let $C_{i,j} = 1$ if i < j - m, $C_{i,j} \sim \text{Unif}[-1,1]$ if $|i-j| \le m$, and $C_{i,j} = -1$ if i > j + m. In Figure 2, we measure the Kendall τ correlation coefficient between the true ranking and the retrieved ranking, when varying either the percentage of corrupted comparisons or the percentage of missing comparisons. Kendall's τ counts the number of agreeing pairs minus the number of disagreeing pairs between two rankings, scaled by the total number of pairs, so that it takes values between -1 and 1. Experiments were performed with n = 100 and reported Kendall τ values were averaged over 50 experiments, with standard deviation less than 0.02 for points of interest (i.e., with Kendall $\tau > 0.8$).

Results suggest that SerialRank (SR, full red line) produces more accurate rankings than point score (PS, [Wauthier et al., 2013] dashed blue line), Rank Centrality (RC [Negahban et al., 2012] dashed green line), and maximum likelihood (BTL [Bradley and Terry, 1952], dashed magenta line) in regimes with limited

amount of corrupted and missing comparisons. In particular SerialRank seems more robust to corrupted comparisons. On the other hand, the performance deteriorates more rapidly in regimes with very high number of corrupted/missing comparisons. For a more exhaustive comparison of SerialRank to state-of-the art ranking algorithms, we refer the interested reader to a recent paper by Cucuringu [2015], which introduces another ranking algorithm called SyncRank, and provides extensive numerical experiments.

6.2. **Real Datasets.** The first real dataset consists of pairwise comparisons derived from outcomes in the TopCoder algorithm competitions. We collected data from 103 competitions among 2742 coders over a period of about one year. Pairwise comparisons are extracted from the ranking of each competition and then averaged for each pair. TopCoder maintains ratings for each participant, updated in an online scheme after each competition, which were also included in the benchmarks. To measure performance in Figure 3, we compute the percentage of upsets (i.e. comparisons disagreeing with the computed ranking), which is closely related to the Kendall τ (by an affine transformation if comparisons were coming from a consistent ranking). We refine this metric by considering only the participants appearing in the top k, for various values of k, i.e. computing

$$l_k = \frac{1}{|\mathcal{C}_k|} \sum_{i,j \in \mathcal{C}_k} \mathbf{1}_{r(i) > r(j)} \mathbf{1}_{C_{i,j} < 0}, \tag{25}$$

where C are the pairs (i, j) that are compared and such that i, j are both ranked in the top k, and r(i) is the rank of i. Up to scaling, this is the loss considered in [Kenyon-Mathieu and Schudy, 2007].

This experiment shows that SerialRank gives competitive results with other ranking algorithms. Notice that rankings could probably be refined by designing a similarity matrix taking into account the specific nature of the data.

TABLE 1. Ranking of teams in the England premier league season 2013-2014.

Official	Row-sum	RC	BTL	SerialRank	Semi-Supervised
Man City (86)	Man City	Liverpool	Man City	Man City	Man City
Liverpool (84)	Liverpool	Arsenal	Liverpool	Chelsea	Chelsea
Chelsea (82)	Chelsea	Man City	Chelsea	Liverpool	Liverpool
Arsenal (79)	Arsenal	Chelsea	Arsenal	Arsenal	Everton
Everton (72)	Everton	Everton	Everton	Everton	Arsenal
Tottenham (69)	Tottenham	Tottenham	Tottenham	Tottenham	Tottenham
Man United (64)	Man United	Man United	Man United	Southampton	Man United
Southampton (56)	Southampton	Southampton	Southampton	Man United	Southampton
Stoke (50)	Stoke	Stoke	Stoke	Stoke	Newcastle
Newcastle (49)	Newcastle	Newcastle	Newcastle	Swansea	Stoke
Crystal Palace (45)	Crystal Palace	Swansea	Crystal Palace	Newcastle	West Brom
Swansea (42)	Swansea	Crystal Palace	Swansea	West Brom	Swansea
West Ham (40)	West Brom	West Ham	West Brom	Hull	Crystal Palace
Aston Villa (38)	West Ham	Hull	West Ham	West Ham	Hull
Sunderland (38)	Aston Villa	Aston Villa	Aston Villa	Cardiff	West Ham
Hull (37)	Sunderland	West Brom	Sunderland	Crystal Palace	Fulham
West Brom (36)	Hull	Sunderland	Hull	Fulham	Norwich
Norwich (33)	Norwich	Fulham	Norwich	Norwich	Sunderland
Fulham (32)	Fulham	Norwich	Fulham	Sunderland	Aston Villa
Cardiff (30)	Cardiff	Cardiff	Cardiff	Aston Villa	Cardiff

6.3. **Semi-Supervised Ranking.** We illustrate here how, in a semi-supervised setting, one can interactively enforce some constraints on the retrieved ranking, using e.g. the semi-supervised seriation algorithm in [Fogel et al., 2013]. We compute rankings of England Football Premier League teams for season 2013-2014 (cf. figure 4 for seasons 2011-2012 and 2012-2013). Comparisons are defined as the averaged outcome

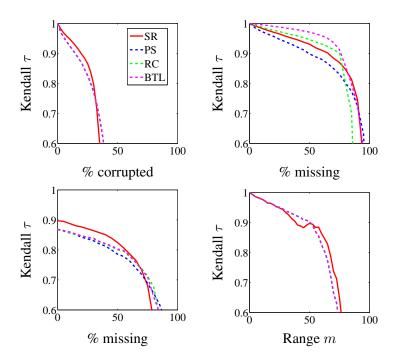


FIGURE 2. Kendall τ (higher is better) for SerialRank (SR, full red line), point score (PS, [Wauthier et al., 2013] dashed blue line), Rank Centrality (RC [Negahban et al., 2012] dashed green line), and maximum likelihood (BTL [Bradley and Terry, 1952], dashed magenta line). In the first synthetic dataset, we vary the proportion of corrupted comparisons (top left), the proportion of observed comparisons (top right) and the proportion of observed comparisons, with 20% of comparisons being corrupted (bottom left). We also vary the parameter m in the second synthetic dataset (bottom right).

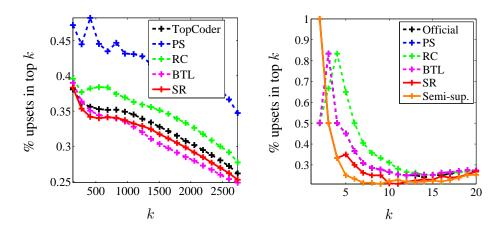


FIGURE 3. Percentage of upsets (i.e. disagreeing comparisons, lower is better) defined in (25), for various values of k and ranking methods, on TopCoder (left) and football data (right).

(win, loss, or tie) of home and away games for each pair of teams. As shown in Table 1, the top half of SerialRank ranking is very close to the official ranking calculated by sorting the sum of points for each team (3 points for a win, 1 point for a tie). However, there are significant variations in the bottom half, though the

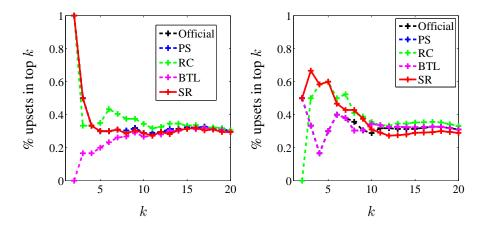


FIGURE 4. Percentage of upsets (i.e. disagreeing comparisons, lower is better) defined in (25), for various values of k and ranking methods, on England Premier League 2011-2012 season (left) and 2012-2013 season (right).

number of upsets is roughly the same as for the official ranking. To test semi-supervised ranking, suppose for example that we are not satisfied with the ranking of Aston Villa (last team when ranked by the spectral algorithm), we can explicitly enforce that Aston Villa appears before Cardiff, as in the official ranking. In the ranking based on the corresponding semi-supervised seriation problem, Aston Villa is not last anymore, though the number of disagreeing comparisons remains just as low (cf. Figure 3, right).

7. CONCLUSION

We have formulated the problem of ranking from pairwise comparisons as a seriation problem, i.e. the problem of ordering from similarity information. By constructing an adequate similarity matrix, we applied a spectral relaxation for seriation to a variety of synthetic and real ranking datasets, showing competitive and in some cases superior performance compared to classical methods, especially in low noise environments. We derived performance bounds for this algorithm in the presence of corrupted and missing (ordinal) comparisons showing that SerialRank produces state-of-the art results for ranking based on ordinal comparisons, e.g. showing exact reconstruction w.h.p. when only $O(\sqrt{n})$ comparisons are missing. On the other hand, performance deteriorates when only a small fraction of comparisons are observed, or in the presence of very high noise. In this scenario, we showed that local ordering errors can be bounded if the number of samples is of order $O(n^{1.5} \operatorname{polylog}(n))$ which is significantly above the optimal bound of $O(n \log n)$.

A few questions thus remain open, which we pose as future research directions. First of all, from a theoretical perspective, is it possible to obtain an ℓ_{∞} bound on local perturbations of the ranking using only $O(n \operatorname{polylog}(n))$ sampled pairs? Or, on the contrary, can we find a lower bound for spectral algorithms (i.e. perturbation arguments) imposing more than $\Omega(n \operatorname{polylog}(n))$ sampled pairs? Note that those questions hold for all current spectral ranking algorithms.

Another line of research concerns the generalization of spectral ordering methods to more flexible settings, e.g., enforcing structural or a priori constraints on the ranking. Hierarchical ranking, i.e. running the spectral algorithm on increasingly refined subsets of the original data should be explored too. Early experiments suggests this works quite well, but no bounds are available at this point.

Finally, it would be interesting to investigate how similarity measures could be tuned for specific applications in order to improve SerialRank predictive power, for instance to take into account more information than win/loss in sports tournaments. Additional experiments in this vein can be found in Cucuringu [2015].

REFERENCES

- Achlioptas, D. and McSherry, F. [2007], 'Fast computation of low-rank matrix approximations', *Journal of the ACM* **54**(2).
- Ailon, N. [2011], Active learning ranking from pairwise preferences with almost optimal query complexity., *in* 'NIPS', pp. 810–818.
- Atkins, J., Boman, E., Hendrickson, B. et al. [1998], 'A spectral algorithm for seriation and the consecutive ones problem', *SIAM J. Comput.* **28**(1), 297–310.
- Barbeau, E. [1986], 'Perron's result and a decision on admissions tests', *Mathematics Magazine* pp. 12–22. Blum, A., Konjevod, G., Ravi, R. and Vempala, S. [2000], 'Semidefinite relaxations for minimum bandwidth and other vertex ordering problems', *Theoretical Computer Science* **235**(1), 25–42.
- Bradley, R. A. and Terry, M. E. [1952], 'Rank analysis of incomplete block designs: I. the method of paired comparisons', *Biometrika* pp. 324–345.
- Braverman, M. and Mossel, E. [2008], Noisy sorting without resampling, *in* 'Proceedings of the nineteenth annual ACM-SIAM symposium on Discrete algorithms', Society for Industrial and Applied Mathematics, pp. 268–276.
- Cucuringu, M. [2015], 'Sync-rank: Robust ranking, constrained ranking and rank aggregation via eigenvector and semidefinite programming synchronization', *arXiv* preprint arXiv:1504.01070.
- de Borda, J.-C. [1781], 'Mémoire sur les élections au scrutin'.
- de Condorcet, N. [1785], Essai sur l'application de l'analyse à la probabilité des décisions rendues à la pluralité des voix, Imprimerie Royale.
- Duchi, J. C., Mackey, L., Jordan, M. I. et al. [2013], 'The asymptotics of ranking algorithms', *The Annals of Statistics* **41**(5), 2292–2323.
- Duchi, J. C., Mackey, L. W. and Jordan, M. I. [2010], On the consistency of ranking algorithms, *in* 'Proceedings of the 27th International Conference on Machine Learning (ICML-10)', pp. 327–334.
- Dwork, C., Kumar, R., Naor, M. and Sivakumar, D. [2001], 'Rank aggregation methods for the web', *Proceedings of the Tenth International World Wide Web Conference*.
- Feige, U. and Lee, J. R. [2007], 'An improved approximation ratio for the minimum linear arrangement problem', *Information Processing Letters* **101**(1), 26–29.
- Feige, U., Raghavan, P., Peleg, D. and Upfal, E. [1994], 'Computing with noisy information', *SIAM Journal on Computing* **23**(5), 1001–1018.
- Fogel, F., Jenatton, R., Bach, F. and d'Aspremont, A. [2013], 'Convex relaxations for permutation problems', NIPS 2013, arXiv:1306.4805.
- Freund, Y., Iyer, R., Schapire, R. E. and Singer, Y. [2003], 'An efficient boosting algorithm for combining preferences', *The Journal of machine learning research* **4**, 933–969.
- Herbrich, R., Minka, T. and Graepel, T. [2006], TrueskillTM: A bayesian skill rating system, *in* 'Advances in Neural Information Processing Systems', pp. 569–576.
- Huang, L., Yan, D., Jordan, M. and Taft, N. [2008], 'Spectral Clustering with Perturbed Data', *Advances in Neural Information Processing Systems (NIPS)*.
- Huber, P. J. [1963], 'Pairwise comparison and ranking: optimum properties of the row sum procedure', *The annals of mathematical statistics* pp. 511–520.
- Hunter, D. R. [2004], 'MM algorithms for generalized bradley-terry models', *Annals of Statistics* pp. 384–406.
- Jamieson, K. G. and Nowak, R. D. [2011], Active ranking using pairwise comparisons., *in* 'NIPS', Vol. 24, pp. 2240–2248.
- Jiang, X., Lim, L.-H., Yao, Y. and Ye, Y. [2011], 'Statistical ranking and combinatorial hodge theory', *Mathematical Programming* **127**(1), 203–244.
- Joachims, T. [2002], Optimizing search engines using clickthrough data, *in* 'Proceedings of the eighth ACM SIGKDD international conference on Knowledge discovery and data mining', ACM, pp. 133–142.

- Keener, J. P. [1993], 'The perron-frobenius theorem and the ranking of football teams', *SIAM review* **35**(1), 80–93.
- Kendall, M. G. and Smith, B. B. [1940], 'On the method of paired comparisons', *Biometrika* **31**(3-4), 324–345.
- Kenyon-Mathieu, C. and Schudy, W. [2007], How to rank with few errors, *in* 'Proceedings of the thirty-ninth annual ACM symposium on Theory of computing', ACM, pp. 95–103.
- Kleinberg, J. [1999], 'Authoritative sources in a hyperlinked environment', *Journal of the ACM* **46**, 604–632. Kuczynski, J. and Wozniakowski, H. [1992], 'Estimating the largest eigenvalue by the power and Lanczos algorithms with a random start', *SIAM J. Matrix Anal. Appl* **13**(4), 1094–1122.
- Luce, R. [1959], Individual choice behavior, Wiley.
- Negahban, S., Oh, S. and Shah, D. [2012], Iterative ranking from pairwise comparisons., *in* 'NIPS', pp. 2483–2491.
- Page, L., Brin, S., Motwani, R. and Winograd, T. [1998], 'The pagerank citation ranking: Bringing order to the web', *Stanford CS Technical Report*.
- Rajkumar, A. and Agarwal, S. [2014], A statistical convergence perspective of algorithms for rank aggregation from pairwise data, *in* 'Proceedings of the 31st International Conference on Machine Learning', pp. 118–126.
- Saaty, T. L. [1980], 'The analytic hierarchy process: planning, priority setting, resources allocation', *New York: McGraw*.
- Saaty, T. L. [2003], 'Decision-making with the ahp: Why is the principal eigenvector necessary', *European journal of operational research* **145**(1), 85–91.
- Schapire, W. W., Cohen, R. E. and Singer, Y. [1998], Learning to order things, *in* 'Advances in Neural Information Processing Systems 10: Proceedings of the 1997 Conference', Vol. 10, MIT Press, p. 451.
- Shamir, O. and Tishby, N. [2011], Spectral clustering on a budget, *in* 'International Conference on Artificial Intelligence and Statistics', pp. 661–669.
- Stewart, G. [2001], Matrix Algorithms Vol. II: Eigensystems, Society for Industrial Mathematics.
- Stewart, G. and Sun, J. [1990], Matrix perturbation theory, Academic Press.
- Vigna, S. [2009], 'Spectral ranking', arXiv preprint arXiv:0912.0238.
- Von Luxburg, U., Belkin, M. and Bousquet, O. [2008], 'Consistency of spectral clustering', *The Annals of Statistics* pp. 555–586.
- Wauthier, F. L., Jordan, M. I. and Jojic, N. [2013], Efficient ranking from pairwise comparisons, *in* 'Proceedings of the 30th International Conference on Machine Learning (ICML)'.
- Yu, Y., Wang, T. and Samworth, R. J. [2015], 'A useful variant of the davis–kahan theorem for statisticians', *Biometrika* **102**(2), 315–323.
- Zermelo, E. [1929], 'Die berechnung der turnier-ergebnisse als ein maximumproblem der wahrscheinlichkeitsrechnung', *Mathematische Zeitschrift* **29**(1), 436–460.

8. APPENDIX

We now detail several complementary technical results.

- 8.1. **Exact recovery results with missing entries.** Here, as in Section 4, we study the impact of one missing comparison on SerialRank, then extend the result to multiple missing comparisons.
- **Proposition 8.1.** Given pairwise comparisons $C_{s,t} \in \{-1,0,1\}$ between items ranked according to their indices, suppose only one comparison $C_{i,j}$ is missing, with j-i>1 (i.e., $C_{i,j}=0$), then S^{match} defined in (3) remains strict-R and the point score vector remains strictly monotonic.
- **Proof.** We use the same proof technique as in Proposition 4.2. We write the true score and comparison matrix w and C, while the observations are written \hat{w} and \hat{C} respectively. This means in particular that $\hat{C}_{i,j} = 0$. To simplify notations we denote by S the similarity matrix S^{match} (respectively \hat{S} when the

similarity is computed from observations). We first study the impact of the missing comparison $C_{i,j}$ for i < j on the point score vector \hat{w} . We have

$$\hat{w}_i = \sum_{k=1}^n \hat{C}_{k,i} = \sum_{k=1}^n C_{k,i} + \hat{C}_{j,i} - C_{j,i} = w_i + 1,$$

similarly $\hat{w}_j = w_j - 1$, whereas for $k \neq i, j$, $\hat{w}_k = w_k$. Hence, w is still strictly increasing if j > i + 1. If j = i + 1 there is a tie between w_i and w_{i+1} . Now we show that the similarity matrix defined in (3) is an R-matrix. Writing \hat{S} in terms of S, we get

$$[\hat{C}\hat{C}^T]_{i,t} = \sum_{k \neq j} (\hat{C}_{i,k}\hat{C}_{t,k}) + \hat{C}_{i,j}\hat{C}_{t,j} = \sum_{k \neq j} (C_{i,k}C_{t,k}) = \begin{cases} [CC^T]_{i,t} - 1 & \text{if } t < j \\ [CC^T]_{i,t} + 1 & \text{if } t > j. \end{cases}$$

We thus get

$$\hat{S}_{i,t} = \begin{cases} S_{i,t} - \frac{1}{2} & \text{if } t < j \\ S_{i,t} + \frac{1}{2} & \text{if } t > j, \end{cases}$$

(remember there is a factor 1/2 in the definition of S). Similarly we get for any $t \neq i$

$$\hat{S}_{j,t} = \begin{cases} S_{j,t} + \frac{1}{2} & \text{if } t < i \\ S_{j,t} - \frac{1}{2} & \text{if } t > i. \end{cases}$$

Finally, for the single corrupted index pair (i, j), we get

$$\hat{S}_{i,j} = \frac{1}{2} \left(n + \sum_{k \neq i,j} \left(\hat{C}_{i,k} \hat{C}_{j,k} \right) + \hat{C}_{i,i} \hat{C}_{j,i} + \hat{C}_{i,j} \hat{C}_{j,j} \right) = S_{i,j} - 0 + 0 = S_{i,j}.$$

For all other coefficients (s,t) such that $s,t \neq i,j$, we have $\hat{S}_{s,t} = S_{s,t}$. Meaning all rows or columns outside of i,j are left unchanged. We first observe that these last equations, together with our assumption that j-i>2, mean that

$$\hat{S}_{s,t} \geq \hat{S}_{s+1,t} \quad \text{and} \quad \hat{S}_{s,t+1} \geq \hat{S}_{s,t}, \quad \text{for any } s < t$$

so \hat{S} remains an R-matrix. To show uniqueness of the retrieved order, we need j-i>1. Indeed, when j-i>1 all these R constraints are strict, which means that \hat{S} is still a strict R-matrix, hence the desired result.

We can extend this result to the case where multiple comparisons are missing.

Proposition 8.2. Given pairwise comparisons $C_{s,t} \in \{-1,0,1\}$ between items ranked according to their indices, suppose m comparisons indexed $(i_1,j_1),\ldots,(i_m,j_m)$ are missing, i.e., $C_{i_l,j_j}=0$ for $i=l,\ldots,m$. If the following condition (26) holds true,

$$|s-t| > 1 \text{ for all } s \neq t \in \{i_1, \dots, i_m, j_1, \dots, j_m\}$$
 (26)

then S^{match} defined in (3) remains strict-R and the point score vector remains strictly monotonic.

Proof. Proceed similarly as in the proof of Proposition 4.3, except that shifts are divided by two.

We also get the following corollary.

Corollary 8.3. Given pairwise comparisons $C_{s,t} \in \{-1,0,1\}$ between items ranked according to their indices, suppose m comparisons indexed $(i_1,j_1),\ldots,(i_m,j_m)$ are either corrupted or missing. If condition (7) holds true then S^{match} defined in (3) remains strict-R.

Proof. Proceed similarly as the proof of Proposition 4.3, except that shifts are divided by two for missing comparisons.

8.2. Standard theorems and technical lemmas used in spectral perturbation analysis (section 5). We first recall Weyl's inequality and a simplified version of Davis-Kahan theorem which can be found in [Stewart and Sun, 1990; Stewart, 2001; Yu et al., 2015].

Theorem 8.4. (Weyl's inequality) Consider a symmetric matrix A with eigenvalues $\lambda_1, \ldots, \lambda_n$ and \tilde{A} a symmetric perturbation of A with eigenvalues $\tilde{\lambda}_1, \ldots, \tilde{\lambda}_n$,

$$\max_{i} |\tilde{\lambda}_i - \lambda_i| \le ||\tilde{A} - A||_2.$$

Theorem 8.5. (Variant of Davis-Kahan theorem [Corollary 3 Yu et al., 2015]) Let $A, \tilde{A} \in \mathbb{R}^n$ be symmetric, with eigenvalues $\lambda_1 \leq \ldots \leq \lambda_n$ and $\tilde{\lambda}_1 \leq \ldots \leq \tilde{\lambda}_n$ respectively. Fix $j \in \{1, \ldots, n\}$, and assume that $\min(\lambda_j - \lambda_{j-1}, \lambda_{j+1} - \lambda_j) > 0$, where $\lambda_{n+1} := \infty$ and $\lambda_0 := -\infty$. If $v, \tilde{v} \in \mathbb{R}^n$ satisfy $Av = \lambda_j v$ and $\tilde{A}\tilde{v} = \tilde{\lambda}_j \tilde{v}$, then

$$\sin \Theta(\tilde{v}, v) \le \frac{2\|\tilde{A} - A\|_2}{\min(\lambda_j - \lambda_{j-1}, \lambda_{j+1} - \lambda_j)}.$$

Moreover, if $\tilde{v}^T v \geq 0$, then

$$\|\tilde{v} - v\|_2 \le \frac{2\sqrt{2}\|\tilde{A} - A\|_2}{\min(\lambda_j - \lambda_{j-1}, \lambda_{j+1} - \lambda_j)}.$$

When analyzing the perturbation of the Fiedler vector f, we may always reverse the sign of \tilde{f} such that $\tilde{f}^T f \geq 0$ and obtain

$$\|\tilde{f} - f\|_2 \le \frac{2\sqrt{2}\|\tilde{L} - L\|_2}{\min(\lambda_2 - \lambda_1, \lambda_3 - \lambda_2)}.$$

Lemma 5.8. Let r > 0, for every $\mu \in (0,1)$ and n large enough, if $q > \frac{\log^4 n}{\mu^2 (2p-1)^4 n}$, then

$$\|(\tilde{S} - S)f\|_{\infty} \le \frac{3\mu n^{3/2}}{\sqrt{\log n}}$$

with probability at least 1 - 2/n.

Proof. The proof is very much similar to the proof of Lemma 5.1. Let $R = \tilde{S} - S$. We have

$$R_{ij} = \sum_{k=1}^{n} C_{ik} C_{jk} \left(\frac{B_{ik} B_{jk}}{q^2 (2p-1)^2} - 1 \right).$$

Therefore, let $\delta = Rf$

$$\delta_i = \sum_{j=1}^n R_{ij} f_j = \sum_{j=1}^n \sum_{k=1}^n C_{ik} C_{jk} \left(\frac{B_{ik} B_{jk}}{q^2 (2p-1)^2} - 1 \right) f_j.$$

Notice that we can arbitrarily fix the diagonal values of R to zeros. Indeed, the similarity between an element and itself should be a constant by convention, which leads to $R_{ii} = \tilde{S}_{ii} - S_{ii} = 0$ for all items i. Hence we could take $j \neq i$ in the definition of d_i , and we can consider B_{ik} independent of B_{jk} in the associated summation.

We first obtain a concentration inequality for each δ_i . We will then use a union bound to bound $\|\delta\|_{\infty} = \max |\delta_i|$. Notice that

$$\delta_{i} = \sum_{j=1}^{n} \sum_{k=1}^{n} C_{ik} C_{jk} \left(\frac{B_{ik} B_{jk}}{q^{2} (2p-1)^{2}} - 1 \right) f_{j}$$

$$= \sum_{k=1}^{n} \left(\frac{C_{ik} B_{ik}}{q (2p-1)} \sum_{j=1}^{n} C_{jk} \left(\frac{B_{jk}}{q (2p-1)} - 1 \right) f_{j} \right) + \sum_{k=1}^{n} \sum_{j=1}^{n} C_{ik} C_{jk} \left(\frac{B_{ik}}{q (2p-1)} - 1 \right) f_{j}.$$

The first term is quadratic while the second is linear, both terms have mean zero since the B_{ik} are independent of the B_{jk} . We begin by bounding the quadratic term. Let $X_{jk} = C_{jk}(\frac{1}{q(2p-1)}B_{jk}-1)f_j$. We have

$$\mathbf{E}(X_{jk}) = f_j C_{jk} \left(\frac{qp - q(1-p)}{q(2p-1)} - 1 \right) = 0,$$

$$\mathbf{var}(X_{jk}) = \frac{f_j^2 \mathbf{var}(B_{jk})}{q^2 (2p-1)^2} = \frac{f_j^2}{q^2 (2p-1)^2} (q - q^2 (2p-1)^2) \le \frac{f_j^2}{q(2p-1)^2},$$

$$|X_{jk}| = |f_j| |\frac{B_{jk}}{q(2p-1)} - 1| \le \frac{2|f_j|}{q(2p-1)} \le \frac{2||f||_{\infty}}{q(2p-1)^2}.$$

From corollary 5.5 $||f||_{\infty} \le 2/\sqrt{n}$. Moreover $\sum_{j=0}^{n} f_j^2 = 1$ since f is an eigenvector. Hence, by applying Bernstein inequality we get for any t > 0

$$\mathbf{Prob}\left(\left|\sum_{j=1}^{n} X_{jk}\right| > t\right) \le 2\exp\left(\frac{-q(2p-1)^{2}t^{2}}{2(1+2t/(3\sqrt{n}))}\right) \le 2\exp\left(\frac{-q(2p-1)^{2}t^{2}n}{2(n+\sqrt{n}t)}\right). \tag{27}$$

The rest of the proof is identical to the proof of Lemma 5.1, replacing t by $\sqrt{n}t$.

Lemma 5.9. For every $\mu \in (0,1)$ and n large enough, if $q > \frac{\log^4 n}{\mu^2 (2p-1)^4 \sqrt{n}}$, then

$$\|\tilde{f} - f\|_{\infty} \le c \frac{\mu}{\sqrt{n \log n}}$$

with probability at least 1 - 2/n, where c is an absolute constant.

Proof. Notice that by definition $\tilde{L}\tilde{f} = \tilde{\lambda}_2\tilde{f}$ and $Lf = \lambda_2f$. Hence for $\tilde{\lambda}_2 > 0$

$$\tilde{f} - f = \frac{\tilde{L}\tilde{f}}{\tilde{\lambda}_2} - f$$

$$= \frac{\tilde{L}\tilde{f} - Lf}{\tilde{\lambda}_2} + \frac{(\lambda_2 - \tilde{\lambda}_2)f}{\tilde{\lambda}_2}.$$

Moreover

$$\begin{split} \tilde{L}\tilde{f} - Lf &= (\mathbf{I} - \tilde{D}^{-1}\tilde{S})\tilde{f} - (\mathbf{I} - D^{-1}S)f \\ &= (\tilde{f} - f) + D^{-1}Sf - \tilde{D}^{-1}\tilde{S}\tilde{f} \\ &= (\tilde{f} - f) + D^{-1}Sf - \tilde{D}^{-1}\tilde{S}f + \tilde{D}^{-1}\tilde{S}f - \tilde{D}^{-1}\tilde{S}\tilde{f} \\ &= (\tilde{f} - f) + (D^{-1}S - \tilde{D}^{-1}\tilde{S})f + \tilde{D}^{-1}\tilde{S}(f - \tilde{f}) \end{split}$$

Hence

$$(\mathbf{I}(\tilde{\lambda}_2 - 1) + \tilde{D}^{-1}\tilde{S})(\tilde{f} - f) = (D^{-1}S - \tilde{D}^{-1}\tilde{S} + (\lambda_2 - \tilde{\lambda}_2)\mathbf{I})f.$$
(28)

Writing S_i the i^{th} row of S and d_i the degree of row i, using the triangle inequality, we deduce that

$$|\tilde{f}_i - f_i| \le \frac{1}{|\tilde{\lambda}_2 - 1|} \left(|(d_i^{-1} S_i - \tilde{d}_i^{-1} \tilde{S}_i) f| + |\lambda_2 - \tilde{\lambda}_2| |f_i| + |\tilde{d}_i^{-1} \tilde{S}_i(\tilde{f} - f)| \right). \tag{29}$$

We will now bound each term separately. Define

$$\begin{split} & \text{Denom} = |\tilde{\lambda}_2 - 1|, \\ & \text{Num1} = |(d_i^{-1}S_i - \tilde{d}_i^{-1}\tilde{S}_i)f|, \\ & \text{Num2} = |\lambda_2 - \tilde{\lambda}_2||f_i|, \\ & \text{Num3} = |\tilde{d}_i^{-1}\tilde{S}_i(\tilde{f} - f)|. \end{split}$$

Bounding Denom. First notice that using Weyl's inequality and equation (21) (cf. proof of Theorem 5.7), we have with probability at least $1 - 2/n |\tilde{\lambda}_2 - \lambda_2| \le \|L_R\|_2 \le \frac{c\mu}{\sqrt{\log n}}$. Therefore there exists an absolute constant c such that with probability at least 1 - 2/n

$$|\tilde{\lambda}_2 - 1| > c.$$

We now proceed with the numerator terms.

Bounding Num2. Using Weyl's inequality, corollary 5.5 and equation (21) (*cf.* proof of Theorem 5.7), we deduce that w.h.p.

$$|\lambda_2 - \tilde{\lambda}_2||f_i|| \le \frac{c\mu}{\sqrt{n\log n}},$$

where c is an absolute constant.

Bounding Num1. We now bound $|d_i^{-1}S_i - \tilde{d}_i^{-1}\tilde{S}_i|$. We have

$$|(\tilde{d}_{i}^{-1}\tilde{S}_{i} - d_{i}^{-1}S_{i})f| = |(\tilde{d}_{i}^{-1}\tilde{S}_{i} - \tilde{d}_{i}^{-1}S_{i} + \tilde{d}_{i}^{-1}S_{i} - d_{i}^{-1}S_{i})f|$$

$$\leq |\tilde{d}_{i}^{-1}||(\tilde{S}_{i} - S_{i})f| + |(\tilde{d}_{i}^{-1} - d_{i}^{-1})S_{i}f|.$$

Using equation (18) from the proof of Theorem 5.7, we have w.h.p. $|\tilde{d}_i^{-1} - d_i^{-1}| \le \frac{c\mu}{n^2\sqrt{\log n}}$. Moreover

$$|\tilde{d}_i^{-1}| \le |\tilde{d}_i^{-1} - d_i^{-1}| + |d_i^{-1}| \le \frac{c_1 \mu}{n^2 \sqrt{\log n}} + \frac{c_2}{n^2} \le \frac{c}{n^2}$$

w.h.p., where c is an absolute constant. Therefore

$$|(\tilde{d}_i^{-1}\tilde{S}_i - d_i^{-1}S_i)f| \leq \frac{c\mu}{n^2\sqrt{\log n}}|S_if| + \frac{c}{n^2}|(\tilde{S}_i - S_i)f| \text{ w.h.p.}$$
 (30)

Using the definition of S and corollary 5.5, we get

$$|S_i f| \le \sum_{j=1}^n S_{ij} \max_i |f_i| \le c \frac{n^2}{\sqrt{n}} \le c n^{3/2},$$
 (31)

where c is an absolute constant. Using Lemma 5.8, we get

$$|(\tilde{S}_i - S_i)f| \le \frac{3\mu n^{3/2}}{\sqrt{\log n}} \text{ w.h.p.}$$
(32)

Combining (30), (31) and (32) we deduce that there exists a constant c such that

$$|(\tilde{d}_i^{-1}\tilde{S}_i - d_i^{-1}S_i)f| \le \frac{c\mu}{\sqrt{n\log n}} \text{ w.h.p.}$$

Bounding Num3. Finally we bound the remaining term $|\tilde{d}_i^{-1}\tilde{S}_i(\tilde{f}-f)|$. By Cauchy-Schwartz inequality we have,

$$|\tilde{d}_i^{-1}\tilde{S}_i(\tilde{f}-f)| \le |\tilde{d}_i^{-1}| \|\tilde{S}_i\|_2 \|\tilde{f}-f\|_2.$$

Notice that

$$\|\tilde{S}_i\|_2 \le \|S_i\|_2 + \|\tilde{S}_i - S_i\|_2 \le \|S_i\|_2 + \|\tilde{S} - S\|_2.$$

Since $\|S_i\|_2^2 \leq \|S_1\|_2^2 \leq \frac{n(n+1)(2n+1)}{6}$ and $q > \frac{\log^4 n}{\mu^2(2p-1)^2\sqrt{n}}$ we deduce from Lemma 5.3 that w.h.p. $\|\tilde{S}_i\|_2 \leq \frac{c\mu n^{7/4}}{\sqrt{\log n}}$, where c is an absolute constant, for n large enough. Moreover, as shown above, $|\tilde{d}_i^{-1}| \leq \frac{c}{n^2}$ and we also get from Theorem 5.7 that $\|\tilde{f} - f\|_2 \leq \frac{c\mu}{n^{1/4}\sqrt{\log n}}$ w.h.p. Hence we have

$$|\tilde{d}_i^{-1} \tilde{S}_i(\tilde{f} - f)| \leq \frac{c \mu^2 n^{7/4}}{n^2 n^{1/4} (\log n)} \leq \frac{c \mu}{\sqrt{n \log n}} \text{ w.h.p.},$$

where c is an absolute constant. Combining bounds on the denominator and numerator terms yields the desired result.

8.3. **Numerical experiments with normalized Laplacian.** As shown in figure 5, results are very similar to those of SerialRank with unnormalized Laplacian. We lose a bit of performance in terms of robustness to corrupted comparisons.

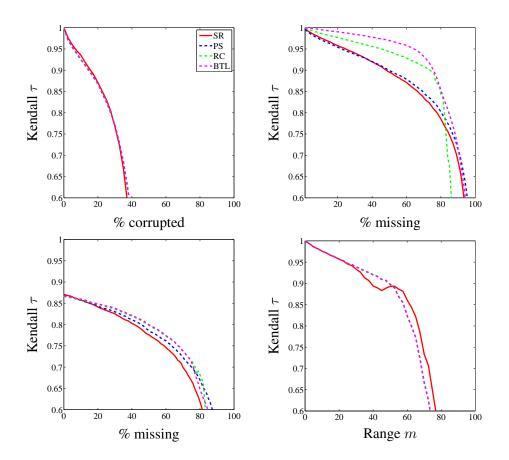


FIGURE 5. Kendall τ (higher is better) for SerialRank with normalized Laplacian (SR, full red line), row-sum (PS, [Wauthier et al., 2013] dashed blue line), rank centrality (RC [Negahban et al., 2012] dashed green line), and maximum likelihood (BTL [Bradley and Terry, 1952], dashed magenta line). In the first synthetic dataset, we vary the proportion of corrupted comparisons (top left), the proportion of observed comparisons (top right) and the proportion of observed comparisons, with 20% of comparisons being corrupted (bottom left). We also vary the parameter m in the second synthetic dataset (bottom right).

8.4. Spectrum of the unnormalized Laplacian matrix.

8.4.1. Asymptotic Fiedler value and Fiedler vector. We use results on the convergence of Laplacian operators to provide a description of the spectrum of the unnormalized Laplacian in SerialRank. Following the same analysis as in [Von Luxburg et al., 2008] we can prove that asymptotically, once normalized by n^2 , apart from the first and second eigenvalue, the spectrum of the Laplacian matrix is contained in the interval [0.5, 0.75]. Moreover, we can characterize the eigenfunctions of the limit Laplacian operator by a differential equation, enabling to have an asymptotic approximation for the Fiedler vector.

Taking the same notations as in [Von Luxburg et al., 2008] we have here k(x,y) = 1 - |x - y|. The degree function is

$$d(x) = \int_0^1 k(x, y) d\mathbf{Prob}(y) = \int_0^1 k(x, y) d(y)$$

(samples are uniformly ranked). Simple calculations give

$$d(x) = -x^2 + x + 1/2.$$

We deduce that the range of d is [0.5, 0.75]. Interesting eigenvectors (i.e., here the second eigenvector) are not in this range. We can also characterize eigenfunctions f and corresponding eigenvalues λ by

$$Uf(x) = \lambda f(x) \quad \forall x \in [0, 1]$$

$$\Leftrightarrow Mdf(x) - Sf(x) = \lambda f(x)$$

$$\Leftrightarrow d(x)f(x) - \int_0^1 k(x, y)f(y)d(y) = \lambda f(x)$$

$$\Leftrightarrow f(x)(-x^2 + x + 1/2) - \int_0^1 (1 - |x - y|)f(y)d(y) = \lambda f(x)$$

Differentiating twice we get

$$f''(x)(1/2 - \lambda + x - x^2) + 2f'(x)(1 - 2x) = 0.$$
(33)

The asymptotic expression for the Fiedler vector is then a solution to this differential equation, with $\lambda < 0.5$. Let γ_1 and γ_2 be the roots of $(1/2 - \lambda + x - x^2)$ (with $\gamma_1 < \gamma_2$). We can suppose that $x \in (\gamma_1, \gamma_2)$ since the degree function is nonnegative. Simple calculations show that

$$f'(x) = \frac{A}{(x - \gamma_1)^2 (x - \gamma_2)^2}$$

is solution to (33), where A is a constant. Now we note that

$$\frac{1}{(x-\gamma_1)^2(x-\gamma_2)^2} = \frac{1}{(\gamma_1-\gamma_2)^2(\gamma_2-x)^2} + \frac{1}{(\gamma_1-\gamma_2)^2(\gamma_1-x)^2} - \frac{2}{(\gamma_1-\gamma_2)^3(\gamma_2-x)} + \frac{2}{(\gamma_1-\gamma_2)^3(\gamma_1-x)}.$$

We deduce that the solution f to (33) satisfies

$$f(x) = B + \frac{A}{(\gamma_1 - \gamma_2)^2} \left(\frac{1}{\gamma_1 - x} + \frac{1}{\gamma_2 - x} \right) - \frac{2A}{(\gamma_1 - \gamma_2)^3} \left(\log(x - \gamma_1) - \log(\gamma_2 - x) \right),$$

where A and B are two constants. Since f is orthogonal to the unitary function for $x \in (0,1)$, we must have f(1/2)=0, hence B=0 (we use the fact that $\gamma_1=\frac{1-\sqrt{1+4\alpha}}{2}$ and $\gamma_2=\frac{1+\sqrt{1+4\alpha}}{2}$, where $\alpha=1/2-\lambda$). As shown in figure ${\bf 6}$, the asymptotic expression for the Fiedler vector is very accurate numerically, even

As shown in figure 6, the asymptotic expression for the Fiedler vector is very accurate numerically, even for small values of n. The asymptotic Fiedler value is also very accurate (2 digits precision for n = 10, once normalized by n^2).

8.4.2. *Bounding the eigengap*. We now give two simple propositions on the Fiedler value and the third eigenvalue of the Laplacian matrix, which enable us to bound the eigengap between the second and the third eigenvalues.

Proposition 8.6. Given all comparisons indexed by their true ranking, let λ_2 be the Fiedler value of S^{match} , we have

$$\lambda_2 \le \frac{2}{5}(n^2 + 1).$$

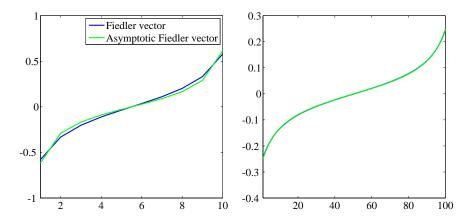


FIGURE 6. Comparison between the asymptotic analytical expression of the Fiedler vector and the numeric values obtained from eigenvalue decomposition, for n=10 (*left*) and n=100 (*right*).

Proof. Consider the vector x whose elements are uniformly spaced and such that $x^T \mathbf{1} = 0$ and $||x||_2 = 1$. x is a feasible solution to the Fiedler eigenvalue minimization problem. Therefore,

$$\lambda_2 \le x^T L x$$
.

Simple calculations give $x^T L x = \frac{2}{5}(n^2 + 1)$.

Numerically the bound is very close to the true Fiedler value: $\lambda_2/n^2 \approx 0.39$ and 2/5 = 0.4.

Proposition 8.7. Given all comparisons indexed by their true ranking, the vector $v = [\alpha, -\beta, \dots, -\beta, \alpha]^T$ where α and β are such that $v^T \mathbf{1} = 0$ and $||v||_2 = 1$ is an eigenvector of the Laplacian matrix L of S^{match} The corresponding eigenvalue is $\lambda = n(n+1)/2$.

Proof. Check that $Lv = \lambda v$.

- 8.5. Other choices of similarities. The results in this paper shows that forming a similarity matrix (R-matrix) from pairwise preferences will produce a valid ranking algorithm. In what follows, we detail a few options extending the results of Section 2.2.
- 8.5.1. Cardinal comparisons. When input comparisons take continuous values between -1 and 1, several choice of similarities can be made. First possibility is to use $S^{\rm glm}$. An other option is to directly provide $1-{\rm abs}({\rm C})$ as a similarity to SerialRank. This option has a much better computational cost.
- 8.5.2. Adjusting contrast in S^{match} . Instead of providing S^{match} to SerialRank, we can change the "contrast" of the similarity, i.e., take the similarity whose elements are powers of the elements of S^{match} .

$$S_{i,j}^{\text{contrast}} = (S_{i,j}^{\text{match}})^{\alpha}.$$

This construction gives slightly better results in terms of robustness to noise on synthetic datasets.

8.6. **Hierarchical Ranking.** In a large dataset, the goal may be to rank only a subset of top items. In this case, we can first perform spectral ranking, then refine the ranking of the top set of items using either the SerialRank algorithm on the top comparison submatrix, or another seriation algorithm such as the convex relaxation in [Fogel et al., 2013]. This last method also allows us to solve semi-supervised ranking problems, given additional information on the structure of the solution.

Acknowledgements. AA is at CNRS, at the Département d'Informatique at École Normale Supérieure in Paris, INRIA - Sierra team, PSL Research University. The authors would like to acknowledge support from a starting grant from the European Research Council (ERC project SIPA), the MSR-Inria Joint Centre, as well as support from the chaire *Économie des nouvelles données*, the *data science* joint research initiative with the *fonds AXA pour la recherche* and a gift from Société Générale Cross Asset Quantitative Research.

C.M.A.P., ÉCOLE POLYTECHNIQUE,

PALAISEAU, FRANCE.

E-mail address: fajwel.fogel@cmap.polytechnique.fr

CNRS & D.I., UMR 8548,

ÉCOLE NORMALE SUPÉRIEURE, PARIS, FRANCE.

E-mail address: aspremon@ens.fr

MICROSOFT RESEARCH,

CAMBRIDGE, UK.

E-mail address: milanv@microsoft.com