Mechanism Design for Mobile Geo–Location Advertising

Nicola Gatti and Marco Rocco

Politecnico di Milano Piazza Leonardo da Vinci 32 Milano, Italy {nicola.gatti, marco.rocco}@polimi.it Sofia Ceppi Microsoft Research 21 Station Road Cambridge, CB1 2FB, UK soceppi@microsoft.com

Enrico H. Gerding

University of Southampton University Road, Highfield Southampton, SO17 1BJ, UK eg@ecs.soton.ac.uk

Abstract

Mobile geo-location advertising, where mobile ads are targeted based on a user's location, has been identified as a key growth factor for the mobile market. As with online advertising, a crucial ingredient for their success is the development of effective economic mechanisms. An important difference is that mobile ads are shown sequentially over time and information about the user can be learned based on their movements. Furthermore, ads need to be shown selectively to prevent ad fatigue. To this end, we introduce, for the first time, a user model and suitable economic mechanisms which take these factors into account. Specifically, we design two truthful mechanisms which produce an advertisement plan based on the user's movements. One mechanism is allocatively efficient, but requires exponential compute time in the worst case. The other requires polynomial time, but is not allocatively efficient. Finally, we experimentally evaluate the tradeoff between compute time and efficiency of our mechanisms.

Introduction

Mobile geo-location advertising (Vallina-Rodriguez et al. 2012), where mobile ads are targeted based on a user's location (e.g., streets or squares), has been identified as a key growth factor for the mobile market. Growing at an annual growth rate of 31%, the mobile ad market is forecasted to be worth 19.7 billion Euros in 2017—about 15.5% of the total digital advertising market (Berg Insight 2013). A crucial ingredient for its success will be the development of effective economic mechanisms. To this end, we propose, for the first time, economic mechanisms for the mobile geo-location advertising scenario addressing three issues: modeling the users' behaviour, avoiding advertisers' strategic manipulation, and designing tractable algorithms.

To date, much of the literature on computational advertising has focused on *sponsored search auctions* (Narahari et al. 2009), in which advertisers bid for keywords and pay only if their links are clicked. A crucial ingredient for their success is the allocation and payment mechanism. The most widely used auction is the Generalized Second Price (GSP) but another well–known mechanism, the Vickrey–Clarke–Groves (VCG) mechanism (Narahari et al. 2009), is being applied in websites such as Facebook. An important research issue for analysing such auctions is the modeling of user behaviour, where it is typically assumed that users scan displayed ads from the top to the bottom in a Markovian fashion (Aggarwal et al. 2008; Kempe and Mahdian 2008). Such a user model induces so-called *externalities*, where the click probability of an ad further down the list depends on the ads which are shown earlier on. More recently, there is also increasing research on display ads, e.g. banners on websites, where advertisers are matched to publishers (webpages) through a complex web of ad networks and exchanges (Muthukrishnan 2010).

However, none of these online advertising models can be directly applied to mobile geo–location mainly because they do not take into account the future behaviour of the user. Rather, mobile ads, such as coupons and ads in mobile apps, are shown sequentially over time while the user moves in an environment, e.g. a city or shopping centre. Furthermore, users are affected by the same ad in different ways depending on the location in which they receive the ads (e.g., if the shop is far from the location in which the ad is received, users are more likely to discard the ad), and the path followed so far can reveal information about the user's intention (i.e., the user's next visits). Thus, ad allocations can be done dynamically taking the user behaviour into account, unlike in sponsored search auctions, where the entire allocation is shown simultaneously.

To address these problems, we design the first model for mobile geo-location advertising, which calculates an advertising plan based on the path followed so far and predicted future path. We adopt a *pay-per-visit* scheme, where an advertiser pays only if a user actually visits the shop after having received the ad (based on geo-location or by redeeming a coupon). Importantly, we consider user models where the visit probability depends on their position. In addition, we capture the ad fatigue phenomenon (Abrams and Vee 2007), discounting the visit probability associated with the next ads as a user receives more ads. This creates sponsored-search like externalities, except that the visit probability depends only on the number of ads shown prior, and not on which ads are shown. Then, we focus on the problems of developing novel allocation algorithms, both optimal and approximate, for designing incentive compatible mechanisms. We analyse

A shorter version of this paper appears in the Proceedings of AAAI 2014 (Gatti et al. 2014).

theoretical bounds on their performance and experimentally evaluate them.

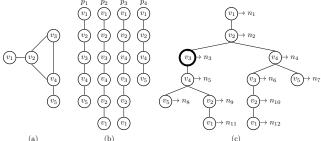


Figure 1: Running example: graph (a), paths with starting vertex v_1 (b), tree of paths (c).

Problem Statement

User mobility model. We represent a physical area, e.g. a city, as a graph $G = \{V, E\}$, e.g. Fig. 1(a), where V is the set of vertices v and E is the set of edges. Vertices are subareas, e.g. streets or squares, in which an ad can be sent to a user. A user will move over the graph following a path, denoted by $p \in P$ and defined as a sequence of adjacent vertices, where P is the set of possible paths. We denote the first or *starting vertex* of a path p by $v_s(p)$, and partition paths by this starting position. To this end, we introduce $P_v \subseteq P$ which denotes the set of paths p with $v_s(p) = v$. For instance, Fig. 1(b) depicts 4 paths with starting vertex v_1 . In addition, we associate each path p with a probability γ_p —estimated, e.g., by means of machine learning tools (Gatti, Lazaric, and Trovò 2012)-that indicates how likely the given path will be followed by users, given the starting vertex of the user. Thus, $\sum_{p \in P_v} \gamma_p = 1$. Since the number of possible paths in P_v can be arbitrarily large, we restrict P_v to a finite (given) number of paths containing only the paths with the highest probability. We normalize the probabilities γ_p accordingly.

Given a user's actual starting vertex, we can build the tree of the paths the user could follow. Fig. 1(c) depicts an example of such a tree with starting vertex v_1 . We denote by $N = \{n_1, \ldots, n_{|N|}\}$ the set of tree nodes where each node n is associated with a single graph vertex $v \in V$, whereas each vertex v can be associated with multiple tree nodes $n \in N$. We define α_n as the probability with which node n is visited by a user given a starting vertex. In particular, α_n is equal to the sum of the γ_p of the paths p sharing n. Consider, for instance, the bold node n_3 in Fig. 1(c): since n_3 is contained in both the paths p_1 and p_2 , $\alpha_{n_3} = \gamma_{p_1} + \gamma_{p_2}$. Advertising model. Let $A = \{a_1, \ldots, a_{|A|}\}$ denote the

Advertising model. Let $A = \{a_1, \ldots, a_{|A|}\}$ denote the set of advertisers. W.l.o.g., we assume each advertiser to have a single ad (thus we identify both advertiser and ad by a). We denote by θ an *advertising plan* (i.e., an allocation of ads to nodes in which the ads are sent to the users) and by Θ the set of all the advertising plans. Formally, θ is a function $\theta : N \to A \cup \{a_{\emptyset}\}$ mapping each node of a tree of paths to an ad, where a_{\emptyset} is an empty ad corresponding to sending no ad. We constrain θ to not allocate the same ad (except a_{\emptyset}) on different nodes belonging to the same path (the basic idea is that receiving the same ad multiple times does not affect the visit probability of the corresponding shop, but it just increases ad fatigue), while the same ad can be allocated on different paths. Each advertiser receives a reward $r_a \in R \subseteq \mathbb{R}^+$ from the visit of a user to his shop; we define $r_{a_{\emptyset}} = 0$ and $\mathbf{r} = (r_{a_1}, \ldots, r_{a_{|N|}})$ the profile of rewards. The probability with which a user visits the shop *a* is given by $VTR_a(\theta)$, also called *visit through rate*, which is determined by the user attention model as specified below. Given this, the expected reward of *a* from an advertising plan θ is: $\mathbb{E}[r_a|\theta] = VTR_a(\theta) \cdot r_a$, and we define the social welfare SW over θ by: $SW(\theta) = \sum_{a \in A} \mathbb{E}[r_a|\theta]$.

User attention model. We assume that the VTR of an ad *a* depends on both *where* the ad is shown on the path (i.e., depending on whether the ad is relevant to the current position) and *number of other ads* shown prior to this one (due to *ad fatigue*). To this end, we define function $c : \Theta \times N \to \mathbb{N}$ returning the number of *non-empty* ads allocated to nodes that precede *n* from the root node. The VTR of an ad $a \in A$ given advertising plan θ is: $VTR_a(\theta) = \sum_{n \in N: \theta(n) = a} \alpha_n \cdot \Lambda_{c(\theta,n)} \cdot q_{a,n}$, where:

- α_n is the probability that node n is visited;
- $\Lambda_{c(\theta,n)}$ is the aggregated continuation probability, capturing the ad fatigue phenomenon where the user's attention decreases as more ads are received; we assume the user attention decreases as $\Lambda_{c(\theta,n)} = \prod_{i=1}^{c(\theta,n)} \lambda_i$ where $\lambda_i \in [0,1] \ \forall i \in \{1,\ldots,|N|\}$ and $\Lambda_0 = 1$;
- $q_{a,n} \in [0, 1]$ is the relevance or *quality* of ad *a* at node *n*, representing the VTR when *a* is the first allocated ad in all the paths.

Mechanism design problem. Our aim is to design a direct-revelation economic mechanism \mathcal{M} = (A, Θ, R, f, t) , where the agents A are the advertisers, the outcomes Θ are the possible advertising plans, the agents communicate their (potentially untruthful) valuation over the allocations reporting their single-parameter reward \hat{r}_a . Note that, similar to sponsored search, we assume the ad qualities to be known by the system and not part of the report. The agents' valuation space is R, the allocation function $f : R^{|A|} \to \Theta$ maps the profile $(\hat{r}_{a_1}, \dots, \hat{r}_{a_{|A|}})$ constituted of the valuations reported by the agents to the space of the possible advertising plans, and the transfer function $t_a : R^{|A|} \to \mathbb{R}$ maps reported valuations profiles to the monetary transfer of each agent a. The aim of each advertiser is to maximise his own utility $u_a(\hat{\mathbf{r}}, r_a) =$ $VTR_a(f(\hat{\mathbf{r}}))r_a - t_a(\hat{\mathbf{r}})$. This is the reason an advertiser could be interested in misreporting his true reward ($\hat{r}_a \neq$ r_a). We aim at designing f and t_a such that dominant strategy incentive compatibility (DSIC), individual rationality (IR), weak budget balance (WBB), and allocative efficiency (AE) (Narahari et al. 2009) are satisfied. Moreover, we would like f and t to be efficiently computable (polynomial time).

Single–Path Case

In this section, we study the basic case with a single path, before proceeding to the more general case.

	$\hat{r}_a \cdot q_{a,n_1}$	$\hat{r}_a \cdot q_{a,n_2}$			$\hat{r}_a' \cdot q_{a,n_1}$	$\hat{r}_a' \cdot q_{a,n_2}$
a_1	1	2		a_1	3	6
a_2	2	4		a_2	2	4
(3)			(b)			

Table 1: Two scenarios used as examples.

Efficient Mechanism

The main challenge of an efficient mechanism is finding the optimal advertising plan, i.e. the allocation of ads to nodes that maximises social welfare, subject to the constraint that each ad $a \in A$ can appear at most once on the (single) path (except ad a_{\emptyset}). To this end, we show that this allocation problem is a variation of a known linear assignment problem (AP) as in Burkard et al. (2012). In particular, when the aggregated continuation probability, Λ_c , is a constant (i.e., when $\lambda_i = 1 \ \forall i$, which means that there are no externalities) the single-path problem corresponds to the classical 2-index AP (2AP), where the aim is to allocate a set of tasks to a set of agents while minimising/maximising the sum of costs/profits w, subject to each agent having exactly one task. In our problem, agents correspond to nodes N, and tasks to ads A. Furthermore, since there is a single path, we have that $\alpha_n = 1, \forall n \in N$. Then, for $\lambda_i = 1 \forall i$, the value for an ad-node assignment (a, n) is given by the expected reward $E[r_a|\theta(n) = a] = w_{a,n} = \hat{r}_a \cdot q_{a,n}$ (to maximise).

Now, it is well known that the 2AP can be solved in polynomial time by means of the Hungarian algorithm—with complexity $O(\max\{|N|^3, |A|^3\})$ —or linear programming (LP) as in Burkard *et al.* (2012), where the continuous relaxation results in a basic integer solution. However, when $\lambda_i < 1$, the nature of our problem becomes fundamentally different. In particular, the 2AP optimal solution always requires that all the agents are assigned with a task. This also holds in our setting when $\lambda_i = 1 \forall i$. However, when $\lambda_i < 1$, it can be optimal to leave some nodes unallocated, as shown in the following example:

Example 1. Consider the case represented in Table 1(a) where $N = \{n_1, n_2\}$, $A = \{a_1, a_2\}$. The optimal solution of the 2-index AP allocates a_1 in n_1 , and a_2 in n_2 (in bold in the table). Instead, with $\lambda_1 < 0.75$, the optimal solution of our problem allocates only a_2 in n_2 .

When $\lambda_i < 1$, our allocation problem can be formulated as a variation of the 3-index assignment problem (3AP) as:

$$\max_{\theta \in \Theta} \sum_{a \in A} \sum_{n \in N} \sum_{c \in C} \Lambda_c \cdot \hat{r}_a \cdot q_{a,n} \cdot x_{a,n,c}$$
$$\sum_{c} \sum_{i} x_{a,n,c} \leq 1 \quad \forall a \in A$$
(1)

$$\sum_{a \in A} \sum_{c \in C} x_{a,n,c} \le 1 \quad \forall n \in N$$
(2)

$$\sum_{a \in A} \sum_{n \in N} x_{a,n,c} \le 1 \quad \forall c \in C$$
(3)

$$\sum_{a \in A} x_{a,n,c} - \sum_{a \in A} \sum_{\substack{n' \in N: \\ n' < n}} x_{a,n',c-1} \le 0 \quad \forall n \in N, c \in C \setminus \{0\}$$
(4)

 $x_{a,n,c} \in \{0,1\} \quad \forall a \in A, n \in N, c \in C$ (5)

where $x_{a,n,c} = 1$ if $a = \theta(n)$ (i.e. ad *a* is allocated to node *n*) and $c = c(\theta, n)$ (i.e. *a* is the c + 1-th allocated non-empty ad along the path); $x_{a,n,c} = 0$ otherwise. $C = \{0, \ldots, |N| - 1\}$ contains all the possible values of *c*. Constraints (1) ensure that each ad $a \neq a_{\emptyset}$ is allocated at most once; Constraints (2) ensure that each node is allocated to an ad $a \neq a_{\emptyset}$ at most once; Constraints (3) ensure that there cannot be two ads with the same number of preceding ads (except for the empty ad); Constraints (4) ensure that, whenever $x_{a,n,c} = 1$ (i.e. if some ad $a \neq a_{\emptyset}$ is allocated to a node *n* with *c* preceding ads), then *c* ads must be actually allocated in the path preceding *n*.

Complexity issues. Compared to the 3AP formulation, our problem has Constraints (4) as additional constraints. Moreover, our objective function is a special case of the 3AP objective function (the original 3AP function is given by $\max \sum_{a \in A} \sum_{n \in N} \sum_{c \in C} w_{a,n,c} \cdot x_{a,n,c}$). The maximization version of 3AP is easily shown to be \mathcal{NP} -hard by reduction from the 3-dimentional matching problem (3DMP), however, there is no straightforward reduction from \mathcal{NP} -hard problems to ours.

Furthermore, we can show that the continuous relaxation of our allocation problem admits, differently from 2–index AP, non–integer optimal solutions and thus the above integer mathematical programming formulation cannot be solved (in polynomial time) by LP tools, as shown by the following example.

Example 2. We have $A = \{a_1, a_2, a_3\}$, $N = \{n_1, n_2, n_3\}$, and $\lambda_i = 0.2 \quad \forall i$. Parameters $q_{a,n}$ and \hat{r}_a are: $q_{a_1,n_3} = q_{a_2,n_1} = q_{a_3,n_2} = 1$, while all the others $q_{a,n} = 0$, and $\hat{r}_{a_1} = 100$, $\hat{r}_{a_2} = 79$, $\hat{r}_{a_3} = 70$.

1		q_{a,n_1}	q_{a,n_2}	q_{a,n_3}		r_a
	a_1	0	0	1	a_1	100
	a_2	1	0	0	a_2	79
	a_3	0	1	0	a_3	70

The optimal solution of the continuous relaxation of our allocation problem is: $x_{a_1,n_3,c_0} = x_{a_1,n_3,c_1} = x_{a_2,n_1,c_0} = x_{a_3,n_2,c_1} = 0.5$, with a social welfare of 106.5. Instead, the optimal integer solution is: $x_{a_1,n_3,c_0} = 1$, with a social welfare of 100.

We leave as future work a more accurate theoretical study of the hardness of the problem, instead, this paper focus on the problem of designing an algorithm for finding the optimal solution, and identifying special cases for which computing the solution is a polynomial time task. We then proceed, below, with presenting approximate solutions.

Allocation function algorithm in unrestricted domains. We start by considering the unrestricted setting. For this setting, any branch-and-bound algorithm enumerating all the allocations, e.g., using standard integer programming or (Balas and Saltzman 1991) for 3AP, has a complexity of $O(|A|^{|N|})$ in the worst case. We show that it is possible to have an algorithm for f_E with a better complexity.

Our algorithm, named OptimalSinglePath, works as follows. First, we split the problem into subproblems. In detail, let $B \subseteq N$ denote a set of nodes such that we assign nonempty ads $(a \neq a_{\emptyset})$ to all nodes $n \in B$, and empty ads (a_{\emptyset}) to all nodes $n \notin B$. Note that there are exactly $2^{|N|}$ such combinations (assuming for the sake of simplicity that $|A| \geq |N|$). Now, for a given combination B, the number of nodes with non–empty ads preceding any $n \in B$ is fixed. Let this number be denoted by c(B, n). Then, the problem of finding the optimal allocation for a given B can be formulated as an AP where $w_{a,n} = \hat{r}_a \cdot q_{a,n} \cdot \Lambda_{c(B,n)}$. Therefore, it can be solved by using an AP–solving oracle with a complexity of $O(|A|^3)$. Our algorithm then calls the AP–solving oracle for each $B \subseteq N$. Finally, the algorithm returns the best found allocation. The complexity is $O(2^{|N|} \cdot |A|^3)$.

Allocation function algorithm in restricted domains. We consider two restricted domains in which f_E is easy.

Node-independent qualities. Assume that, for every ad $a \in A$, the following holds: $q_{a,n} = q_{a,n'} = q_a$ for all $n, n' \in N$. In words, the visit probability does not depend on the specific node where the ad is shown, but only on the ad itself, and the number of preceding ads shown. In this case, the mobile geo-location advertising reduces to the sponsored search auctions with only position-dependent externalities that is known to be easy (Kempe and Mahdian 2008). Notice that, in this special case, the optimal advertising plan prescribes that all the slots (nodes) are filled with an ad.

Single-node maximal ads. We say that ad a is maximal for a given node n, denoted by a_n^{\max} , if a is the best ad (in terms of expected value) for node n. Formally: $a_n^{\max} =$ $\arg \max_{a \in A} \{q_{a,n} \hat{r}_a\}$. Assume that each ad is maximal in at most a single node of the path. Formally: $a_n^{\max} \neq a_{n'}^{\max}$ for all $n, n' \in N$ with $n \neq n'$. This is reasonable when there are many ads and the quality strongly depends on the distance between the shop and the current position of the user, e.g., the user decides to visit the shop only if it is right next to him. In this case, if the algorithm allocates an ad to a given node, then it will allocate the maximal ad (this is not the case if an ad is maximal in multiple nodes).

The algorithm we proposed (Algorithm 1), based on dynamic programming, works as follows. First, suppose that nodes of set N are numbered in increasing order from the root n_1 to the leaf $n_{|N|}$. Each subproblem is characterized by a pair [i, j] with $i \in \{0, ..., |N| - 1\}$ and $j \in \{1, ..., |N|\}$ and aims at finding the optimal allocation of the subpath of nodes from n_j to $n_{|N|}$ when the number of ads allocated in the subpath of nodes from n_1 to n_{j-1} is *i*. The rationale of the algorithm is to start from the leaf of the path and to move backward given that, in the case each node has a different maximal, the optimal allocation of a subproblem [i, j]does not depend on the optimal allocation of a subproblem [i', j'] strictly including [i, j], i.e., $i' \leq i$ and j' < j.

We use two $|N| \times |N|$ matrices Π and Φ . Each element $\Phi[i, j]$ is the optimal allocation of subproblem [i, j] and it is represented as a set of pairs (a, n) where a is the ad allocated in n; while each element $\Pi[i, j]$ is the expected value of the optimal allocation of subproblem [i, j].

At Steps (1–3) the algorithm fills all the elements of the last column of Π , i.e. $\Pi[i, |N|] \forall i \in \{0, \ldots, |N| - 1\}$, with the value $\Lambda_i \cdot q_{a_{n_{|N|}}^{\max}, n_{|N|}} \cdot \hat{r}_{a_{n_{|N|}}^{\max}}$, i.e. the contribute that ad $a_{n_{|N|}}^{\max}$ provides to the social welfare when $a_{n_{|N|}}^{\max}$ is allocated in node $n_{|N|}$ when it is the i + 1-th allocated ad.

Indeed, any optimal allocation will have an ad allocated in the last node. Then, at Steps (4–12), the algorithm selects each node n_j from $n_{|N|-1}$ to n_1 , and finds the optimal advertising plan for the subpath from n_j to $n_{|N|}$. Consider a generic element $\prod[i, j]$, the algorithm decides whether it is better to allocate $a_{n_j}^{\max}$ in n_j as the i + 1-th ad (and thus $\prod[i, j] = \Lambda_i \cdot q_{a_{n_j}^{\max}, n_j} \cdot \hat{r}_{a_{n_j}^{\max}} + \prod[i + 1, j + 1])$ or to leave node n_j empty (and thus $\prod[i, j] = \prod[i, j+1]$). At the end of the execution, $\Phi[1, 1]$ contains the optimal allocation of ads into the nodes of the path. The complexity of the algorithm is $O(|C| \cdot |N|)$. Algorithm 1 can be extended to find the op-

Algorithm	1

Ingoi itilli	1
1: for all $i \in$	$\{0,\ldots, N -1\}$ do
2: $\Pi[i, N]$	$N[] = \Lambda_i \cdot q_{a_{n N }}, n_{ N } \cdot \hat{r}_{a_{n N }}$
3: $\Phi[i, N]$	$N] = \{(a_{n N }^{\max}, n_{ N })\}$
4: $j = N $ -	- 1
5: while $j \ge$	1 do
6: for all a	$i \in \{0, \dots, j-1\}$ do
7: if П	$[[i, j+1] \ge \Lambda_i \cdot q_{a_{n_i}}, n_j \cdot \hat{r}_{a_{n_i}} + \Pi[i+1, j+1] \text{ then}$
8:	$\Pi[i, j] = \Pi[i, j+1]$ and $\Phi[i, j] = \Phi[i, j+1]$
9: else	
10:	$\Pi[i,j] = \Lambda_i \cdot q_{a_{n_j}^{\max},n_j} \cdot \hat{r}_{a_{n_j}^{\max}} + \Pi[i+1,j+1]$
11:	$\Phi[i,j] = \Phi[i+1,j+1] \cup \{(a_{n_j}^{\max},n_j)\}$
12: $j = j$	- 1
13: return Φ [1,1]

timal allocation even when some ads are maximal in more than one node. The idea of the algorithm is to enumerate all the possible ways to remove all the conflicts (as explained below) and then, for each combination, to compute the best allocations using Algorithm 1. First, choose an ad a that is maximal in more than one node. To remove conflicts, for each node in which a is maximal, the algorithm creates a new problem where a is maximal only for that node and is removed from the set of ads that can be displayed in the other conflicting nodes. This procedure removes some conflicts, but may generate new ones due ads becoming maximal in the nodes where a has been removed. This algorithm iteratively proceeds until each node has a different maximal ad and, thus, we can apply Algorithm 1. Finally, the algorithm returns the advertising plan that maximises the SW among the plans returned by all the executions of Algorithm 1. In the worst case, the complexity is $O(|N|^{\min\{|N|,|A|\}}|C||N|)$ that is worse than the complexity of OptimalSinglePath.

Economic mechanism. We can have an AE, DSIC, IR, and WBB mechanism by resorting to the VCG mechanism with Clarke pivoting. Transfers t_a can be easily found by using the algorithm for the allocation function f_E . Formally, $t_a = SW(f_E(\hat{\mathbf{r}}_{-a})) - SW_{-a}(f_E(\hat{\mathbf{r}}))$, where $f_E(\hat{\mathbf{r}}_{-a})$ returns the optimal allocation when ad a does not participate to the auction and $SW_{-a}(f_E(\hat{\mathbf{r}}))$ is the SW of the optimal allocation when a participates, but his contribution is not considered in the SW. The complexity of the mechanism is $\min\{|A|, |N|\}$ times the complexity of the adopted f_E .

Approximate Mechanisms

Since the efficient mechanisms in the unrestricted domains discussed above do not scale, it is important to consider approximate algorithms. Existing results show that 3AP does not admit any polynomial-time approximation scheme (PTAS), but it does admit a constant-ratio (the best one is $\frac{1}{2}$) approximation algorithms (Spieksma 2000). These approximation algorithms are based on the similarity between 3AP and the weighted k-set packing problem (WkSPP) and the existence of approximation algorithms with ratio $O(\frac{1}{h})$ for this latter problem (Arkin and Hassin 1998). Specifically, any 3AP can be formulated as a WkSPP with k = 3. However, our allocation problem cannot be formulated as WkSPP due to additional Constraints (4) that cannot be formulated as set packing constraints of the form $\sum \cdot \leq 1$. Thus, we cannot resort to such approximation algorithms. However, it is possible to design an *ad hoc* polynomial-time approximation algorithm with constant approximation ratio w.r.t. both |N| and |A|. We start by stating the following:

Proposition 1. Suppose we limit the total number of ads allocated, such that the continuation probability, Λ_c , of the last ad is at least δ , i.e. $\forall n \in N : \Lambda_{c(\theta,n)} \geq \delta$. Then, the optimal social welfare given the reduced allocation space is at least $(1 - \delta)$ the optimal social welfare when considering the set of all possible allocations Θ .

Proof. Let OPT denote the social welfare of the optimal allocation and $M \subseteq N$ the set of nodes in which non–empty ads are allocated. With slight abuse of notation, we denote by a_m the ad allocated in node m and by c_m the number of non–empty ads allocated in nodes preceding m. Divide M into two subsets as follow: M^+ is the set of nodes m with $\Lambda_{c_m} \geq \delta$ and M^- is the set of nodes m with $\Lambda_{c_m} < \delta$. We can write:

$$OPT = \sum_{m \in M} \Lambda_{c_m} \cdot \hat{r}_{a_m} \cdot q_{a_m,m}$$
$$= \sum_{m \in M^+} \Lambda_{c_m} \cdot \hat{r}_{a_m} \cdot q_{a_m,m} + \sum_{m \in M^-} \Lambda_{c_m} \cdot \hat{r}_{a_m} \cdot q_{a_m,m}$$

where $\sum_{m \in M^+} \Lambda_{c_m} \cdot \hat{r}_{a_m} \cdot q_{a_m,m}$ is the social welfare of the truncated solution that allocate ads only to nodes $m \in M^+$.

Now consider the same allocation in which all the ads that are allocated to nodes $m \in M^+$ are removed. The resulting social welfare is $\sum_{m \in M^-} \Lambda'_{c_m} \hat{r}_{a_m} q_{a_c,m}$, where Λ'_{c_m} is the aggregated continuation probability of node m when only $a_{m'}$ with $m' \in M^-$ are allocated.

Given the definition of M^+ and M^- , we know that $\frac{1}{\delta}\Lambda_{c_m} \leq \Lambda'_{c_m}, \forall m \in M^-$, and that:

$$\sum_{n \in M^{-}} \Lambda'_{c_{m}} \cdot \hat{r}_{a_{m}} \cdot q_{a_{m},m} \ge \frac{1}{\delta} \sum_{m \in M^{-}} \Lambda_{c_{m}} \cdot \hat{r}_{a_{m}} \cdot q_{a_{m},m}$$
(6)

Moreover, by definition of OPT, we know that:

$$OPT \ge \sum_{m \in M^{-}} \Lambda'_{c_m} \cdot \hat{r}_{a_m} \cdot q_{a_m,m} \tag{7}$$

Combining Equation (6) with Equation (7) we obtain that $\delta \cdot OPT \ge \sum_{j \in M^-} \Lambda_{c_m} \cdot \hat{r}_{a_m} \cdot q_{a_m,m}$, and thus:

$$OPT - \sum_{j \in M^{-}} \Lambda_{c_m} \cdot \hat{r}_{a_m} \cdot q_{a_m,m} \ge OPT - \delta \cdot OPT$$

finally:

$$\sum_{M \in M^+} \Lambda_{c_m} \cdot \hat{r}_{a_m} \cdot q_{a_m,m} \ge (1-\delta) \cdot OPT$$

This completes the proof of the proposition.

We now present our approximate algorithm, f_A , which is a slight modification of the OptimalSinglePath algorithm. The basic idea is that the exponential nature of the algorithm can be eliminated by fixing the maximum number of allocated non–empty ads to a given \overline{m} . The algorithm generates all the possible combinations B with $|B| \leq \overline{m}$ and then finds the optimal allocation for each combination B by calling a 2AP–solving oracle.

Proposition 2. Algorithm f_A has a polynomial computational complexity $O(|N|^{\overline{m}} \cdot |A|^3)$ and is an $(1 - \prod_{i=1}^{\overline{m}-1} \lambda_i)$ approximation algorithm.

Proof. Consider the partial permutations of |N| elements in at most \overline{m} positions. The number of partial permutations is $|N|+|N|\cdot(|N|-1)+\ldots+|N|\cdot(|N|-1)\cdots(|N|-\overline{m}+1) = O(|N|^{\overline{m}})$. Since we are interested in combinations and not in permutations, we can overbound the number of combinations by $O(|N|^{\overline{m}})$. We can conclude that the computational complexity of the whole algorithm is $O(|N|^{\overline{m}} \cdot |A|^3)$, since the complexity of the Hungarian algorithm is $O(|A|^3)$. This concludes the first part of the proof. Focus now on the approximation bound.

Given that f_A allocates at most \overline{m} ads, all the allocated non-empty ads have an aggregated continuation probability of $\Lambda_c \geq \prod_{i=1}^{\overline{m}-1} \lambda_i$. Thus, applying Proposition 1 with $\delta = \prod_{i=1}^{\overline{m}-1} \lambda_i$, we can conclude that f_A algorithm provides an approximation of $(1 - \prod_{i=1}^{\overline{m}-1} \lambda_i)$ w.r.t. the optimal solution.

It is worth noting that f_A does not guarantee a constant approximation ratio given that λ_i can be arbitrarily close to 1 and, therefore, the bound can be arbitrarily close to 0. However, the approximation ratio does not depend on N and A and therefore the algorithm scales to large instances. We remark that when λ_i is close to 1, it would seem "natural" to approximate our allocation problem as a 2AP, by rounding λ_i to 1. This new algorithm is denoted by f_{A_2} . However, we can state the following negative result.

Proposition 3. f_{A_2} is an $\prod_{i=1}^{|N|-1} \lambda_i$ -approximation algorithm, but is not monotone.

Proof. Let $SW(\theta) = \sum_{n \in N} \Lambda_{c(\theta,n)} q_{\theta(n),n} \hat{r}_{\theta(n)}$ and $\widetilde{SW}(\theta) = \sum_{n \in N} q_{\theta(n),n} \hat{r}_{\theta(n)}$. The allocations that maximise the two social welfares are $f_E(\hat{\mathbf{r}}) = \theta^* = \arg \max_{\theta \in \Theta} SW(\theta)$ and $f_{A_2}(\hat{\mathbf{r}}) = \tilde{\theta} = \arg \max_{\theta \in \Theta} \widetilde{SW}(\theta)$. c_{\max} is the number of allocated ads in $\tilde{\theta}$.

$$\begin{split} SW(\tilde{\theta}) &= \sum_{n \in N} \Lambda_{c(\tilde{\theta}, n)} q_{\tilde{\theta}(n), n} \hat{r}_{\tilde{\theta}(n)} \geq \Lambda_{c_{\max} - 1} \sum_{n \in N} q_{\tilde{\theta}(n), n} \hat{r}_{\tilde{\theta}(n)} \\ &\geq \Lambda_{c_{\max} - 1} \sum_{n \in N} q_{\theta^*(n), n} \hat{r}_{\theta^*(n)} \\ &\geq \Lambda_{c_{\max} - 1} \sum_{n \in N} \Lambda_{c(\theta^*, n)} q_{\theta^*(n), n} \hat{r}_{\theta^*(n)} \\ &= \Lambda_{c_{\max} - 1} \cdot SW(\theta^*) \end{split}$$

In the worst case, $c_{\max} = |N|$, thus the advertising plan produced by f_{A_2} has an approximation ratio of $\prod_{i=1}^{|N|-1} \lambda_i$.

The non-monotonicity can be proved by counterexample. Consider the case in Tab. 1(a) with $\lambda_i = 0.2 \quad \forall i \in \{1, \ldots, |N| - 1\}, q_{a_1,n_1} = 0.5$, and $q_{a_1,n_2} = 1.0$. f_{A_2} produces the allocation in which a_1 allocated in n_1 and a_2 in n_2 ; with this allocation $VTR_{a_1} = q_{a_1,n_1} = 0.5$. Now consider the case in Tab. 1(b) where r_{a_1} increases w.r.t. the previous case. f_{A_2} produces the allocation in which a_2 is allocated in n_1 and a_1 in n_2 ; with this allocation $VTR_{a_1} = \lambda_1 \cdot q_{a_1,n_2} = 0.2$.

Economic mechanism. The adoption of f_A as allocation function allows the definition of an incentive compatible mechanism in dominant strategies.

Proposition 4. f_A is maximal in range.

Proof. f_A restricts the set of outcomes Θ to a subset $\Theta' \subseteq \Theta$ where only feasible allocations are those with at most \overline{m} allocated ads. The restriction does not depend on the reports of the advertisers but only by information available to the mechanism. Given the reward declared by the advertisers, f_A selects the allocation $\theta' = \arg \max_{\theta \in \Theta'} SW(\theta)$, thus it is maximal in range.

As shown in (Nisan and Ronen 2007), any allocation function that is maximal in range, if combined with VCG-based transfers with Clarke pivoting as $t_a = SW(f_A(\hat{\mathbf{r}}_{-a})) - SW_{-a}(f_A(\hat{\mathbf{r}}))$, leads to a DSIC mechanism. The mechanism satisfies also IR and WBB; the proof is easy by definition of VCG-based transfers.

Multi–Path Case

In this section, we extend the results previously discussed to the general case with multiple paths.

Efficient Mechanism

We focus only on the allocation function, referred to as f_{EM} (since the VCG transfer with Clarke pivot can again be used to obtain a DSIC mechanism). We can formulate the problem of finding the optimal allocation as an integer linear program by extending the single–path formulation as follows:

$$\max \sum_{a \in A} \sum_{p \in P_v} \sum_{c \in C_p} \sum_{n \in N_p} \omega_p \cdot \Lambda_c \cdot \hat{r}_a \cdot q_{a,n} \cdot x_{a,n,c,p}$$

$$\sum_{n \in N_p} \sum_{c \in C_p} x_{a,n,c,p} \le 1 \qquad \forall a \in A, p \in P_v \tag{8}$$

$$\sum_{a \in A} \sum_{c \in C_p} x_{a,n,c,p} \le 1 \qquad \forall p \in P_v, n \in N_p \tag{9}$$

$$\sum_{a \in A} \sum_{n \in N_p} x_{a,n,c,p} \le 1 \qquad \qquad \forall c \in C_p, p \in P_v \tag{10}$$

$$\sum_{a \in A} x_{a,n,c,p} - \sum_{a \in A} \sum_{\substack{n' \in N_p:\\ n' < n}} x_{a,n',c-1,p} \le 0 \qquad \begin{array}{c} \forall p \in P_v, n \in N_p, \\ c \in C_p \setminus \{0\} \end{array}$$
(11)

$$\begin{aligned} x_{a,n,c,p} \in \{0,1\} & \forall a \in A, n \in N, \\ p \in P_v, c \in C_n \end{aligned} \tag{13}$$

where N_p and C_p depend on the specific path p. Basically, the variables for the single–path case, $x_{a,n,c}$, are replicated for each path p, i.e., $x_{a,n,c,p}$. Each path p must satisfy the same constraints we have in the single–path case and, in addition, Constraints (12) force nodes that are shared by multiple paths to be assigned to the same ad. The objective function maximizes the (expected) social welfare. We notice that differently from the single–path case, even when $\lambda = 1$, our problem can no longer be formulated as a 2AP (it is a variation of the 2AP with additional constraints whose continuous relaxation admits non–integer solutions). In this case, we use the classical branch–and–bound algorithm whose complexity is $O(|A|^{|N|})$.

Allocation function algorithm in restricted domain. As in the case of single-path, we can identify a restricted domain where f_{EM} is computationally easy. For the singlepath case we have shown that, when the nodes of the path have different maximal ads, the problem becomes easy. In the multi-path environment we can state something stronger: when, for each path p, all the nodes belonging to N_p have different maximal ads, f_{EM} is computationally easy. Thus, we allow an ad to be maximal in multiple nodes, as long as these nodes belong to different paths.

An optimal algorithm for this restricted domain is given by Algorithm 2, which extends Algorithm 1 to the multi– path case. To this end, we need to define two additional functions: $s : N \to \mathcal{P}(N)$, which returns, for any node $n \in N$, s(n), the set of children nodes of n in the multi–path tree; and $l : N \to \mathbb{N}$, which returns, for any node $n \in N$, l(n), the number of nodes on the path from the root of the tree, n_1 , to node n (including the root n_1 and n).

Algorithm 2 is based on a recursive procedure and proceeds as follows. The base case is reached when the parameter of the algorithm is a leaf node. Then, the algorithm builds the optimal advertising plan from the subpaths generated starting from the leaf nodes and backtracking until the root node n_1 is reached. Each call to the algorithm $f_{MP}(n)$ requires the allocation of two vectors Φ_n and Π_n with size l(n). $\Phi_n[i]$ and $\Pi_n[i]$ are the optimal allocation and its value respectively, in the subtree with root n when the first displayed ad in the subtree will be the i + 1-th in the tree allocation.

Algorithm 2 starts its execution by being called with $f_{MP}(n_1)$, where n_1 is the root node of the multi–path tree. Steps (2–3) deal with the base case. If a leaf node n has been reached, $\forall i \prod_n [i]$ is filled with the value provided by the maximal ad a_n^{\max} in node n when it will be the i + 1-th displayed ad on its path, i.e. $\prod_n [i] = \alpha_n \cdot \Lambda_i \cdot q_{a_n^{\max},n} \cdot \hat{r}_{a_n^{\max}}$. Then, the algorithm stores in $\Phi_n[i], \forall i$, the fact that a_n^{\max} has been allocated in n. Indeed, in any optimal allocation an ad

Algorithm 2 $f_{MP}(n)$

1: if $s(n) = \emptyset$ then 2: for all $i \in \{0, \ldots, l(n) - 1\}$ do 3: $\Pi_n[i] = \alpha_n \cdot \Lambda_i \cdot q_{a_{\max,n}} \cdot \hat{r}_{a_{\max,n}} \text{ and } \Phi_n[i] = \{(a_n^{\max}, n)\}$ 4: else 5: $\Pi_n[\cdot] = 0$ and $\Phi_n[\cdot] = \emptyset$ 6: for all $n' \in s(n)$ do 7: $\Pi_{n'}, \Phi_{n'} = f_{MP}(n')$ 8: for all $i \in \{0, \ldots, l(n) - 1\}$ do if $\sum_{n' \in S(n)} \prod_{n'} [i] \geq \alpha_n \cdot \Lambda_i \cdot q_{a_n^{\max}, n} \cdot \hat{r}_{a_n^{\max}} + \sum_{n' \in N} \prod_{n'} [i+1]$ then 9: 10: $\Pi_n[i] = \sum_{n' \in s(n)} \Pi_{n'}[i] \text{ and } \Phi_n[i] = \bigcup_{n' \in s(n)} \Phi_{n'}[i]$ 11:
$$\begin{split} \Pi_n[i] &= \alpha_n \cdot \Lambda_i \cdot q_{a_n^{\max},n} \cdot \hat{r}_{a_n^{\max}} + \sum_{n' \in N} \Pi_{n'}[i+1] \\ \Phi_n[i] &= \cup_{n' \in s(n)} \phi_{n'}[i+1] \cup \{(a_n^{\max},n)\} \end{split}$$
12: 13: 14: return Π_n, Φ_n

is allocated in the last node of each path. Steps (5–13) deal with the recursion step. The algorithm, at Step 7, recursively call $f_{MP}(n')$ for all the children nodes n' of n. Finally, the algorithm decides whether it is optimal to leave the node non–filled, Step 10, or to allocate a_n^{\max} in n, Steps (12–13). These last operations are similar to the one of Algorithm 1, except that, for node n, the value provided by the ad allocated has to be weighted by the probability the node is reached during the paths (α_n) . At the end of the execution of Algorithm 2, $\Phi_{n_1}[1]$ stores the optimal advertising plan. The complexity of the algorithm is $O(|P_v| \cdot |C| \cdot |N|)$.

Approximate Mechanism

We now consider an approximate mechanism for the multipath setting, and show that it is possible to provide a maximal-in-range approximation algorithm f_{AM} with approximation ratio that is constant w.r.t. |N| and |A|, but decreases with $|P_v|$. Let $SW_p(\theta) = \sum_{n \in N_p} \alpha_n \cdot \Lambda_{c(\theta,n)} \cdot q_{\theta(n),n} \cdot \hat{r}_{\theta(n)}$ denote the social welfare for a single path in the tree, and define $\theta^* = \arg \max_{\theta \in \Theta} SW(\theta)$ and $\theta_p^* = \arg \max_{\theta \in \Theta} SW_p(\theta)$. Given this, the following holds:

Proposition 5. The value $\max_{p \in P_v} \{SW_p(\theta_p^*)\}$ is never worse than $\frac{1}{|P_v|}$ of the optimal allocation for the entire tree.

Proof. Given the definition before we know that $SW_p(\theta_p^*) \ge SW_p(\theta^*), \forall p \in P_v$, and that $\sum_{p \in P_v} SW_p(\theta^*) \ge SW(\theta^*) = OPT$. Thus, since $\sum_{p \in P_v} SW_p(\theta_p^*) \ge OPT$, we can state that $\max_{p \in P_v} \{SW_p(\theta_p^*)\} \cdot |P_v| \ge OPT$ and therefore $\frac{1}{|P_v|} \le \frac{\max_{p \in P_v} \{SW_p(\theta_p^*)\}}{OPT}$. This completes the proof. □

By using this proposition, we can provide a simple approximation algorithm that computes the best allocation $\theta_p^*, \forall p \in P_v$ and selects the allocation of the path with the maximum $SW_p^*(\theta_p^*)$, obtaining a bound of $\frac{1}{|P_v|}$. However, this algorithm requires exponential time, which is the same as finding the optimal allocation of the single–path problem. By approximating this latter problem as described in Section 3.2, we obtain a polynomial–time approximation algo-

rithm with bound $\frac{1-\prod_{i=1}^{\overline{m}-1}\lambda_i}{|P_v|}$. It is easy to see that the algorithm is maximal in range as in the single–path case, and therefore it is possible to design a DSIC, WBB, IR, VCG–based mechanism with Clarke pivoting.

Experimental Evaluation

In our experiments we compare the run time and the quality of the solutions obtained using the above algorithms.

Instance generation. We represent the experimental environment by a 10×10 grid map in which each cell corresponds to a vertex of graph G. We associate each advertiser a with a cell, s_a , in which we place the shop of a. The reward r_a is uniformly drawn from [0, 100]. To generate paths, we randomly select a starting vertex v_s and, from v_s , we build the paths moving randomly to the adjacent (horizontally and vertically) cells until the desired length of the path is reached. The quality $q_{a,n}$ is uniformly drawn from [0,1] if $n = s_a$, and it is $\max\{0, q_{a,s_a} - d_a \cdot dist(s_a, v)\}$ if $n = v \neq s_a$, where d_a is a coefficient uniformly drawn from [0,1] and $dist(s_a, v)$ is the Manhattan distance between s_a and v (normalized w.r.t. the maximum Manhattan distance among two cells in the grid map). The basic idea is that the quality linearly decreases as the distance between the current node and s_a increases, and d_a gives the decreasing speed. We assume a constant continuation probability $\lambda_i = \lambda \ \forall i \in \{1, \dots, |N|\}$. We generate 50 instances for each of the following configurations: $\lambda = 0.5$ and $N \in \{10, 20, 30, 40, 50\}$, and $\lambda = 0.8$ and $N \in \{10, 20, 30\}$. In all instances |A| = 30. For our mathematical programming formulations we use AMPL as modeling language and CPLEX 11.0.1 to solve them. The experiments were conducted on an Unix computer with 2.33GHz CPU, 16Gb RAM, and kernel 2.6.32-45.

Single–path results. We ran f_E (specifically, the OptimalSinglePath implementation) and f_A with $\overline{m} \in$ $\{1, 2, 3\}$. The results are depicted in Fig. 2. The average run time (left) and the average approximation ratio (AAR) obtained with different \overline{m} (right) are plotted as |N| varies. The two top plots are with $\lambda = 0.5$, while the two bottom plots are with $\lambda = 0.8$. We observe that the run time of f_E strictly depends on λ : the larger λ , the longer the run time. This is because, in the optimal allocation, the number of allocated ads increases as λ increases (7 with $\lambda = 0.5$ and 16 with $\lambda = 0.8$), requiring a larger number of possible allocations to be considered. With $\lambda = 0.5$, f_E can be used in practice to solve instances with a large number of nodes (up to 50) within 10^3 s, while, with $\lambda = 0.8$, f_E cannot be used for |N| > 30 (we found instances that were not solved even after 10 hours). Instead, the run time of f_A is constant in λ , and, differently from the worst–case complexity, run time is sub linear in |N|. On the other hand, the AAR, as theoretically expected, decreases as λ increases. However, f_A largely satisfies the theoretical bound, e.g., with $\lambda = 0.5$ and $\overline{m} = 2$, the theoretical bound is 0.5, while we experimentally observed an AAR of 0.83.

Multi–path results. We ran f_{EM} and f_{AM} with $\overline{m} \in \{1, 2, 3\}$. The results are depicted in Fig. 3. By m^* we denote a variation of f_{AM} in which we adopt f_E to find the

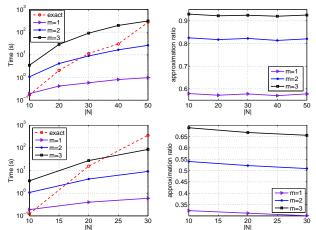


Figure 2: Average run time (left) and approximation ratio (right) as |N| varies. $\lambda = 0.5$ (top) and $\lambda = 0.8$ (bottom).

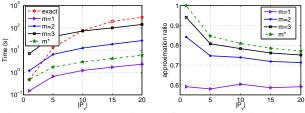


Figure 3: Average run time (left) and approximation ratio (right) as $|P_v|$ varies with $\lambda = 0.5$ in the multi–path case.

optimal solution θ_p^* on the single path p (used because, as discussed above, the run time of f_E is tractable for 20 nodes or less). The figures show, for $\lambda = 0.5$, the average run time (left) and the AAR obtained with different values of \overline{m} (right) as $|P_v|$ varies, while the length of each path is uniformly drawn from $\{1, \ldots, 20\}$. With $|P_v| = 15$ and 20, we interrupted the execution of f_{EM} in 2 instances due to the set time limit (1200 s); with $\lambda = 0.8$, the number of interrupted executions is 11 when $|P_v| = 20$. Thus, f_{EM} can be used in practice with instances with no more than 20 paths and a small λ . We experimentally observed that AARs are much better than the theoretical bounds. In particular, the theoretical bound decreases as $\frac{1}{|P_v|}$, instead, experimentally, the ratios seem to converge to values ≥ 0.6 as $|P_v|$ increases. Also, m^* provides the best performance in terms of tradeoff between run time and AAR.

Conclusions and Future Works

In this paper, we introduced, for the first time, an economic model for mobile geo–location advertising. We designed a user mobility model whereby the user moves along one of several paths and we designed some incentive compatible mechanisms: exact with exponential time, exact with polynomial time for a significant restricted set of instances, and approximate with theoretical bounds and polynomial–time. Finally, we experimentally evaluated our algorithms in terms of the trade–off between sub–optimality of the allocation and compute time showing that in the single–path case the optimal solution can be found for large instances and that the average–case approximations we found are significantly better than the worst–case theoretical bound. With multi– path cases, finding the optimal allocation quickly becomes intractable, and approximation algorithms are necessary.

In future work, we aim to prove the \mathcal{NP} -hardness of our allocation problem and to design more efficient (even non-monotone) approximation algorithms.

References

- [Abrams and Vee 2007] Abrams, Z., and Vee, E. 2007. Personalized ad delivery when ads fatigue: an approximation algorithm. In *WINE*, 535–540.
- [Aggarwal et al. 2008] Aggarwal, G.; Feldman, J.; Muthukrishnan, S.; and Pál, M. 2008. Sponsored search auctions with markovian users. In *WINE*, 621–628.
- [Arkin and Hassin 1998] Arkin, E., and Hassin, R. 1998. On local search for weighted packing problems. *Mathematics of Operations Research* 23:640–649.
- [Balas and Saltzman 1991] Balas, E., and Saltzman, M. J. 1991. An algorithm for the three–index assignment problem. *Operations Research* 39:150–161.
- [Berg Insight 2013] Berg Insight. 2013. Mobile advertising and marketing 6th edition. Technical report.
- [Burkard, Dell'Amico, and Martello 2012] Burkard, R.; Dell'Amico, M.; and Martello, S. 2012. Assignment problems. SIAM.
- [Gatti et al. 2014] Gatti, N.; Rocco, M.; Ceppi, S.; and Gerding, E. H. 2014. Mechanism design for mobile geo–location advertising. In *AAAI*.
- [Gatti, Lazaric, and Trovò 2012] Gatti, N.; Lazaric, A.; and Trovò, F. 2012. A truthful learning mechanism for contextual multi–slot sponsored search auctions with externalities. In *ACM EC*, 605–622.
- [Kempe and Mahdian 2008] Kempe, D., and Mahdian, M. 2008. A cascade model for externalities in sponsored search. In *WINE*, 585–596.
- [Muthukrishnan 2010] Muthukrishnan, S. 2010. Ad exchanges: Research issues. In *WINE*, 1–12. Springer.
- [Narahari et al. 2009] Narahari, Y.; Garg, D.; Narayanam, R.; and Prakash, H. 2009. *Game Theoretic Problems in Network Economics and Mechanism Design Solutions*. Springer.
- [Nisan and Ronen 2007] Nisan, N., and Ronen, A. 2007. Computationally feasible vcg mechanisms. volume 29, 19– 47.
- [Spieksma 2000] Spieksma, F. C. R. 2000. *Multi index assignment problems: complexity, approximation, applica-tions.* 1–12.
- [Vallina-Rodriguez et al. 2012] Vallina-Rodriguez, N.; Shah, J.; Finamore, A.; Grunenberger, Y.; Papagiannaki, K.; Haddadi, H.; and Crowcroft, J. 2012. Breaking for commercials: characterizing mobile advertising. In *ACM IMC*, 343–356.