The Smith Cloud and its dark matter halo: Survival of a Galactic disc passage

Matthew Nichols 1* , Nestor Mirabal 2,3 †, Oscar Agertz 4 , Felix J. Lockman 5 ,

Joss Bland-Hawthorn⁶

- ¹ Laboratoire d'Astrophysique, École Polytechnique Fédérale de Lausanne (EPFL), Observatoire de Sauverny, 1290 Versoix, Switzerland
- 2 Ramón y Cajal Fellow
- ³ Dpto. de Física Atómica, Molecular y Nuclear, Universidad Complutense de Madrid, Spain
- ⁴ Department of Physics, University of Surrey, Guildford GU2 7XH, United Kingdom
- ⁵ National Radio Astronomy Observatory, P.O. Box 2, Green Bank, WV 24944, United States
- ⁶ Sydney Institute for Astronomy, School of Physics, The University of Sydney, NSW 2006, Australia

ABSTRACT

The current velocity of the Smith Cloud indicates that it has undergone at least one passage of the Galactic disc. Using hydrodynamic simulations we examine the present day structure of the Smith Cloud. We find that a dark matter supported cloud is able to reproduce the observed present day neutral hydrogen mass, column density distribution and morphology. In this case the dark matter halo becomes elongated, owing to the tidal interaction with the Galactic disc. Clouds in models neglecting dark matter confinement are destroyed upon disc passage, unless the initial cloud mass is well in excess of what is observed today. We then determine integrated flux upper limits to the gamma-ray emission around such a hypothesised dark matter core in the Smith Cloud. No statistically significant core or extended gamma-ray emission are detected down to a 95% confidence level upper limit of 1.4×10^{-10} ph cm⁻² s⁻¹ in the 1–300 GeV energy range. For the derived distance of 12.4 kpc, the Fermi upper limits set the first tentative constraints on the dark matter cross sections annihilating into $\tau^+\tau^-$ and $b\bar{b}$ for a high-velocity cloud.

Key words: (cosmology:) dark matter – gamma-rays: general – ISM: clouds – ISM: individual objects: Smith cloud – Galaxy: halo

I INTRODUCTION

The mapping of dark matter substructure around the Galaxy is crucial to understanding how our own Milky Way was assembled over cosmic time. Numerical simulations of the concordant cosmology, dark-energy and cold dark-matter (Λ CDM), predict a multitude of dark-matter subhaloes going down in mass to approximately $10^{-4}~M_{\odot}$ (e.g., Klypin et al. 1999; Moore et al. 1999; Diemand, Kuhlen & Madau 2007; Springel et al. 2008). On the detectable scale of dwarf galaxies, this discrepancy approaches an order of magnitude between the observed dwarf galaxies and the number of predicted subhaloes (Mateo 1998; Weinberg et al. 2013). Recent discoveries of ultra-faint dwarf galaxies go someway towards filling this gap (e.g., Willman et al. 2005; Belokurov et al. 2007). Unfortunately, due to the

minuscule stellar populations, finding ultra faint dwarfs continues to be challenging and the exact number of them are unknown. The low stellar content of them however, makes them potentially excellent objects to search for dark matter annihilation signals (Charbonnier et al. 2011). So far, no significant detections have been made, although upper limits have been placed on the properties of dark matter (e.g., Abdo et al. 2010; Natarajan et al. 2013; The Fermi-LAT Collaboration et al. 2013).

In addition to dwarf galaxies, the Galactic halo contains a large number of intriguing HI substructures in the form of high velocity clouds (HVCs) (Wakker & van Woerden 1997). The suggestion of dark matter surrounding a population of these HVCs has been around for over a decade (e.g., Blitz et al. 1999; Quilis & Moore 2001). Subsequent investigation has determined that any such population is likely to be small in comparison to dark matter free HVCs, both around our own Galaxy (Saul et al. 2012) and also around other galaxies (Chynoweth, Langston & Holley-Bockelmann 2011). Near

^{*} E-mail:matthew.nichols@epfl.ch

[†] E-mail:mirabal@gae.ucm.es

the disc some of the HVCs are likely to arise through a galactic fountain, where numerous supernova launch gas from the disc of the Galaxy (Bregman 1980), however, this process is likely to produce small, intermediate velocity clouds over HVCs (Ford, Lockman, & McClure-Griffiths 2010). Many HVCs that lie within 50 kpc of the Milky Way likely had their origin in the Magellanic Stream and thus arose from the LMC and SMC (Putman 2004). Extragalactic HVCs are seen at a wide range of projected distances, often exceeding 150 kpc from the nearest galaxy, are likely to be clumps of pristine gas infalling for the first time and possess a phase-space distribution that is incompatible with the expected dark matter substructure (Chynoweth, Langston & Holley-Bockelmann 2011). Even at low projected distances (<50 kpc) many of the extragalactic HVCs are not associated with regions of star formation suggesting that they too are infalling for the first time (Thilker et al. 2004; Westmeier, Brüns, & Kerp 2008). Despite the abundance of other sources for HVCs, explaining why all dark matter subhaloes that failed to form stars lack any gas is difficult and a small fraction of HVCs may be such objects.

In order to investigate the dark matter content in HI clouds, we recently searched for gamma-ray emission from dark matter annihilation at the location of several compact HI clouds in the GALFA-HI Compact Cloud Catalogue (Mirabal 2013). However, due to poorly constrained dark matter profiles and unknown distances to these objects severely limited our analysis. To advance more thoroughly, we need to examine systems with better distance determinations and are likely to be candidates for dark matter embedded HVCs. The best candidate for such a search is the Smith Cloud, a massive HI system near the Galactic disc (Smith 1963). The Smith Cloud is located close by at 12.4 ± 1.3 kpc (Lockman et al. 2008), and of particular appeal is that a dark-matter subhalo seems to be required for the survival of the gas cloud after a passage through the Galactic disc (Nichols & Bland-Hawthorn 2009).

Given its relative proximity, apparent orbit and large mass it appears to qualify as the ideal astrophysical site to test the dark matter confinement of HI clouds. Here we search for potential gamma-ray emission from the dark matter annihilation of weakly interacting particles (WIMPs) around the Smith cloud. In Section 2 we present arguments in favour of a dark-matter subhalo surrounding the Smith cloud. Next, we present the *Fermi*-LAT analysis and derive *Fermi* upper limits to the gamma-ray flux. In Section 5, we turn the results into limits on annihilation cross sections. Finally, we summarise our results and present our conclusions.

2 THE SMITH CLOUD AND A DARK MATTER HALO

Most HVCs do not require dark matter to explain their survivability and formation, being able to form through galactic fountains, tidal stripping of gas or condensation of primordial gas. We argue that none of these processes are likely to have created the Smith Cloud, and that a gas cloud encapsulated by dark matter provides the best model.

The Smith Cloud is an extraordinary gas structure with a cometary tail being accreted onto the Galaxy (Lockman et al. 2008; Nichols & Bland-Hawthorn 2009). Unusually for a HVC, the distance to the Smith Cloud is relatively well know (to within 20%). Based on stellar bracketing (Wakker et al. 2008), interaction of stripped material with disc gas (Lockman et al. 2008) and the flux of ${\rm H}\alpha$ reflected from the Galactic disc (Bland-Hawthorn et al. 1998; Putman et al. 2003), the distance to the Smith Cloud is known to be 12.4 ± 1.3 kpc (Lockman et al. 2008).

Here we use HI 21 cm data from a preliminary reduction of a new survey of the Smith Cloud with the 100 meter Green Bank Telescope (GBT) of the National Radio Astronomy Observatory ¹. The new survey covers more than twice the area of the Lockman et al. (2008) survey and uses a different spectrometer that provides four times the velocity resolution (0.32 km s^{-1}) over a 1.6 times greater LSR velocity range, -400 to +400 km s⁻¹ LSR. The preliminary reduction of the new survey data has a median noise level of 65 mK, a factor 1.5 times more sensitive than the previous survey, and the observing and reduction techniques produce maps at the full 9.1 arcmin resolution of the GBT. The new survey is also corrected for residual stray radiation (Boothroyd et al. 2011) improving the dynamic range at low velocities. The new data show that the Smith Cloud is considerably more extended than previously thought, with a diffuse tail to at least l, b = 50, -25 and components that appear to have been detached from the main structure (e.g. at 38, -18 and 40, -22). The observations are nearing completion and the full data set will be published separately.

The existence of a velocity gradient across the cloud allows a determination of the true 3D velocity (and consequent orbit) if the Smith Cloud is travelling along the plane of the sky. The orbit is calculated using the potential from Wolfire (1995) as detailed in Lockman et al. (2008). Using the orbital determination of Lockman et al. (2008) the cloud will have passed through the disc approximately 70 Myr ago at a radius of 13 kpc. Such an orbit assumes that the velocity gradient is towards the lower end, that drag is minimal along the Smith Clouds orbit, and the current distance estimate is correct. We have examined the effects of changing the velocity gradient, distance, and introducing drag with coefficients of drag up to $C_D = 5$. Even with the most generous assumptions of drag, distance and velocity gradient, the total velocity of the Smith Cloud is restricted by observations to $\sim 300 \text{ km s}^{-1}$ and so cannot have fallen in from infinity. Furthermore, in all but the most extreme cases, the Smith Clouds orbit will pass through the disc at a radius of approximately 13 kpc, and hence the cloud must have passed through the disc or been created in the past ~ 70 Myr.

2.1 Galactic fountains

Compared to most of the HI clouds that surround the Milky Way, the Smith Cloud is exceptionally massive, with a gas mass exceeding $2 \times 10^6~M_{\odot}$. Correspondingly, the energy contained in the Smith Cloud is also extremely large compared to the gas at any potential launching point inside the Galactic disc ($\sim 1.0 \times 10^{54}$ erg). This tremendous energy requirement would require of order 1000 supernova in order to

¹ The National Radio Astronomy Observatory is a facility of the National Science Foundation operated by Associated Universities, Inc.

produce sufficient energy to dislodge the Smith Cloud inside a galactic fountain. Such a process would also have to take place at a radius $\sim \! 13$ kpc (the distance where the Smith Cloud's orbit intersects the disc $\sim \! 70$ Myr ago) in order to be produced (such a simple calculation is in line with a linear scaling of galactic fountain hydrodynamic simulations by de Gouveia Dal Pino et al. 2009). The requirements of a massive cluster at a large radius hence makes it extremely unlikely that the Smith Cloud was formed through any galactic fountain.

That the Smith Cloud would be exceptionally rare if it was a product of the galactic fountain is further supported by the the fact that the largest observed HI cloud elevated by a supershell is only $3\times 10^4~M_{\odot}$ and, like most gas clouds associated with the galactic fountain, has a low peculiar velocity relative to the disc (Pidopryhora, Lockman, & Shields 2007).

If it did not arise directly from the disc, it is still possible to have avoided a disc passage if it had undergone a tidal interaction in the recent past. However, there is no obvious candidate to have provided such a massive cloud and given the paucity of dwarf galaxies that contain gas (Grcevich & Putman 2009), the detection of a suitable host that until recently held gas would raise further questions.

2.2 Passage through the disc

Without arising from the disc and a tidal event being unlikely, the original origin of the Smith Cloud is likely to be from extragalactic infalling gas. Such HVCs are potentially able to survive to near the disc without any dark matter through ablative shielding (Putman, Peek, & Joung 2012; Plöckinger & Hensler 2012). In particular, Plöckinger & Hensler (2012) suggest that dark matter will suppress the characteristic substructure present within HVCs as they approach the disc. However, little work has been done on the passage of HVCs through the disc, potentially the biggest impediment to the survival of the Smith Cloud.

We note that the current cloud total velocity relative to the expected Milky Way virial velocity $|V_{\rm tot}/V_{\rm vir}| \sim 2$, compatible with phase space data of substructure at $r \sim 10$ kpc in simulated high resolution dark matter haloes of Milky Way mass (Boylan-Kolchin, Bullock, & Kaplinghat 2012).

At 13 kpc, the surface density of the disc is approximately $3\times 10^{20}~{\rm cm}^{-2}$ (Kalberla & Dedes 2008) and is increased by a factor of three due to the oblique angle at which the Smith Cloud passes through the disc. At such high column densities gas clouds passing through the disc are likely to be heavily disrupted. Simple toy models presented in Nichols & Bland-Hawthorn (2009) suggest that this disc passage and ram pressure stripping throughout the orbit will require a dark matter halo to survive to the present day.

We supplement the toy model argument presented previously, which suggested a dark matter halo of $M_{\rm tid} \sim 2 \times 10^8 - 1 \times 10^9 \ M_{\odot}$, with numerical simulations of a cloud passing through a disc with and without a supporting dark matter halo.

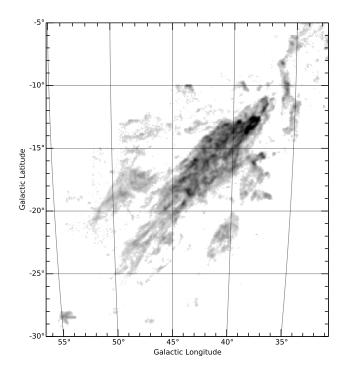


Figure 1. GBT HI image of the Smith Cloud integrating over all $V_{\rm GSR} > 220~{\rm km~s^{-1}}$. The grey scale is proportional to the square root of the HI column density to reveal the extended cometary morphology.

2.3 Numerical simulations

In an attempt to replicate the observed mass, morphology and HI distribution of the Smith Cloud today, shown in Fig. 1, we use the Adaptive Mesh Refinement (AMR) code RAMSES (Teyssier 2002).

Using RAMSES we simulate the disc passage of both a dark matter enclosed HI cloud and a dark matter free cloud, along the Smith Cloud's expected orbital path from peak height above the disc 204 Myr ago and compare that to new HI observations. We include a realistic progenitor to the Smith Cloud and a realistic model of the Milky Way which includes live stellar and gaseous discs and dark matter halo. We evolve the coupled N-body and hydrodynamical system while accounting for metal dependent radiative cooling and UV background heating as per Agertz et al. (2013) at a maximum resolution of $\Delta x \sim 18$ pc.

The Smith Cloud progenitor is modelled over a range of densities, n=0.1–0.5 cm⁻³ in 0.1 cm⁻³ steps, with a constant size, r=0.5 kpc, in order to explore the potential parameter space of the Smith Cloud. Such a range $(M_{\rm HI,initial}=1.3-7.8\times 10^6\,M_{\odot})$ includes clouds approximately half the mass of the Smith Cloud and to clouds approximately three times bigger than the Smith Cloud today, but in line with massive clouds in nearby systems (e.g., Chynoweth et al. 2008) as well as allowing a large degree of mass loss to the present day. In order to model the survival with and without a dark matter halo, we consider both a pressure supported cloud and one which is embedded within a Navarro-Frenk-White (NFW) dark matter halo of virial mass $M_{\rm NFW}=3\times 10^8\,M_{\odot}$ and concentration c=30.

The model galaxy is considered to consist of a galactic disc of total mass $M_{\rm disc}=4.3\times10^{10}~M_{\odot}$, where the gaseous

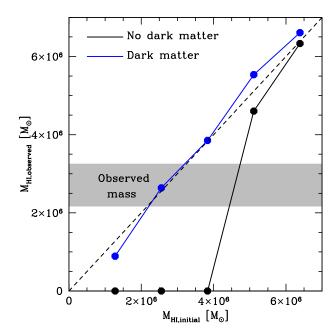


Figure 2. Initial HI mass versus the mass that would be observed today. Dark matter free models are shown as black points (lower line) and dark matter models in blue (upper line). The dashed line shows a 1:1 correspondence, points below this represent clouds which have lost mass, and points above will have accreted mass over the simulation. The observed mass of the Smith Cloud is shown as a grey bar as calculated from the HI distribution of the Smith Cloud.

disc accounts for $8.6 \times 10^9 \, M_\odot$ of the baryons. The disc has a scale radius of $r_{\rm disc}=3.4$ kpc and an exponential scale height $h=0.1r_{\rm disc}$. These discs are embedded inside a hot gaseous halo with density $n=10^{-3}~{\rm cm}^{-3}$, a reasonable density out to $r\sim 10-30$ kpc (Gatto et al. 2013), along with a $M_{\rm vir}=10^{12}\,M_\odot$ NFW dark matter halo with concentration c=10. Note that the adopted gaseous halo density, out to the initial simulation cloud altitude ($z\sim 20~{\rm kpc}$) 204 Myr ago, is a conservative choice, as the observed circumdisc medium likely is denser; Gaensler, Madsen, Chatterjee, & Mao (2008) found that a warm gaseous disc of the form $n(z)=n_0\exp(-z/H)$, where $n_0=0.014~{\rm cm}^{-3}$ and $H=1.8~{\rm kpc}$, is consistent with the Milky Way.

In Fig. 2 we display the initial and the HI mass that would be observed today of the simulated clouds. Dark matter free clouds with densities below $n=0.4~{\rm cm}^{-3}$, initial masses below $5\times 10^6~M_{\odot}$, are entirely destroyed by their passage through the hot halo and Galactic disc. Clouds with densities above this, survive the passage, with nearly all of their mass intact. In contrast to the baryon-only clouds, the dark matter supported clouds at all masses manage to pass through the disc of the Galaxy with minimal mass loss, or at higher ends, a small gain due to gas accreted from the disc.

The morphological features of the HI are also examined. In Fig. 3 we show the observed HI density today (rescaled to maximum density in each case), for both dark matter free clouds (top row) and dark matter encapsulated clouds

(bottom row). We display only the middle three densities as these adequately show the evolution of the cloud with mass.

At the lowest density considered, $n=0.1~{\rm cm}^{-3}$ (not shown), the dark matter free cloud is destroyed, while in the dark matter case, the HI is completely separated from the dark matter halo and lacks the dense features reminiscent of the Smith Cloud. Such a stripped cloud will then likely be destroyed at the next disc passage as a dark matter free cloud.

At $n=0.2~{\rm cm}^{-3}$, the dark matter free cloud is again destroyed, with no observable remnant surviving. In contrast, the dark matter supported cloud survives, with a dense core and recently shed cloudlets, producing an extended fragmented structure reminiscent of the observed cloud.

At $n=0.3~{\rm cm}^{-3}$, the dark matter free cloud retains little mass, but has an observable structure. However, this cloud retains only a smooth, low column density structure. The dark matter encapsulated cloud meanwhile retains the dense clumps but, in addition to being more massive than the observed cloud, suffers little fragmentation, with long tendrils that would be readily observable.

At $n=0.4~{\rm cm}^{-3}$, the dark matter free cloud is massive enough to survive its passage through the disc of the Galaxy, and begins to fragment. While portions of it follow the orbital path, a large portion of it has been stripped, and suffering from drag extends the cloud to higher Galactic Longitudes at approximately constant latitude. Such a structure is not seen in the Smith Cloud today, and once again contains too much mass. The dark matter cloud again displays the tendrils with little fragmentation compared to the central clump, but again contains too much mass to be equivalent today.

At $n=0.5~{\rm cm}^{-3}$ (not shown), the clouds are almost identical. Both display the tendrils associated with high mass clouds, as well as a dense core. In addition to the morphological differences, both clouds contain too much mass to be representative of the Smith Cloud today.

Due to the added gravitational attraction of the baryonic disc the dark matter core of the HVC becomes significantly elongated. We show this distortion in Fig. 4, comparing the initial conditions with the final result for a darkmatter encapsulated cloud with a density of $n=0.2~{\rm cm}^{-3}$. The dark-matter subhalo finishes with a flattening of $\sim 1/2$ due to tidal forces of the disc. Such a transformation from a spherical halo to a roughly prolate spheroid differs from the expected result from dark matter only simulations, where tidal forces tend to make a subhalo more spherical (Moore, Kazantzidis, Diemand, & Stadel 2004).

The column density weighted probability density function is shown in Fig. 5 for both the best fit, dark matter embedded model (left panel; $n=0.2~{\rm cm}^{-3},~M_{\rm HI,obs}=2.6\times10^6~M_{\odot})$, and the high density model (right panel; $n=0.5~{\rm cm}^{-3},~M_{\rm HI,obs}=6.4\times10^6~M_{\odot})$ both with and without dark matter. The low density, dark matter embedded model follows the observed distribution remarkably well, replicating the general shape and drop off at column densities exceeding $1\times10^{20}~{\rm cm}^{-2}$, with only occasional clumps above this limit. Compared to this, both high density models don't begin to drop off until $\sim 3\times10^{20}~{\rm cm}^{-2}$, and retain clumps of gas above this limit. Such clumps approach or exceed the lower limit of star formation free regions in dwarf galaxies (Ekta, Chengalur, & Pustilnik 2008) suggest-

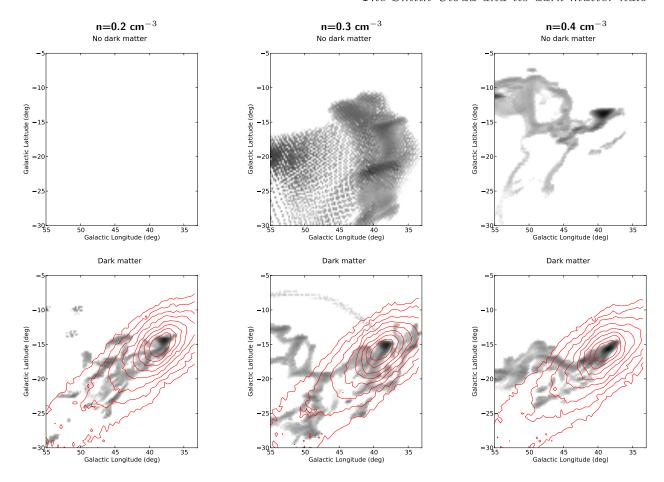


Figure 3. Simulated HI intensity for a HVC that has passed through the Galactic disc, without dark matter (top row) or encapsulated by a dark matter halo (bottom row). The columns correspond to the initial density of the HI cloud, from left to right, $n=0.2~{\rm cm}^{-3}$, $n=0.3~{\rm cm}^{-3}$, and $n=0.4~{\rm cm}^{-3}$. Each plot is scaled to the simulation maximum HI column density. In the dark matter present cases, the contours, shown in (red) solid lines, represent the average line of sight dark matter density between $10^8~M_{\odot}~{\rm kpc}^{-3}$ and $10^6~M_{\odot}~{\rm kpc}^{-3}$ in $0.25~{\rm dex}$ steps.

ing that such a cloud would begin forming stars regardless of the dark matter content.

Shown in Fig. 6, the best fit model also displays a velocity gradient reminiscent of the observed cloud. The velocity gradient is shown in terms of $V_{\rm GSR} = V_{\rm LSR} + 220 \sin(l) \cos(b)$ km s⁻¹, with the simulated cloud having a velocity gradient \sim 7 km s⁻¹ per degree. This is in contrast to the observed Smith Cloud which possess a velocity gradient \sim 4 km s⁻¹ per degree (see Fig. 3 Lockman et al. 2008). However, due to the large degree of variation in both figures, such a discrepancy is not significant.

2.4 Dark matter properties

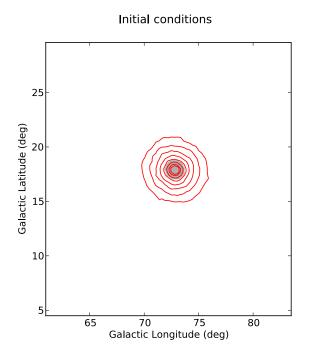
Given the above problems for a dark matter free Smith Cloud, the assumption of an encapsulating dark matter halo remains a viable hypothesis. A simple range on the mass of the dark matter halo can be calculated by examining two boundary conditions. If the halo is not massive enough it will face the same problems as a dark matter free cloud and will quickly smooth out after passing through the disc. If it is too massive, the potential well will have enabled star

formation to take place inside the core of the Smith Cloud, something for which there is no evidence.

Analytic limits are explored in Nichols & Bland-Hawthorn (2009) which, for an NFW profile, gives limits corresponding to a dwarf galaxy sized dark matter halo $M_{\rm vir}=10^9~M_{\odot}$, although this may vary by at least a factor of 3. Such a halo corresponds to $r_s\sim 1$ –1.8 kpc and $\rho_s\sim 6\times 10^6$ –2 $\times 10^7~M_{\odot}~{\rm kpc}^{-3}$.

3 FERMI-LAT OBSERVATIONS AND ANALYSIS

To search for gamma-ray emission associated with the Smith cloud, we use *Fermi*-LAT observations carried out between 2008 August 4 to 2013 June 11 (4.85 years of data), corresponding to the interval from 239557417 and 392621346 in Mission Elapsed Time (MET). The analysis is performed using the v9r27p1 *Fermi* Science Tools together with the standard P7SOURCE_V6 instrument response function. In order to minimize contamination by the Earth's limb we exclude events with zenith angles > 100°. We also filter the data using the gtmktime filter expression recommended by the LAT team, namely "(DATA_QUAL==1) &&



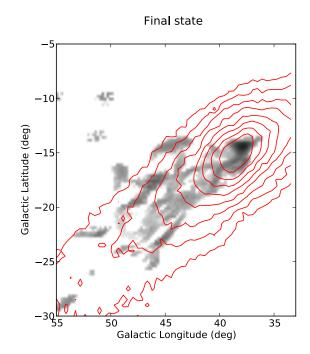
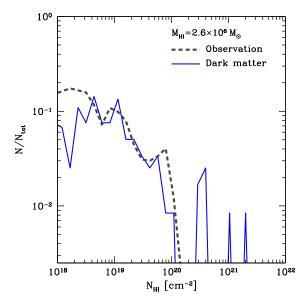


Figure 4. Initial and final state (for the best fit n = 0.2 cm⁻³ model) for the simulated cloud, with dark matter contours as in Fig. 3. The greyscale represents the relative column density across both clouds and is not equivalent between the figures. The initial conditions are the same for all models with only the gas density changed as required. In addition to the gas being disturbed by ram pressure and passage through the disc, the dark matter is also disturbed due to the gravitational forces on the disc.



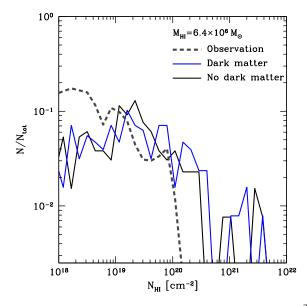
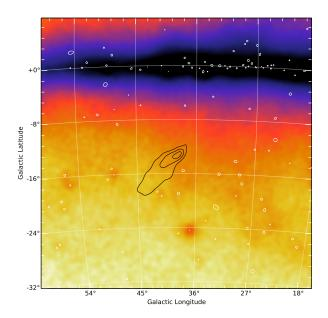


Figure 5. Mass weighted probability function of H column density within the modelled clouds. The left panel shows a $n=0.2~{\rm cm}^{-3}$, $M_{\rm HI}=2.6\times10^6~M_{\odot}$, dark matter embedded cloud in blue. The right panel shows $n=0.5~{\rm cm}^{-3}$, $M_{\rm HI}=6.4\times10^6~M_{\odot}$, dark matter free in black and dark matter embedded clouds in blue. In both panels the observed distribution of the Smith Cloud is shown as a grey dashed line.

(LAT_CONFIG==1) && ABS(ROCK_ANGLE)<52". Fig. 7 shows photon count maps for 100 MeV – 1 GeV and 1 – 300 GeV with contours of integrated HI emission from the Smith Cloud superimposed in green. With the current Fermi data, we do not see any obvious morphological correspondence.

dence between the gamma-ray emission and the observed HI cometary morphology.

An interesting possibility is that there may be additional spatially extended emission if the cloud was removed from the dark matter due to the shock of passing through the disc. In order to constrain such scenario, we sum gamma-ray



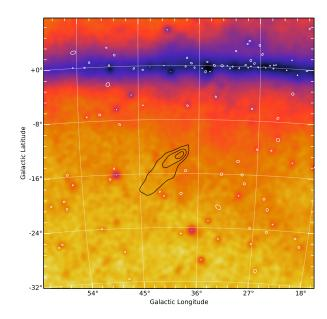


Figure 7. Smoothed Fermi-LAT count maps of a $40^{\circ} \times 40^{\circ}$ region around the simulated Smith Cloud for 100 MeV-1 GeV (left) and 1–300 GeV (right) respectively. HI contours for the Smith Cloud are overlaid in green. As the dark matter halo closely follows the HI distribution, this is also approximately the expected dark matter location. The white symbols pinpoint 95% confidence ellipses of 2FGL point sources (Nolan et al. 2012).

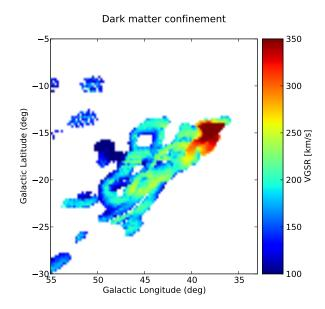


Figure 6. HI $V_{\rm GSR}$ for a $2.6 \times 10^6~M_{\odot}$ HVC that has passed through the Galactic disc, encapsulated by dark matter halo. This model was the best fit of the simulation runs, showing morphological structure reminiscent of the Smith Cloud. The model cloud encapsulated by dark matter has a velocity gradient as observed in the present day Smith Cloud (Lockman et al. 2008), although the model gradient is slightly steeper.

counts over the entire orbit of the Smith cloud. We consider photons within $\pm 1^{\circ}$ along the orbit, roughly corresponding to the 95% containment angle of the *Fermi* LAT for energies above 10 GeV. Point and and extended 2FGL sources listed in Nolan et al. (2012) are masked since they can contaminate the actual cloud contribution. The counts are then compared

with the observed counts in the anti-orbit of the cloud, corresponding to the same Galactic longitude but with opposite sign in Galactic latitude. Compared to its anti-orbit, we find no statistically significant gamma-ray excess in the orbit for energies above 1 GeV. The presence of gamma-ray point sources present along the vicinity of the orbit masks important portions of the trajectory, but at present this seems the only reasonable procedure.

Given the absence of extended gamma-ray emission, events are only extracted within a 10° radius centred on the current position of the hypothesised dark matter subhalo core at $(\ell, b) = (38.5^{\circ}, -13.4^{\circ})$. This final step, in practice, assumes that the subhalo has retained its integrity during the orbit, which the simulations suggest is likely. The data set is analysed using the binned likelihood method, implemented as the gtlike tool in the standard Fermi Science Tools². At the position of the Smith cloud, we create a count map within our region of interest (ROI) with gtbin. We then generate a binned exposure map with gtexpcube2, and a model source/diffuse count map with gtsrcMaps. In order to place an upper limit for the integrated photon flux, we take advantage of the implementation of LATAnalysisScripts³. Upper limits are computed with calcUpper assuming a power law spectrum with photon index $\Gamma = 2$. The 95% confidence upper limit in the 1-300 GeV energy range is $1.4 \times 10^{-10} \text{ ph cm}^{-2} \text{ s}^{-1}$.

² http://fermi.gsfc.nasa.gov/ssc/data/analysis/scitools/binned_likelihood_tutorial.html

http://fermi.gsfc.nasa.gov/ssc/data/analysis/scitools/LATAnalysisScripts.html

4 BOUNDS ON DARK MATTER CROSS SECTIONS

Our next task is to translate the derived *Fermi* upper limits into actual constraints on annihilation cross sections. In order to so, we use the predicted gamma-ray flux from dark matter annihilation (Baltz et al. 2008) that can be written as

$$\Phi_{\gamma}(E_{\gamma}, \Delta\Omega) = \Phi^{\text{pp}}(E_{\gamma}) \times J(\Delta\Omega), \qquad (1)$$

where $\Phi^{\rm pp}(E_{\gamma})$ is the "particle physics factor" that measures the number of gamma-ray photons per dark matter annihilation. The quantity J is the "astrophysical factor" which depends on the integral of the dark matter distribution $\rho_{\rm DM}$ over the line of sight l. According to this model,

$$J = \int_{\Delta\Omega} \int \rho_{\rm DM}^2(l,\Omega) \, \underline{l} \Omega. \tag{2}$$

Here, the solid angle $\Delta\Omega$ as a function of the integration angle $\alpha_{\rm int}$ is defined as

$$\Delta\Omega = 2\pi \cdot (1 - \cos(\alpha_{\rm int})). \tag{3}$$

As emphasized previously, since we do not know actually know where in the orbit of Smith the dark-matter subhalo is located, we are making the simplified assumption – supported by simulations – that it is still mostly intact at the head of the cometary structure after its passage of the Galactic disc. We can then estimate J assuming the values for the dark matter distribution from Section 2. All calculations of J presented therein have been obtained with the CLUMPY package (Charbonnier, Combet & Maurin 2012). For the dark-matter subhalo, we consider a canonical NFW profile (Navarro, Frenk & White 1996),

$$\rho_{\rm NFW}(r) = \rho_s \left(\frac{r}{r_s}\right)^{-1} \left[1 + \left(\frac{r}{r_s}\right)\right]^{-2}.$$
 (4)

where ρ_s is the scale density, and r_s is the scale radius. For the actual computation, we adopt $\rho_s=1.5\times 10^7~{\rm M}_{\odot}~{\rm kpc}^{-3}$ and $r_s=1.04~{\rm kpc}$ from Nichols & Bland-Hawthorn (2009), a value approximately equal to the dark matter halo in numerical simulations. Integrating with $\alpha_{\rm int}=0.1^{\circ}$ (used throughout the text) which is compatible with the Fermi-LAT PSF at energies $>1~{\rm GeV}$, we find $\log_{10}J_{\rm NFW}=18.44~{\rm GeV}^2~{\rm cm}^{-5}$.

To allow for a different spatial model, we can also calculate the dark matter distribution with an Einasto profile (Einasto 1965; Springel et al. 2008) of the form,

$$\rho_{\rm E}(r) = \rho_{-2} \exp\left\{-\frac{2}{\alpha} \left[\left(\frac{r}{r_{-2}}\right)^{\alpha} - 1 \right] \right\},\tag{5}$$

where r_{-2} marks the radius where the slope of the profile equals the isothermal value $\gamma=2$, and $\alpha{\sim}0.18$ is the Einasto parameter. We assume the scalings provided by Navarro et al. (2010) so that $r_{-2}=r_d$, and $\rho_s=4\rho_{-2}$ respectively. This increases the value of the astrophysical value slightly to $\log_{10} J_{\rm E}=18.52~{\rm GeV^2~cm^{-5}}$.

Referring back to Baltz et al. (2008), we can write the particle physics term $\Phi^{\rm pp}(E_\gamma)$ as

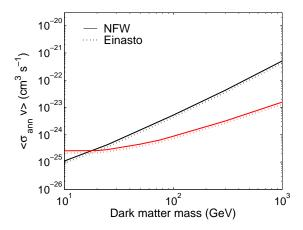


Figure 8. Derived upper limits for $\langle \sigma v \rangle_{\chi}$ versus dark matter mass for both the NFW and Einasto profiles. $\tau^+\tau^-$ (black) and $b\bar{b}$ (red) channels are shown.

$$\Phi^{\rm pp}(E_{\gamma}) \equiv \frac{\mathrm{d}\Phi_{\gamma}}{\mathrm{d}E_{\gamma}} = \frac{1}{4\pi} \frac{\langle \sigma v \rangle}{2m_{\chi}^2} \times \sum_{f} \frac{N_{\gamma}}{E_{\gamma}} B_{f}, \tag{6}$$

where $\langle \sigma v \rangle_{\chi}$ is the averaged annihilation cross section times the relative velocity, m_{χ} is the dark matter particle mass, $\mathrm{d}N_{\gamma}/\mathrm{d}E_{\gamma}$ is the photon yield per annihilation final state f, and B_f is the branching ratio. For our calculations of $\mathrm{d}N_{\gamma}/\mathrm{d}E_{\gamma}$, we use the analytical fits to PYTHIA simulation spectra provided in Fornengo, Pieri & Scopel (2004). We only consider dark matter annihilating into τ -lepton pair $(\tau^+\tau^-)$ and bottom quark $(b\bar{b})$ final states. Fig. 8 shows the cross section upper limits as a function of dark matter mass for both channels.

5 DISCUSSION AND CONCLUSIONS

We have undertaken analytic calculations and numeric simulations to investigate whether the Smith Cloud is encapsulated within a dark matter halo. In the absence of dark matter, only the most dense and correspondingly massive clouds survive the passage through the disc of the Galaxy. Such massive objects show column densities much higher than the Smith Cloud is observed to have, and morphologically consist of a dense core with connected tendrils of gas. With a dark matter halo, a HVC is able to survive the passage through substantially intact. At low densities, $n \sim 0.2 \text{ cm}^{-3}$, the resulting cloud contains a column density similar to that of the Smith Cloud and a similar morphological structure to the Smith Cloud of fragmented clumps unattached to the main structure but following the orbit. Such simulations suggest that the idea of the Smith Cloud being encapsulated by a dark matter halo remains plausible, in particular for this orbit, morphology and $N_{\rm HI}$ distribution.

For more massive clouds, the inner densities are approaching that of star forming regions in metal poor dwarf galaxies (Ekta, Chengalur, & Pustilnik 2008). The spatial segregation of gas free dSphs and dIrrs, where the former is mostly found close to the main galaxy, in the Milky Way

and Andromeda is evidence for efficient gas stripping closer to the halo centres (Grcevich & Putman 2009). Any star formation would lead to supernova feedback greatly assisting the stripping of gas from the HVC (Gatto et al. 2013), regardless of the presence of dark matter. In light of Gatto et al. (2013), the absence of stellar feedback in the Smith Cloud makes the fact that we see such a gas rich structure, which possibly is an "unformed" dwarf galaxy, less of a timing problem, as the compact gas cloud may survive many disc crossings without being completely destroyed via ram pressure/tidal stripping. To fully understand the plausibility of relating an object like the Smith Cloud to non-star forming substructure, a fully cosmological context is necessary.

If encapsulated by dark matter, the Smith Cloud therefore inhabits a narrow region between being too light to survive ram pressure removing it from the host dark matter subhalo and being too massive with resulting star formation greatly assisting this stripping.

We report photon flux upper limits for the gamma-ray emission at the current position of the Smith Cloud using 4.85 years of accumulated Fermi-LAT data to investigate the properties of such a dark matter halo. We exclude WIMPs annihilating into $\tau^+\tau^-$ and $b\bar{b}$ final states down to $\langle \sigma v \rangle_{\chi} \sim 3 \times 10^{-25} \text{ cm}^3 \text{ s}^{-1}$ for masses around 10 GeV. The obvious caveat is that dark matter might have been shed during the history of the cloud, however, the simulations have the dark matter retain the cloud core up to its present day location with only minor elongation. To investigate this case we compare the counts from the projected orbit and anti-orbit. We find no evidence for excess gamma-ray emission along the predicted trajectory of the cloud system. In addition, there is no morphological gamma-ray structures overlapping the cometary structure reported in HI. Despite this failed effort, gamma-ray observations still offers one of the few available opportunities to diagnose the dark matter content of gaseous clouds. Upcoming experiments such as the Cherenkov Telescope Array (CTA) will be able to achieve improved angular resolution and sensitivity around the Smith Cloud for energies above 100 GeV (CTA Consortium 2013; Doro et al. 2013).

The velocity averaged annihilation cross section upper bounds obtained around the Smith cloud are compatible with limits from other searches reported in the dwarf galaxies (Abdo et al. 2010) and galaxy clusters (Ackermann et al. 2010). Our results rest upon the assumption that there is indeed a dark-matter subhalo seeding the Smith Cloud. To this extent we undertook simulations demonstrating that such an assumption is plausible given the disc passage the Smith Cloud is likely to have undertaken. As well as demonstrating that the Smith Cloud's structure can be reproduced through a dark matter embedded HVC, such a result suggests that clouds with dark matter that have passed a disc may take on the comet like morphology observed in expected in DM free HVCs which have not yet crossed the disc (e.g., Putman, Saul, & Mets 2011; Plöckinger & Hensler 2012). The latter still needs to be verified with future observations, however, it provides potentially the best candidate for a dark matter confined HVC.

ACKNOWLEDGMENTS

N.M. acknowledges support from the Spanish taxpayers through a Ramón y Cajal fellowship and the Consolider-Ingenio 2010 Programme under grant MultiDark CSD2009-00064. All numerical simulations were conducted on the RCC Midway cluster at the University of Chicago. OA is grateful to Doug Rudd for making the use of the Midway cluster a smooth experience. We thank Tarek Hassan for his help with general technicalities.

REFERENCES

Abdo, A. A., et al. 2010, ApJ, 712, 147

Ackermann, M., et al. 2010, JCAP, 05, 025

Agertz, O., Kravtsov, A. V., Leitner, S. N., & Gnedin, N. Y. 2013, ApJ, 770, 25

Baltz, E. A., et al. 2008, JCAP, 7, 13

Belokurov, V., et al. 2007, ApJ, 654, 897

Bland-Hawthorn, J., Veilleux, S., Cecil, G. N., Putman, M. E., Gibson, B. K., & Maloney, P. R. 1998, MNRAS, 299, 611

Blitz L., Spergel D. N., Teuben P. J., Hartmann D., Burton W. B. 1999, ApJ, 514, 818

Boothroyd, A. I., Blagrave, K., Lockman, F. J., Martin, P. G., Pinheiro Gonçalves, D., & Srikanth, S. 2011, A&A, 536, A81

Boylan-Kolchin, M., Bullock, J. S., & Kaplinghat, M. 2012, MNRAS, 422, 1203

Bregman, J. N., 1980, ApJ, 236, 577

Charbonnier, A., et al. 2011, MNRAS, 418, 1526

Charbonnier A., Combet C., Maurin D. 2012, Comp. Phys. Comm., 183, 656

Chynoweth, K. M., Langston, G. I., Yun, M. S., Lockman, F. J., Rubin, K. H. R., & Scoles, S. A. 2008, AJ, 135, 1983 Chynoweth, K. M., Langton, G. I., Holley-Bockelmann, K. 2011, AJ, 141, 9

CTA Consortium 2013, Astrop. Phys., 43, 3

Diemand, J., Kuhlen, M., Madau, P. 2007, ApJ, 667, 859

Doro, M., et al. 2013, Astrop. Phys., 43, 189

Einasto, J. 1965, Trudy Inst. Astroz. Alma-Ata, 51, 87 Ekta, Chengalur, J. N., & Pustilnik, S. A. 2008, MNRAS, 391, 881

Ford, H. A., Lockman, F. J., & McClure-Griffiths, N. M. 2010, ApJ, 722, 367

Fornengo N., Pieri L., Scopel S. 2004, Phys. Rev. D, 70, 103529

Gaensler, B. M., Madsen, G. J., Chatterjee, S., & Mao, S. A. 2008, PASA, 25, 184

Gatto, A., Fraternali, F., Read, J. I., Marinacci, F., Lux, H., & Walch, S. 2013, MNRAS, 433, 2749

de Gouveia Dal Pino, E. M., Melioli, C., D'Ercole, A., Brighenti, F., & Raga, A. C. 2009, RMxAC, 36, 17

Grcevich, J., & Putman, M. E. 2009, ApJ, 696, 385

Kalberla, P. M. W., & Dedes, L. 2008, A&A, 487, 951Klypin, A., Kravtsov, A. V., Valenzuela O., Prada F. 1999, ApJ, 522, 82

Lockman, F. J., Benjamin, R. A., Heroux, A. J., Langston, G. I. 2008, ApJ, 679, L2

Maloney, P. R., Putman, M. E. 2003, ApJ, 589, 270Mateo, M. 1998, ARA&A, 36, 435

Mirabal, N. 2013, MNRAS, 432, 71

Moore, B., et al. 1999, ApJ, 524, L19

Moore, B., Kazantzidis, S., Diemand, J., & Stadel, J. 2004, MNRAS, 354, 522

Natarajan, A., Peterson, J. B., Voytek, T. C., Spekkens, K., Mason, B., Aguirre, J., & Willman, B. 2013, PhRvD, 88, 083535

Navarro, J. F., Frenk, C. S., White, S. D. M. 1996, ApJ, 462, 563

Navarro, J. F., et al. 2010, MNRAS, 402, 21

Nichols M., Bland-Hawthorn, J. 2009, ApJ, 707, 1642

Nolan, P. L., et al. 2011, ApJS, 199, 31

Oort, J. H. 1970, A&A, 7, 381

Pidopryhora, Y., Lockman, F. J., & Shields, J. C. 2007, ApJ, 656, 928

Plöckinger, S., & Hensler, G. 2012, A&A, 547, A43

Putman, M. E., Bland-Hawthorn, J., Veilleux, S., Gibson, B. K., Freeman, K. C., & Maloney, P. R. 2003, ApJ, 597, 948

Putman, M. E. 2004, ASSL, 312, 101

Putman, M. E., Saul, D. R., & Mets, E. 2011, MNRAS, 418, 1575

Putman, M. E., Peek, J. E. G., & Joung, M. R. 2012, ARA&A, 50, 491

Quilis, V., Moore, B. 2001, ApJ, 555, L95

Saul, D. R., et al. 2012, ApJ, 758, 44

Springel, V., et al. MNRAS, 391, 1685

Smith, G. P. 1963, Bull. Astron. Inst. Neth., 17, 203

Teyssier, R. 2002, A&A, 385, 337

The Fermi-LAT Collaboration, et al. 2013, arXiv, arXiv:1310.0828

Thilker, D. A., Braun, R., Walterbos, R. A. M., Corbelli, E., Lockman, F. J., Murphy, E., & Maddalena, R. 2004, ApJ, 601, L39

Wakker, B. P., van Woerden, H. 1997, ARA&A, 35, 217

Wakker, B. P., York, D. G., Wilhelm, R., Barentine, J. C., Richter, P., Beers, T. C., Ivezić, Ž., & Howk, J. C. 2008, ApJ, 672, 298

Weinberg, D. H., Bullock, J. S., Governato, F., Kuzio de Naray, R., Peter, A. H. G. 2013, preprint (arXiv:1306.0913)

Westmeier, T., Brüns, C., & Kerp, J. 2008, MNRAS, 390, 1691

Willman, B., et al. 2005, ApJ, 626, L85

Wolfire, M. G., McKee, C. F., Hollenback, D., Tielens, A. G. G. M. 1995, ApJ, 453, 673