arXiv:1404.0411v1 [cond-mat.stat-mech] 1 Apr 2014

Dynamic Relaxation of a Levitated Nanoparticle from a Non-Equilibrium Steady State

Jan Gieseler,¹ Romain Quidant,^{1,2} Christoph Dellago,³ and Lukas Novotny⁴

¹ICFO-Institut de Ciencies Fotoniques, Mediterranean Technology Park, 08860 Castelldefels (Barcelona), Spain

²ICREA-Institució Catalana de Recerca i Estudis Avançats, 08010 Barcelona, Spain

³University of Vienna, Faculty of Physics, Boltzmanngasse 5, 1090 Wien, Austria

⁴Photonics Laboratory, ETH Zürich, 8093 Zürich, Switzerland

Fluctuation theorems are a generalization of thermodynamics on small scales and provide the tools to characterise the fluctuations of thermodynamic quantities in non-equilibrium nanoscale systems. They are particularly important for understanding irreversibility and the second law in fundamental chemical and biological processes that are actively driven, thus operating far from thermal equilibrium. Here, we apply the framework of fluctuation theorems to investigate the important case of a system relaxing from a non-equilibrium state towards equilibrium. Using a vacuum-trapped nanoparticle, we demonstrate experimentally the validity of a fluctuation theorem for the relative entropy change occurring during relaxation from a non-equilibrium steady state. The platform established here allows non-equilibrium fluctuation theorems to be studied experimentally for arbitrary steady states and can be extended to investigate quantum fluctuation theorems as well as systems that do not obey detailed balance.

PACS numbers:

One of the tenets of statistical physics is the central limit theorem. It allows systems with many microscopic degrees of freedom to be reduced to only a few macroscopic thermodynamic variables. The central limit theorem states that, independently of the distribution of the microscopic variables, a macroscopic extensive quantity U, such as the total energy of a system with N degrees of freedom, follows a Gaussian distribution with mean $\langle U \rangle \propto N$ and variance $\sigma_U^2 \propto N$. Consequently, for large N, the relative fluctuations $\sigma_U/\langle U \rangle$ vanish and the macroscopic quantity becomes sharp. With the advance of nanotechnology it is now possible to study experimentally systems small enough such that the relative fluctuations become comparable to the mean value. This gives rise to new physics where transient fluctuations may run counter to the expectations of the second law of thermodynamics [1].

The statistical properties of the fluctuations of thermodynamic quantities like heat, work and entropy production are described by exact relations known as fluctuation theorems [2–5], which permit to express the inequalities familiar from macroscopic thermodynamics as equalities [6, 7]. Fluctuation relations are particularly important for understanding fundamental chemical and biological processes, which occur on the mesoscale where the dynamics are dominated by thermal fluctuations [8]. They allow us, for instance, to relate the work along non-equilibrium trajectories to thermodynamic free-energy differences [9, 10]. Fluctuation theorems have been experimentally tested on a variety of systems including pendulums [11], trapped microspheres [1], electric circuits [12], electron tunneling [13, 14], two-level systems [15] and single molecules [16, 17]. Most of these experiments are described by an overdamped Langevin equation. However, systems in the underdamped regime [18], or in quantum systems [19] where the concept of a classical trajectory looses its meaning, are less explored.

Here, we study the thermal relaxation of a highly underdamped nanomechanical oscillator from a non-equilibrium steady state towards equilibrium. Because of the low damping of our system, the dynamics can be precisely controlled even at the quantum level [20–22]. This high level of control allows us to produce non-thermal steady states and makes nanomechanical oscillators ideal candidates for investigating non-equilibrium fluctuations for transitions between arbitrary steady states. While for the initial steady state detailed balance is violated, the relaxation dynamics are described by a microscopically reversible Langevin equation that satisfies detailed balance [23]. Under these conditions, a transient fluctuation relation holds [7, 24] for the relaxation processes in ageing systems as studied both theoretically [25] and experimentally [26–28] in gels and glasses. For the initial non-equilibrium steady state generated in our experiment we derive an analytical expression for the phase space distribution, which is in excellent agreement with the experimental data and directly validates the fluctuation theorem. Our experimental framework can be extended to study transitions between arbitrary steady states and, furthermore, lends itself to the experimental investigation of quantum fluctuation theorems [29] for nanomechanical oscillators [20–22].

The experimental setup is shown in Fig. 1. We consider a silica nanoparticle of radius $r \sim 75 \,\mathrm{nm}$ and mass $m \sim 3 \times 10^{-18} \,\mathrm{kg}$ that is trapped in vacuum by the gradient force of a focused laser beam. Within the trap, the nanoparticle oscillates in all three spatial directions. To first approximation, the three motional degrees of freedom are well decoupled. Hence, the time evolution of the particle position x is described by the one-dimensional Langevin

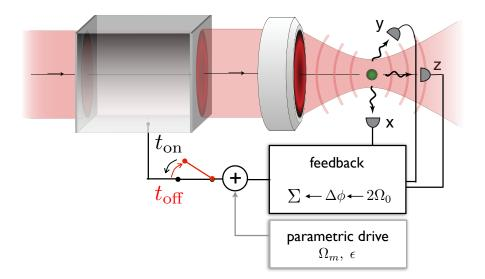


FIG. 1: Experimental setup. A nanoparticle is trapped by a tightly focused laser beam in high vacuum. In a first experiment, the nanoparticle is initially cooled by parametric feedback. At time $t = t_{\text{off}}$ the feedback is switched off and the nanoparticle trajectory is followed as it relaxes to equilibrium. After relaxation, the feedback is switched on again and the experiment is repeated. In a second experiment the nanoparticle is initially excited by an external modulation in addition to feedback cooling. Again at a time $t = t_{\text{off}}$, both the feedback and the external modulation are switched off and the nanoparticle is monitored as it relaxes.

equation

$$\ddot{x} + \Gamma_0 \dot{x} + \Omega_0^2 x = \frac{1}{m} \left(\mathcal{F}_{\text{fluct}} + F_{\text{ext}} \right), \tag{1}$$

where $\Omega_0 / 2\pi \sim 125$ kHz is the particle's angular frequency along the direction of interest, Γ_0 the friction coefficient and F_{ext} is an externally applied force. The random nature of the collisions does not only provide deterministic damping Γ_0 but also a stochastic force $\mathcal{F}_{\text{fluct}}$, which thermalizes the energy of the nanoparticle. The fluctuation-dissipation theorem links the damping rate intimately to the strength of the stochastic force, $\mathcal{F}_{\text{fluct}}(t) = \sqrt{2m\Gamma_0 k_B T_0} \xi(t)$, with T_0 , k_B and $\xi(t)$ being the bath temperature, the Boltzmann constant, and white noise with $\langle \xi(t) \rangle = 0$ and $\langle \xi(t) \xi(t') \rangle = \delta(t - t')$.

The total energy of the harmonically oscillating nanoparticle is given by

$$E(x,p) = \frac{1}{2}m\Omega_0^2 x^2 + \frac{p^2}{2m} = \frac{1}{2}m\Omega_0^2 \bar{x}(t)^2,$$
(2)

where x is the displacement form the trap center and p is the momentum. The second equality in the above equation follows from the slowly-varying amplitude approximation, $x(t) = \bar{x} \sin(\Omega_0 t)$, $\dot{\bar{x}} \ll \Omega_0 \bar{x}$. This approximation is well satisfied in our experiments since it takes many oscillation periods for the oscillation amplitude to change appreciably (see inset Fig. 2a).

Applying a time-dependent external force F_{ext} for a sufficiently long time, the system is initially prepared in a non-equilibrium steady state with distribution $\rho_{\text{ss}}(u, \alpha)$, which, in general, is not known analytically. Here, u specifies the state of the system and α denotes one or several parameters that determine the initial steady state distribution, such as the strength of the external force. At time $t = t_{\text{off}}$ the external force is switched off and we follow the evolution of the undisturbed system. In this relaxation phase (external force F_{ext} off) the dynamics satisfies detailed balance with respect to the equilibrium distribution $\rho_{\text{eq}} \propto \exp(-\beta_0)E(u)$ at reciprocal temperature $\beta_0 = 1/k_{\text{B}}T$. As shown be Evans and Searles [24, 30] for thermostatted dynamics and by Seifert [7] for stochastic dynamics, the time reversibility of the underlying dynamics implies the transient fluctuation theorem

$$p(-\Delta S) / p(\Delta S) = e^{-\Delta S}, \qquad (3)$$

holding for the relative entropy change

$$\Delta S = \beta_0 Q + \Delta \phi \,. \tag{4}$$

Here, Q is the heat absorbed by the bath at reciprocal temperature β_0 . Since no work is done on the system, the heat Q exchanged along a trajectory of length t starting at u_0 and ending at u_t equals the energy lost by the system, $Q = -[E(u_t) - E(u_0)]$. The quantity $\Delta \phi = \phi(u_t) - \phi(u_0)$ is the difference of the trajectory-dependent entropy $\phi(u) = -\ln \rho_{ss}(u, \alpha)$ [31] between the initial and final state of the trajectory. Thus, ΔS is the change in relative entropy [32], or Kullback-Leibler divergence, between the initial steady state distribution and the equilibrium distribution observed along a particular trajectory. Note that the fluctuation theorem (3) holds for any time t at which ΔS is evaluated and it is not required that the system reaches the equilibrium distribution at time t. The relative entropy change, which equals the dissipation function introduced by Evans and Searles for thermostatted dynamics [24, 30, 33], is the logarithmic ratio of the probability to observe a particular trajectory and the probability of the corresponding time reversed trajectory [7, 34, 35]. As such, ΔS can be viewed as a measure of the irreversibility occurring during the relaxation process.

From the detailed fluctuation theorem of Eq. (3) the integral fluctuation theorem

$$\langle e^{-\Delta S} \rangle = 1$$
 (5)

directly follows. Through Jensen's inequality, the convexity of the exponential function implies the second law-like inequality

$$\langle \Delta S \rangle \ge 0 \tag{6}$$

such that the average relative entropy change is non-negative. The average relative entropy change is related to the total entropy change of oscillator and bath together by [7]

$$\langle \Delta S \rangle = \Delta S_{\text{tot}} + D(\rho_t \| \rho_{\text{ss}}) , \qquad (7)$$

where $D(\rho_t \| \rho_{ss})$ is the relative entropy of the statistical state of the system at time t with respect to the initial steady state distribution. Slightly modifying the definition of ΔS one can also derive a different but related integral fluctuation theorem [7, 31, 36], from which the non-negativity of the total entropy change follows, $\Delta S_{tot} \geq 0$, providing a direct link to the second law of thermodynamics. However, no detailed fluctuation theorem holds for this case. Analogous fluctuation relations for the total entropy production have also been verified for two coupled systems kept in a non-equilibrium steady state by holding each system at a different temperature [37, 38]. For further discussion of the fluctuation theorem and the significance of ΔS see Supplementary Information.

If the initial steady state distribution is an equilibrium distribution, $\rho_{\rm ss}(u, \alpha) = e^{-\beta[E(u)-F(\beta)]}$, corresponding to a temperature $T = 1/k_B\beta$ and with free energy $F(\beta) = -k_BT \ln \int du \, e^{-\beta E(u)}$, the expressions become particularly simple and the fluctuation theorem for ΔS acquires a physically very transparent meaning. In this case, $\phi(u) = \beta[E(u) - F(\beta)]$, such that $\Delta S = (\beta_0 - \beta)Q$ and the fluctuation theorem simplifies to $p(-Q)/p(Q) = \exp\{-(\beta_0 - \beta)Q\}$. Note that this particular fluctuation expression for the special case of transitions between equilibrium states has been obtained earlier [39] and was shown experimentally to hold also in the case of an ageing bath [27]. As a consequence of this fluctuation relation for the heat, the probability of observing energy flowing from the hotter bath to the colder system is exponentially small compared to the probability of observing energy transfer in the other direction. Since Q is an extensive quantity, irreversibility for macroscopic systems is a direct consequence of the fluctuation theorem. The integral fluctuation theorem for the relative entropy change further implies that $(\beta_0 - \beta)\langle Q \rangle \ge 0$, such that heat flows from hot to cold on the average, in line with the second law of thermodynamics.

In the following, we experimentally investigate the fluctuation theorem (3) for two different initial non-equilibrium steady state distributions. The first steady state is generated by parametric feedback cooling (ss = fb) and the second one by external modulation (ss = mod) in addition to feedback cooling. In the case of parametric feedback cooling we enforce a non-equilibrium state by applying a force $F_{\text{ext}} = F_{\text{fb}}$ to the oscillating particle through a parametric feedback scheme (c.f. Fig. 1) [40]. The feedback $F_{\text{fb}} = -\eta m \Omega_0 x^2 \dot{x}$ adds a cold damping Γ_{fb} to the natural damping Γ_0 . This is different from thermal damping, where an increased damping is accompanied by an increase in fluctuations. Since parametric feedback adds an amplitude dependent damping $\Gamma_{\text{fb}} \propto x^2$, oscillations with a large amplitude experience a stronger damping than oscillations with a small amplitude. As a consequence, the position distribution is non-Gaussian and assumes the form (see Supplementary Information)

$$\rho_{\rm fb}(x,\alpha) = \sqrt{\frac{\beta_0 m \Omega_0^2 (4 + \alpha m \Omega_0^2 x^2)}{8\pi^3}} \frac{\exp\left[-\frac{\beta_0 (4 + \alpha m \Omega_0^2 x^2)^2}{32\alpha}\right]}{\operatorname{erfc}\left(\sqrt{\beta_0/\alpha}\right)} \mathrm{K}_{1/4}\left[\frac{\beta_0 (4 + \alpha m \Omega_0^2 x^2)^2}{32\alpha}\right],\tag{8}$$

where $\alpha = \eta / m \Gamma_0 \Omega_0$, and erfc and $K_{1/4}$ are the complementary error function and a generalized Bessel function of the second kind, respectively. In analogy to the thermal equilibrium temperature of the harmonic oscillator, we define

an effective temperature $T_{\rm fb} = \langle E \rangle_{\rm fb} / k_B$ of the system. Here $\langle E \rangle_{\rm fb}$ denotes the average energy with feedback on. Using the distribution (8) to calculate the average energy we find the effective temperature

$$T_{\rm fb} = T_0 \left\{ 2\sqrt{\frac{\beta_0}{\alpha}} \frac{e^{-\beta_0/\alpha}}{\sqrt{\pi} \operatorname{erfc}\left(\sqrt{\beta_0/\alpha}\right)} - 2\frac{\beta_0}{\alpha} \right\} \approx \sqrt{\frac{4m\Gamma_0\Omega_0 T_0}{\pi k_B \eta}},\tag{9}$$

where the approximation holds for $T_{\rm fb}/T_0 \ll 1$.

At time $t = t_{\text{off}}$ the feedback is switched off and the system relaxes back to the thermal equilibrium distribution at temperature T_0 . The experimental data for this relaxation process are shown in Fig. 2c and d. Without the feedback, the collisions with the surrounding molecules are no longer compensated and the oscillator energy increases. Exploiting that at low friction the oscillator energy changes slowly, one finds from Eqs. (1) and (2) that the time evolution of the energy is governed by $\dot{E} = -\Gamma_0(E - k_{\rm B}T_0) + \sqrt{2E\Gamma_0k_{\rm B}T_0}\xi(t)$. An average over noise then yields the differential equation $\langle \dot{E} \rangle = -\Gamma_0(\langle E \rangle - k_{\rm B}T_0)$, which implies that the average energy of the oscillator relaxes exponentially to the equilibrium value $k_B T_0$,

$$\langle E(t) \rangle = k_B T_0 + k_B (T_{\rm ss} - T_0) e^{-\Gamma_0 t} , \qquad (10)$$

where $T_{\rm ss}$ denotes an arbitrary initial steady-state temperature, for example $T_{\rm fb}$.

To verify this equation, we repeat the relaxation experiment 10^4 times. Each time the same initial distribution $\rho_{\rm fb}(u_0, \alpha)$ is established by parametric feedback and, after switching off the feedback, the system is followed as it evolves from u_0 to u_t within time t. Along each ~ 1s trajectory we sample the particle position at a rate of 625kHz and from integration over 64 successive position measurements we obtain the energy at a rate of 9.8kHz. In Fig. 2a we show the average over the individual time-traces together with a fit to Eq. (10). Equilibrium is reached after a time of the order of $\tau_0 = 1/\Gamma_0 = 0.17$ s. According to Eq. (10) and the data shown in Fig. 2, the average energy of the particle increases monotonically. However, due to the small size of the particle, the fluctuating part $\sqrt{2E\Gamma_0k_{\rm B}T_0}\xi(t)$ is comparable to the deterministic part $-\Gamma_0(E - k_{\rm B}T_0)$ and hence an individual trajectory can be quite different from the ensemble average of Eq. (10). Figure 2b shows four realizations of the relaxation experiment. Each particle trajectory x(t) results from switching off the feedback at initial time $t = t_{\rm off}$.

The 10⁴ trajectories allow us to evaluate the distributions $p_{\rm fb}(\Delta S) = \langle \delta[\Delta S - \Delta S(u_t)] \rangle_{\rm fb}$ for different times t. Here, the subscript 'fb' denotes the average over the initial distributions obtained under the action of feedback. For this initial non-equilibrium steady state the energy distribution is calculated analytically as (see Supplementary Information)

$$\rho_{\rm fb}(E,\alpha) = \sqrt{\frac{\alpha\beta_0}{\pi}} \frac{\exp\left(-\beta_0/\alpha\right)}{\operatorname{erfc}\left(\sqrt{\beta_0/\alpha}\right)} \exp\left(-\beta_0\left[E + \frac{\alpha}{4}E^2\right]\right). \tag{11}$$

This distribution has the form of a Boltzmann-Gibbs distribution for the generalised energy $E + \alpha E^2/4$, where the term $\alpha E^2/4$ arises from the feedback and strongly penalises high energy states. It is consistent with the phonon number distribution of an optomechanical system with a quadratic coupling term [41]. Inserting the above distribution into Eq. (4) we find that for the relaxation from $\rho_{\rm fb}$ the relative entropy change is given by $\Delta S = \beta_0 \alpha \left(E_t^2 - E_0^2\right)/4$. In this case, the integral fluctuation theorem implies that $\langle \Delta E^2 \rangle \geq 0$, i.e., the average of the squared energy does not decrease during the relaxation process. Figure 3a shows the measured steady state distribution features a small dip caused by measurement noise. For comparison, we also show the corresponding equilibrium distribution with the same average energy (gray dashed line). It is evident that it deviates strikingly from the true distribution $\rho_{\rm fb}(E, \alpha)$. In Fig. 3b we plot the distributions $p_{\rm fb}(\Delta S)$ for different times t. They become increasingly asymmetric for long times, with higher probabilities for positive ΔS and lower probabilities for negative ΔS . To test the fluctuation theorem (3) for our measurements we define

$$\Sigma(\Delta S) = \ln\left[\frac{p(\Delta S)}{p(-\Delta S)}\right] = \Delta S,$$
(12)

where $\Sigma(\Delta S)$ is predicted to be time-independent. Using the distributions for ΔS shown in Figure 3b we compute $\Sigma(\Delta S)$ and show the resulting data in Fig. 3c. Since the fluctuation theorem (3) is time-independent, we evaluate the time-average for each ΔS in Fig. 3c and render it in the plot shown in Fig. 3d. The averaging improves the

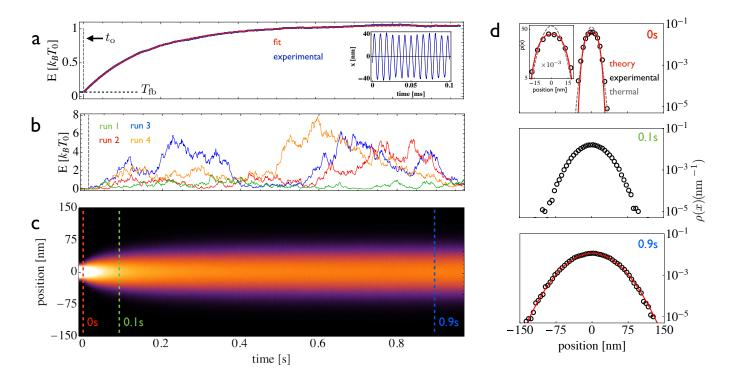


FIG. 2: Relaxation from a non-equilibrium steady state generated by parametric feedback cooling. The initial effective temperature is $k_B T_{\rm fb}$. At time $t_{\rm off}$ the feedback is switched off and the particle energy relaxes to the equilibrium energy $k_B T_0$. (a) Time evolution of the average energy evaluated from 10^4 individual experiments. The red dashed line is a fit according to Eq. (10). The inset shows that the particle oscillates with constant amplitude on short time scales. (b) Four different realizations of the relaxation experiment. Each run yields a different trajectory and the time it takes for the particle to acquire an energy of $k_B T_0$ deviates considerably from that of the average curve in (a). (c) Time evolution of the position distribution shown as a density plot. (d) Position distributions evaluated at three different times. The distributions correspond to vertical cross-sections in figure (c). The superimposed red curves are the theoretical distributions. The initial distribution deviates significantly from a thermal equilibrium distribution with the same average energy (gray dashed line).

statistics and leads to excellent agreement with the fluctuation theorem for ΔS . The offset for small ΔS results from measurement noise.

The experimental scheme introduced here allows us to study non-equilibrium processes for arbitrary initial states and for arbitrary transitions between states. To demonstrate that the fluctuation theorem holds for arbitrary nonequilibrium initial states, we apply an external harmonic drive signal in addition to the parametric feedback as illustrated in Fig. 1. The harmonic drive generates a force $F_{\rm mod} = \epsilon m \Omega_0^2 \cos(\Omega_{\rm mod} t) x$ acting on the nanoparticle, with modulation frequency $\Omega_{\rm mod}/2\pi = 249$ kHz and modulation depth $\epsilon = 0.03$. Modulation at $\Omega_{\rm mod}$ brings the particle into oscillation at frequency 124.5kHz and amplitude \bar{x} . The resulting steady state position distribution $\rho_{\rm mod}(x)$ deviates strongly from an equilibrium Gaussian distribution and resembles the characteristic double-lobe function

$$\rho_{\rm mod}(x) = \frac{\pi^{-1}}{\sqrt{\bar{x}^2 - x^2}} \tag{13}$$

of a harmonic oscillator with constant energy. As in the previous experiment, at $t = t_{\text{off}}$ the modulation and the feedback are switched off, and the nanoparticle dynamics is measured during relaxation. Figure 4 shows the relaxation of the particle's average energy and the evolution of the position distribution.

Due to the additional driving, the average initial energy is larger than the thermal energy $k_B T_0$. After the driving is switched off, the average energy relaxes exponentially to the equilibrium value according to Eq. (10). As in the previous experiment, individual realizations of the switching experiment differ significantly from the average (Fig. 4b). As the system relaxes, the two lobes of the initial position distribution broaden until they merge into a single Gaussian peak corresponding to temperature T_0 .

In the case of parametric modulation, the form of the initial energy distribution $\rho_{\rm mod}(E)$ is not known analytically

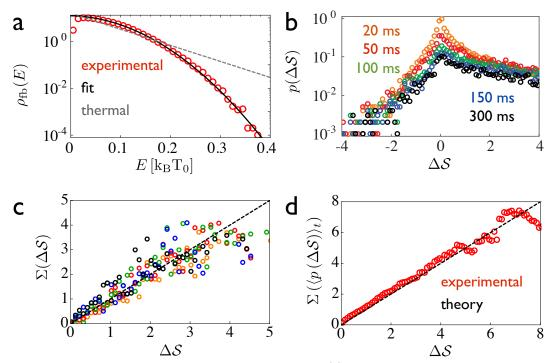


FIG. 3: Fluctuation theorem for the relaxation experiment in Fig. 2. (a) Energy distribution with feedback on (red circles). The black solid curve is a fit according to Eq. (11). Large amplitude oscillations experience stronger damping and are therefore suppressed relative to an equilibrium distribution (gray dashed line). (b) Probability density $p(\Delta S)$ evaluated for different times after switching off the feedback. (c) The function $\Sigma(\Delta S)$ evaluated for the distributions shown in (b). (d) The function Σ evaluated for the time averaged distributions $\langle p(\Delta S) \rangle_t$. The data are in excellent agreement with the fluctuation theorem of Eq. (3) (black dashed line).

and therefore needs to be determined experimentally. Using the measured initial distribution together with the energies E_0 and E_t evaluated at times 0 and t, respectively, we calculate $\Delta S = \beta_0 Q + \Delta \phi$. Figure 5a shows the initial energy distribution $\rho_{\text{mod}}(E)$, which has a narrow spread around a non-zero value and therefore differs significantly from a thermal distribution with identical effective temperature (gray dashed line). The measured distributions of ΔS evaluated at different times after switching off the modulation are shown in Fig. 5b. As before, we use the distributions $p(\Delta S)$ to evaluate $\Sigma(\Delta S)$ and plot it in Fig. 5c. To reduce the variance we time-average the distributions $p(\Delta S)$ and plot the corresponding Σ function in Fig. 5d. As in the previous experiment, we find excellent agreement with the theory (black dashed line), providing solid experimental validation of the fluctuation theorem (3) valid for initial steady states that are out of equilibrium.

In conclusion, we have experimentally demonstrated the validity of a fluctuation theorem for the relaxation from a non-equilbrium state towards equilibrium. The theorem holds for the relative entropy change ΔS , which is related (but not identical) to the total entropy production. Using a levitated nanoparticle in high vacuum we have verified the fluctuation theorem for different initial non-equilibrium states, demonstrating that this theoretical framework can be used to understand fluctuations in nanoscale systems. Our experimental approach allows us to measure the dynamics of a nanoparticle during relaxation from an arbitrary initial state and to study its statistical properties. We succeeded in deriving an analytic expression for the non-equilibrium steady state under the action of a feedback force and demonstrated excellent agreement with experimental data. The here presented experimental framework naturally extends to the study of transitions between arbitrary steady states and to quantum fluctuation theorems, similar to recent proposals for trapped ions [19, 29]. We envision that our approach of using highly controllable nanomechanical oscillators will open up experimental and theoretical studies of fluctuation theorems in complex settings, which arise, for instance, from the interplay of thermal fluctuations and nonlinearities [42] where detailed balance does not hold [43, 44]. Furthermore, it serves as an experimental simulator platform in analogy to quantum simulators based on ultracold gases, superconducting circuits or trapped ions [45].

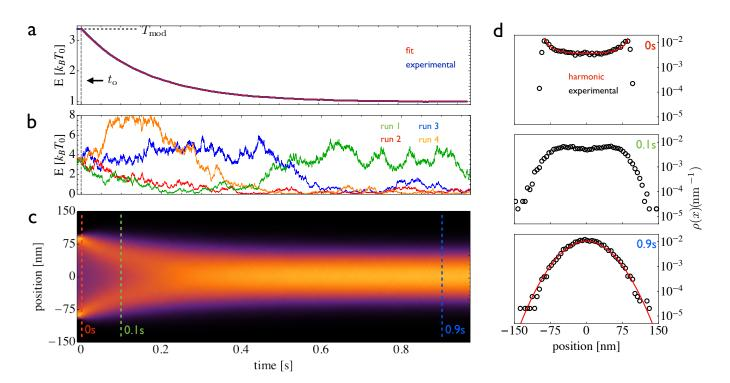


FIG. 4: Relaxation from a non-equilibrium steady state generated by external parametric modulation. The initial effective temperature is $k_B T_{\text{eff}}$. At time t_{off} the feedback is switched off and the particle energy relaxes to the equilibrium energy $k_B T_0$. (a) Time evolution of the average energy evaluated from repeated individual experiments. The red dashed line is a fit according Eq. (10). (b) Four different realizations of the relaxation experiment. Each run yields a different trajectory and the time it takes for the particle to acquire an energy of $k_B T_0$ deviates considerably from that of the average curve (a). (c) Time evolution of the position distribution shown as a density plot. (d) Position distributions evaluated at three different times. The distributions correspond to vertical cross-sections in figure (c). The superimposed red curves are the theoretical distributions. The initial distribution features a sharply peaked double-lobe distribution, characteristic for a harmonic oscillator at constant energy. As the system evolves, the two peaks smear out and merge into a single Gaussian distribution.

- Wang, G. M., Sevick, E. M., Mittag, E., Searles, D. J. & Evans, D. J. Experimental demonstration of violations of the second law of thermodynamics for small systems and short time scales. *Phys. Rev. Lett.* 89, 50601 (2002).
- [2] Crooks, G. E. The entropy production fluctuation theorem and the nonequilibrium work relation for free energy differences. *Phys. Rev. E* 60, 2721–2726 (1999).
- [3] Jarzynski, C. Nonequilibrium equality for free energy differences. Phys. Rev. Lett. 78, 2690–2693 (1997).
- [4] Bochkov, G. N. & Kuzovlev, Y. E. Nonlinear fluctuation-dissipation relations and stochastic models in nonequilibrium thermodynamics. *Physica A: Stat. Mech. App.* **106**, 443–479 (1981).
- [5] Machlup, S. & Onsager, L. Fluctuations and Irreversible Processes. *Phys. Rev.* 91, 1505 (1953).
- [6] Jarzynski, C. Equalities and Inequalities: Irreversibility and the Second Law of Thermodynamics at the Nanoscale. Annu. Rev. Condens. Matter Phys. 2, 329–351 (2011).
- [7] Seifert, U. Stochastic thermodynamics, fluctuation theorems and molecular machines. Rep. Prog. Phys. 75, 126001 (2012).
- [8] Bustamante, C., Liphardt, J. & Ritort, F. The nonequilibrium thermodynamics of small systems. Phys. Today 1–6 (2005).
- [9] Alemany, A., Mossa, A., Junier, I. & Ritort, F. Experimental free-energy measurements of kinetic molecular states using fluctuation theorems. Nature Phys. 8, 1–7 (2012).
- [10] Collin, D. et al. Verification of the Crooks fluctuation theorem and recovery of RNA folding free energies. Nature 437, 231–234 (2005).
- [11] Douarche, F., Joubaud, S., Garnier, N. B., Petrosyan, A. & Ciliberto, S. Work fluctuation theorems for harmonic oscillators. *Phys. Rev. Lett.* 97, 140603 (2006).
- [12] Garnier, N. & Ciliberto, S. Nonequilibrium fluctuations in a resistor. Phys. Rev. E 71, 060101 (2005).
- [13] Küng, B. et al. Irreversibility on the level of single-electron tunneling. Phys. Rev. X 2, 011001 (2012).
- [14] Saira, O. P. et al. Test of the Jarzynski and Crooks fluctuation relations in an electronic system. Phys. Rev. Lett. 109, 180601 (2012).

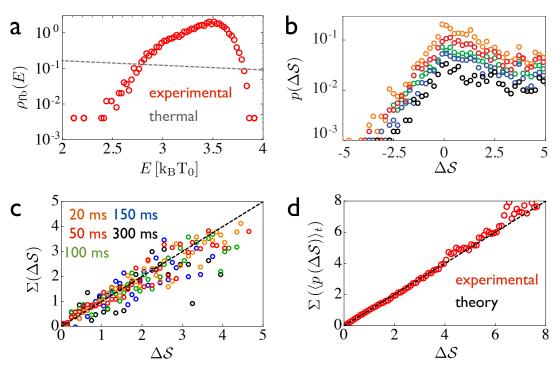


FIG. 5: Fluctuation theorem for the relaxation experiment of Fig. 4. (a) The energy distribution with external modulation on (red circles) differs significantly from an equilibrium distribution with identical average energy (gray dashed line). (b) Probability density $p(\Delta S)$ evaluated for different times after switching off the modulation. (c) The function $\Sigma(\Delta S)$ evaluated for the distributions shown in (b). (d) The function Σ evaluated for the time averaged distributions $\langle p(\Delta S) \rangle_t$. The data are in excellent agreement with the fluctuation theorem of Eq. (3) (black dashed line).

- [15] Schuler, S., Speck, T., Tietz, C., Wrachtrup, J. & Seifert, U. Experimental test of the fluctuation theorem for a driven two-level system with time-dependent rates. *Phys. Rev. Lett.* 94, 180602 (2005).
- [16] Hummer, G. & Szabo, A. Free energy reconstruction from nonequilibrium single-molecule pulling experiments. Proc. Nat. Acad. Sci. USA 98, 3658–3661 (2001).
- [17] Liphardt, J., Dumont, S., Smith, S. B., Tinoco, I., Jr & Bustamante, C. Equilibrium information from nonequilibrium measurements in an experimental test of Jarzynski's equality. *Science* 296, 1832–1835 (2002).
- [18] Ciliberto, S., Joubaud, S. & Petrosyan, A. Fluctuations in out-of-equilibrium systems: from theory to experiment. J. Stat. Mech. 2010, P12003 (2010).
- [19] Campisi, M., Hanggi, P. & Talkner, P. Colloquium: Quantum fluctuation relations: Foundations and applications. Rev. Mod. Phys. 83, 771–791 (2011).
- [20] Teufel, J. D. et al. Sideband cooling of micromechanical motion to the quantum ground state. Nature 475, 359–363 (2011).
- [21] Chan, J. et al. Laser cooling of a nanomechanical oscillator into its quantum ground state. Nature 478, 89–92 (2011).
- [22] O'Connell, A. D. et al. Quantum ground state and single-phonon control of a mechanical resonator. Nature 464, 697–703 (2010).
- [23] Crooks, G. E. On thermodynamic and microscopic reversibility. J. Stat. Mech. 2011, P07008 (2011).
- [24] Evans, D. J. & Searles, D. J. Fluctuations relations for nonequilibrium systems. Adv. Phys. 51, 1529–1585 (2002).
- [25] Crisanti, A. & Ritort, F. Intermittency of glassy relaxation and the emergence of a non-equilibrium spontaneous measure in the aging regime. *Europhys. Lett.* 66, 253–259 (2007).
- [26] Gomez-Solano, J. R., Petrosyan, A. & Ciliberto, S. Fluctuations, linear response and heat flux of an aging system. Europhys. Lett. 98, 10007 (2012).
- [27] Gomez-Solano, J. R., Petrosyan, A. & Ciliberto, S. Heat Fluctuations in a Nonequilibrium Bath. Phys. Rev. Lett. 106, 200602 (2011).
- [28] Ciliberto, S., Gomez-Solano, R. & Petrosyan, A. Fluctuations, Linear Response, and Currents in Out-of-Equilibrium Systems. Ann. Rev. Cond. Matter Phys. 4, 235–261 (2013).
- [29] Huber, G., Schmidt-Kaler, F., Deffner, S. & Lutz, E. Employing trapped cold ions to verify the quantum Jarzynski equality. *Phys. Rev. Lett.* **101**, 070403 (2008).
- [30] Evans, D. J. & Searles, D. J. Equilibrium microstates which generate second law violating steady states. Phys. Rev. E 50, 1645–1648 (1994).
- [31] Seifert, U. Entropy production along a stochastic trajectory and an integral fluctuation theorem. *Phys. Rev. Lett.* **95**, 040602 (2005).
- [32] Gaveau, B. & Schulman, L. S. A general framework for non-equilibrium phenomena: The master equation and its formal

consequences. Phys. Lett. A 229, 347-353 (1997).

- [33] Carberry, D. M. *et al.* Fluctuations and irreversibility: An experimental demonstration of a second-law-like theorem using a colloidal particle held in an optical trap. *Phys. Rev. Lett.* **92**, 140601 (2004).
- [34] Crooks, G. E. Path-ensemble averages in systems driven far from equilibrium. Phys. Rev. E 61, 2361–2366 (2000).
- [35] Kawai, R., Parrondo, J. & Van den Broeck, C. Dissipation: The Phase-Space Perspective. Phys. Rev. Lett. 98, 080602 (2007).
- [36] Jarzynski, C. Microscopic Analysis of Clausius-Duhem Processes. J. Stat. Phys. 96, 415 (1999).
- [37] Ciliberto, S., Imparato, A., Naert, A. & Tanase, M. Heat Flux and Entropy Produced by Thermal Fluctuations. Phys. Rev. Lett. 110, 180601 (2013).
- [38] Koski, J. V. et al. Distribution of entropy production in a single-electron box. Nature Phys. 9, 644–648 (2013).
- [39] Jarzynski, C. Classical and Quantum Fluctuation Theorems for Heat Exchange. Phys. Rev. Lett. 92, 230602 (2004).
- [40] Gieseler, J., Deutsch, B., Quidant, R. & Novotny, L. Subkelvin parametric feedback cooling of a laser-trapped nanoparticle. *Phys. Rev. Lett.* **109**, 103603 (2012).
- [41] Nunnenkamp, A., Børkje, K., Harris, J. & Girvin, S. M. Cooling and squeezing via quadratic optomechanical coupling. *Physical Review A* 82, 021806 (2010).
- [42] Gieseler, J., Novotny, L. & Quidant, R. Thermal nonlinearities in a nanomechanical oscillator. Nature Phys. 9, 806–810 (2013).
- [43] Dykman, M. I. & Krivoglaz, M. A. Theory of fluctuational transitions between the stable states of a non-linear oscillator. Sov. Phys. JETP 77, 60–73 (1979).
- [44] Dykman, M. I. Periodically modulated quantum nonlinear oscillators. In Dykman, M. I. (ed.) Fluctuating Nonlinear Oscillators. From nanomechanics to quantum superconducting circuits, 165–197 (Oxford University Press, 2012).
- [45] Cirac, J. I. & Zoller, P. Goals and opportunities in quantum simulation. Nature Phys. 8, 264–266 (2012).