Group Theoretical Analysis of Quasicrystallography from Projections of Higher Dimensional Lattices B_n

Mehmet Koca^{a)} and Nazife Ozdes Koca^{b)}

Department of Physics, College of Science, Sultan Qaboos University P.O. Box 36, Al-Khoud, 123 Muscat, Sultanate of Oman

Ramazan Koc^{c)} Department of Physics, Gaziantep University, 27310, Gaziantep, Turkey

Abstract

A group theoretical discussion on the hypercubic lattice described by the affine Coxeter-Weyl group $W_a(B_n)$ has been presented. When the lattice is projected onto the Coxeter plane it is noted that the maximal dihedral subgroup D_h of $W(B_n)$ with h=2nrepresenting the Coxeter number describes the *h*-fold symmetric quasicrystallography. Higher dimensional cubic lattices are explicitly constructed for n = 4,5,6. Their rank 3 Coxeter subgroups and maximal dihedral subgroups are identified. It has been explicitly shown that when their Voronoi cells are decomposed under the respective rank 3 subgroups $W(A_3)$, $W(H_2) \times W(A_1)$ and $W(H_3)$ one obtains the rhombic dodecahedron, rhombic icosahedron and rhombic triacontahedron respectively. Projection of the lattice B_4 onto the Coxeter plane represents quasicrystal structures with 8-fold symmetry. The B_5 lattice is used to describe the quasicrystals with both 5-fold and 10-fold symmetries. The lattice B_6 can describe a 12-fold symmetric quasicrystal as well as a 3D icosahedral quasicrystal depending on the choice of subspace of projections. The novel structures from the projected sets of lattice points are compatible with the available experimental data.

^{a)}electronic-mail: <u>kocam@squ.edu.om</u>

^{b)} electronic-mail: nazife@squ.edu.om

^{c)}electronic-mail: koc@gantep.edu.tr

1. Introduction

Quasicrystallography gained enormous impetuous after the first discovery of the icosahedral quasicrystal by D. Shechtman [1]. Its point symmetry can be described by the Coxeter group $W(H_2)$ representing the icosahedral symmetry of order 120. Recent developments indicate that the quasicrystals exhibit 5-fold, 8-fold, 10-fold, 12-fold, and 18-fold symmetries. For a general exposition we refer the reader to the references on quasicrystallography [2-6]. In a recent paper [7] it was reported that a quasicrystallographic structure with 36-fold symmetry is possible. These predictions imply that no limitation exists on the order of the planar point symmetry of the quasicrystallography described by the dihedral groups. That reminds us the classification of the Coxeter-Weyl groups with different Coxeter numbers h [8-11]. Every Coxeter-Weyl group has a dihedral subgroup D_h of order 2h. This paper will attempt to illustrate the relations between the group theoretical structures of the affine Coxeter groups $W_a(B_n)$ and the *h*-fold symmetric quasicrystallography obtained from higher dimensional cubic lattices by orthogonal projections. A general projection technique of the higher dimensional cubic lattice is prescribed by Duneau and Katz [12] but with no detailed group theoretical discussion on the symmetries of the lattices.

The Lie groups derived from the root systems of the Coxeter-Weyl groups are well known by the high energy physicists. Predictions of the standard model of the High Energy Physics described by the Lie group $SU(3) \times SU(2) \times U(1)$ [13-15] are heavily based on the Coxeter-Weyl group $W(A_2) \times W(A_1)$. The skeletons of the Grand Unified theories, $SU(5) \approx E_4[16]$, $SO(10) \approx E_5[17]$ and the exceptional group $E_6[18]$ are the respective Coxeter-Weyl groups $W(A_4)$, $W(D_5)$, and $W(E_6)$. It is expected that some of the Coxeter-Weyl groups with a Coxeter number h may also play an important role in the study of the quasicrystallography. The argument is based on the following line of thought.

Any Coxeter group with a Coxeter number h has a maximal dihedral subgroup D_h of order 2h which acts in a certain Coxeter plane. (It is unfortunate that the same notation is also used for the Coxeter-Weyl group $W(D_n)$). In two recent papers [19-20] we have proposed that any quasicrystallographic structure with h-fold symmetry can be determined by projections of the higher dimensional lattices onto the relevant Coxeter planes. The Coxeter groups are naturally characterized by some integers known as Coxeter exponents [8-11]. In this paper we study the general structure of the root lattice of the affine Coxeter group $W_a(B_n)$. It is the simple cubic lattice in nD Euclidean space with the point symmetry determined by the Coxeter-Weyl group $W(B_n)$ of order $2^n n!$. The projection of the 5D cubic lattice onto a plane and the projection of 6D cubic lattice into a 3D subspace have been studied earlier without using Coxeter group techniques [12, 21]. Projections of some 4D root lattices have been also studied earlier [22-24].

The group $W(B_n)$ itself can be regarded as an extension of the elementary abelian group 2^n by its permutation group S_n . The paper is organized as follows. In Section 2 we study

the general structure of the Coxeter-Weyl group $W(B_n)$ with some emphasis on its maximal subgroups which could be useful for the projections of the hypercubic lattices. Section 3 deals with the study of the rank 3 subgroups of the Coxeter-Weyl groups $W(B_4)$, $W(B_5)$, and $W(B_6)$ and projections of some of their polytopes into 3D Euclidean spaces with different residual symmetries. The projection of the Voronoi cell of a higher dimensional lattice plays a crucial role in the description of the quasicrystallographic structures in 3D and 2D. Its structure for the $W(B_n)$ lattices will be pointed out. Section 4 is devoted to the projection techniques of the lattices onto the Coxeter planes and the projection of the 6D cubic lattice into 3D subspace with icosahedral symmetry. Our predictions are compared with experimental models in Section 5 and some conclusive remarks are added.

2. The Coxeter-Weyl group $W(B_n)$ and its Maximal Subgroups

The classification of the Coxeter-Weyl groups is well known [8-11]. It includes an infinite series of crystallographic groups A_n , B_n , C_n , D_n , and a finite number of crystallographic exceptional groups G_2 , F_4 , E_6 , E_7 , E_8 . In addition to the above crystallographic groups there are an infinite number of noncrystallographic dihedral Coxeter groups $I_2(h)$ ($h \ge 5$, $h \ne 6$) and the two rank-3 and rank-4 noncrystallographic Coxeter groups $W(H_3)$ and $W(H_4)$ respectively. In this section we will be interested in the group theoretical structures of the Coxeter-Weyl group $W(B_n)$ of rank n. It is represented by the Coxeter-Dynkin diagram shown in Figure 1.

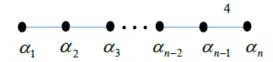


Figure 1: Coxeter-Dynkin diagram of the Coxeter-Weyl group $W(B_n)$

From left to right the nodes denote the long simple roots α_i (i = 1, 2, ..., n - 1) with norm $\sqrt{2}$ and the last simple root α_n is the short root with norm 1. They represent linearly independent vectors in *n*-dimensional Euclidean space. Angle between any two adjacent simple roots with norm $\sqrt{2}$ is 120° and the angle between the last two simple roots is 135° . Any two roots, not adjacent, are orthogonal to each other. The nodes also denote the reflection generators r_i whose action on an arbitrary vector Λ in the *n*-dimensional Euclidean space is given by

$$r_i \Lambda = \Lambda - \frac{2(\Lambda, \alpha_i)}{(\alpha_i, \alpha_i)} \alpha_i \quad . \tag{1}$$

It is useful to work in the dual space of the root space represented by the weight vectors ω_i defined by $(\omega_i, \frac{2\alpha_j}{(\alpha_j, \alpha_j)}) = \delta_{ij}$. When the direct space is associated with the root space the reciprocal lattice is associated with the weight space. The Cartan matrix of the root space (Gram matrix) and the metric tensor in the dual space are defined respectively by

$$A_{ij} = \frac{2(\alpha_i, \alpha_j)}{(\alpha_j, \alpha_j)}, \quad G_{ij} = (\omega_i, \omega_j) = (A^{-1})_{ij} \frac{(\alpha_j, \alpha_j)}{2} \quad .$$

$$(2)$$

Let l_i (i = 1, 2, ..., n) be the set of orthonormal vectors $(l_i, l_j) = \delta_{ij}$ in *n*-dimensional Euclidean space. The simple roots of $W(B_n)$ can be written as

$$\alpha_1 = l_1 - l_2, \alpha_2 = l_2 - l_3, \dots, \alpha_{n-1} = l_{n-1} - l_n, \alpha_n = l_n \quad . \tag{3}$$

The root system consists of two sets, one set with 2n short roots $\pm l_i$ and the other with 2n(n-1) long roots $\pm l_i \pm l_j$ ($i \neq j$). Reflection generators r_i act on the unit vectors as follows

$$r_1: l_1 \leftrightarrow l_2, r_2: l_2 \leftrightarrow l_3, \dots, r_{n-1}: l_{n-1} \leftrightarrow l_n, r_n: l_n \to -l_n.$$

$$\tag{4}$$

The generators r_i generate the Coxeter-Weyl group $W(B_n)$. Equation (4) implies that the reflection generators leave the other unit vectors (not shown) invariant. The weight vectors can be determined from $\omega_i = (A^{-1})_{ij} \alpha_j$ as

$$\omega_{1} = l_{1}, \omega_{2} = l_{1} + l_{2}, \dots, \omega_{n-1} = l_{1} + l_{2} + \dots + l_{n-1}, \omega_{n} = \frac{1}{2}(l_{1} + l_{2} + \dots + l_{n}).$$
(5)

Any highest weight vector [25] in the weight space can be written as $\Lambda = a_1 \omega_1 + a_2 \omega_2 + \dots + a_n \omega_n \equiv (a_1, a_2, \dots, a_n)$ with integer coefficients $a_i \ge 0$. We will delete

the commas between the integers as long as an integer does not exceed 9. An orbit of Coxeter-Weyl $W(B_n)$ will be Λ under the group denoted by $W(B_n)\Lambda \equiv (a_1a_2...a_n)_{B_n}$. With this notation, e.g., the orbits $(100...0)_{B_n} = \pm l_i$ and $(010...0)_{B_i} = \pm l_i \pm l_j, (i \neq j)$ represent the sets of short roots and long roots respectively. The orbit $(00...01)_{B_n} = \frac{1}{2} (\pm l_1 \pm l_2 \pm \cdots \pm l_n)$ represents the vertices of a cube in *n*dimensional Euclidean space. Before we discuss the maximal subgroups of the group $W(B_n)$ we point out that the same Coxeter-Weyl group defines another Coxeter-Dynkin diagram C_n where the short and long roots are represented by the roots $\alpha_1 = l_1 - l_2, \alpha_2 = l_2 - l_3, \dots, \alpha_{n-1} = l_{n-1} - l_n, \alpha_n = 2l_n$. Here the short and long roots of $W(B_n)$ are interchanged but the symmetry group is the same as defined in (4). Certain maximal subgroups of $W(B_n)$ can be useful in the study of quasicrystals. One of the maximal subgroup of $W(B_n)$ is the Coxeter-Weyl group $W(D_n)$ with the Coxeter-Dynkin diagram given in Figure 2. It consists of only long roots of norm $\sqrt{2}$.

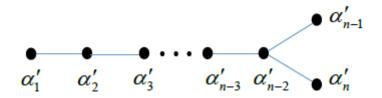


Figure 2: Coxeter-Dynkin diagram of $W(D_n)$

The group $W(D_n)$ is a maximal subgroup with an order of $2^{n-1}n!$ in the group $W(B_n)$ with an index 2. Denote by r'_i the reflection generators of $W(D_n)$ and the simple roots by

$$\alpha_1' = l_1 - l_2, \alpha_2' = l_2 - l_3, \dots, \alpha_{n-1}' = l_{n-1} - l_n, \alpha_n' = l_{n-1} + l_n.$$
(6)

The first *n*-1 simple roots are identical to the simple roots of $W(B_n)$ except the last one. The generators of $W(D_n)$ transform the unit vectors as in (4) but the last generator differs in its action

$$r_1': l_1 \leftrightarrow l_2, r_2': l_2 \leftrightarrow l_3, \dots, r_{n-1}': l_{n-1} \leftrightarrow l_n, r_n': l_{n-1} \leftrightarrow -l_n,$$
(7)

This implies that one can identify $r_i' = r_i$, for (i = 1, 2, ..., n - 1) and we note that $r_n' = r_n r_{n-1} r_n$. The Coxeter-Dynkin diagram of $W(D_n)$ has a diagram symmetry $\gamma : \alpha'_{n-1} \leftrightarrow \alpha'_n$ which transforms $\gamma : l_n \rightarrow -l_n$ leaving the other unit vectors invariant and it can be identified with r_n . Therefore the automorphism group of D_n is $Aut(D_n) \approx W(D_n) : \mathbb{Z}_2 \approx W(B_n)$ where the group \mathbb{Z}_2 is generated by γ . We note that there is one exception to this general result: the automorphism group of D_4 is larger than $W(B_4)$ and it is the group $Aut(D_4) \approx W(F_4)$. We also note that some of the orbits of $W(D_n)$ and the orbits of $W(B_n)$ have identical number of vertices

$$\left| (10...0)_{D_n} \right| = \left| (10...0)_{B_n} \right|, \left| (010...0)_{D_n} \right| = \left| (010...0)_{B_n} \right|,$$

$$\dots, \left| (00...1000)_{D_n} \right| = \left| (00...1000)_{B_n} \right|$$

$$(8)$$

The orbit $(00...01)_{B_n}$ is the union of two orbits of $W(D_n)$,

$$(00...1)_{B_n} = (00...10)_{D_n} \cup (00...01)_{D_n}.$$
(9)

The group $W(B_n)$ admits the group $W(B_{n-1})$ and $W(A_{n-1})$ as maximal subgroups. One of the interesting maximal subgroup of $W(B_n)$ is the dihedral group $W(I_2(h)) \approx D_h$ of order 2*h*. Dihedral group D_h plays an important role in the study of 2D quasicrystals with h-f old symmetry. The argument goes as follows. The simple roots of $W(B_n)$ decompose in such a way that the corresponding reflection generators $r_1, r_3, ..., r_{n-1}$ commute pairwise as well as do the set $r_2, r_4, ..., r_n$ for even *n*. A similar decomposition

done for odd n. Define now the generators R_1 and R_2 by can be $R_1 = r_1 r_3 \dots r_{n-1}$ and $R_2 = r_2 r_4 \dots r_n$ [26]. It is easy to show that the generators R_1 and R_2 act as reflections on the simple roots of the Coxeter diagram $I_2(h)$ and the Coxeter element R_1R_2 represents a rotation of order h in the plane spanned by the simple roots [27] of the Coxeter-Dynkin diagram $I_2(h)$. The integers m_i of the Coxeter exponents $m_i \frac{\pi}{h} (i = 1, 2, ..., n)$ with $m_i = 1, 3, 5, ..., 2n - 1$ and the Coxeter number h = 2n [8-11] are useful in determination of the Coxeter plane in which one can have quasicrystallographic point symmetry of the projected set of points. The eigenvalues of the Cartan matrix in (2) can be written simply $\lambda_i = 2[1 - \cos(m_i \frac{\pi}{h})]$ [8]. To study the quasicrystallography the plane determined by the eigenvectors corresponding to the pair of eigenvalues $2[1-\cos(m_i\frac{\pi}{h})]$, $2[1-\cos((h-m_i)\frac{\pi}{h})]$ is of interest. One can choose a convenient set of orthogonal unit vectors obtained from the eigenvectors of the Cartan matrix [19-20]

$$\hat{x}_{i} = \frac{1}{\sqrt{h\lambda_{i}}} \sum_{j} \frac{2\alpha_{j}}{(\alpha_{j}, \alpha_{j})} X_{ji}$$
(10)

where \vec{X}_i is the eigenvector of the Cartan matrix given in (2) corresponding to the eigenvalue λ_i with normalization where the last components of the eigenvectors all equal 1. The simple roots β_i , β_{n+1-i} of the dihedral group $I_2(\frac{h}{m_i})$,

$$\beta_{i} = \sqrt{2} [\sin(\frac{m_{i}\pi}{2h})\hat{x}_{i} + \cos(\frac{m_{i}\pi}{2h})\hat{x}_{n+1-i}],$$

$$\beta_{n+1-i} = \sqrt{2} [\sin(\frac{m_{i}\pi}{2h})\hat{x}_{i} - \cos(\frac{m_{i}\pi}{2h})\hat{x}_{n+1-i}], (i = 1, 2, ..., \frac{n}{2})$$
(11)

determine the Coxeter plane in which the generators R_1 and R_2 act like reflection generators on the simple roots β_i , β_{n+1-i} .

The root lattice of $W(B_n)$ is the simple cubic lattice which is invariant under the affine Coxeter group $W_a(B_n)$ that can be generated by adding a generator r_0 to the set of generators of the group $W(B_n)$. The generator r_0 represents a reflection with respect to the hyperplane bisecting the highest long root $\tilde{\alpha} = \omega_2 = l_1 + l_2$. Its action on an arbitrary vector is a translation $r_0 : \Lambda \to \Lambda + \tilde{\alpha}$. A general vector of the root lattice then will be given by $p = b_1\alpha_1 + b_2\alpha_2 + \dots + b_n\alpha_n$, $b_i \in \mathbb{Z}$ which can also be written in the weight space as $p = a_1\omega_1 + a_2\omega_2 + \dots + 2a_n\omega_n$, $a_i \in \mathbb{Z}$. This indicates that a general vector of the lattice is the linear combinations of the unit vectors l_i with integer coefficients. This also implies that the root lattice of $W(B_n)$ is generated by its short roots. The primitive cell of the lattice can be chosen as the cube with the vertices

$$0, l_i, l_i + l_j (i < j), l_i + l_j + l_k (i < j < k), \dots, l_i + l_j + \dots + l_k (i < j < \dots < k).$$
(12)

There are 2^n such cubes sharing the origin as a vertex. The Voronoi cells around the lattice points are congruent polytopes tiling the *n*-dimensional Euclidean space. The Voronoi cells of lattices are important in the theory of coding [28]. We denote the Voronoi cell around the origin by V(0) and its structure is important for the canonical projection (strip projection, or cut and project technique) of the lattice points onto the Coxeter plane. Vertices of the Voronoi polytope V(0) can be determined as the intersection of the hyperplanes surrounding the origin. They are the hyperplanes determined as the orbits of the fundamental weights

$$\frac{\omega_1}{2} = \frac{l_1}{2}, \frac{\omega_2}{2} = \frac{l_1 + l_2}{2}, \dots, \frac{\omega_{n-1}}{2} = \frac{l_1 + l_2 + \dots + l_{n-1}}{2}, \omega_n = \frac{1}{2}(l_1 + l_2 + \dots + l_n).$$
(13)

The Voronoi polytope V(0) is then a cube around the origin with the vertices [29-30]

$$(00...01)_{B_n} = \frac{1}{2} (\pm l_1 \pm l_2 \cdots \pm l_n).$$
(14)

Before we proceed further we emphasize here that the lattices generated by the affine Coxeter-Weyl group $W_a(C_n)$ are identical to the root and weight lattices of the Coxeter-Weyl group $W_a(D_n)$ [28] since the short roots of $W(C_n)$ are identical to the root system of the group $W_a(D_n)$. The group $Aut(D_n) \approx W(B_n)$ should be taken into account when the point symmetry of the two lattices is of concern. Therefore in an *n*-dimensional Euclidean space with n > 3 one can construct five different lattices with affine Coxeter-Weyl groups, two for $W_a(A_n)$, two for $W_a(D_n)$, and one simple cubic lattice described by $W_a(B_n)$. Of course if *n* coincides with the rank of the exceptional groups the number of lattice will be more than 5. We have to determine the components of a lattice vector in the Coxeter planes defined by the pairs of unit vectors $(\hat{x}_1, \hat{x}_n), (\hat{x}_2, \hat{x}_{n-1}), \dots$ Note that for odd n one of the unit vectors is unpaired which represents the direction orthogonal to all Coxeter planes. The representation of the generators R_1 and R_2 of the dihedral subgroup can be put into block-diagonal matrices with 2×2 and/or 1×1 matrix entries. Some of the planes may display the crystallographic symmetries rather than the quasicrystallographic symmetries depending on the values of the Coxeter exponents m_i . The component of the simple cubic lattice vector in the basis of \hat{x}_i is given by

$$p_{i} = \frac{1}{\sqrt{h\lambda_{i}}} (\sum_{j=1}^{n-1} a_{j} X_{ji} + 2a_{n}), \ a_{i} \in \mathbb{Z}.$$
(15)

This preliminary introduction on the hypercubic lattice and its symmetry group will be useful in the following chapters where we study the 8-fold, 5-fold, 10-fold, and 12-fold symmetric quasicrystal structures induced by the projections of the lattices B_4 , B_5 , and B_6 .

3. The Coxeter-Weyl groups $W(B_4)$, $W(B_5)$, $W(B_6)$ and projections of their polytopes into 3D subspaces

The projected copies, in 3D space, of the Voronoi cells of the root lattices of the Coxeter-Weyl groups $W(B_4)$, $W(B_5)$, and $W(B_6)$ are the rhombic dodecahedron, rhombic icosahedron, and rhombic triacontahedron respectively. This is quite well known in the literature but has never been presented in a systematic way. A similar work, not in the context of the affine Coxeter groups, has been studied by Kramer [31].

3.1 The Coxeter-Weyl group $W(B_4)$ and projection of its fundamental polytopes into a 3D subspace with octahedral symmetry

In the study of representations of the Lie groups the weight vectors ω_i (i = 1, 2, ..., n) play an important role and are called fundamental weights. Hereafter we will call those polytopes obtained as the orbits of the fundamental weights as the fundamental polytopes. The vertices of the fundamental polytopes of the group $W(B_4)$ are given by

$$(1000)_{B_4} = \pm l_i,$$

$$(0100)_{B_4} = \pm l_i \pm l_j \ (i \neq j),$$

$$(0010)_{B_4} = \pm l_i \pm l_j \pm l_k \ (i \neq j \neq k),$$

$$(0001)_{B_4} = \frac{1}{2} (\pm l_1 \pm l_2 \pm l_3 \pm l_4), \ i, j, k = 1, 2, 3, 4.$$

$$(16)$$

These are well known 4D polytopes with 4D cubic symmetry. The first one represents the short roots of $W(B_4)$ which constitutes a 4D octahedron with 8 vertices whose facets (3-faces) are tetrahedra. The second polytope consists of 24 long roots as vertices and is known as the 24-cell with octahedral facets. Its full symmetry is the Coxeter-Weyl group $W(F_4)$ which embeds $W(B_4)$ as a subgroup with index 3. The third polytope with 32 vertices has two types of facets: tetrahedra and truncated octahedra. The last one is the 4D cube with 16 vertices consisting of the cubic facets.

The subspace we are interested in here is a 3D Euclidean space with the octahedral symmetry represented by the Coxeter-Weyl group $W(B_3)$ of order 48. Let us recall the isomorphism $W(B_3) \approx Aut(D_3) \approx Aut(A_3) = W(A_3) : \mathbb{Z}_2$. Here one can choose the tetrahedral symmetry as the Coxeter-Weyl group $W(A_3) = \langle r_1, r_2, r_3 \rangle$. The Dynkin diagram symmetry \mathbb{Z}_2 generated by γ which permutes the unit vectors as $l_1 \leftrightarrow l_3$ and $l_2 \leftrightarrow l_4$ extends the group to the octahedral symmetry. Using γ and (4) for the actions of

the generators r_1, r_2 , and r_3 it is clear that the vector $\frac{1}{2}(l_1 + l_2 + l_3 + l_4)$ is invariant under the octahedral group. To describe the 3D Euclidean space where the octahedral group acts as the symmetry group, it is convenient to introduce a new set of orthonormal vectors defined by

$$t_{0} = \frac{1}{2}(l_{1} + l_{2} + l_{3} + l_{4}), t_{1} = \frac{1}{2}(l_{1} - l_{2} + l_{3} - l_{4}),$$

$$t_{2} = \frac{1}{2}(-l_{1} + l_{2} + l_{3} - l_{4}), t_{3} = \frac{1}{2}(l_{1} + l_{2} - l_{3} - l_{4}).$$
(17)

When the vectors in (16) are expressed in terms of the vectors t_0, t_1, t_2 , and t_3 it will be simpler to identify the 3D vertices of the 4D polytopes. The 4D octahedron projects onto a cube in 3D with the vertices $\frac{1}{2}(\pm t_1 \pm t_2 \pm t_3)$. The 24-cell projected into the 3D space represents two octahedra as well as one cuboctahedron. The polytope with 32 vertices is projected into one cube and two truncated tetrahedra. Under the octahedral symmetry the union of two truncated tetrahedra forms a non-regular polyhedron with 24 vertices. Its faces are made of equilateral triangles, squares and rectangles.

The polytope $(0001)_{B_4}$ is more interesting since it constitutes the Voronoi cell of the 4D cubic lattice. Two vectors $\pm \frac{1}{2}(l_1 + l_2 + l_3 + l_4)$ from the set are projected to the origin. When expressed in terms of the unit vectors t_0, t_1, t_2 , and t_3 and the component of an arbitrary vector along t_0 is deleted they will decompose under the octahedral group as two orbits, one with the vertices $(\pm t_1, \pm t_2, \pm t_3)$ representing the vertices of an octahedron and the other with vertices $\frac{1}{2}(\pm t_1 \pm t_2 \pm t_3)$ representing a cube. Union of these two orbits represents a rhombic dodecahedron [32] with 14 vertices as shown in Figure 3.



Figure 3: The rhombic dodecahedron

3.2 The Coxeter-Weyl group $W(B_5)$ and projection of its fundamental polytopes into 3D subspace with $W(H_2) \times C_2 \approx D_{5d}$ symmetry

One of the fundamental orbits of the group $W(B_5)$ is the polytope $(10000)_{B_5} = \pm l_i$ (i = 1, 2, ..., 5) which represents an octahedron in 5D Euclidean space whose facets are 5-cells (4-simplexes). We will see that when it is projected into a 3D space it represents a pentagonal antiprism where the subgroup $W(H_2) \times C_2 \approx D_{5d}$ acts as a point group. To understand this better we have to define a new set of orthonormal vectors \hat{x}_i (i = 1, 2, ..., 5). The first four unit vectors \hat{x}_i (i = 1, 2, ..., 4) is obtained by using the eigenvectors of the Cartan matrix of $W(A_4)$ and the fifth vector is chosen to be orthogonal to the rest [33]

$$\hat{x}_{1} = \frac{1}{\sqrt{2(2+\sigma)}} (\alpha_{1} + \tau \alpha_{2} + \tau \alpha_{3} + \alpha_{4}),$$

$$\hat{x}_{2} = \frac{1}{(2+\sigma)\sqrt{2}} (\alpha_{1} - \sigma \alpha_{2} + \sigma \alpha_{3} - \alpha_{4}),$$

$$\hat{x}_{3} = \frac{1}{\sqrt{2(2+\tau)}} (\alpha_{1} + \sigma \alpha_{2} + \sigma \alpha_{3} + \alpha_{4}),$$

$$\hat{x}_{4} = \frac{1}{(2+\tau)\sqrt{2}} (\alpha_{1} - \tau \alpha_{2} + \tau \alpha_{3} - \alpha_{4}),$$

$$\hat{x}_{5} = \frac{1}{\sqrt{5}} (\alpha_{1} + 2\alpha_{2} + 3\alpha_{3} + 4\alpha_{4} + 5\alpha_{5}).$$
(18)

The unit vectors l_i can be expressed as a linear combination $l_i = \sum_{j=i}^{3} b_{ij} \hat{x}_j$ where the matrix *B* is given by

$$B = \frac{1}{\sqrt{10}} \begin{pmatrix} a & \tau & b & -\sigma & \sqrt{2} \\ b & \sigma & -a & -\tau & \sqrt{2} \\ b & \sigma & -a & -\tau & \sqrt{2} \\ 0 & -2 & 0 & 2 & \sqrt{2} \\ -b & \sigma & a & -\tau & \sqrt{2} \\ -a & \tau & -b & -\sigma & \sqrt{2} \end{pmatrix},$$

$$a = \sqrt{2 + \tau}, \ b = \sqrt{2 + \sigma}, \ \tau = \frac{1 + \sqrt{5}}{2}, \ \sigma = \frac{1 - \sqrt{5}}{2}.$$
(19)

For their relevance to the projection technique of the 5D lattice, we now discuss the projections of only two polytopes $(10000)_{B_5} = \pm l_i \ (i = 1, 2, ..., 5)$, and $(00001)_{B_5} = \frac{1}{2} (\pm l_1 \pm l_2 \pm l_3 \pm l_4 \pm l_5)$ into the 3D space described by the symmetry group $W(H_2) \times C_2 \approx D_{5d}$. The other fundamental polytopes lead to some quasiregular polyhedra in 3D space and is not of particular interest here. The group D_{5d} is generated by the group elements $R_1 = r_1 r_3$, $R_2 = r_2 r_4$ and $R_3 = (r_1 r_2 r_3 r_4 r_5)^5$. Here R_1 and R_2 generate

the dihedral group $W(H_2) \approx D_5$ of order 10 and $R_3 = -I$ where I is the 5×5 unit matrix in the l_i basis. The center of the group $W(B_5)$ is represented by the elements $C_2 = \{I, -I\}$ and therefore it commutes with all the elements of the group. To choose a subspace 3D there are two options; either the space spanned by $(\hat{x}_1, \hat{x}_4, \hat{x}_5)$ or $(\hat{x}_2, \hat{x}_3, \hat{x}_5)$. Let us choose the 3D space defined by the first set of unit vectors. The set of vectors $\pm l_i$ form a single orbit under the group D_{5d} . The polytope $(10000)_{B_s} = \pm l_i$ projected into 3D space represents a pentagonal antiprism as shown in Figure 4.



Figure 4: The pentagonal antiprism

The polytope $(00001)_{B_5} = \frac{1}{2}(\pm l_1 \pm l_2 \pm l_3 \pm l_4 \pm l_5)$ represents the Voronoi cell of the 5D cubic lattice. The 32 vertices decompose under the group D_{5d} as 32 = 2 + 10 + 20. The first orbit of size 2 is represents the vectors $\pm \frac{1}{2}(l_1 + l_2 + l_3 + l_4 + l_5)$. Each vector is invariant under the dihedral group D_5 but changed to each other under the elements of the center C_2 . The next orbit of size 10 consists of the vectors $\lim_{t \to 0} \frac{1}{2}(-l_1 + l_2 + l_3 + l_4 + l_5)$ with one or four negative signs. They also constitute a pentagonal antiprism like the one in Figure 4. The orbit of size 20 consists of the vectors of with two negative and three negative signs. The union of two orbits 2+20 constitutes a rhombic icosahedron as shown in Figure 5.



Figure 5: The rhombic icosahedron with the symmetry D_{5d}

3.3 The Coxeter-Weyl group $W(B_6)$ and projections of some of its fundamental polytopes into 3D subspace with $W(H_3) \approx I_b$ symmetry

The icosahedral symmetry is the one which describes some quasicrystal structures in 3D. Here we first discuss how the icosahedral symmetry, the Coxeter group $W(H_3) \approx I_h$, can be obtained as a subgroup of the Coxeter-Weyl group $W(B_6)$. We have already discussed in Section 2 that one of the maximal subgroup of the group $W(B_n)$ is the group $W(D_n)$. Our interest is then the Coxeter-Weyl group $W(D_6)$. We introduce the generators $R_1 = r_1'r_5'$, $R_2 = r_2'r_4'$, and $R_3 = r_3'r_6'$. They generate the Coxeter group $W(H_3)$ [34-36]. Note that in terms of the generators of the group $W(B_6)$ they can be written as $R_1 = r_1r_5$, $R_2 = r_2r_4$, and $R_3 = r_3r_6r_5r_6$. They satisfy the relations

$$R_1^{2} = R_2^{2} = R_3^{2} = (R_1 R_3)^{2} = (R_1 R_2)^{3} = (R_2 R_3)^{5} = 1$$
(20)

leading the usual generation relations of the icosahedral group $W(H_3) \approx A_5 \times C_2 = I_h$. The generators of the icosahedral group are 6×6 matrices in the space of orthonormal vectors l_i and constitute a reducible representation of the icosahedral group. They can be transformed into block-diagonal forms of 3×3 matrices which act on two sets of orthonormal vectors $(\hat{x}_1, \hat{x}_2, \hat{x}_3)$ and $(\hat{x}_1', \hat{x}_2', \hat{x}_3')$. Each block represents a different 3×3 irreducible matrix representation.

The block-diagonal form of the generators of the Coxeter group $W(H_3)$ induces the relation

$$\begin{pmatrix} l_1 \\ l_2 \\ l_3 \\ l_4 \\ l_5 \\ l_6 \end{pmatrix} = \frac{1}{\sqrt{2(2+\tau)}} \begin{pmatrix} -1 & -\tau & 0 & -\tau & 1 & 0 \\ 1 & -\tau & 0 & \tau & 1 & 0 \\ 0 & -1 & -\tau & 0 & -\tau & 1 \\ 0 & -1 & \tau & 0 & -\tau & -1 \\ -\tau & 0 & -1 & 1 & 0 & -\tau \\ \tau & 0 & -1 & -1 & 0 & -\tau \end{pmatrix} \begin{pmatrix} \hat{x}_1 \\ \hat{x}_2 \\ \hat{x}_3 \\ \hat{x}_1' \\ \hat{x}_2' \\ \hat{x}_3' \\ \hat{x}_1' \\ \hat{x}_3' \\ \hat{x}_3' \end{pmatrix} .$$
 (21)

Before proceeding further we note that one can also construct the generators of the Coxeter group $W(H_3)$ as $R_1 = r_1 r_6 r_5 r_6$, $R_2 = r_2 r_4$, and $R_3 = r_3 r_5$ which results from the Dynkin diagram symmetry of D_6 . Therefore two icosahedral groups are conjugate to each other in the group $Aut(D_6) \approx W(B_6)$.

For projection into 3D space one can use either the first three components or the last three components of the unit vectors l_i . Now we discuss the projections of certain $W(B_6)$ polytopes into 3D space with a residual icosahedral symmetry. The polytope with 12 vertices $(100000)_{B_6} = \pm l_i$ are the short roots of the group $W(B_6)$ representing the

vertices of a 6D octahedron. The projected copy in 3D space turns out to be an icosahedron represented by the vectors of norm $\frac{1}{\sqrt{2}} \approx 0.707$ as shown in Figure 6.



Figure 6: An icosahedron projected from the 6D octahedron $(100000)_{B_c}$

The long roots of the group $W(B_6)$ are the vertices of the polytope $(010000)_{B_6}$ which are given by the 60 vectors $(010000)_{B_6} = \pm l_i \pm l_j \ (i \neq j)$. When they are projected into 3D space they represent two copies of icosidodecahedra with 30 vertices each, one copy is expanded with respect to the other by a factor of τ . Their actual norms in 3D are $\sqrt{\frac{2}{2+\tau}} \approx 0.743$ and $\sqrt{\frac{2}{2+\sigma}} \approx 1.203$. The icosidodecahedron is a polyhedron with 30 vertices, 32 faces (20 triangles+12 pentagons) and 60 edges. One of the icosidodecahedron is depicted in Figure 7.



Figure 7: Icosidodecahedron projected from the 6D polytope $(010000)_{B_c}$

The polytope $(000001)_{B_6} = \frac{1}{2} (\pm l_1 \pm l_2 \pm l_3 \pm l_4 \pm l_5 \pm l_6)$ represents the Voronoi cell of the 6D cubic lattice with 64 vertices. They decompose into sets with even (-) sign and odd (-) sign representing two orbits of $W(D_6)$ as mentioned in Section 2. We will explicitly demonstrate that each orbit of $W(D_6)$ with 32 vertices decomposes as 32 = 20 + 12. Normally, the orbits of size 20 and 12 represent a dodecahedron and an icosahedron

respectively. However, as we will discuss below, the situation is here such that the dodecahedron (orbit I) and icosahedron (orbit III) form a rhombic triacontahedron, a Catalan solid dual to the icosidodecahedron [32]. The union of the icosahedron (orbit II) and dodecahedron (orbit IV) represents a star dodecahedron. Below we give explicit decomposition of the vertices of 6D cube under the Coxeter group $W(H_3)$. The first two orbits are the decomposition of the vertices with even (-) sign of vectors and the next two are the vertices with odd (-) sign.

orbit I: dodecahedron (I)

$$\pm \frac{1}{2}(l_{1}+l_{2}+l_{3}+l_{4}+l_{5}+l_{6}), \pm \frac{1}{2}(l_{1}+l_{2}+l_{3}-l_{4}-l_{5}+l_{6}),$$

$$\pm \frac{1}{2}(-l_{1}+l_{2}+l_{3}-l_{4}+l_{5}+l_{6}), \pm \frac{1}{2}(-l_{1}-l_{2}+l_{3}-l_{4}-l_{5}+l_{6}),$$

$$\pm \frac{1}{2}(-l_{1}-l_{2}-l_{3}-l_{4}+l_{5}+l_{6}), \pm \frac{1}{2}(l_{1}+l_{2}+l_{3}-l_{4}+l_{5}-l_{6}),$$

$$\pm \frac{1}{2}(-l_{1}+l_{2}+l_{3}+l_{4}-l_{5}+l_{6}), \pm \frac{1}{2}(l_{1}-l_{2}+l_{3}-l_{4}+l_{5}+l_{6}),$$

$$\pm \frac{1}{2}(-l_{1}+l_{2}-l_{3}-l_{4}-l_{5}+l_{6}), \pm \frac{1}{2}(-l_{1}-l_{2}+l_{3}-l_{4}+l_{5}+l_{6}),$$

$$\pm \frac{1}{2}(-l_{1}+l_{2}-l_{3}-l_{4}-l_{5}+l_{6}), \pm \frac{1}{2}(-l_{1}-l_{2}+l_{3}-l_{4}+l_{5}-l_{6}).$$
(22a)

orbit II: icosahedron (II)

$$\pm \frac{1}{2}(-l_{1}-l_{2}+l_{3}+l_{4}+l_{5}+l_{6}), \pm \frac{1}{2}(l_{1}-l_{2}-l_{3}-l_{4}-l_{5}+l_{6}),$$

$$\pm \frac{1}{2}(-l_{1}+l_{2}-l_{3}-l_{4}+l_{5}-l_{6}), \pm \frac{1}{2}(-l_{1}-l_{2}+l_{3}+l_{4}-l_{5}-l_{6}),$$

$$\pm \frac{1}{2}(l_{1}-l_{2}-l_{3}+l_{4}+l_{5}+l_{6}), \pm \frac{1}{2}(-l_{1}+l_{2}-l_{3}+l_{4}+l_{5}+l_{6}).$$
(22b)

orbit III: icosahedron (III)

$$\pm \frac{1}{2}(l_{1}+l_{2}+l_{3}+l_{4}+l_{5}-l_{6}), \pm \frac{1}{2}(l_{1}+l_{2}+l_{3}+l_{4}-l_{5}+l_{6}),$$

$$\pm \frac{1}{2}(l_{1}+l_{2}+l_{3}-l_{4}+l_{5}+l_{6}), \pm \frac{1}{2}(-l_{1}+l_{2}+l_{3}-l_{4}-l_{5}+l_{6}),$$

$$\pm \frac{1}{2}(-l_{1}-l_{2}+l_{3}-l_{4}+l_{5}+l_{6}), \pm \frac{1}{2}(l_{1}-l_{2}+l_{3}-l_{4}+l_{5}-l_{6}).$$
(22c)

orbit IV: dodecahedron (IV)

$$\pm \frac{1}{2}(l - l_2 + l_3 - l_4 - l_5 + l_6), \pm \frac{1}{2}(-l_1 + l_2 - l_3 - l_4 + l_5 + l_6),$$

$$\pm \frac{1}{2}(-l_{1}-l_{2}+l_{3}-l_{4}-l_{5}-l_{6}), \pm \frac{1}{2}(-l_{1}-l_{2}-l_{3}+l_{4}+l_{5}+l_{6}),$$

$$\pm \frac{1}{2}(l_{1}-l_{2}-l_{3}-l_{4}-l_{5}-l_{6}), \pm \frac{1}{2}(-l_{1}+l_{2}+l_{3}-l_{4}+l_{5}-l_{6}),$$

$$\pm \frac{1}{2}(-l_{1}-l_{2}+l_{3}+l_{4}-l_{5}+l_{6}), \pm \frac{1}{2}(l_{1}-l_{2}-l_{3}-l_{4}+l_{5}+l_{6}),$$

$$\pm \frac{1}{2}(-l_{1}+l_{2}-l_{3}-l_{4}-l_{5}-l_{6}), \pm \frac{1}{2}(-l_{1}-l_{2}+l_{3}+l_{4}+l_{5}-l_{6}).$$
(22d)

To see why they represent dodecahedra and icosahedra we just replace the vectors l_i by their first three components in (21). However when we take the union of orbit I and orbit III we obtain the rhombic triacontahedron [32] as shown in Figure 8. The orbit II and the orbit IV form a dodecahedral star which is depicted in Figure 9.



Figure 8: The rhombic triacontahedron obtained as part of the projection of 6D cube




Figure 9: The dodecahedral star projected from 6D cube

The vectors representing the vertices of the icosahedra and dodecahedra have the following norms in decreasing order:

$$N(\text{icosahedron III}) = \frac{\tau}{\sqrt{2}} \approx 1.144, \ N(\text{dodecahedron I}) = \sqrt{0.3(2+\tau)} \approx 1.042,$$

$$N(\text{dodecahedron IV}) = \sqrt{0.3(2+\sigma)} \approx 0.644, \ N(\text{icosahedron II}) = \frac{-\sigma}{\sqrt{2}} \approx 0.438.$$
(23)

These are exactly the same results obtained earlier by Conway and Knowles [37] without referring to the overall group structure of the B_6 lattice. Note also that

$$N(\text{icosahedron III})/N(\text{icosahedron II}) = \tau^{2},$$

$$N(\text{dodecahedron I})/N(\text{dodecahedron IV}) = \tau.$$
(24)

Since the icosahedron obtained from the short roots has a norm 0.707 these three icosahedra follow the ratio: $(1:\tau:\tau^2)$ up to an overall scale factor. We also note in passing that the vectors $\pm l_i$, when projected into 3D subspace, form rhombohedra when taken in groups of three. For example the sets of vectors (l_1, l_2, l_3) and (l_4, l_5, l_6) form an acute and an obtuse rhombohedra respectively as shown in Figure 10.




Figure 10. The acute and obtuse rhombohedra generated by the vectors l_i

4. Projections of the lattices of the Coxeter-Weyl groups $W(B_4)$, $W(B_5)$, and $W(B_6)$ into subspaces

The technique which we developed for the projection of the polytopes now can be applied to the lattice points. We will study each case separately. We decompose the nD space into two subspaces E_{II} and E_{\perp} where E_{II} represents the subspace into which the lattice points to be projected and the subspace E_{\perp} is the complementary orthogonal subspace. The shift of the Voronoi cell V(0) along the space E_{II} creates an open strip and the projection of the Voronoi polytope into the subspace E_{\perp} determines a region K. It has been shown with a number of examples that the set of lattice points projected from the open strip onto the subspace E_{II} determines a quasicrystallographic structure provided the subspaces admit the noncrystallographic groups as the symmetry groups [38-40]. We will discuss the applications of this procedure in the flowing subsections.

4.1 Projection of the lattice points of B_4 **into a 2D space**

We will show here that the projected set of lattice points display a quasicrystal with 8-fold symmetry. The components of a lattice vector $p = a_1\omega_1 + a_2\omega_2 + a_3\omega_3 + 2a_4\omega_4, a_i \in \mathbb{Z}$ along the unit vectors \hat{x}_i are given as follows:

$$p_{1} = \frac{1}{2\sqrt{2(2-\sqrt{2}+\sqrt{2})}} (\sqrt{2-\sqrt{2}a_{1}} + \sqrt{2}a_{2} + \sqrt{2}+\sqrt{2}a_{3} + 2a_{4})$$

$$p_{4} = \frac{1}{2\sqrt{2(2+\sqrt{2}+\sqrt{2})}} (-\sqrt{2-\sqrt{2}a_{1}} + \sqrt{2}a_{2} - \sqrt{2}+\sqrt{2}a_{3} + 2a_{4})$$

$$p_{2} = \frac{1}{2\sqrt{2(2-\sqrt{2}-\sqrt{2})}} (-\sqrt{2}+\sqrt{2}a_{1} - \sqrt{2}a_{2} + \sqrt{2}-\sqrt{2}a_{3} + 2a_{4})$$

$$p_{3} = \frac{1}{2\sqrt{2(2+\sqrt{2}-\sqrt{2})}} (\sqrt{2}+\sqrt{2}a_{1} - \sqrt{2}a_{2} - \sqrt{2}-\sqrt{2}a_{3} + 2a_{4})$$
(25)

Let us assume that $E_{II} = (\hat{x}_1, \hat{x}_4)$ and $E_{\perp} = (\hat{x}_2, \hat{x}_3)$. When the Voronoi cell $V(0) = (0001)_{B_4}$ is projected onto the plane $E_{\perp} = (\hat{x}_2, \hat{x}_3)$ it determines a disc of radius $R_0 = Max (p_2^2 + p_3^2)$. This defines a cylinder in the lattice constraining the integers a_i . When the shifted Voronoi cell $V(\omega_4) = (0001)_{B_4} + \omega_4$ is projected into the subspace $E_{\perp} = (\hat{x}_2, \hat{x}_3)$ the components (p_1, p_4) now determines the quasicrystal structure with 8-fold symmetry as shown in Figure 11. The similar structures are obtained in a recent paper [41]. It consists of squares and rhombi with 45⁰ and the region. The quasicrystal structure with 8-fold symmetry was observed in rapidly solidified Cr₅Ni₃Si₂ and V₁₅Ni₁₀Si alloys [42] which can be represented by the quasicrystal structures like in Figure 11.

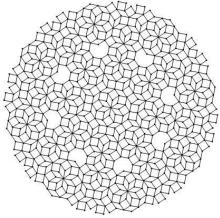


Figure 11: The quasicrystal structure obtained from 4D cubic lattice.

4.2 Projection of the root lattice of *B*₅ **into a 2D subspace**

Projection of the 5D cubic lattice onto a 2D plane with 5-fold symmetry has been discussed earlier [21] with no reference to the Coxeter group $W(B_5)$. As we have pointed out in Section 2, the Coxeter number of the group $W(B_5)$ is 10 and has a dihedral subgroup D_{10} of order 20 with a cyclic subgroup of order 10 leading to a 10-fold symmetry. In this section we will study the projections with both symmetries. The 5-fold symmetric projection of the lattice can be obtained by taking the set of orthogonal vectors (18). given by The components of a general root lattice vector $p = (a_1\omega_1 + a_2\omega_2 + a_3\omega_3 + a_4\omega_4 + 2a_5\omega_5), a_i \in \mathbb{Z}$ can be determined by taking the scalar product of the lattice vector with the unit vectors in (18). Projection of the Voronoi cell V (0) into the space defined by the unit vectors $(\hat{x}_2, \hat{x}_3, \hat{x}_5)$ determines the window **K** which constraints the lattice vectors to be projected onto the plane $(\hat{x_1}, \hat{x_4})$. When the shifted vector $V(\omega_5) = (00001)_{B_5} + \omega_5$ is projected into the subspace $(\hat{x}_2, \hat{x}_3, \hat{x}_5)$ the distribution of the quasicrystallographic lattice structure in the Coxeter plane (\hat{x}_1, \hat{x}_4) is depicted in Figure 12. The \hat{x}_5 direction in this case preserves the translational invariance.

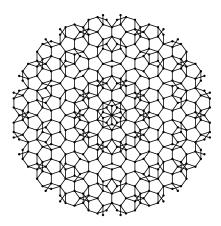


Figure 12: 5-fold symmetric quasicrystal structure from projection of the $W(B_5)$ root lattice

The 10-fold symmetric quasicrystal structure by projection of the root lattice of the group $W(B_5)$ can be obtained by using the orthonormal vectors in (10). The unit vectors in (10) follow the sequence of the Coxeter exponents $m_1 = 1, m_2 = 3, m_3 = 5, m_4 = 7, m_5 = 9$ This sequence implies that each of the pair (\hat{x}_1, \hat{x}_5) and (\hat{x}_2, \hat{x}_4) determines one of the Coxeter plane; the first one can be taken as E_{II} and the second pair as E_{\perp} and the unit vector \hat{x}_3 defines the direction orthogonal to the planes and preserves the translational invariance. The components of the lattice vectors in the planes and the orthogonal direction are given by

$$E_{II} : \begin{cases} p_{1} = \frac{1}{\sqrt{10}\sqrt{2 - \sqrt{2 + \tau}}} \left(-\sigma a_{1} + \sqrt{2 + \sigma} a_{2} + \tau a_{3} + \sqrt{2 + \tau} a_{4} + 2a_{5} \right) \\ p_{5} = \frac{1}{\sqrt{10}\sqrt{2 + \sqrt{2 + \tau}}} \left(-\sigma a_{1} + \sqrt{2 + \sigma} a_{2} + \tau a_{3} - \sqrt{2 + \tau} a_{4} + 2a_{5} \right) \\ p_{2} = \frac{1}{\sqrt{10}\sqrt{2 - \sqrt{2 + \tau}}} \left(-\tau a_{1} - \sqrt{2 + \tau} a_{2} + \sigma a_{3} + \sqrt{2 + \sigma} a_{4} + 2a_{5} \right) \\ p_{4} = \frac{1}{\sqrt{10}\sqrt{2 - \sqrt{2 + \sigma}}} \left(-\tau a_{1} + \sqrt{2 + \tau} a_{2} + \sigma a_{3} - \sqrt{2 + \sigma} a_{4} + 2a_{5} \right) \\ p_{3} = \frac{1}{\sqrt{5}} (a_{1} - a_{3} + a_{5}) \end{cases}$$

$$(26)$$

The quasicrystal structure with 10-fold symmetry from the projection of the root lattice of the Coxeter group $W(B_5)$ is shown in Figure 13.

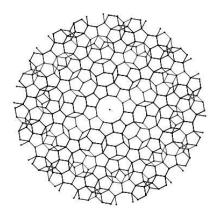


Figure 13: 10-fold symmetric quasicrystal structure from 5D cubic lattice

4.3 Projection of the root lattice of B_6 into 2D and 3D subspaces

The Coxeter number of the group $W(B_6)$ is 12. Therefore it is quite natural to expect a 12-fold symmetric quasicrystal structure in a plane from the projection of the root lattice of the 6D cubic lattice. We have studied projection of the 6D cubic lattice in another publication [19-20] using the formula (10) for the group $W(B_6)$ and obtained the following quasicrystal structure in Figure 14.

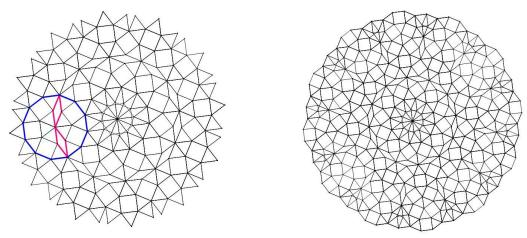


Figure 14: 12-fold symmetric quasicrystal structure from 6D cubic lattice

The Figure 14 shows that the dodecagonal tiling displayed here is different than the usual tiling which is based only on the triangle and square tiles. It also involves rhombi in addition square and triangle tiles. Such a structure has been recently observed in the dodecagonal quasicrystal formation of $BaTiO_3$ [43].

The projection of the 6D cubic lattice into 3D subspace has been discussed in various papers earlier without taking into account the detailed structure of the Coxeter group $W(B_6)[12, 37, 39]$. In Section 3.3 we studied explicitly the icosahedral subgroup $W(H_3)$ of the Coxeter group $W(B_6)$ and showed that the space can be decomposed as E_{II} and E_{\perp} defined by the unit vectors $(\hat{x}_1, \hat{x}_2, \hat{x}_3)$ and $(\hat{x}_1', \hat{x}_2', \hat{x}_3')$ respectively. A general root lattice vector can be written as

$$p = \frac{1}{\sqrt{2(2+\tau)}} [(n_1 + n_2\tau)\hat{x}_1 + (n_3 + n_4\tau)\hat{x}_2 + (n_5 + n_6\tau)\hat{x}_3 + \tau(n_1 + n_2\sigma)\hat{x}_1' + \tau(n_3 + n_4\sigma)\hat{x}_2' + \tau(n_5 + n_6\sigma)\hat{x}_3'], \qquad (27)$$

where the integers n_i are given by

$$n_{1} = -a_{1}, n_{2} = -a_{5}, n_{3} = -(a_{3} + 2a_{4} + 2a_{5} + 2a_{6}),$$

$$n_{4} = -(a_{1} + 2a_{2} + 2a_{3} + 2a_{4} + 2a_{5} + 2a_{6}), n_{5} = -(a_{5} + 2a_{6}), n_{6} = -a_{3}.$$
(28)

A similar formula to (27) involving just the coefficients of the unit vectors \hat{x}_1, \hat{x}_2 , and \hat{x}_3 were obtained earlier from another consideration [44].

The root vectors
$$\beta_i$$
 (*i* = 1, 2, 3) of the Coxeter diagram of W (H₃) can be determined as

$$\beta_1 = -\sqrt{2}\hat{x}_1, \beta_2 = \frac{1}{\sqrt{2}}(\hat{x}_1 + \sigma \hat{x}_2 + \tau \hat{x}_3), \beta_3 = -\sqrt{2}\hat{x}_3.$$
 Note that the pairs of vectors

 $(\beta_1, \beta_3), (\beta_1, \beta_2)$, and (β_2, β_3) determine the 2-fold, 3-fold, and 5-fold symmetry planes respectively. By choosing suitable orthogonal vectors in these planes such as $(\hat{x}_1, \hat{x}_3), (\hat{y}_1, \hat{y}_2)$, and (\hat{z}_1, \hat{z}_2) where

$$\hat{y}_{1} = \frac{1}{2}(-\hat{x}_{1} + \sigma\hat{x}_{2} + \tau\hat{x}_{3}), \hat{y}_{2} = \frac{-1}{2\sqrt{3}}(3\hat{x}_{1} + \sigma\hat{x}_{2} + \tau\hat{x}_{3}),$$

$$\hat{z}_{1} = \frac{1}{2}(\tau\hat{x}_{1} - \hat{x}_{2} + \sigma\hat{x}_{3}), \hat{z}_{2} = \frac{1}{2\sqrt{2+\tau}}(\hat{x}_{1} + \sigma\hat{x}_{2} + (2+\tau)\hat{x}_{3}),$$
(29)

one can project the lattice vectors in (27) onto these planes provided the E_{\perp} components of the vectors remain in the window **K** determined by the projection of the Voronoi cell of the 6D cube.

The distribution of the lattice points are displayed in Figure 15, Figure 16, and Figure 17.




Figure 15. 2-fold symmetry from projection of B_6 lattice




Figure 16. 3-fold symmetry from projection of B_6 lattice

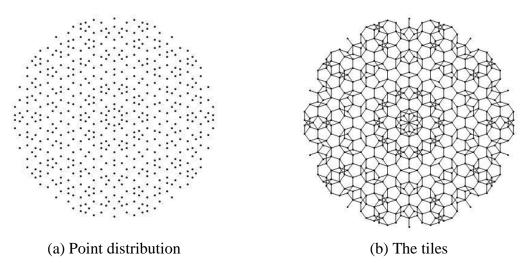


Figure 17: 5- fold symmetry from projection of B_6 lattice

5. Conclusions

We presented a systematic analysis of the higher dimensional lattice projection technique with an emphasis on the group theoretical structure of the *n*D cubic lattices. It is proposed that the Coxeter number *h* of the Coxeter-Weyl group $W(B_n)$ plays a crucial role in the determination of the dihedral subgroup D_h of the group $W(B_n)$ that in turn determines the symmetry of the quasicrystal structure in the Coxeter plane. The eigenvalues and eigenvectors of the Cartan matrix (Gramm matrix) lead to the correct choice of the Coxeter plane onto which the lattice is projected. We reproduce the earlier results obtained from the lattice projections. In addition, in two cases we obtained new results. The 10-fold symmetric quasicrystallography from $W(B_5)$ and the 12-fold symmetric quasicrystallography from $W(B_5)$ and the 12-fold symmetric quasicrystal structure from $W(B_6)$ lead to some novel structures. In particular the tiling displayed in Figure 14 is compatible with a recent experiment with 12-fold symmetry [43]. The technique developed here can be extended to any higher dimensional lattice described by the whole series of affine Coxeter groups. If the argument raised here is verified by the experimental quasicrystallography then the Coxeter numbers and Coxeter exponents will gain some status in nature.

REFERENCES

- [1] Shechtman D, Blech I, Gratias D, and Cahn J W 1984 Metallic phase with long-range orientational order and no translational symmetry *Phys. Rev. Lett.* **53** 1951
- [2] Janot C 1989 *Quasicrystals: a primer* (Oxford: Oxford University Press)
- [3] DiVincenzo D and Steinhardt P J 1991 *Quasicrystals: the state of the art* (World Scientific Publishers Singapore)
- [4] Senechal M 1995 *Quasicrystals and Geometry* (Cambridge: Cambridge University Press)

- [5] Steurer W 2004 Twenty years of structure research on quasiparticles. Part I. Pentagonal, octagonal, decagonal and dodecagonal quasicrystals Z. Kristallogr. 219 39
- [6] Tsai A Pang 2008 Icosahedral clusters, icosahedral order and stability of quasicrystals—a view of metallurgy *Sci. Technol. Adv. Mater.* **9** 013008
- [7] Lubin S M, Zhou W, Hryn, A J, Huntington, M D and Odom T W 2012 High-Rotational Symmetry Lattices Fabricated by Moiré Nanolithography *Nano Lett.* 12 4948
- [8] Coxeter H S M 1952 The product of the generators of a finite group generated by reflections *Duke Math J* 18 76
- [9] Coxeter H S M and Moser W O J 1965 Generators and Relations for Discrete Groups Springer Verlag
- [10] Bourbaki N 1968 *Groupes et Algèbres de Lie. Chap. IV-VI* Hermann, Paris. Russian translation 1972 Mir, Moscow. English translation 2002 Springer
- [11] Humphreys J E 1990 *Reflection Groups and Coxeter Groups* (Cambridge: Cambridge University Press)
- [12] Duneau M and Katz A 1985 Quasiperiodic Patterns Phys Rev. Lett. 54 2688
- [13] Weinberg S 1967 A Model of Leptons Phys. Rev. Lett. 19 1264
- [14] Salam A 1968 in Elementary Particle Physics: Relativistic Groups and Analyticity; Eighth Nobel Symposium, Stockholm (ed. N. Svartholm) pp. 367
- [15] Fritzsch H, Gell-Mann M and Leutwyler H 1973 Advantages of the colour octet gluon picture *Phys. Lett.* **47B** 365
- [16] Georgi H and Glashow S 1974 Unity of all elementary-particle forces *Phys. Rev. Lett.* **32** 438
- [17] Fritzsch H and Minkowski P 1975 Unified interactions of leptons and hadrons Ann. Phys. 93 19
- [18] Gürsey F, Ramond P and Sikivie P 1976 A universal gauge theory model based on E6 Physics Letters B60 177
- [19] Koca M, Koca N O and Koc R 2013 12-fold Symmetric Quasicrystallography from Affine F₄, B₆ and E₆ arXiv:1306.3316 v3
- [20] Koca N O, Koca M and Al-Sawafi M *Quasicrystals from Higher Dimensions* talk presented at the Symmetry Festival 2013 2-7 August Delft the Netherlands (To be published in the Symmetrion 2014)
- [21] de Brujin N G 1981 Algebraic theory of Penrose's non-periodic tilings of the plane, Proceedings of Koninklijke Nederlandse Akademie van Wetenschappen Series A Vol 48 (Indagationes Mathematicae Vol 43 27)
- [22] Kramer P and Neri R 1984 On periodic and non-periodic space fillings in E(m) obtained by projection Acta Cryst. A38 257
- [23] Baake M, Kramer P, Schlottmann M and Zeidler D 1990 Planar patterns with five fold symmetry as sections of periodic structures in 4-space Int. J. Mod. Phys. B4 2217
- [24] Baake M, Joseph D, Kramer P and Schlottmann M 1990 Root lattices and quasicrystallography J. Phys. A: Math. & Gen. 23 L1037
- [25] Slansky R 1981 Group Theory and Unified Model Building, Phys. Rep. 79 1
- [26] Steinberg R 1951 Finite Reflection Groups, Trans. Amer. Math. Soc. 71 274
- [27] Carter R W 1972 Simple Groups of Lie Type (John Wiley & Sons Ltd)

- [28] Conway J H and Sloane N J A 1988 Sphere Packings, Lattices and Groups (Springer- Verlag New York Inc.)
- [29] Conway J H and Sloane N J A 1982 Voronoi Regions of Lattices, Second Moments of Polytopes and Quantization, *IEE Transactions on Information Theory* IT-28 No. 2
- [30] Moody R V and Patera J 1992 Voronoi and Delaunay cells of root lattices: classification of their faces and facets by Coxeter- Dynkin diagrams J. Phys. A; Math. Gen. 25 5089
- [31] Kramer P 1986 Quasilattices in IE^3 and their projection from lattices in IE^n J. de *Physique* 47, C3-75
- [32] Koca M, Koca N O and Koc R 2010 Catalan Solids Derived From 3D-Root Systems J. Math. Phys. 51 043501
- [33] Koca M, Koca N O and Koc R 2014 Affine Coxeter group $W_a(A_4)$ Quaternions, and Decagonal Quasicrystals Int. J. Geom. Methods Mod. Phys. **2** 1450031; arXiv:1209.1878
- [34] Shcherbak O P 1988 Wave fronts and reflections Russian Math. Surveys 43 149
- [35] Koca M, Koca O N and Koc R 1998 Tr. J. Phys. 22 421
- [36] Koca M, Koc R and Al- Barwani M. 2001 Non-crystallographic Coxeter Group H_4

in E₈ J. Phys. A: Math. Gen. **34** 11201

- [37] Conway J H and Knowles K M 1986 Quasiperiodic tiling in two and three dimensions J. Phys. A: Math. Gen. 19 3645
- [38] Kalugin P A, Kitaev A Yu, and Levitov L C 1985 Al_{0.86} Mn_{0.14}: a six dimensional crystal *JETP Lett.* **41** 119
- [39] Elser V 1985 Indexing problems in quasicrystal diffraction *Phys rev* B32 4892
- [40] Elser V and Henley C L 1985 Crystals and Quasicrytals Structures in Al-Mn-Si Alloys Phys Rev Lett 55 2883
- [41] Jagannahtan A and Duneau M 2014 The eight-fold way for optical quasicrystals arXiv: 1402.7319v1
- [42] Wang N, Chen H, and Kuo K H 1987 Two-dimensional quasicrystal with eightfold rotational symmetry *Phys. Rev. Lett.* **59** 1010
- [43] Forster S, Meinel K, Hammer R, Trautmann M, and Widdra W 2013 Quasicrystalline structure formation in classical crystalline thin–film system *Nature* 502 215
- [44] Rokshar D S, Mermin D N, and Wright C D 1987 Rudimentary quasicrystallography: The icosahedral and decagonal reciprocal lattices *Phys Rev* B35 5487