Photoproduction of π^0 -mesons off neutrons in the nucleon resonance region

M. Dieterle¹, I. Keshelashvili¹, J. Ahrens², J.R.M. Annand³, H.J. Arends², K. Bantawa⁴, P.A. Bartolome²,

R. Beck^{2,5}, V. Bekrenev⁶, A. Braghieri⁷, D. Branford⁸, W.J. Briscoe⁹, J. Brudvik¹⁰, S. Cherepnya¹¹, B. Demissie⁹,

E.J. Downie^{2,3,9}, P. Drexler¹², L.V. Fil'kov¹¹, A. Fix¹³, D.I. Glazier⁸, D. Hamilton³, E. Heid², D. Hornidge¹⁴,

D. Howdle³, G.M. Huber¹⁵, I. Jaegle¹, O. Jahn², T.C. Jude⁸, A. Käser¹, V.L. Kashevarov^{2,11}, R. Kondratiev¹⁶,

M. Korolija¹⁷, S.P. Kruglov⁶, B. Krusche¹, A. Kulbardis⁶, V. Lisin¹⁶, K. Livingston³, I.J.D. MacGregor³,

Y. Maghrbi¹, J. Mancell³, D.M. Manlev⁴, Z. Marinides⁹, M. Martinez², J.C. McGeorge³, E. McNicoll³,

D. Mekterovic¹⁷, V. Metag¹², S. Micanovic¹⁷, D.G. Middleton¹⁴, A. Mushkarenkov⁷, B.M.K. Nefkens¹⁰,

A. Nikolaev^{2,5}, R. Novotny¹², M. Oberle¹, M. Ostrick², B. Oussena^{2,9}, P. Pedroni⁷, F. Pheron¹, A. Polonski¹⁶

S.N. Prakhov¹⁰, J. Robinson³, G. Rosner³, T. Rostomyan¹, S. Schumann^{2,5}, M.H. Sikora⁸, D. Sober¹⁸,

A. Starostin¹⁰, I. Supek¹⁷, M. Thiel^{2,12}, A. Thomas², M. Unverzagt^{2,5}, D.P. Watts⁸, D. Werthmüller¹, L. Witthauer¹

(Crystal Ball/TAPS experiment at MAMI, the A2 Collaboration)

¹Department of Physics, University of Basel, Switzerland

²Institut für Kernphysik, University of Mainz, Germany

³Department of Physics and Astronomy, University of Glasgow, Glasgow, UK

⁴Kent State University, Kent, OH, USA

⁵Helmholtz-Institut für Strahlen- und Kernphysik, University of Bonn, Germany

⁶Petersburg Nuclear Physics Institute, Gatchina, Russia

⁷INFN Sezione di Pavia, Pavia, Italy

⁸School of Physics, University of Edinburgh, Edinburgh, UK

⁹Center for Nuclear Studies, The George Washington University, Washington, DC, USA

¹⁰ University of California at Los Angeles, Los Angeles, CA, USA

¹¹Lebedev Physical Institute, Moscow, Russia

¹²II. Physikalisches Institut, University of Giessen, Germany

¹³Laboratory of Mathematical Physics, Tomsk Polytechnic University, Tomsk, Russia

¹⁴Mount Allison University, Sackville, New Brunswick E4L 1E6, Canada

¹⁵ University of Regina, Regina, SK S4S 0A2 Canada

¹⁶Institute for Nuclear Research, Moscow, Russia

¹⁷Rudjer Boskovic Institute, Zagreb, Croatia

¹⁸ The Catholic University of America, Washington, DC, USA

(Dated: October 12, 2018)

Precise angular distributions have been measured for the first time for the photoproduction of π^0 -mesons off neutrons bound in the deuteron. The effects from nuclear Fermi motion have been eliminated by a complete kinematic reconstruction of the final state. The influence of final-stateinteraction effects has been estimated by a comparison of the reaction cross section for quasi-free protons bound in the deuteron to the results for free protons and then applied as a correction to the quasi-free neutron data. The experiment was performed at the tagged photon facility of the Mainz Microtron MAMI with the Crystal Ball and TAPS detector setup for incident photon energies between 0.45 GeV and 1.4 GeV. The results are compared to the predictions from reaction models and partial-wave analyses based on data from other isospin channels. The model predictions show large discrepancies among each other and the present data will provide much tighter constraints. This is demonstrated by the results of a new analysis in the framework of the Bonn-Gatchina coupled-channel analysis which included the present data.

PACS numbers: 13.60.Le, 14.20.Gk, 14.40.Aq, 25.20.Lj

The excitation spectrum of the nucleon is generated by the strong force and thus should reflect its basic properties. The impossibility of a perturbative treatment of Quantum Chromodynamics (QCD) on the relevant energy scale of a few GeV has so far precluded ab-initio calculations of the properties of nucleon resonances. However, with the recent progress in the numerical methods of lattice gauge calculations, such predictions have come within reach. First, unquenched lattice calculations support the $SU(6) \otimes O(3)$ excitation structure of the nucleon, familiar from the constituent quark model, and

second, also have a level counting consistent with the non-relativistic quark model [1]. Although these calculations are in a very early state, the result is interesting because the agreement between the quark-model results and the experimentally established excitation spectrum of the nucleon is not very good. For most quantum numbers, apart from the first excited state, there are no counterparts from experiment [2] to the plethora of states predicted by models. For the identified excited states electromagnetic couplings to the nucleon ground state are a very sensitive observable for the test of nucleon models, because they reflect the spin-flavor correlations in the wave functions.

This situation has triggered large efforts to improve the experimental data base for nucleon resonances exploiting photon-induced meson production reactions. Due to the progress in accelerator and detector technology, such reactions can now be studied with comparable or even better precision than hadron-induced reactions, although the typical cross sections are smaller by roughly three orders of magnitude. Although many different final states are under investigation to avoid bias from the coupling of the excited nucleon states to specific decay channels, pion production always was and still is a cornerstone for the extraction of nucleon resonance properties such as masses, widths, and electromagnetic couplings [3–12]. In photoproduction reactions, neutral pions are of special interest because they do not couple directly to photons so that non-resonant background contributions are suppressed.

Previous experimental efforts for π^0 production have concentrated on the measurement of angular distributions and polarization observables for the free proton target [13–22]. The recent measurements of the double polarization observables *G* (linearly polarized beam, longitudinally polarized target [20]), *E* (circularly polarized beam, longitudinally polarized target [21]), and C_x^* (circularly polarized beam, polarization of recoil nucleon [22]) for this reaction had significant impact on the analysis of nucleon resonance properties. They are important steps towards a 'complete' measurement, which allows a unique, model-independent extraction of the reaction amplitudes [23].

However, the isospin decomposition of pion photoproduction requires also measurements with neutron targets, which can only be done with quasi-free neutrons bound in a light nucleus, in most cases the deuteron. The data base for such reactions is so far scarce. For isovector mesons like pions three independent amplitudes contribute to photoproduction, the isoscalar part A^{IS} , the isospin dependent amplitude A^{IV} , and the isospin changing amplitude A^{V3} , which are related by [24]:

$$A(\gamma p \to \pi^+ n) = -\sqrt{\frac{1}{3}} A^{V3} + \sqrt{\frac{2}{3}} (A^{IV} - A^{IS}) \quad (1)$$

$$\begin{aligned} A(\gamma p \to \pi^{o} p) &= +\sqrt{\frac{2}{3}} A^{V3} + \sqrt{\frac{1}{3}} (A^{IV} - A^{IS}) \\ A(\gamma n \to \pi^{-} p) &= +\sqrt{\frac{1}{3}} A^{V3} - \sqrt{\frac{2}{3}} (A^{IV} + A^{IS}) \\ A(\gamma n \to \pi^{o} n) &= +\sqrt{\frac{2}{3}} A^{V3} + \sqrt{\frac{1}{3}} (A^{IV} + A^{IS}) . \end{aligned}$$

Isospin $I = 3/2 \Delta$ resonances are only excited by A^{V3} , so that their electromagnetic couplings are identical for protons and neutrons, while $I = 1/2 N^*$ states couple differently to protons and neutrons. Recent analyses of the helicity amplitudes for resonance excitations on the neutron are given in [12, 25, 26]. The comparison of the

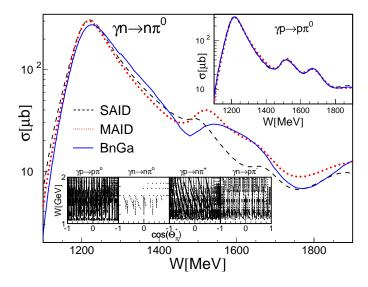


FIG. 1: Main plot: predicted total cross sections from SAID [4], MAID [6], and the BnGa analysis [25] for $\gamma n \to n\pi^0$. Insert, upper right corner: same analyses for $\gamma p \to p\pi^0$. Insert at bottom: previously available data base [28] (each point represents one measurement at W and $\cos(\Theta_{\pi}^{*})$.

results from the different analyses (see e.g. [25]) reveals large discrepancies. Their absolute magnitudes differ up to two orders of magnitude, and for several states not even the sign is fixed. These problems arise from the lack of data for the $\gamma n \rightarrow n\pi^0$ reaction. The situation is sketched in Fig. 1. The bottom insert of the figure shows the available data bases for differential cross sections for all isospin channels [28]. Data are abundant for the $p\pi^0$, $n\pi^+$, and $p\pi^-$ final states, however, for $n\pi^0$ only a few scattered points have been measured. These points come from experiments in the early 1970s [29, 30], which could not even eliminate the background from photoproduction of π^0 pairs. Only the beam asymmetry Σ has been measured precisely for this reaction by the GRAAL experiment [31].

In principle, the measurement of three reactions out of $\gamma p \to p\pi^0, \, \gamma p \to n\pi^+, \, \gamma n \to p\pi^-, \, \text{and} \, \gamma n \to n\pi^0 \text{ should}$ be sufficient according to Eq. 1 for an isospin decomposition [27]. However, the predictions for the total cross section of $\gamma n \to n\pi^0$ by different analyses agree only in the range of the $\Delta(1232)$ resonance, for which the excitation of protons and neutrons is identical. In the second and third resonance region large discrepancies exist, although, as shown in the upper insert of Fig. 1, all models agree for $\gamma p \to p \pi^0$ (because they have been fitted to the precise data available for this reaction). So far, a unique partial-wave analysis is not possible for any of the different isospin channels (not enough observables have been measured yet). The analyses are thus model dependent and so is the prediction for the $n\pi^0$ channel. It is based on the data for $\gamma n \to p\pi^-$, which has been measured by several experiments and recently with high accuracy by CLAS at Jlab [26]. However, this reaction has different characteristics from $\gamma n \to n\pi^0$. The $p\pi^-$ final state has large contributions from non-resonant background terms since the $p\pi^-$ pair has electric charges and a large electric dipole moment to which the incident photon can couple. Non-resonant *t*-channel contributions (pion-pole, vector meson exchange etc.) are therefore much more probable than for $\gamma n \to n\pi^0$. Therefore the latter reaction is better suited for the extraction of resonance properties from the s-channel contributions. The large differences between the predictions from different models for the $\gamma n \to n\pi^0$ reaction mean of course that a measurement of this reaction could much better constrain the analyses. The lack of data for this channel is rooted in the specific experimental problems related to the measurement of an all-neutral (only photons and neutron) final state from quasi-free neutrons bound in the deuteron [28]. The present results close this gap in the data base.

In this Letter, we report results from the first precise measurement of the total and differential cross sections for the $\gamma d \rightarrow p(n)\pi^0$ and $\gamma d \rightarrow n(p)\pi^0$ reactions (in brackets: undetected spectator nucleon) in quasifree kinematics. The experiment was performed at the Mainz MAMI accelerator [32], which delivered the primary electron beam of 1.508 GeV (1.557 GeV) energy (two different beam time periods were analyzed). The tagged photon beam was produced by bremsstrahlung of the electrons in a copper radiator of 10 μ m thickness. The scattered electrons were momentum analyzed and detected in the focal plane of the Glasgow-Mainz Tagged Photon Spectrometer [33] in order to tag the photon energies. The resulting photon beam had energies between ≈ 0.45 GeV and ≈ 1.4 GeV with an energy resolution of ≈ 4 MeV. This beam impinged on liquid deuterium in cylindrical Kapton cells of ≈ 4 cm diameter and lengths of 4.72 cm (3.02 cm), mounted in the center of the detector such that the photon beam passed along their symmetry axis. The detector combined the Crystal Ball (CB) [34] and TAPS [35] electromagnetic calorimeters supplemented by charged-particle identification devices. The 672 triangular NaI(Tl) crystals of the CB covered the full azimuthal range for polar angles from 20° to 160° , while the 366 hexagonally shaped BaF_2 crystals of TAPS were arranged as a forward wall placed 1.457 m downstream of the target at polar angles between $\approx 5^{\circ}$ and $\approx 21^{\circ}$. The setup covered more than 95% of the full solid angle. For the identification of charged particles, a Particle Identification Detector (PID) consisting of 24 plastic scintillator strips [36] was mounted around the target and all crystals of TAPS had individual plastic scintillators in front. More details are given in [37, 38], where the same data were analyzed for the production of pion pairs.

Single π^0 production was analyzed in coincidence with recoil protons (σ_p) and in coincidence with recoil neutrons (σ_n) . The identification of the photons, protons, and neutrons was based on a combination of energy deposit in CB and in TAPS; $\Delta E - E$ analysis from PID and CB; time-of-flight (ToF) versus energy from TAPS and pulse-shape analysis from TAPS. The π^0 was identified from the invariant mass of photon pairs. The reaction identification (i.e. elimination of events from double pion production, $\eta \to 3\pi^0$ decays etc.) was achieved with a missing-mass analysis and a condition on coplanarity of meson and recoil nucleon. Details about these analysis procedures, which resulted in very clean data samples, are given e.g. in [37–39]; the details of the present analysis will be published elsewhere. The absolute normalization of the cross sections was calculated with the surface densities of the targets $(0.231\pm0.005 \text{ nuclei/barn})$ and 0.147 ± 0.003 nuclei/barn, respectively), the incident photon flux, and the acceptance and detection efficiency of the detector. The photon flux was derived from the number of scattered electrons and the tagging efficiency, i.e., the number of correlated photons that passed the collimator, as described in [37–39]. The detection efficiency was modeled with Monte Carlo simulations using the Geant4 code [40]. The detection efficiency for the recoil nucleon was additionally determined with an analvsis of the $\gamma p \to p\eta$ and $\gamma p \to n\pi^0\pi^+$ reactions measured with a liquid hydrogen target. These results improved the precision in particular for critical geometries such as the transition region between the CB and TAPS. Effects from nuclear Fermi motion were removed with a kinematic reconstruction of the nucleon-meson final-state invariant mass W as discussed in [28].

As a final check, the inclusive cross section σ_{incl} was extracted. This analysis had no conditions for recoil nucleons, which may have been detected or not. If they were detected, they were ignored. Since in the energy range of interest, coherent production of π^0 mesons off the deuteron is only a negligible fraction of the total cross section [42], the relation $\sigma_{\text{incl}}(E_{\gamma}) \approx \sigma_p(E_{\gamma}) + \sigma_n(E_{\gamma})$ must hold (reconstruction of W is not possible without recoil nucleons, so that the Fermi-smeared versions as a function of incident photon energy had to be used). The agreement was excellent, putting stringent limits on systematic uncertainties in the recoil nucleon detection.

The measured angular distributions (typical examples are summarized in Fig. 3) were fitted with Legendre polynomials

$$\frac{d\sigma}{d\Omega} = \sum_{i=0}^{6} A_i P_i(\cos(\Theta_{\pi^0}^{\star})) , \qquad (2)$$

and total cross sections were extracted from $\sigma = 4\pi A_0$. They are compared in Fig. 2 to predictions from the SAID partial-wave analysis [4], the MAID unitary isobar model [6], and the Bonn-Gatchina (BnGa) coupledchannel partial-wave analysis [8, 25]. The left-hand side of the figure shows the measured proton and neutron cross sections and the model results for the reaction off the free proton. The insert shows the neutron to proton cross-section ratios for data and models. A comparison of the quasi-free proton and neutron cross sections reveals that the peaks in the second- and third-resonance region of the nucleon are much suppressed for neutrons. For the third-resonance region this was predicted because the $F_{15}(1680)$ resonance has a much larger photon coupling for the proton than for the neutron, but

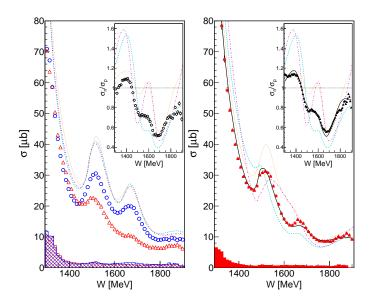


FIG. 2: Left-hand side: Total cross sections as functions of W for π^0 production on quasi-free protons (open, blue circles) and on quasi-free neutrons (open, red triangles). Curves: predictions for $\gamma p \to p \pi^0$ from the SAID multipole analysis [4] dashed (cyan) line, the MAID unitary isobar model [6] dotted (orange), the BnGa analysis [8, 25] dash-dotted (magenta). Histograms at bottom represent systematic uncertainties (blue: proton, red: neutron). The insert compares the neutron/proton cross section ratio to the model predictions (same notation for curves). Right-hand side: Total cross sections for $\gamma n \rightarrow n\pi^0$ (filled red triangles), i.e. quasi-free neutron data with FSI correction. Curves: predictions from same models as on left hand side, additionally (black solid) re-fit of BnGa model. Histogram at bottom: systematic uncertainty. Insert: ratio of corrected neutron cross section and SAID proton cross section.

for the second-resonance region predictions for the neutron/proton cross-section ratio vary widely.

The predictions for the free proton cross section are in close agreement because all models were fitted to the same data base. However, agreement with the quasi-free data is poor. This indicates that the quasi-free data are modified by nuclear effects such as final-state interactions (FSI) which are not included in the models. Similar effects had been previously observed and modeled for the quasi-free $\gamma d \rightarrow pp\pi^-$ reaction [41]. A substantial suppression of the second-resonance peak for the inclusive $\gamma d \rightarrow \pi^0 np$ reaction with respect to the Fermi-smeared sum of the model predictions for $\gamma p \to p\pi^0$ and $\gamma n \to n\pi^0$ was already reported in [42], but the inclusive data could not distinguish between FSI effects and a much smaller than predicted neutron cross section. The present data demonstrate that both effects contribute. A modeling of the FSI effects for π^0 production off the deuteron is not vet available, however, a comparison of the present quasifree proton data to free proton data will allow a detailed test of future model results.

An approximate correction for the nuclear effects was applied to the neutron data. It assumes that the effects

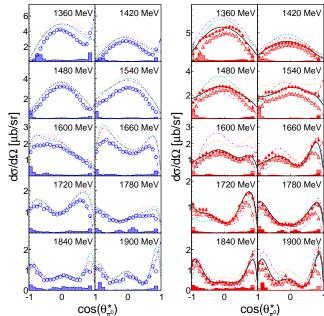


FIG. 3: Angular distributions for π^0 -photoproduction on the quasi-free proton (left two rows) and the quasi-free neutron (right two rows, filled symbols: FSI corrected, open symbols, no correction). Dash-dotted blue and red curves: fits to data with Eq. 2. Same coding for model curves as in Fig. 2.

are similar for quasi-free photoproduction of π^0 mesons off protons and off neutrons. For each angular distribution the ratio of the quasi-free proton data and the SAID results (which represent the average of all free proton data) was computed and applied to the neutron data as correction factors. The total cross section for $\gamma n \rightarrow n\pi^0$ off free neutrons obtained this way is shown at the righthand side of Fig. 2 and compared to the model predictions. As already discussed, the latter deviate greatly and none of them is very close to the data (it seems the SAID predictions are closer than the other analyses).

A re-fit of the BnGa analysis (black solid curves in the figures), which included the present data, gets much closer to our results (and still describes also the previous data for the other reactions). For this re-fit the strength of background contributions (in particular vector-meson exchange) and several resonance couplings had to be modified. The impact of the data on this analysis is demonstrated for some partial waves in Fig. 4. At the left hand side of the figure the total cross section and the contributions from strong, low-order resonant partial waves for isospin I = 3/2 Δ -states (P_{31}, P_{33}, D_{33}) are shown. As expected, these partial waves are not much affected because they are already sufficiently constrained by the results from the $\gamma p \to p \pi^0$ reaction. The situation is completely different for the isospin $I = 1/2 N^{\star}$ states and the non-resonant backgrounds from t- and uchannel exchange shown at the right hand side of the figure. These amplitudes are not fixed by $\gamma p \rightarrow p \pi^0$ and their relative contributions to $\gamma n \to p \pi^-$ are much

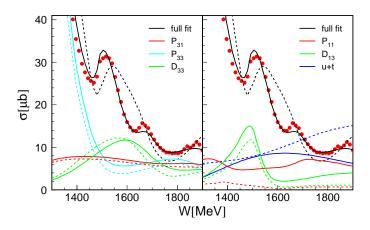


FIG. 4: Results of BnGa fit. (Red) points: total cross section data, dashed curves: previous BnGa results [25], solid curves: re-fit including present data. Left hand side: partial waves for Δ -resonances (red: P_{31} , light blue: P_{33} , green: D_{33}). Right hand side: N^* (red: P_{11} , green: D_{13}) and non-resonant background from u- and t-channel (blue).

different. The resonant P_{11} partial wave (e.g. with contributions from the much discussed $P_{11}(1440)$ 'Roper'resonance and the $P_{11}(1710)$ state) changes drastically over the full energy range. Above 1.6 GeV also the contributions from D₁₃-states (the photon coupling of the $D_{13}(1700)$ changes sign) and from non-resonant backgrounds are strongly influenced. Detailed results from the BnGa re-fit will be published elsewhere.

In summary, for the first time angular distributions for the quasi-free reaction $\gamma n \rightarrow n\pi^0$ using a deuterium tar-

- [1] R.G. Edwards et al., Phys. Rev. D 84 074508 (2011).
- [2] R.A. Arndt *et al.*, Phys. Rev. C **74** 045205 (2006).
- [3] R.A. Arndt et al., Phys. Rev. C 66, 055213 (2002).
- [4] R.L. Workmann et al., Phys. Rev. C 86, 015202 (2012).
- [5] D. Drechsel *et al.*, Nucl. Phys. A **645**, 145 (1999).
- [6] D. Drechsel, S.S. Kamalov, L.Tiator, Eur. Phys. J. A 34, 69 (2007).
- [7] S.S. Kamalov et al., Phys. Rev. C 64, 032201(R) (2001).
- [8] A.V. Anisovich et al., Eur. Phys. J. A 44, 203 (2010).
- [9] T. Feuster, U. Mosel, Phys. Rev. C 59, 460 (1999).
- [10] C. Fernandez-Ramirez, E. Moya de Guerra, J.M. Udias, Ann. of Phys. **321**, 1408 (2006).
- [11] I.G. Anznauryan et al., Phys. Rev. C 80, 055203 (2009).
- [12] M. Shrestha and D.M. Manley *et al.* Phys. Rev. C 86, 055203 (2012).
- [13] O. Bartholomy et al., Phys. Rev. Lett. 94, 012003 (2005).
- [14] O. Bartalini et al., Eur. Phys. J. A 26, 399 (2005).
- [15] H. Van Pee *et al.*, Eur. Phys. J. A **31**, 61 (2007).
- [16] M. Dugger et al., Phys. Rev. C 76, 025211 (2007).
- [17] D. Elsner *et al.*, Eur. Phys. J. A **39**, 373 (2009).
- [18] N. Sparks et al., Phys. Rev. C 81, 065210 (2010).
- [19] V. Crede et al., Phys. Rev. C 84, 055203 (2011).
- [20] A. Thiel et al., Phys. Rev. Lett. 109, 102001 (2012).
- [21] M. Gottschall et al., Phys. Rev. Lett. 112, 012003 (2014).
- [22] M.H. Sikora et al., Phys. Rev. Lett. 112, 022501 (2014).
- [23] W.T. Ciang and F. Tabakin, Phys. Rev. C 55, 2054

get were measured. The simultaneously measured quasifree reaction off the proton establishes a data base for the investigation of nuclear effects such as FSI processes. The comparison of neutron and proton cross sections indicates the differences in resonance excitations off protons and off neutrons. A comparison of different model predictions for $\gamma n \to n\pi^0$ demonstrates that input data from the three other isospin channels alone $(p\pi^0, p\pi^-)$, $n\pi^+$ final states) cannot sufficiently constrain the isospin structure of pion photoproduction in the analyses. The experimental results for the $\gamma n \to n\pi^0$ reaction are essential for the determination of the neutron helicity couplings of N^* resonances. A re-fit of the BnGa model shows the large impact of the new results on partial waves related to N^{\star} excitations. The next step towards reliable neutron couplings requires re-analyses also in the framework of the other models in order to test whether the results from the different approaches converge and, on the experimental side, also measurements of polarization observables for $\gamma n \to n\pi^0$.

We wish to acknowledge the outstanding support of the accelerator group and operators of MAMI. We thank A. Sarantsev and V. Nikonov for providing the results of the updated Bonn-Gatchina fit prior to publication. This work was supported by Schweizerischer Nationalfonds (200020-132799,121781,117601,113511), Deutsche Forschungsgemeinschaft (SFB 443, SFB/TR 16), DFG-RFBR (Grant No. 05-02-04014), UK Science and Technology Facilities Council, (STFC 57071/1, 50727/1), European Community-Research Infrastructure Activity (FP6), the US DOE, US NSF, and NSERC (Canada).

(1997).

- [24] R.L. Walker Phys. Rev. **182**, 1729 (1969).
- [25] A.V. Anisovich et al., Eur. Phys. J. A 49, 67 (2013).
- [26] W. Chen et al., Phys. Rev. C 86, 015206 (2012).
- [27] B. Krusche and S. Schadmand, Prog. Part. Nucl. Phys. 51, 399 (2003).
- [28] B. Krusche, Eur. Phys. J. Special Topics 198, 199 (2011).
- [29] C. Bacci *et al.*, Phys. Lett. B **39**, 559 (1972).
- [30] Y. Hemmi et al., Nucl. Phys. B 55, 333 (1973)
- [31] R. Di Salvo et al., Eur. Phys. J. A 42, 151 (2009).
- [32] K.-H. Kaiser et al., Nucl. Instr. Meth. A 593, 159 (2008).
- [33] J.C. McGeorge *et al.*, Eur. Phys. J. A **37**, 129 (2008).
- [34] A. Starostin *et al.*, Phys. Rev. C **64**, 055205 (2001).
- [35] A.R. Gabler et al., Nucl. Inst. and Meth. A 346, 168
- (1994).
- [36] D. Watts, in Proc. of the 11th Int. Conf. on Calorimetry in Part. Phys., Perugia, Italy 2004, (World Scientific, Singapore, 2005, p. 560).
- [37] M. Oberle *et al.*, Phys. Lett. B **721**, 237 (2012).
- [38] M. Oberle *et al.*, Eur. Phys. J. A., in press
- [39] F. Zehr et al., Eur. Phys. J. A 48, 98 (2012).
- [40] S. Agostinelli et al., Nucl. Instr. Meth. A 506, 250 (2003).
- [41] V.E. Tarasov et al., Phys. Rev. C 84 035203 (2011).
- [42] B. Krusche et al., Eur. Phys. J. A 6, 309 (1999).