A Novel Face Recognition Method using Nearest Line Projection

Huanguo Zhang, Sha Lv, Wei Li and Xun Qu

Department of Electrical Information Engineering, Yibin Vocational & Technical College Yibin, Sichuan 644003, China

Abstract—Face recognition is a popular application of pattern recognition methods, and it faces challenging problems including illumination, expression, and pose. The most popular way is to learn the subspaces of the face images so that it could be project to another discriminant space where images of different persons can be separated. In this paper, a nearest line projection algorithm is developed to represent the face images for face recognition. Instead of projecting an image to its nearest image, we try to project it to its nearest line spanned by two different face images. The subspaces are learned so that each face image to its nearest line is minimized. We evaluated the proposed algorithm on some benchmark face image database, and also compared it to some other image projection algorithms. The experiment results showed that the proposed algorithm outperforms other ones.

Index Terms—Face Recognition, Subspace Learning, Nearest Line

I. INTRODUCTION

In recent years, in the face recognition community, the manifold based learning methods [1]-[7] have attracted much attention. Among these methods, locality preserving projection (LPP) [8]-[11] has been the most popular one. It tries to keep the manifold structure of the image in the low-dimensional space by mapping the samples and regularization with a nearest-neighbor graph [12]-[17]. Moreover, this method has been improved into handle the non-linear distribution by the non-linear mapping, and the locally linear embedding (LLE) is proposed [18]-[20]. However, both these methods are unsupervised [21], [22], which ignore the class label information. Although they are useful for dimensionality reduction problem [23]. [24], but they are not suitable for supervised classification problem [25], [26]. To solve this problem, some discriminant subspace learning methods have been proposed, for example, Linear discriminant analysis (LDA) [27]-[29], etc. These methods learn the transformation matrix by minimizing the intraclass distance and maximizing interclass distance at the same time [30]-[32]. Using this criterion, traditional methods such as LPP and LLE can also be extended to supervised versions. Moreover, using kernel trick, they can also be extended to kernel versions [33]–[35].

A common feature of all these methods is that they are all using with data points as elements, and try to keep

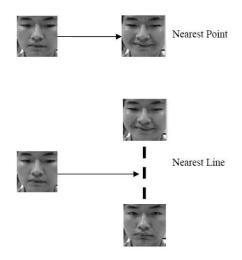


Figure 1. Nearest Point and Nearest Line.

the locality between the data points in the new space. Recently, the nearest linear combination (NLC) method [36] has been proposed. It treat the line between a pair of data points as the basic elements and thus the learning is conducted in a space spanned by the data point lines. To classify a test data point, it is assigned to its nearest line, instead of its nearest point. The difference between the nearest point and nearest point is shown in Figure 1. This classification method has been used and encouraging results are given. But it is only used in classification procedure, and not used in the feature mapping phase.

In this paper, we propose the nearest line project for face image mapping problem. It is different from the traditional data point based subspace learning which try to map the point into a space where it is close to its nearest point. We try to map it so that it is close to its close line. The transitional methods, including LPP and LLE, represent the manifold information by constructing the graph of nearest point. If the number of data points are small, it could not be a good representation of the manifold. To solve this problem, we propose to measure the similarity between a data point to its nearest lines to explorer the manifold better. Moreover, we propose to embed the information between data point and its nearest line in the subspace, not in the classification procedure.

This paper is organized as follows. In Section 2, the proposed algorithm is introduced, and in Section 3, experiments are conducted to compare the proposed method to

Manuscript received August 10, 2011; revised January 2, 2012; accepted April 16, 2012. (c) 2005 IEEE.

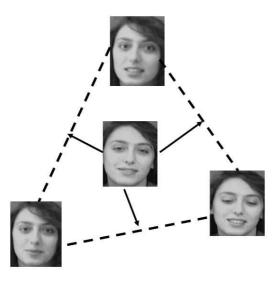


Figure 2. Mapping a face image to its nearest Lines.

other popular projection methods. In section 4, the paper is concluded.

II. NEAREST LINE PROJECTION

We assume that we have *n* training data points, denoted as $\mathbf{x}_1, \dots, \mathbf{x}_n$, and $\mathbf{x}_i \in \mathbb{R}^d$ is a *d* dimensional feature vector for the *i*-th data point. Subspace project try to map a data point \mathbf{x} to a *d'*-dimensional space by linear projection

$$\mathbf{y} = W^{\top} \mathbf{x} \tag{1}$$

and $W \in R^{d \times d'}$ is the projection matrix. Usually $d' \ll d$ so that the projection could map the data point into low-dimension space.

We hope that after the projection, a data point could be close to its nearest lines. To this end, we need to find it nearest lines first. Given a training data point \mathbf{x}_i , its K nearest neighboring data points N_i are found first

$$N_i = K \arg\min_{j \neq i} \|\mathbf{x}_i - \mathbf{x}_j\|^2 \tag{2}$$

where $\|\mathbf{x}_i - \mathbf{x}_j\|^2$ is the L_2 norm distance between \mathbf{x}_i and \mathbf{x}_j . Then we construct the lines from all pairs of data points in N_i as its nearest lines. In total, there are $C_K^{N_1}$ nearest lines for each data point. We give an example of finding and mapping a data point to its nearest lines in figure 2.

Suppose we have two data points \mathbf{x}_j and \mathbf{x}_k in N_i , we project them to the low-dimensional space as \mathbf{y}_j and \mathbf{y}_k . The line between them can be given as

$$L_{jk}(\alpha) = \mathbf{y}_{j}\alpha + \mathbf{y}_{k}(1-\alpha) \tag{3}$$

and the distance between \mathbf{y}_i and this line is computed as the distance between \mathbf{y}_i and its close point at line $L_{jk}(\alpha)$, as is shown in figure 3. To find the close point, we solve the following problem,

$$\min_{\alpha} \begin{cases} D(\alpha) \\ = \|\mathbf{y}_i - L_j k(\alpha)\|_2^2 \\ = \|\mathbf{y}_i - [\mathbf{y}_j \alpha + \mathbf{y}_k (1-\alpha)] \|_2^2 \\ = \|\mathbf{y}_i - \mathbf{y}_k - \alpha (\mathbf{y}_j - \mathbf{y}_k)\|_2^2 \end{cases}$$
(4)

To solve it, we set the derivative of $D(\alpha)$ with regarding to α to zero,

$$\frac{\partial D(\alpha)}{\partial \alpha} = -2 \left[(\mathbf{y}_i - \mathbf{y}_k) - \alpha (\mathbf{y}_j - \mathbf{y}_k) \right]^\top (\mathbf{y}_j - \mathbf{y}_k) = 0$$
$$\alpha = \frac{(\mathbf{y}_i - \mathbf{y}_k)^\top (\mathbf{y}_j - \mathbf{y}_k)}{(\mathbf{y}_j - \mathbf{y}_k)^\top (\mathbf{y}_j - \mathbf{y}_k)}$$
(5)

By substituting (5) to $D(\alpha)$, we have the distance of a data point \mathbf{y}_i to one of its nearest $L_{jk}(\alpha)$ in (6).

$$Dist(\mathbf{y}_{i}, L_{jk}; W) = \|\mathbf{y}_{i} - \mathbf{y}_{k} - \alpha(\mathbf{y}_{j} - \mathbf{y}_{k})\|_{2}^{2}$$

$$= \|\mathbf{y}_{i} - \mathbf{y}_{k} - \frac{(\mathbf{y}_{i} - \mathbf{y}_{k})^{\top}(\mathbf{y}_{j} - \mathbf{y}_{k})}{(\mathbf{y}_{j} - \mathbf{y}_{k})^{\top}(\mathbf{y}_{j} - \mathbf{y}_{k})}(\mathbf{y}_{j} - \mathbf{y}_{k})\|_{2}^{2}$$

$$= \|W^{\top}\mathbf{x}_{i} - W^{\top}\mathbf{x}_{k} - \frac{(W^{\top}\mathbf{x}_{i} - W^{\top}\mathbf{x}_{k})^{\top}(W^{\top}\mathbf{x}_{j} - W^{\top}\mathbf{x}_{k})}{(W^{\top}\mathbf{x}_{j} - W^{\top}\mathbf{x}_{k})^{\top}(W^{\top}\mathbf{x}_{j} - W^{\top}\mathbf{x}_{k})}(W^{\top}\mathbf{x}_{j} - W^{\top}\mathbf{x}_{k})\|_{2}^{2}$$

$$= \|W^{\top}\mathbf{x}_{i} - W^{\top}\mathbf{x}_{k} - \frac{(W^{\top}\mathbf{x}_{i} - W^{\top}\mathbf{x}_{k})^{\top}(W^{\top}\mathbf{x}_{j} - W^{\top}\mathbf{x}_{k})}{(W^{\top}\mathbf{x}_{j} - W^{\top}\mathbf{x}_{k})^{\top}(W^{\top}\mathbf{x}_{j} - W^{\top}\mathbf{x}_{k})}(W^{\top}\mathbf{x}_{j} - W^{\top}\mathbf{x}_{k})\|_{2}^{2}$$

$$= \|W^{\top}\left(\mathbf{x}_{i} - \mathbf{x}_{k} - \frac{(W^{\top}\mathbf{x}_{i} - W^{\top}\mathbf{x}_{k})^{\top}(W^{\top}\mathbf{x}_{j} - W^{\top}\mathbf{x}_{k})}{(W^{\top}\mathbf{x}_{j} - W^{\top}\mathbf{x}_{k})^{\top}(W^{\top}\mathbf{x}_{j} - W^{\top}\mathbf{x}_{k})}(\mathbf{x}_{j} - \mathbf{x}_{k})\right\|_{2}^{2}$$

$$= Tr\left[W^{\top}\left(\mathbf{x}_{i} - \mathbf{x}_{k} - \frac{(W^{\top}\mathbf{x}_{i} - W^{\top}\mathbf{x}_{k})^{\top}(W^{\top}\mathbf{x}_{j} - W^{\top}\mathbf{x}_{k})}{(W^{\top}\mathbf{x}_{j} - W^{\top}\mathbf{x}_{k})^{\top}(W^{\top}\mathbf{x}_{j} - W^{\top}\mathbf{x}_{k})}(\mathbf{x}_{j} - \mathbf{x}_{k})\right)\right]$$

$$\left(\mathbf{x}_{i} - \mathbf{x}_{k} - \frac{(W^{\top}\mathbf{x}_{i} - W^{\top}\mathbf{x}_{k})^{\top}(W^{\top}\mathbf{x}_{j} - W^{\top}\mathbf{x}_{k})}{(W^{\top}\mathbf{x}_{j} - W^{\top}\mathbf{x}_{k})^{\top}(W^{\top}\mathbf{x}_{j} - W^{\top}\mathbf{x}_{k})}(\mathbf{x}_{j} - \mathbf{x}_{k})\right)^{\top}W\right]$$

ī

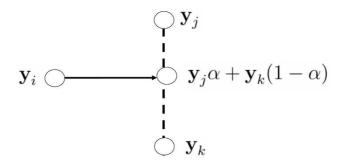


Figure 3. The distance between y_i and line $L_{jk}(\alpha)$.

1

We hope to learn a projection matrix W so that the distance between each data point to its nearest lines

could be minimized, so we obtain the following objective function in (7),

$$\min_{W} \begin{cases}
\sum_{i=1}^{n} \sum_{(j,k)\in N_{i}} Dist(\mathbf{y}_{i}, L_{jk}; W) \\
= \sum_{i=1}^{n} \sum_{(j,k)\in N_{i}} Tr\left[W^{\top}\left(\mathbf{x}_{i} - \mathbf{x}_{k} - \frac{(W^{\top}\mathbf{x}_{i} - W^{\top}\mathbf{x}_{k})^{\top}(W^{\top}\mathbf{x}_{j} - W^{\top}\mathbf{x}_{k})}{(W^{\top}\mathbf{x}_{j} - W^{\top}\mathbf{x}_{k})^{\top}(W^{\top}\mathbf{x}_{j} - W^{\top}\mathbf{x}_{k})}(\mathbf{x}_{j} - \mathbf{x}_{k})\right) \\
\left(\mathbf{x}_{i} - \mathbf{x}_{k} - \frac{(W^{\top}\mathbf{x}_{i} - W^{\top}\mathbf{x}_{k})^{\top}(W^{\top}\mathbf{x}_{j} - W^{\top}\mathbf{x}_{k})}{(W^{\top}\mathbf{x}_{j} - W^{\top}\mathbf{x}_{k})^{\top}(W^{\top}\mathbf{x}_{j} - W^{\top}\mathbf{x}_{k})}(\mathbf{x}_{j} - \mathbf{x}_{k})\right)^{\top}W\right] (7) \\
= Tr\left\{W^{\top}\left[\sum_{i=1}^{n} \sum_{(j,k)\in N_{i}} \left(\mathbf{x}_{i} - \mathbf{x}_{k} - \frac{(W^{\top}\mathbf{x}_{i} - W^{\top}\mathbf{x}_{k})^{\top}(W^{\top}\mathbf{x}_{j} - W^{\top}\mathbf{x}_{k})}{(W^{\top}\mathbf{x}_{j} - W^{\top}\mathbf{x}_{k})^{\top}(W^{\top}\mathbf{x}_{j} - W^{\top}\mathbf{x}_{k})}(\mathbf{x}_{j} - \mathbf{x}_{k})\right) \\
\left(\mathbf{x}_{i} - \mathbf{x}_{k} - \frac{(W^{\top}\mathbf{x}_{i} - W^{\top}\mathbf{x}_{k})^{\top}(W^{\top}\mathbf{x}_{j} - W^{\top}\mathbf{x}_{k})}{(W^{\top}\mathbf{x}_{j} - W^{\top}\mathbf{x}_{k})^{\top}(W^{\top}\mathbf{x}_{j} - W^{\top}\mathbf{x}_{k})}(\mathbf{x}_{j} - \mathbf{x}_{k})\right)^{\top}\right]W\right\} \\
= Tr\left(W^{\top}L(W)W\right)$$

where

$$L(W) = \left[\sum_{i=1}^{n} \sum_{(j,k)\in N_{i}} \left(\mathbf{x}_{i} - \mathbf{x}_{k} - \frac{(W^{\top}\mathbf{x}_{i} - W^{\top}\mathbf{x}_{k})^{\top}(W^{\top}\mathbf{x}_{j} - W^{\top}\mathbf{x}_{k})}{(W^{\top}\mathbf{x}_{j} - W^{\top}\mathbf{x}_{k})^{\top}(W^{\top}\mathbf{x}_{j} - W^{\top}\mathbf{x}_{k})}(\mathbf{x}_{j} - \mathbf{x}_{k})\right) \\ \left(\mathbf{x}_{i} - \mathbf{x}_{k} - \frac{(W^{\top}\mathbf{x}_{i} - W^{\top}\mathbf{x}_{k})^{\top}(W^{\top}\mathbf{x}_{j} - W^{\top}\mathbf{x}_{k})}{(W^{\top}\mathbf{x}_{j} - W^{\top}\mathbf{x}_{k})^{\top}(W^{\top}\mathbf{x}_{j} - W^{\top}\mathbf{x}_{k})}(\mathbf{x}_{j} - \mathbf{x}_{k})\right)\right]^{\top}$$

$$(8)$$

It is obvious that direct optimization of (7) is difficult, so we use the iterative strategy to learn W. In each iteration, we perform the following two steps:

• Update W^{new} by fixing $L(W^{old})$:

$$W^{new} = \arg\min_{W} Tr\left(W^{\top}L(W^{old})W\right) \quad (9)$$

This problem is solved as an eigenvalue problem:

$$L(W^{old})\mathbf{w} = \lambda \mathbf{w} \tag{10}$$

where **w** is the eigenvector of L and λ is its corresponding eigenvalue. We first solve the eigenvectors and eigenvalues, and then rank the eigenvectors according their eigenvalues in descending order, and then pick the first d' eigenvectors to construct the projection matrix W:

$$W^{new} = [\mathbf{w}_1, \cdots, \mathbf{w}_{d'}] \tag{11}$$

• Update $L(W^{new})$ by fixing W^{new} :

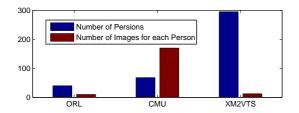


Figure 7. The statistical information of face image databases.

$$L(W^{new}) = L(W)|_{W=W^{new}}$$
(12)

This procedure is directly and simple.

Actually this algorithm is within the Expectation maximization (EM) algorithms framework [37]–[40]. Updating W^{new} by fixing $L(W^{old})$ is the maximization step, while Updating $L(W^{new})$ by fixing W^{new} is the expectation step.

III. EXPERIMENTS

In this section, we perform experiments to compare the proposed algorithms to other methods, on the following several face image databases:

- The ORL Database of Faces [41], [42]: This database is a small database. It only contains 400 images of 40 persons. For each person, there are 10 images in the database. The faces in these images are of frontal view and neutral expression. Moreover, all the images are captured with well-controlled conditions, making the recognition quite easy. However, it has been used very popular in the community of face recognition. Example images are shown in 4.
- **CMU Database of Faces** This database is a large scale database, and there are image of 68 persons. For each person, 170 images are captured. To make the problem difficult, the images are of different lightning, expression and some faces wear glasses. Example images are shown in 5.
- XM2VTS Database of Faces This database is a face image database of 295 persons, and for each person 12 images are collected. The images are not taken at same time but in different sessions, thus more variety is introduced. significant illumination variety are also included. Example images are shown in 6.

The statistical information of these databases are given in figure 7

We compare our method against the following methods:

- Marginal Fisher analysis (MFA) [43]–[46];
- Locality preserving projection (LPP) [8]-[11];
- Neighborhood preserving discriminant analysis (NPDA) [47]–[50].

We denote the proposed nearest line projection as (LNP). In the experiment, we split the database into two subsets — training set and test set randomly, and the split are performed for 10 times, and the average recognition rates are reported as the results. For classification, we used the nearest neighbor classifier [51]–[54].

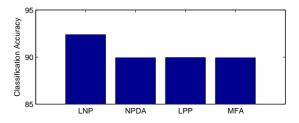


Figure 8. Experiment results on ORL database.

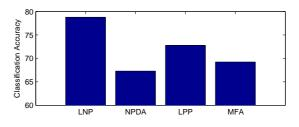


Figure 9. Experiment results on CMU database.

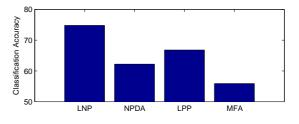


Figure 10. Experiment results on XM2VTS database.

The experiment results on different databases are reported in figure 8, 9, and 10. From these figures, we can see that the performance of the NLP is always better than that of the other algorithms. This is an strong evidence that the proposed nearest line based algorithm can outperform the data point based projection methods.

IV. CONCLUSION

In this paper, we proposed a novel data projection by mapping the data points to its nearest lines. Instead of using data points as projection elements, we used the line spanned by two different points to project the data points. An iterative algorithm is developed for the projection problem. The encouraging results showed the advantage of the proposed method. In the future, we will investigate the probability of using the line projection to the matrix factorization problems.

REFERENCES

- S. Jayasekara, H. Dassanayake, and A. Fernando, "A novel image retrieval system based on histogram factorization and contextual similarity learning," *Applied Mechanics and Materials*, vol. 380, pp. 4148–4151, 2013.
- [2] J. J.-Y. Wang, H. Bensmail, and X. Gao, "Multiple graph regularized protein domain ranking," *BMC Bioinformatics*, vol. 13, no. 1, p. 307, 2012.
- [3] B. Tang, T. Song, F. Li, and L. Deng, "Fault diagnosis for a wind turbine transmission system based on manifold learning and shannon wavelet support vector machine," *Renewable Energy*, vol. 62, pp. 1–9, 2014.



Figure 4. Face Images in the ORL Database of Faces.




Figure 5. Face Images in the CMU Database of Faces.



Figure 6. Face Images in the XM2VTS Database of Faces.

- [4] W.-T. Yao and H.-M. Wu, "Isometric sliced inverse regression for nonlinear manifold learning," *Statistics and Computing*, vol. 23, no. 5, pp. 563–576, 2013.
- [5] H. Wu, D. Bowers, T. Huynh, and R. Souvenir, "Biomedical video denoising using supervised manifold learning," in *Proceedings - International Symposium on Biomedical Imaging*, 2013, pp. 1244–1247.
- [6] R. Ptucha and A. Savakis, "Joint optimization of manifold learning and sparse representations," in 2013 10th IEEE International Conference and Workshops on Automatic Face and Gesture Recognition, FG 2013, 2013.
- [7] E. Vidar and S. Alvindia, "Svd based graph regularized matrix factorization," in *Intelligent Data Engineering and Automated Learning C IDEAL 2013*, ser. Lecture Notes in Computer Science, vol. 8206, 2013, pp. 234–241.
- [8] F. Li, B. Tang, T. Song, and X. Ding, "Fault identification method based on normalized laplacian-based

supervised optimal locality preserving projection," *Jixie Gongcheng Xuebao/Journal of Mechanical Engineering*, vol. 49, no. 13, pp. 100–107, 2013.

- [9] K. Huang, R. Hu, Z. Han, T. Lu, J. Jiang, and F. Wang, "Face image superresolution via locality preserving projection and sparse coding," *Journal of Software*, vol. 8, no. 8, pp. 2039–2046, 2013.
- [10] J. Qiao and H. Yin, "Optimizing kernel function with applications to kernel principal analysis and locality preserving projection for feature extraction," *Journal of Information Hiding and Multimedia Signal Processing*, vol. 4, no. 4, pp. 280–290, 2013.
- [11] D. Hu, G. Feng, and Z. Zhou, "Two-dimensional locality preserving projections (2dlpp) with its application to palmprint recognition," *Pattern Recognition*, vol. 40, no. 1, pp. 339–342, 2007.
- [12] M. Lucińska and S. Wierzchoń, "Spectral clustering based

on k-nearest neighbor graph," Lecture Notes in Computer Science (including subseries Lecture Notes in Artificial Intelligence and Lecture Notes in Bioinformatics), vol. 7564 LNCS, pp. 254–265, 2012.

- [13] T. Crecelius and R. Schenkel, "Pay-as-you-go maintenance of precomputed nearest neighbors in large graphs," in *ACM International Conference Proceeding Series*, 2012, pp. 952–961.
- [14] Z. Liu, C. Wang, and J. Wang, "Aggregate nearest neighbor queries in uncertain graphs," *World Wide Web*, pp. 1–28, 2013.
- [15] X. Chen, "Clustering based on a near neighbor graph and a grid cell graph," *Journal of Intelligent Information Systems*, vol. 40, no. 3, pp. 529–554, 2013.
- [16] K. Ozaki, M. Shimbo, M. Komachi, and Y. Matsumoto, "Mutual k-nearest neighbor graph construction in graphbased semi-supervised classification," *Transactions of the Japanese Society for Artificial Intelligence*, vol. 28, no. 4, pp. 400–408, 2013.
- [17] J. J.-Y. Wang, H. Bensmail, and X. Gao, "Multiple graph regularized nonnegative matrix factorization," *Pattern Recognition*, vol. 46, no. 10, pp. 2840–2847, 2013.
- [18] L. Kaiping, C. Binglian, D. Yan, and H. Ying, "A genetic neural network ensemble prediction model based on locally linear embedding for typhoon intensity," in *Proceedings of the 2013 IEEE 8th Conference on Industrial Electronics and Applications, ICIEA 2013*, 2013, pp. 137– 142.
- [19] X. Liu, D. Tosun, M. Weiner, and N. Schuff, "Locally linear embedding (lle) for mri based alzheimer's disease classification," *NeuroImage*, vol. 83, pp. 148–157, 2013.
- [20] H. Li, J. Li, P.-C. Chang, and J. Sun, "Parametric prediction on default risk of chinese listed tourism companies by using random oversampling, isomap, and locally linear embeddings on imbalanced samples," *International Journal of Hospitality Management*, vol. 35, pp. 141–151, 2013.
- [21] R. Campello, D. Moulavi, A. Zimek, and J. Sander, "A framework for semi-supervised and unsupervised optimal extraction of clusters from hierarchies," *Data Mining and Knowledge Discovery*, vol. 27, no. 3, pp. 344–371, 2013.
- [22] L. Li, L. Jin, X. Xu, and E. Song, "Unsupervised colortexture segmentation based on multiscale quaternion gabor filters and splitting strategy," *Signal Processing*, vol. 93, no. 9, pp. 2559–2572, 2013.
- [23] M. Saeed, K. Javed, and H. Atique Babri, "Machine learning using bernoulli mixture models: Clustering, rule extraction and dimensionality reduction," *Neurocomputing*, vol. 119, pp. 366–374, 2013.
- [24] J. Wang, X. Sun, P. Liu, M. She, and L. Kong, "Sparse representation of local spatial-temporal features with dimensionality reduction for motion recognition," *Neurocomputing*, vol. 115, pp. 150–160, 2013.
- [25] P. Baranowski, W. Mazurek, and J. Pastuszka-Woźniak, "Supervised classification of bruised apples with respect to the time after bruising on the basis of hyperspectral imaging data," *Postharvest Biology and Technology*, vol. 86, pp. 249–258, 2013.
- [26] I. Santos, J. Nieves, P. Bringas, A. Zabala, and J. Sertucha, "Supervised learning classification for dross prediction in ductile iron casting production," in *Proceedings of the* 2013 IEEE 8th Conference on Industrial Electronics and Applications, ICIEA 2013, 2013, pp. 1749–1754.
- [27] G.-F. Lu and W. Zheng, "Complexity-reduced implementations of complete and null-space-based linear discriminant analysis," *Neural Networks*, vol. 46, pp. 165–171, 2013.
- [28] A. Zollanvari, J. Hua, and E. Dougherty, "Analytical study of performance of linear discriminant analysis in stochastic settings," *Pattern Recognition*, vol. 46, no. 11, pp. 3017– 3029, 2013.

- [29] A. Martínez Marín, F. Peña Blanco, C. Avilés Ramírez, L. Pérez Alba, and O. Polvillo Polo, "Selecting the best set of gas chromatography-derived fatty acids to discriminate between two finishing diets using linear discriminant analysis," *Meat Science*, vol. 95, no. 2, pp. 173–176, 2013.
- [30] K. Maliatsos, S. Vassaki, and P. Constantinou, "Interclass and intraclass modulation recognition using the wavelet transform," in *IEEE International Symposium on Personal*, *Indoor and Mobile Radio Communications, PIMRC*, 2007.
- [31] M. Bala and R. Agrawal, "Decision tree svm framework using ratio interclass and intraclass scatters," in *Proceedings of the 4th Indian International Conference on Artificial Intelligence, IICAI 2009*, 2009, pp. 2198–2206.
- [32] K. Ishida, E. Tushima, Y. Umeno, and S. Satoh, "Intraclass and interclass reliability of bs-pop," *Rigakuryoho Kagaku*, vol. 26, no. 6, pp. 731–737, 2011.
- [33] H. Qi and S. Hughes, "Using the kernel trick in compressive sensing: Accurate signal recovery from fewer measurements," in *ICASSP, IEEE International Conference* on Acoustics, Speech and Signal Processing - Proceedings, 2011, pp. 3940–3943.
- [34] S. Kung and Y. Luo, "Recursive kernel trick for network segmentation," *International Journal of Robust and Nonlinear Control*, vol. 21, no. 15, pp. 1807–1822, 2011.
- [35] T. Ahmed, X. Wei, S. Ahmed, and A.-S. Pathan, "Efficient and effective automated surveillance agents using kernel tricks," *Simulation*, vol. 89, no. 5, pp. 562–577, 2013.
- [36] S. Z. Li, "Face recognition based on nearest linear combinations," in *Proceedings of the IEEE Computer Society Conference on Computer Vision and Pattern Recognition*, 1998, pp. 839–844.
- [37] T. Covoes and E. Hruschka, "Unsupervised learning of gaussian mixture models: Evolutionary create and eliminate for expectation maximization algorithm," in 2013 IEEE Congress on Evolutionary Computation, CEC 2013, 2013, pp. 3206–3213.
- [38] Z.-G. Su, P.-H. Wang, Y.-G. Li, and Z.-K. Zhou, "Parameter estimation from interval-valued data using the expectation-maximization algorithm," *Journal of Statistical Computation and Simulation*, 2013.
- [39] A. Belghith, M. Balasubramanian, C. Bowd, R. Weinreb, and L. Zangwill, "Glaucoma progression detection using variational expectation maximization algorithm," in *Proceedings - International Symposium on Biomedical Imaging*, 2013, pp. 876–879.
- [40] M. Rodríguez-Alvarez, A. Soriano, A. Iborra, F. Sánchez, A. González, P. Conde, L. Hernndez, L. Moliner, A. Orero, L. Vidal, and J. Benlloch, "Expectation maximization (em) algorithms using polar symmetries for computed tomography (ct) image reconstruction," *Computers in Biology and Medicine*, vol. 43, no. 8, pp. 1053–1061, 2013.
- [41] S. Sakthivel, R. Lakshmipathi, and M. Manikandan, "Evaluation of feature extraction and dimensionality reduction algorithms for face recognition using orl database," in *Proceedings of the 2009 International Conference on Image Processing, Computer Vision, and Pattern Recognition, IPCV 2009*, vol. 1, 2009, pp. 367–373.
- [42] A. Deleuze, M. Gentili, and G. Vial, "Locoregional anesthesia in otorhinolaryngology: Nerve blocks of the face [anesthsie locorgionale en orl: Les blocs de la face]," *Annales Francaises d'Anesthesie et de Reanimation*, vol. 23, no. 11, pp. 1110–1113, 2004.
- [43] Z. Sun, L. Xue, Y. Xu, and H. Wang, "Marginal fisher analysis feature extraction algorithm based on multilayer auto-encoder," *Journal of Information and Computational Science*, vol. 9, no. 18, pp. 5897–5906, 2012.
- [44] R. Liu, C. Jia, E. Pang, M. Qu, S. Pang, and Z. Yu, "Global and local information based spherical marginal fisher analysis for face recognition," *Journal of Information*

and Computational Science, vol. 10, no. 4, pp. 1025–1034, 2013.

- [45] J. Liu, H. Zheng, S. Pang, C. Wu, C. Jia, and Z. Yu, "Extended marginal fisher analysis based on difference criterion," *Journal of Information and Computational Science*, vol. 10, no. 7, pp. 2051–2058, 2013.
- [46] L. Jiang, J. Xuan, and T. Shi, "Feature extraction based on semi-supervised kernel marginal fisher analysis and its application in bearing fault diagnosis," *Mechanical Systems* and Signal Processing, 2013.
- [47] G. Lu and J. Zuo, "Two-dimensional neighborhood preserving discriminant analysis for face recognition," in *Proceedings - 2010 6th International Conference on Natural Computation, ICNC 2010*, vol. 7, 2010, pp. 3447–3451.
- [48] Y.-R. Lin and Q. Wang, "Direct orthogonal neighborhood preserving discriminant analysis," Advanced Materials Research, vol. 179-180, pp. 1254–1259, 2011.
- [49] X. Liang, J. Li, and Y. Lin, "Kernel orthogonal neighborhood preserving discriminant analysis," *Advanced Materials Research*, vol. 339, no. 1, pp. 571–574, 2011.

- [50] G. Wang and W. Zhang, "Neighborhood preserving fisher discriminant analysis," *Information Technology Journal*, vol. 10, no. 12, pp. 2464–2469, 2011.
- [51] A. Lakhotia, A. Walenstein, C. Miles, and A. Singh, "Vilo: A rapid learning nearest-neighbor classifier for malware triage," *Journal in Computer Virology*, vol. 9, no. 3, pp. 109–123, 2013.
- [52] A. Dhurandhar and A. Dobra, "Probabilistic characterization of nearest neighbor classifier," *International Journal* of Machine Learning and Cybernetics, vol. 4, no. 4, pp. 259–272, 2013.
- [53] N. Khoa, D. Viet, and N. Hieu, "Classification of power quality disturbances using wavelet transform and k-nearest neighbor classifier," in *IEEE International Symposium on Industrial Electronics*, 2013.
- [54] J.-S. Wang, C.-W. Lin, and Y. Yang, "A k-nearest-neighbor classifier with heart rate variability feature-based transformation algorithm for driving stress recognition," *Neurocomputing*, vol. 116, pp. 136–143, 2013.