arXiv:1402.4689v2 [cond-mat.str-el] 14 Apr 2014

Nature of finite-temperature transition in anisotropic pyrochlore Er₂Ti₂O₇

M. E. Zhitomirsky,¹ P. C. W. Holdsworth,² and R. Moessner³

¹Service de Physique Statistique, Magnétisme et Supraconductivité,

UMR-E9001 CEA-INAC/UJF, 17 rue des Martyrs, 38054 Grenoble Cedex 9, France

²Laboratoire de Physique, École Normale Supérieure de Lyon, CNRS 69364 Lyon Cedex 07, France

³Max-Planck-Institut für Physik komplexer Systeme, 01187 Dresden, Germany

(Dated: February 19, 2014)

We study the finite-temperature transition in a model XY antiferromagnet on a pyrochlore lattice, which describes the pyrochlore material $\text{Er}_2\text{Ti}_2\text{O}_7$. The ordered magnetic structure selected by thermal fluctuations is six-fold degenerate. Nevertheless, our classical Monte Carlo simulations show that the critical behavior corresponds to the three-dimensional XY universality class. We determine an additional critical exponent $\nu_6 = 0.75 > \nu$ characteristic of a dangerously irrelevant scaling variable. Persistent thermal fluctuations in the ordered phase are revealed in Monte Carlo simulations by the peculiar coexistence of Bragg peaks and diffuse magnetic scattering, the feature also observed in neutron diffraction experiments.

PACS numbers: 75.50.Ee,

Introduction.—Geometrically frustrated magnets are widely acknowledged for their exotic disordered states, which range from classical spin ice¹ to quantum spin liquids with fractionalized excitations.^{2–4} Frustrated magnetic materials also feature various unusual types of order. An incomplete list of such states includes fractional magnetization plateaus,^{5–7} a partially ordered state,⁸ a valence bond solid,⁹ and a quantum spin-nematic.¹⁰ A recent example of unconventional magnetic order is provided by Er₂Ti₂O₇. This pyrochlore material undergoes a second-order transition at $T_N \simeq 1.2$ K into a non-coplanar k = 0 antiferromagnetic structure,^{11,12} see Fig. 1(a). The peculiarity of this magnetic state stems from the fact that it appears to be stabilized by quantum and thermal fluctuations, 13,14 a phenomenon known as order by disorder. Despite intense theoretical and experimental studies of this and other closely related pyrochlore materials¹¹⁻²⁹ a number of theoretical questions concerning Er₂Ti₂O₇ remain tantalizingly open.

One pressing issue to be addressed in the present work is the nature of the transition at T_N . This is of interest both for the compound in question and as a general example of fluctuation driven ordering. The first Monte Carlo simulations on a local axis XYpyrochlore antiferromagnet found a fluctuation-induced first-order transition.^{15,16} In our previous publication we have demonstrated that sufficiently strong anisotropic exchange interactions modify the transition to a continuous one. However, the precise critical behavior has not previously been studied. Experimental measurements^{11,23} of the order parameter exponent β and the specific heat exponent α indicate that the critical behavior of Er₂Ti₂O₇ may be close to the three-dimensional (3D) XY universality class. In contrast, the ordered antiferromagnetic structure, Fig. 1(a), breaks only a discrete Z_6 symmetry. The emergence of U(1) symmetry close to the transition point is not entirely surprising. Renormalization-group theory predicts that a Z_q anisotropy is dangerously irrelevant in 3D for $q \ge 5$.^{30,31} From a numerical point of view, the situation remains less clear. While early Monte Carlo results for a clock model³² and an anisotropic XY model³³ generally confirm the scaling conclusions, two more recent studies of spin³⁴ and orbital³⁵ models with Z_6 symmetry find values of the critical exponents β and η that are different from those of the 3D XY universality class. Thus, the critical behavior of models for Er₂Ti₂O₇ needs to be clarified from a theoretical standpoint.

Another intriguing observation from neutron diffraction experiments¹⁷ is the coexistence, below T_N and in zero magnetic field, of well-developed magnetic Bragg reflections and a broad diffuse scattering component. In the following we use large-scale Monte Carlo simulations to show that both the 3D XY universality of the transition and the coexistence of ordered and disordered components in the magnetic neutron scattering can be naturally understood and explained in the framework of our minimal spin model for $\text{Er}_2\text{Ti}_2\text{O}_7$. They also add a new twist to the story of a dangerously irrelevant anisotropy in the 3D XY model.

Model.—The low-temperature magnetic properties of $\text{Er}_2\text{Ti}_2\text{O}_7$ and a number of other pyrochlore materials are adequately represented by an effective model of interacting Kramers doublets selected by a strong crystalline electrical field.^{20,21} The control parameter for this approximation is a ratio of the exchange interaction $J \sim 0.1$ meV to the crystal-field gap $\Delta \sim 6$ meV.¹¹ The resulting pseudo-spin-1/2 Hamiltonian contains only the bilinear terms that are allowed by the crystal lattice symmetry.³⁶ Several equivalent representations have been used for this effective Hamiltonian. Below we use a convenient vector representation:

$$\hat{\mathcal{H}} = \sum_{\langle ij \rangle} \left\{ J_{zz} S_i^z S_j^z + J_{\perp} \mathbf{S}_i^{\perp} \cdot \mathbf{S}_j^{\perp} + J_{\perp}^a (\mathbf{S}_i^{\perp} \cdot \hat{\mathbf{r}}_{ij}) (\mathbf{S}_j^{\perp} \cdot \hat{\mathbf{r}}_{ij}) + J_{z\perp} \left[S_j^z (\mathbf{S}_i^{\perp} \cdot \hat{\mathbf{r}}_{ij}) + S_i^z (\mathbf{S}_j^{\perp} \cdot \hat{\mathbf{r}}_{ji}) \right] \right\}.$$
(1)

Here S_i^z is a spin projection onto the local trigonal axis,

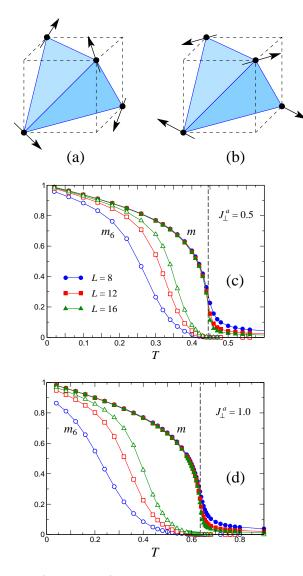


FIG. 1: (Color online) The noncoplanar magnetic structure of $\text{Er}_2\text{Ti}_2\text{O}_7$, ψ_2 state (a) and the coplanar ψ_3 state (b). Temperature dependence of two order parameters m (full symbols) and m_6 (open symbols) for $J_{\perp}^a = 0.5$ (c) and $J_{\perp}^a = 1$ (d).

 \mathbf{S}_i^{\perp} is the corresponding transverse component, and $\hat{\mathbf{r}}_{ij}$ is a unit vector along the bond joining sites *i* and *j*. Savary *et al.*¹⁴ used inelastic neutron scattering measurements in magnetic field to determine the exchange parameters corresponding to $\mathrm{Er}_2\mathrm{Ti}_2\mathrm{O}_7$. Changing between the two sets of notations for coupling constants,³⁷ we obtain $J_{\perp} =$ $0.21, J_{\perp}^a = 0.35, J_{zz} = -0.025, J_{z\perp} = 0.03$ (all in meV). As J_{zz} and $J_{z\perp}$ are small compared with the in-plane coupling constants, they can be safely neglected. As a result, one obtains the minimal model for $\mathrm{Er}_2\mathrm{Ti}_2\mathrm{O}_7$, in which the anisotropic spin interaction are restricted to spin components lying in the local XY planes.

Monte Carlo simulations.—We perform Monte Carlo (MC) simulations of the classical model (1) with $|\mathbf{S}_i| = 1$, $J_{zz} = J_{z\perp} = 0$, and $J_{\perp} = 1$ and allowing local S_i^z fluctuations, i.e., considering an effective XXZ model. The

critical behavior is expected to be the same for classical and quantum models. Note that the high-temperature series expansion, the only other technique suitable for numerical investigation of anisotropic pyrochlores, gives a reasonably accurate estimate for T_c but has been so far unable to predict the critical properties.²⁷

Our MC simulations were done for periodic clusters with $N = 4L^3$ spins for various values of the control parameter J_{\perp}^a . We use Metropolis single spin-flip updates restricting the spin motion to increase the acceptance rate. In addition, micro-canonical over-relaxation steps were added to accelerate the random walk through phase space.^{38,39} Typically a measurement was taken after 5 Metropolis steps, followed by 5 over-relaxation sweeps. This hybrid algorithm performs significantly better than a plain Metropolis algorithm allowing us to simulate clusters up to L = 30. Statistical averages and the error bars were estimated by making 100 independent cooling runs.

The ordered magnetic state of $\text{Er}_2\text{Ti}_2\text{O}_7$, $[\psi_2, \text{Fig. 1(a)}]$, transforms according to the two-component E (Γ_5) irreducible representation of the tetrahedral point group T_d . A competing coplanar state ψ_3 is shown in Fig. 1(b). The two states form a basis of the *E*-representation such that $\psi_2 \sim (2z^2 - x^2 - y^2)$ and $\psi_3 \sim (x^2 - y^2)$. Accordingly, any lowest-energy spin configuration may be linearly decomposed into

$$m_x = \frac{1}{N} \sum_i \mathbf{S}_i \cdot \hat{\mathbf{x}}_n, \quad m_y = \frac{1}{N} \sum_i \mathbf{S}_i \cdot \hat{\mathbf{y}}_n, \quad (2)$$

where the orthogonal axes $\hat{\mathbf{x}}_n \perp \hat{\mathbf{y}}_n$ on each site of a tetrahedron coincide with spin directions for the two states in Fig. 1. Our MC simulations measure statistical averages of $m = (m_x^2 + m_y^2)^{1/2}$ and

$$m_6 = \left[(m_x + im_y)^6 + (m_x - im_y)^6 \right] / (2m^5) \,. \tag{3}$$

The total order parameter m gives the sublattice magnetization, whereas the clock-type order parameter $m_6 = m \cos 6\theta$ distinguishes between ψ_2 and ψ_3 states: it is positive for the six non-coplanar ψ_2 states, $\theta_k = \pi k/3$, $k = 0, \ldots, 5$, and negative for the coplanar ψ_3 structures with $\theta_k = \pi (1+2k)/6$.

Figures 1(c) and 1(d) show the temperature dependence of the two order parameters for $J_{\perp}^a = 0.5$ and 1. In each case the transition temperatures, denoted by vertical dashed lines were obtained from the crossing points of the Binder cumulants $U_L = \langle m^4 \rangle / \langle m^2 \rangle^2$ for different cluster sizes L. We find the clock order parameter m_6 to be positive confirming selection of the ψ_2 state by thermal fluctuations.^{13,16} However, m_6 is strongly suppressed near T_c and grows as the system size increases at fixed $T < T_c$.

Scaling arguments^{31,33} suggest the following finite size behavior of the two order parameters near the transition:

$$m = L^{-\beta/\nu} f(\tau L^{1/\nu}), \quad m_6 = L^{-\beta/\nu} g(\tau L^{1/\nu_6}), \quad (4)$$

where $\tau = (T_c - T)/T_c$. It is expected that m and m_6 have the same critical exponent β , and a leading system

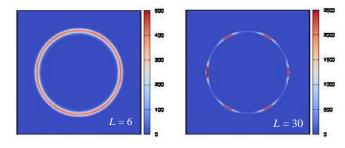


FIG. 2: (Color online) The distribution function $P(m_x, m_y)$ for clusters with L = 6 (left panel) and L = 30 (right panel) measured at T = 0.5 ($J_{\perp}^a = 1$).

size dependence in the critical region, scaling as $L^{-\beta/\nu}$. However, since the Z_6 anisotropy is dangerously irrelevant in 3D one expects the scaling function to be controlled by a second divergent length scale: While the correlation length for m is $\xi \sim |\tau|^{-\nu}$ with the standard XY value for ν ,⁴⁰ the clock order parameter m_6 only becomes nonzero above a larger length scale $\xi_6 \sim |\tau|^{-\nu_6}$ with $a_6 = \nu_6/\nu > 1$. This new scale can be interpreted as a width of a domain wall between different ψ_2 states. Inside the domain wall, the order parameter angle θ smoothly varies and is not fixed to any discrete value. Consequently, MC simulations of clusters with $L < \xi_6$ exhibit behavior typical of a U(1) symmetric model showing a finite value of m_6 only once the cluster size L exceeds a temperature dependent scale ξ_6 , see Figs. 1(c) and 1(d).

We illustrate the above behavior by showing in Fig. 2 histograms for the order parameter distribution $P(m_x, m_y)$ obtained for $J^a_{\perp} = 1$ on a small L = 6 and a large L = 30 cluster at T = 0.5 with $T_c = 0.665$. The radius of the distribution gives the average order parameter $\langle m \rangle$ and does not change appreciably between the two clusters. The angular dependence of $P(m_x, m_y)$ is, however, very different in the two cases. It is almost perfectly uniform for the small lattice, whereas the larger system exhibits pronounced peaks corresponding to the six domains of the ψ_2 state.

Critical exponents.—The finite-size scaling hypothesis yields $U_L = \tilde{f}(\tau L^{1/\nu})$ for the Binder cumulant near the transition, $|\tau| \ll 1$. Hence, detailed study of U_L allows us to determine both T_c and ν . Using small temperature steps and cluster sizes up to L = 24 we have determined $T_c = 0.4454(1)$ for $J_{\perp}^a = 0.5$ (see the Supplemental Material for further details³⁷). As shown in Fig. 3(a), an excellent data collapse is obtained for this value of T_c with $\nu = 0.672$, the best estimate for the 3D XY universality class.⁴⁰

Furthermore, in Fig. 3(b), we find a very good collapse of the order parameter data plotted as $mL^{\beta/\nu}$ vs. $\tau L^{1/\nu}$, with $\beta/\nu = 0.519$, corresponding to the 3D XY model: $\beta = 0.348$ and from scaling relations, $\eta = 0.038$. In the Supplemental Material we present results of an alternative analysis, which independently confirm the estimates for ν and η for this and other values of J_{\perp}^{2} .³⁷ Hence, the above results unambiguously establish that the transition

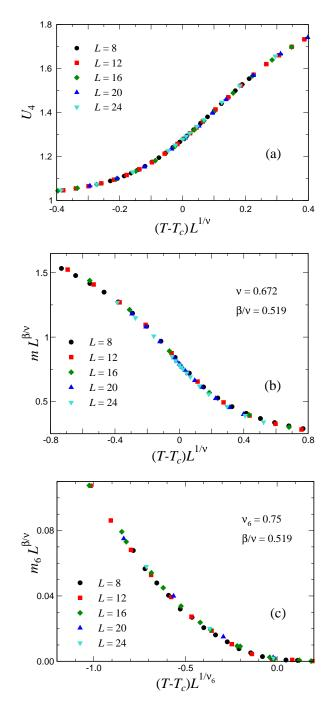


FIG. 3: (Color online) Finite-size scaling of the Monte Carlo data for the Binder cumulant U_L (a), the total order parameter m (b), and the clock order parameter m_6 (c) using 3D XY critical exponents β and ν with $T_c = 0.4454$ ($J_{\perp}^a = 0.5$).

occurring in the spin model for $\text{Er}_2\text{Ti}_2\text{O}_7$ falls in the the 3D XY universality class.

A similar scaling analysis of the MC data for m_6 allows us to determine the extra exponent ν_6 . Using the standard value for β/ν we obtain good data collapse for $\nu_6 = 0.75(2)$ shown in Fig. 3(c). This value differs sharply from $\nu_6 \approx 1.6$ obtained by Lou *et al.*,³³ who studied the

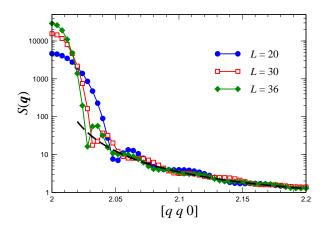


FIG. 4: (Color online) Magnetic structure factor in the vicinity of the (2,2,0) Bragg reflection obtained at T = 0.5 for $J_{\perp}^{a} = 1$. The dashed line shows $(q-2)^{-2}$ fit for the diffuse scattering wing.

XY model on a cubic lattice, perturbed by a hexagonal anisotropy. That is, the entropically driven six-fold perturbation in the present model appears to be more dangerous than the corresponding energy perturbation. This is surprising, particularly so, given the observed small values for m_6 compared to m near the transition, which confirms the weak nature of the entropic perturbation. Interestingly, our value of $a_6 = \nu_6/\nu \approx 1.12$ appears to be closer to the value $a_6 \approx 1.3$ found for an orbital model with the same Z_6 symmetry.³⁵ In the Supplemental Material we present additional MC data for $J_{\perp}^a = 1$, which show that ν_6 does not change with a varying strength of the effective Z_6 anisotropy.³⁷ Thus, the question of universality for the critical exponent ν_6 in different realizations of 3D Z_6 models appears to be an open one.

Neutron scattering.—We now turn to the peculiar line shape for the magnetic Bragg peaks observed by Ruff et al. in neutron diffraction experiments on $\text{Er}_2\text{Ti}_2\text{O}_7$.¹⁷ Measuring the elastic signal at T = 50 mK in the vicinity of the (2,2,0) Bragg reflection, they found that the resolution limited peak indicative of true long-range magnetic order coexists with broad diffuse wings characteristic of short-range spin-liquid like correlations. The elastic scattering can be simulated within the static approximation through the structure factor

$$S(\mathbf{q}) = \frac{1}{N} \sum_{i,j} e^{i\mathbf{q} \cdot (\mathbf{r}_i - \mathbf{r}_j)} \langle \mathbf{S}_i^{\perp} \cdot \mathbf{S}_j^{\perp} \rangle \,. \tag{5}$$

where \mathbf{S}_i^{\perp} now are spin components perpendicular to the wavevector. Equating this to the scattering function corresponds to setting the magnetic form factor equal to unity. In the following we adopt the standard convention for pyrochlore antiferromagnets, giving wavevectors in units of $2\pi/a$, where *a* is a linear size of the cubic cell containing 16 magnetic ions.

Figure 4 shows MC results for $S(\mathbf{q})$ on a logarithmic scale in the vicinity of the $\mathbf{Q} = (2, 2, 0)$ reflection obtained at T = 0.5 for $J^a_{\perp} = 1$ on three large clusters. The Bragg peak has a width $\propto 1/L$. After a pronounced dip, the magnetic structure factor displays a few damped finite-size oscillations with period $\Delta \mathbf{q} = 1/L$. Besides that $S(\mathbf{q})$ has a finite diffuse component, which gradually decreases with the distance from the Bragg peak. The intensity in the scattering wing follows a power law $S(\mathbf{Q} + \mathbf{q}) \sim 1/q^n$ with $n \approx 2$. The corresponding fit is shown by a dashed line in Fig. 4.

This general behavior closely resembles the experimental profile of the (2,2,0) peak in $Er_2Ti_2O_7$.¹⁷ Additional MC simulations included in Supplemental Material³⁷ show that the form of the diffuse scattering wings is maintained as the temperature is lowered but that the intensity is reduced by a factor of 4 between T = 0.5and T = 0.3 ($T_c = 0.636$). The persistence of the diffuse scattering is consistent with the phenomenon of order stabilized through fluctuations, with the temperature dependence being indicative of a thermal process. In contrast, the anomalous intensity wings have been observed experimentally at $T = 50 \text{ mK} \ll T_N$. We interpret this as a manifestation of the quantum dynamics, which are present in the original effective spin-1/2 model (1) for $Er_2Ti_2O_7$, providing evidence that, at low temperature the order is indeed maintained by quantum fluctuations, as has been previously proposed.^{11,13,14} Finally, we remark that a similar profile for the Bragg peaks was observed in $\text{Tb}_2\text{Sn}_2\text{O}_7$,⁴¹ in which ferromagnetically aligned z components of magnetic ions coexist with antiferromagnetic ordering of transverse components.

Conclusions.—The model of anisotropic XY pyrochlore antiferromagnet has been shown to reproduce essentially all experimental features of the frustrated magnetic material, $Er_2Ti_2O_7$, including a second order phase transition to the six-fold symmetric ψ_2 state, driven by an order by disorder mechanism. Our extensive Monte Carlo simulations provide convincing evidence that the transition falls into the universality class of an emergent XY symmetry. The underlying discrete symmetry manifests itself at the transition as a dangerously irrelevant scaling variable. The scaling is found to be more dangerous than in the previously studied case of energetic perturbation,^{31,33} despite a very weak onset of six-fold ordering in the critical region. Future work could investigate the role of entropic forces for this apparently nonuniversal dangerous irrelevance by, for example, studying a clock model with the same Hamiltonian. Simulated neutron scattering patterns below the transition show the coexistence of both Bragg peaks and an extensive background of diffuse scattering characteristic of spin liquid behavior in good agreement with experiment. While in the experiment the diffuse scattering persists down to low temperature, it weakens in our classical system providing evidence of the presence of extensive quantum fluctuations in $Er_2Ti_2O_7$.

We are grateful to M. J. P. Gingras and P. Dalmas de Réotier for useful discussions and to M. V. Gvozdikova for help with Monte Carlo simulations. MEZ and PCWH acknowledge hospitality of the Max Planck Institute for the Physics of Complex Systems, where part of this work

was performed.

- ¹ M. J. Harris, S. T. Bramwell, D. F. McMorrow, T. Zeiske, and K. W. Godfrey, Phys. Rev. Lett. **79**, 2554 (1997).
- ² R. Coldea, D. A. Tennant, A. M. Tsvelik, and Z. Tylczynski, Phys. Rev. Lett. 86, 1335 (2001).
- ³ M. A. de Vries, J. R. Stewart, P. P. Deen, J. O. Piatek, G. J. Nilsen, H. M. Ronnow, and A. Harrison, Phys. Rev. Lett. **103**, 237201 (2009).
- ⁴ T.-H. Han, J. S. Helton, S. Chu, D. G. Nocera, J. A. Rodriguez-Rivera, C. Broholm, and Y. S. Lee, Nature **492**, 406 (2012).
- ⁵ H. Kageyama, K. Onizuka, Y. Ueda, N. V. Mushnikov, T. Goto, K. Yoshimura, and K. Kosuge, Phys. Rev. Lett. 82, 3168 (1999).
- ⁶ H. Ueda, H. A. Katori, H. Mitamura, T. Goto, and H. Takagi, Phys. Rev. Lett. **94**, 047202 (2005).
- ⁷ N. A. Fortune, S. T. Hannahs, Y. Yoshida, T. E. Sherline, T. Ono, H. Tanaka, and Y. Takano, Phys. Rev. Lett. **102**, 257201 (2009).
- ⁸ J. R. Stewart, G. Ehlers, A. S. Wills, S. T. Bramwell, and J. S. Gardner, J. Phys. Condens. Matter **16**, L321 (2004).
- ⁹ M. Tamura, A. Nakao, and R. Kato, J. Phys. Soc. Jpn. 75, 093701 (2006).
- ¹⁰ M. Mourigal, M. Enderle, B. Fåk, R. K. Kremer, J. M. Law, A. Schneidewind, A. Hiess, and A. Prokofiev, Phys. Rev. Lett. **109**, 027203 (2012).
- ¹¹ J. D. M. Champion, M. J. Harris, P. C. W. Holdsworth, A. S. Wills, G. Balakrishnan, S. T. Bramwell, E. Cizmar, T. Fennell, J. S. Gardner, J. Lago, D. F. McMorrow, M. Orendac, A. Orendacova, D. McK. Paul, R. I. Smith, M. T. F. Telling, and A. Wildes, Phys. Rev. B 68, 020401(R) (2003).
- ¹² A. Poole, A. S. Wills, and E. Lelièvre-Berna, J. Phys.: Condens. Matter **19**, 452201 (2007).
- ¹³ M. E. Zhitomirsky, M. V. Gvozdikova, P. C. W. Holdsworth, and R. Moessner, Phys. Rev. Lett. **109**, 077204 (2012).
- ¹⁴ L. Savary, K. A. Ross, B. D. Gaulin, J. P. C. Ruff, and L. Balents, Phys. Rev. Lett. **109**, 167201 (2012).
- ¹⁵ S. T. Bramwell, M. J. P. Gingras, and J. N. Reimers, J. Appl. Phys. **76**, 5523 (1994).
- ¹⁶ J. D. M. Champion and P. C. W. Holdsworth, J. Phys.: Condens. Matter 16, S665 (2004).
- ¹⁷ J. P. C. Ruff, J. P. Clancy, A. Bourque, M. A. White, M. Ramazanoglu, J. S. Gardner, Y. Qiu, J. R. D. Copley, M. B. Johnson, H. A. Dabkowska, and B. D. Gaulin, Phys. Rev. Lett. **101**, 147205 (2008).
- ¹⁸ S. S. Sosin, L. A. Prozorova, M. R. Lees, G. Balakrishnan, and O. A. Petrenko, Phys. Rev. B 82, 094428 (2010).
- ¹⁹ H. B. Cao, I. Mirebeau, A. Gukasov, P. Bonville, and C. Decorse, Phys. Rev. B 82, 104431 (2010).
- ²⁰ S. Onoda and Y. Tanaka, Phys. Rev. Lett. **105**, 047201 (2010).
- ²¹ K. A. Ross, L. Savary, B. D. Gaulin, and L. Balents, Phys. Rev. X 1, 021002 (2011).
- ²² O. A. Petrenko, M. R. Lees, and G. Balakrishnan, J. Phys.: Condens. Matter 23, 164218 (2011).
- ²³ P. Dalmas de Réotier, A. Yaouanc, Y. Chapuis, S. H. Curnoe, B. Grenier, E. Ressouche, C. Marin, J. Lago, C.

- Baines, and S. R. Giblin, Phys. Rev. B **86**, 104424 (2012). ²⁴ P. Bonville, S. Petit, I. Mirebeau, J. Robert, E. Lhotel, and
- C. Paulsen, J. Phys.: Condens. Matter **25**, 275601 (2013).
- ²⁵ N. R. Hayre, K. A. Ross, R. Applegate, T. Lin, R. R. P. Singh, B. D. Gaulin, and M. J. P. Gingras, Phys. Rev. B 87, 184423 (2013).
- ²⁶ A. W. C. Wong, Z. Hao, and M. J. P. Gingras, Phys. Rev. B 88, 144402 (2013).
- ²⁷ J. Oitmaa, R. R. P. Singh, B. Javanparast, A. G. R. Day, B. V. Bagheri, and M. J. P. Gingras, Phys. Rev. B 88, 220404 (2013).
- ²⁸ P. A. McClarty, P. Stasiak, and M. J. P. Gingras, Phys. Rev. B **89**, 024425 (2014).
- ²⁹ K. A. Ross, Y. Qiu, J. R. D. Copley, H. A. Dabkowska, and B. D. Gaulin, Phys. Rev. Lett. **112**, 057201 (2014).
- ³⁰ D. Blankschtein, M. Ma, A. N. Berker, G. S. Grest, and C. M. Soukoulis, Phys. Rev. B **29**, 5250 (1984).
- ³¹ M. Oshikawa, Phys. Rev. B **61**, 3430 (2000).
- ³² J. Hove and A. Sudbo, Phys. Rev. E **68**, 046107 (2003).
- ³³ J. Lou, A. W. Sandvik, and L. Balents, Phys. Rev. Lett. 99, 207203 (2007).
- ³⁴ G.-W. Chen, arXiv:1008.3038.
- ³⁵ S. Wenzel and A. M. Läuchli, Phys. Rev. Lett. **106**, 197201 (2011).
- ³⁶ S. H. Curnoe, Phys. Rev. B **78**, 094418 (2008).
- ³⁷ See Supplemental Material at http://link.aps.org/ supplemental/10.1103/PhysRevB.89.140403 for different notations of exchange parameters and additional MC data.
- ³⁸ M. Creutz, Phys. Rev. D **36**, 515 (1987).
- ³⁹ M. E. Zhitomirsky, Phys. Rev. B **78**, 094423 (2008).
- ⁴⁰ M. Campostrini, M. Hasenbusch, A. Pelissetto, and E. Vicari, Phys. Rev. B 74, 144506 (2006).
- ⁴¹ Y. Chapuis, A. Yaouanc, P. Dalmas de Réotier, S. Pouget, P. Fouquet, A. Cervellino, and A. Forget, J. Phys.: Condens. Matter **19**, 446206 (2007).

Supplemental material for "Nature of finite-temperature transition in anisotropic pyrochlore $\text{Er}_2\text{Ti}_2\text{O}_7$ "

M. E. Zhitomirsky¹, P. C. W. Holdsworth², and R. Moessner³

¹Service de Physique Statistique, Magnétisme et Supraconductivité, UMR-E9001 CEA-INAC/UJF, 17 rue des Martyrs, 38054

Grenoble Cedex 9, France

²Laboratoire de Physique, École Normale Supérieure de Lyon, CNRS 69364 Lyon Cedex 07, France

³Max-Planck-Institut für Physik komplexer Systeme, 01187 Dresden, Germany

(Dated: February 19, 2014)

I. EFFECTIVE SPIN HAMILTONIAN

The rare-earth magnetic ions in pyrochlore materials are subject to a strong crystalline electrical field with trigonal symmetry. As a result, the energy levels of Er^{3+} ions with J = 15/2 are split into eight Kramers doublets. At temperatures below the crystal-field splitting energy scale the erbium magnetic moments can be represented by effective pseudo-spin-1/2 operators. The effective exchange Hamiltonian is a bilinear form of these operators which is symmetric under corresponding crystal-lattice transformations. In order to determine the most general form of anisotropic exchange interaction, let us consider a pair of magnetic ions placed in the positions

$$\mathbf{r}_1 = (0, 0, 0)$$
 and $\mathbf{r}_2 = (1/4, 1/4, 0)$. (6)

The local bond frame consists of $\hat{\mathbf{x}}_0$ pointing along the bond and $\hat{\mathbf{z}}_0$ in the direction of the four-fold cubic axis orthogonal to the bond:

$$\hat{\mathbf{x}}_0 = \frac{1}{\sqrt{2}}(1,1,0)$$
, $\hat{\mathbf{y}}_0 = \frac{1}{\sqrt{2}}(-1,1,0)$, $\hat{\mathbf{z}}_0 = (0,0,1)$. (7)

The bond Hamiltonian is symmetric under the reflection $\hat{\sigma}_y, y \to -y$, and the two-fold rotation about $\hat{\mathbf{z}}_0, C_z^2: x \to -x$, $1 \leftrightarrow 2$. As a result,

$$\hat{\mathcal{H}}_{12} = J_{x_0 x_0} S_1^{x_0} S_2^{x_0} + J_{y_0 y_0} S_1^{y_0} S_2^{y_0} + J_{z_0 z_0} S_1^{z_0} S_2^{z_0} + D(S_1^{z_0} S_2^{x_0} - S_1^{x_0} S_2^{z_0}) .$$

$$\tag{8}$$

Thus, the bond Hamiltonian is parameterized by four independent interaction constants, cf. [1]. The first three terms in (8) are symmetric under permutation of spins and describe the anisotropic exchange interactions, whereas the last antisymmetric term corresponds to the Dzyaloshinskii-Moriya (DM) interaction. In agreement with Ref. [2], the DM vector for a given bond is parallel to the opposite bond of the same tetrahedron.

For pyrochlore materials with pronounced Ising or planar anisotropy it is convenient to transform to a local basis with $\hat{\mathbf{z}}_i$ being oriented along the trigonal axis on each site. For the pair of spins (6), a suitable choice of the local axes is

$$\hat{\mathbf{x}}_{1} = \frac{1}{\sqrt{6}}(1, 1, -2) , \qquad \hat{\mathbf{y}}_{1} = \frac{1}{\sqrt{2}}(-1, 1, 0) , \qquad \hat{\mathbf{z}}_{1} = \frac{1}{\sqrt{3}}(1, 1, 1) , \\ \hat{\mathbf{x}}_{2} = \frac{1}{\sqrt{6}}(-1, -1, -2) , \qquad \hat{\mathbf{y}}_{2} = \frac{1}{\sqrt{2}}(1, -1, 0) , \qquad \hat{\mathbf{z}}_{2} = \frac{1}{\sqrt{3}}(-1, -1, 1) .$$
(9)

The bond Hamiltonian (8) transforms into

$$\hat{\mathcal{H}}_{12} = J_{xx}S_1^x S_2^x + J_{yy}S_1^y S_2^y + J_{zz}S_1^z S_2^z + J_{xz}(S_1^z S_2^x + S_1^x S_2^z)$$
(10)

in the new basis. Due to staggered local axes, the antisymmetric DM term acquires a symmetric form in this basis. Extending (10) over the whole lattice we write, following our previous work [3]

$$\hat{\mathcal{H}} = \sum_{\langle ij\rangle} \left\{ J_{zz} S_i^z S_j^z + J_{\perp} \mathbf{S}_i^{\perp} \cdot \mathbf{S}_j^{\perp} + J_{\perp}^a (\mathbf{S}_i^{\perp} \cdot \hat{\mathbf{r}}_{ij}) (\mathbf{S}_j^{\perp} \cdot \hat{\mathbf{r}}_{ij}) + J_{z\perp} \left[S_j^z (\mathbf{S}_i^{\perp} \cdot \hat{\mathbf{r}}_{ij}) + S_i^z (\mathbf{S}_j^{\perp} \cdot \hat{\mathbf{r}}_{ji}) \right] \right\},$$
(11)

where \mathbf{S}_i^{\perp} are spin components perpendicular to the local trigonal axes z_i and $\hat{\mathbf{r}}_{ij}$ is a unit vector in the bond direction. Using the coupling constants defined by Eq. (11), the bond Hamiltonian for a pair of spins (6) in the basis (9) can be once more expressed as

$$\hat{\mathcal{H}}_{12} = J_{zz} S_1^z S_2^z - J_\perp S_1^y S_2^y + \frac{1}{3} (J_\perp - J_\perp^a) S_1^x S_2^x + \frac{1}{\sqrt{3}} J_{z\perp} (S_1^z S_2^x + S_1^x S_2^z) .$$
⁽¹²⁾

An alternative form for the effective Hamiltonian for a spin-1/2 anisotropic pyrochlore antiferromagnet has been used in [4-6]:

$$\hat{\mathcal{H}} = \sum_{\langle ij \rangle} \left\{ J_{zz} S_i^z S_j^z - J_{\pm} (S_i^+ S_j^- + S_i^- S_j^+) + J_{\pm\pm} (\gamma_{ij} S_i^+ S_j^+ + \gamma_{ij}^* S_i^- S_j^-) + J_{z\pm} \left[S_j^z (\zeta_{ij} S_i^+ + \zeta_{ij}^* S_i^-) + i \leftrightarrow j \right] \right\}, (13)$$

where $\gamma_{ij} = e^{2\pi i n/3}$ and $\zeta_{ij} = -\gamma_{ij}^*$ depending on the bond direction. For the axes choice (9) one has $\gamma_{12} = -\zeta_{12} = 1$. Substituting this into Eq. (13) and comparing to (12) we obtain the following relation between the two sets of exchange parameters:

$$J_{\perp} = 2(J_{\pm} + J_{\pm\pm}), \qquad J_{\perp}^a = 8J_{\pm} - 4J_{\pm\pm}, \qquad J_{z\perp} = -2\sqrt{3}J_{z\pm}.$$
(14)

Using inelastic neutron-scattering in strong magnetic field, Savary *et al.* [6] estimated the exchange constants in $\text{Er}_2\text{Ti}_2\text{O}_7$ as

$$J_{\pm} = 6.5 \pm 0.75$$
, $J_{\pm\pm} = 4.2 \pm 0.5$, $J_{zz} = -2.5 \pm 1.8$, $J_{z\pm} = -0.88 \pm 1.5$, in 10^{-2} meV. (15)

Applying (14) we obtain

$$J_{\perp} = 0.21(2) \text{ meV}, \quad J_{\perp}^{a} = 0.35(5) \text{ meV}, \quad J_{zz} = -0.025(2) \text{ meV}, \quad J_{z\perp} = 0.03(5) \text{ meV}.$$
 (16)

The above values confirm the planar character of the interaction between Er^{3+} moments as well as a significant anisotropy for the in-plane exchange constants $J_{\perp}^a/J_{\perp} \approx 1.67$. Our previous estimate [3] of the main exchange parameters for $\text{Er}_2\text{Ti}_2\text{O}_7$ based on zero-field magnon dispersion data by Ruff *et al.* [7] gives $J_{\perp} \approx 0.24$ meV and $J_{\perp}^a/J_{\perp} \approx 1.2$. There is a reasonable correspondence between the two sets of parameters. Hence, the gross features in the behavior of $\text{Er}_2\text{Ti}_2\text{O}_7$ can be explained in the model with just two exchange parameters J_{\perp} and J_{\perp}^a .

II. MONTE CARLO RESULTS

Classical Monte Carlo (MC) simulations have been performed for the XXZ spin Hamiltonian

$$\hat{\mathcal{H}} = \sum_{\langle ij\rangle} \left[\mathbf{S}_i^{\perp} \cdot \mathbf{S}_j^{\perp} + J_{\perp}^a (\mathbf{S}_i^{\perp} \cdot \hat{\mathbf{r}}_{ij}) (\mathbf{S}_j^{\perp} \cdot \hat{\mathbf{r}}_{ij}) \right]$$
(17)

using the hybrid algorithm described in the main text.

Temperature dependence of the two relevant order parameters for three values of J_{\perp}^{a} is shown in Figure 5. While the total order parameter m exhibits a behavior typical of a second-order transition, the clock order parameter m_{6} has an anomalous temperature dependence with a remarkable inverse finite-size scaling. Such behavior is explained by the dangerously irrelevant role of the six-fold anisotropy at a 3D XY transition and appearance of an additional length-scale $\xi_{6} > \xi$ below T_{c} . The temperature interval, where m_{6} is suppressed compared to m, grows with increasing J_{\perp}^{a} . This tendency is explained by a reduction of the effective effective Z_{6} anisotropy generated by thermal as well as

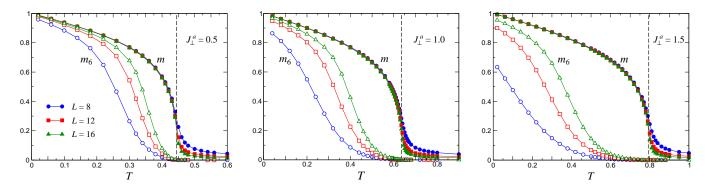


FIG. 5: Temperature dependence of the two order parameters on clusters with L = 8, 12, 16 for three different values of J_{\perp}^{2} . Full symbols correspond to m, while open symbols show m_{6} . The vertical dashed lines indicate the respective transition temperatures determined from the crossing points of the Binder cumulants U_{L} .

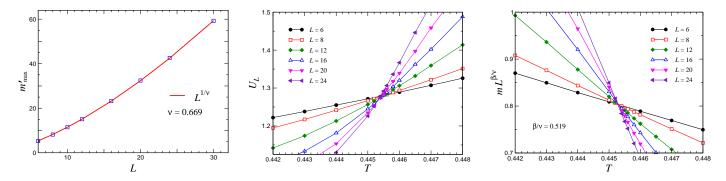


FIG. 6: Monte Carlo results for the model (17) with $J^a_{\perp} = 0.5$. Left panel: finite-size scaling of the maximum of the logarithmic derivative of the order parameter m'_{log} , see Eq. (18). The solid line is a fit to $L^{1/\nu}$, with $\nu \approx 0.669$. Central panel: temperature dependence of the Binder cumulants close to T_c . Right panel: temperature dependence of the rescaled order parameter.

by quantum fluctuations [3]. Indeed, for $J_{\perp}^a = 4$ the bond Hamiltonian (12) acquires a spurious symmetry between x and y components such that the degeneracy between ψ_2 and ψ_3 states becomes exact [8].

Below we provide additional Monte Carlo data and their analysis, which further support the conclusions about the critical behavior of the model (17) presented in the main text.

To verify the 3D XY universality of the transition we fix the exchange anisotropy parameter to $J_{\perp}^{a} = 0.5$, the lowest value among three plots in Fig. 5. The entropically generated Z_{6} anisotropy is strongest and, hence, most relevant for this value of J_{\perp}^{a} . To determine the value of the critical exponent ν we measure, in Monte Carlo simulations, the logarithmic derivative of the order parameter

$$m'_{\rm log} = \frac{1}{m} \frac{dm}{dT} = \frac{1}{T^2} \left(\frac{\langle m\hat{\mathcal{H}} \rangle}{\langle m \rangle} - \langle \hat{\mathcal{H}} \rangle \right).$$
(18)

As a function of temperature, m'_{log} exhibits a maximum near T_c . The height of the maximum $m'_{max} = \max\{m'_{log}\}$ scales with system size according to

$$m_{\rm max}' \sim L^{1/\nu} \,. \tag{19}$$

Thus, from the scaling of the peak data one can obtain an unbiased estimate for the critical exponent ν . The corresponding Monte Carlo results are presented in the left panel of Figure 6. The best fit is shown by the solid line and yields $\nu = 0.669(2)$, which nicely agrees with the 3D XY value $\nu = 0.672$ [9].

To fully establish the universality class of the transition, we need to evaluate a second critical exponent, for example, η . All other critical exponents can be determined using known values of η and ν from the scaling relations. In particular, the order parameter exponent β is found from

$$\frac{\beta}{\nu} = \frac{d}{2} - 1 + \frac{\eta}{2}$$
(20)

with $\beta/\nu = 0.5 + \eta/2$ in 3D. Thus, we shall be checking the value of $\beta/\nu = 0.519$ rather than the value of $\eta = 0.038$ for the 3D XY universality class [9].

The ratio β/ν enters the finite-size scaling law for m:

$$m = L^{-\beta/\nu} f(\tau L^{1/\nu}) \tag{21}$$

with $\tau = T - T_c$, see, e.g., [10]. Hence, by plotting $mL^{\beta/\nu}$ versus T for various system sizes with the correct value of β/ν one should obtain crossing of different curves at $T = T_c$, very similar to the standard procedure widely adopted for Binder cumulants.

Before using the above approach for the rescaled order parameter one needs to obtain an independent estimate for the transition temperature. The central panel of Fig. 6 shows the Binder cumulants $U_L(T) = \langle m^4 \rangle / \langle m^2 \rangle^2$ close to T_c . From the crossing point we obtain an accurate value of the critical temperature $T_c^U \approx 0.4454(1)$. The right panel of the same Figure presents the MC data for the scaled order parameter $mL^{\beta/\nu}$ with $\beta/\nu = 0.519$ corresponding to the 3D XY value of $\eta = 0.038$, see [9]. The curves corresponding to different linear sizes L cross at $T_c^m \approx 0.4453(1)$. The remarkable closeness of the two estimates for the transition temperature, T_c^U and T_c^m , may be used as a quantitative confirmation of the 3D XY value for η .

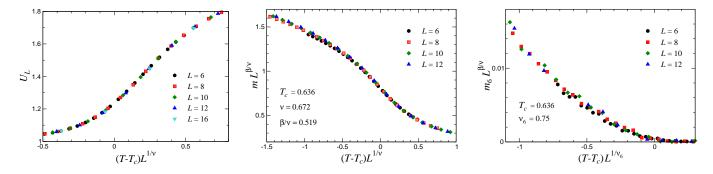


FIG. 7: Monte Carlo results for the model (17) with $J_{\perp}^{a} = 1$. Finite-size scaling of the Binder cumulants U_{L} (left panel), the total order parameter m (central panel), and the clock order parameter m_{6} (right panel) using the 3D XY critical exponents β and ν with $T_{c} = 0.636$.

To conclude the analysis, we give a brief check of the critical behavior for another value of $J_{\perp}^a = 1$. Figure 7 shows standard data collapse plots for the Binder cumulants (left panel) and the order parameter (central panel) obtained with the 3D XY values of ν and β and $T_c = 0.636$. This perfect data collapse further confirms the expected irrelevance of the anisotropy in 3D. A similar scaling analysis of the MC data for the clock order parameter m_6 is shown in the right panel. A good data collapse is obtained with $\nu_6 = 0.75(2)$, the same value as for $J_{\perp}^a = 0.5$ (see the main text). A somewhat larger statistical scattering of the MC data for $J_{\perp}^a = 1$ compared to $J_{\perp}^a = 0.5$ (main text, Fig. 3(c)) appears because of the much smaller values of m_6 in the vicinity of T_c , see Fig. 5. Thus, the critical properties of the clock order parameter appear to be independent of the strength of the anisotropic exchange J_{\perp}^a .

To finish the discussion of the transition in the anisotropic XY pyrochlore antiferromagnet (17) we show in the left panel of Fig. 8 the dependence of T_c on the anisotropy parameter J^a_{\perp} . The open circle shows an approximate position of the tricritical point $(J^*, T^*) \approx (0.1, 0.218)$. For $0 < J^a_{\perp} < J^*$ the transition into the ψ_2 state is of the first order, whereas for $J^a_{\perp} > J^*$ it becomes to be a second order transition.

Finally, we show in the right panel of Figure 8 the temperature dependence of the diffuse scattering intensity in the vicinity of the (2,2,0) magnetic Bragg peak. Our classical Monte Carlo results for $S(\mathbf{q})$ strongly resemble the experimental neutron data of Ruff *et al.* [7] on the coexistence of static magnetic order and the diffuse magnetic component in $\text{Er}_2\text{Ti}_2\text{O}_7$. For the classical model (17) the shape of the diffuse wing stays approximately constant with $S(\mathbf{q}) \approx 1/(q-2)^2$ power law decay, whereas the intensity is significantly reduced with lowering *T*. We interpret the persistent presence of the diffuse scattering below T_N as being due to short-wavelength fluctuations, which are responsible for the order by disorder selection in the anisotropic *XY* pyrochlore antiferromagnet (11).

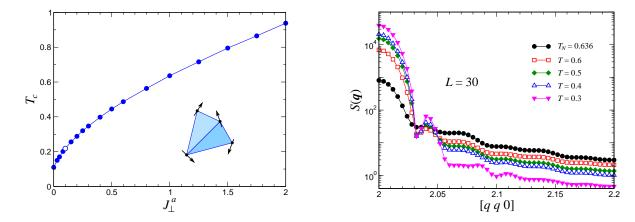


FIG. 8: Left panel: Dependence of the transition temperature T_c versus the anisotropy parameter J_{\perp}^a (both in units of J_{\perp}) for the anisotropic XY pyrochlore (17). Right panel: Temperature variations of the magnetic structure factor in the vicinity of the (2,2,0) Bragg reflection obtained on a cluster with the linear size L = 30 ($J_{\perp}^a = 1$).

- [1] S. H. Curnoe, Phys. Rev. B **78**, 094418 (2008).
- [2] M. Elhajal, B. Canals, R. Sunyer, and C. Lacroix, Phys. Rev. B 71, 094420 (2005).
- [3] M. E. Zhitomirsky, M. V. Gvozdikova, P. C. W. Holdsworth, and R. Moessner, Phys. Rev. Lett. 109, 077204 (2012).
- [4] S. Onoda and Y. Tanaka, Phys. Rev. Lett. 105, 047201 (2010).
- [5] K. A. Ross, L. Savary, B. D. Gaulin, and L. Balents, Phys. Rev. X 1, 021002 (2011).
- [6] L. Savary, K. A. Ross, B. D. Gaulin, J. P. C. Ruff, and L. Balents, Phys. Rev. Lett. 109, 167201 (2012).
- [7] J. P. C. Ruff, J. P. Clancy, A. Bourque, M. A. White, M. Ramazanoglu, J. S. Gardner, Y. Qiu, J. R. D. Copley, M. B. Johnson, H. A. Dabkowska, and B. D. Gaulin, Phys. Rev. Lett. **101**, 147205 (2008).
- [8] A. W. C. Wong, Z. Hao, and M. J. P. Gingras, Phys. Rev. B 88, 144402 (2013).
- [9] M. Campostrini, M. Hasenbusch, A. Pelissetto, and E. Vicari, Phys. Rev. B 74, 144506 (2006).
- [10] M. N. Barber, Finite-size scaling, in *Phase Transitionas and Critical Phenomena* vol. 8, edited by C. Domb and J. L. Lebowitz (Academic Press, London, 1983).