Benford's Law in Astronomy

Theodoros Alexopoulos* National Technical University of Athens

Stefanos Leontsinis[†] National Technical University of Athens Brookhaven National Laboratory (Dated: September 11, 2014)

Benford's law predicts the occurrence of the n^{th} digit of numbers in datasets originating from various sources all over the world, ranging from financial data to atomic spectra. It is intriguing that although many features of Benford's law have been proven, it is still not fully mathematically understood. In this paper we investigate the distances of galaxies and stars by comparing the first, second and third significant digit probabilities with Benford's predictions. It is found that the distances of galaxies follow the first digit law reasonable well, and that the star distances agree very well with the first, second and third significant digit.

I. INTRODUCTION

In 1881 the astronomer and mathematician S. Newcomb made a remarkable observation with respect to logarithmic books [1]. He noticed that the first pages were more worn out than the last. This led him to the conclusion that the significant digits of various physical datasets are not distributed with equal probability but the smaller significant digits are favored. In 1938 F. Benford continued this study and he derived the law of the anomalous numbers [2].

The general significant digit law [3] for all $k \in \mathbb{N}$, $d_1 \in \{1, 2, \ldots, 9\}$ and $d_k \in \{0, 1, \ldots, 9\}$, for $k \ge 2$ is

$$P(d_1, d_2, \dots, d_k) = \log_{10} \left[1 + \left(\sum_{i=1}^k d_i \times 10^{k-i} \right)^{-1} \right]_{(1)}$$

where d_k is the k^{th} leftmost digit. For example, the probability to find a number whose first leftmost digit is 2, second digit is 3 and third is 5 is $P(d_1 = 2, d_2 = 3, d_3 = 5) = \log_{10}(1 + 1/235) = 0.18\%$.

For the first significant digit can be written as

$$P(k) = \log_{10}\left(1 + \frac{1}{k}\right), \ k = 1, 2, \dots, 9$$
 (2)

This law has been tested against various datasets ranging from statistics [4] to geophysical sciences [5] and from financial data [6] to multiple choice exams [7]. Studies were also performed in physical data like complex atomic spectra [8], full width of hadrons [9] and half life times for alpha and β decays [10, 11].

An interesting property of this law is that it is invariant under the choice of units of the dataset (scale invariance) [12]. For example, if the dataset contains lengths, the probability of the first significant digits is invariant in the case that the units are chosen to be meters, feet or miles.

Still, Benford's law is not fully understood mathematically. A great step was done with the extension of scale to base invariance (the dependance of the base in which numbers are written) by Theodore Hill [13]. Combining these features and realising that all the datasets that follow Benford's law are a mixture from different distributions, he made the most complete explanation of the law. Another approach in the explanation of the logarithmic law was examined by Jeff Boyle [14] using the Fourier series method.

II. NEW NUMERICAL SEQUENCES AND BENFORD'S LAW

A simple example of Benford's law is performed on numerical sequences. It is already proven that the Fibonacci and Lucas numbers obey the Benford's law [15]. The three additional numerical sequences considered in this paper are:

- Jacobsthal numbers (J_n) , defined as
 - $-J_0 = 0$ - J₁ = 1 - J_n = J_{n-1} + 2J_{n-2}, $\forall n > 1$
- Jacobsthal-Lucas numbers (JL_n) , defined as

$$-JL_{0} = 2$$

-JL_{1} = 1
-JL_{n} = JL_{n-1} + 2JL_{n-2}, \forall n > 1

• and Bernoulli numbers (B_n) , defined by the contour interval

$$-B_0 = 1$$

^{*} Theodoros.Alexopoulos@cern.ch

[†] Stefanos.Leontsinis@cern.ch

$$-B_n = \frac{n!}{2\pi i} \oint \frac{z}{e^z - 1} \frac{dz}{z^{n+1}}$$

A sample of the first 1000 numbers of these sequences is used to extract the probabilities of the first significant digit to take the values 1, 2, ..., 9 and the second and third significant digits to be 0, 1, ..., 9. The results can be seen in figure 1. Full circles represent the result from the analysis of the Jacobsthal and Jacobsthal-Lucas numbers and the empty circles indicate the probabilities calculated from Benford's formula (equation 1). It is clear that all three sequences follow Benford's law for the first (black), second (red) and third (blue) significant digit.

In the following sections we examine the distances of stars and galaxies and compare the probabilities of occurrence of the first, second and third significant digit with Benford's logarithmic law. If the location of the galaxies in our universe and the stars in our galaxy are caused by uncorrelated random processes, Benford's law might not be followed because each digit would be equiprobable to appear. To our knowledge this is the first paper that attempts to correlate cosmological observables with Benford's law.

III. APPLICATIONS TO ASTRONOMY

Cosmological data with accurate measurements of celestial objects are available since the 1970s. We examine if the frequencies of occurrence of the first digits of the distances of galaxies and stars follow Benford's law.

A. Galaxies

We use the measured distances of the galaxies from references [16, 87]. The distances considered on this dataset are based on measurements from type II Supernova and all the units are chosen to be Mpc. The type-II supernova (SNII) radio standard candle is based on the maximum absolute radio magnitude reached by these explosions, which is $5.5 \times 10^{23} \text{ ergs/s/Hz}$.

The total number of galaxies selected is 702 with distances reaching 1660 Mpc (see figure III A left). The results can be seen in figure 3(a) where with open circles we notate Benford's law predictions and the measurements with the circle. Unfortunately due to lack of statistics the second and the third significant digit cannot be analyzed. The trend of the distribution tends to follow Benford's prediction reasonably well.

B. Stars

The information for the distances of the stars is taken from the HYG database [88]. In this list 115 256 stars are included, with distances reaching up to 14 kpc. The full dataset used for the extraction of the result can be seen in figure III A. The result after analysing this dataset can

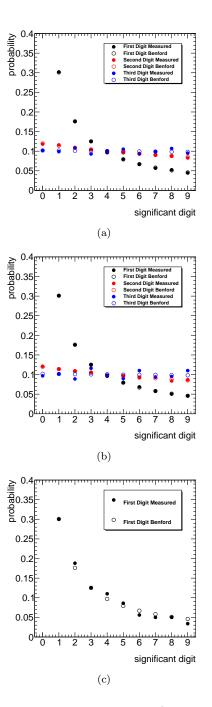


FIG. 1. Comparison of Benford's law (empty circles) predictions and the distribution of the first, second and third significant digit of the (a) Jacobsthal, (b) Jacobsthal-Lucas and (c) Bernoulli sequences (full circles). The probabilities for the first digit is plotted with black, the second with red and the third with blue circles according to Benford's law.

be seen in figure 3(b). The first (black full circles) and especially the second (red full circles) and the third (blue full circles) significant digits follow well the probabilities predicted by Benford's law (empty circles).

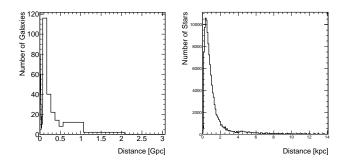


FIG. 2. Complete dataset from where the measurements for the galaxies (left) and stars (right) is shown.

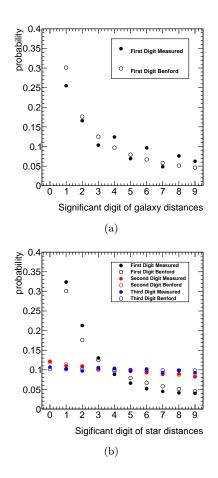


FIG. 3. Comparisons of Benford's law (empty circles) and the distribution of the first (black), second (red) and third (blue) significant digit of the distances of the (a) galaxies and (b) stars (full circles).

IV. SUMMARY

The Benford law of significant digits was applied for the first time to astronomical measurements. It is shown that the stellar distances in the HYG database follow this law quite well for the first, second and third significant digits. Also, the probabilities of the first significant digit of galactic distances using the Type II supernova photosphere method is in good agreement with the Benford distribution; however, the errors are sufficiently large so that additional digits cannot be analyzed. We note, however, that the plots in figure III A indicate that selection effects due to the magnitude limits of both samples may be responsible for this behaviour and so it is not firmly established. Therefore it is necessary to repeat this study using different galactic distance measures and larger catalogs of both galaxies and stars to see if the Benford law is still followed when larger distances are probed. Such larger samples of galaxies would also allow the examination of second and perhaps third significant digits.

ACKNOWLEDGMENTS

We would like to thank I.P. Karananas for the lengthy discussions on this subject. We would like also to thank Emeritus Professor Anastasios Filippas, the editor of JOAA and the reviewer for the valuable comments and suggestions.

The present work was co-funded by the European Union (European Social Fund ESF) and Greek national funds through the Operational Program "Education and Lifelong Learning" of the National Strategic Reference Framework (NSRF) 2007-1013. ARISTEIA-1893-ATLAS MICROMEGAS.

- S. Newcomb, Note on the frequency of use of the different digits in natural numbers, Am. J. Math., vol 4, No. 1/4, 39-40 (1881)
- [2] F. Benford, The law of anomalous numbers, Proc. Am. Phil. Soc. 78, 551-572 (1938)
- [3] Theodore P. Hill, The significant-digit phenomenon, The American Mathematical Monthly, vol 102, No. 4, 322-

327 (1995)

- [4] L. Shao and B. Q. Ma, First-digit law in nonextensive statistics, Phys. Rev. E, vol 82, 041110 (2010)
- [5] A. S. De and U. Sen, Benford's law detects quantum phase transitions similarly as earthquakes, Europhys. Lett., vol 95, 50008 (2011)
- [6] P. Clippe and M. Ausloos, Benford's law and Theil trans-

form on financial data, arXiv:1208.5896v1 (2012)

- [7] F. M. Hopee, Benford's law and distractors in multiple choice exams, arXiv:1311.7606 (2013)
- [8] J. C. Pain, Benford's law and complex atomic spectra, Phys. Rev. E, vol 77, 012102 (2008)
- [9] L. Shao and B. Q. Ma, First digit distribution of hadron full width, Mod. Phys. Lett. A 24, 3275-3282 (2009)
- [10] B. Buck et al., An illustration of Benford's first digit law using alpha decay half lives, Eur. J. Phys. 14, 59 (1993)
- [11] NI Dong-Dong et al., Benford's law and β-decay halflives, Commun. Theor. Phys., vol 51, No. 4, 713-716 (2009)
- [12] M. R. Wojcik, Notes on scale-invariance and baseinvariance for Benford's Law, arXiv:1307.3620 (2013)
- [13] T. P. Hill, Base-Invariance Implies Benford's Law, Proceedings of the American Mathematical Society 123.3, 887-895 (1995)
- [14] J. Boyle, An application of Fourier series to the most significant digit problem, The American Mathematical Monthly, vol 101, No. 9, pp. 879-886 (1994)
- [15] J. Włodarksi, Fibonacci and Lucas numbers tend to obey Benford's law, Westhoven, Federal Republic of Germany (1971)
- [16] Gurugubelli et al., Photometric and spectroscopic evolution of type II-P supernova SN 2004A, Bulletin of the Astronomical Society of India, 36 (2-3), 79-97 (2008)
- [17] Bartel N., Angular diameter determinations of radio supernovae and the distance scale, Supernovae as distance indicators; Proceedings of the Workshop, Cambridge, MA, September 27, 28, 1984 (A86-38101 17-90). Berlin and New York, Springer-Verlag, 107-122 (1985)
- [18] Bartel N., Hubble's constant determined using very-long baseline interferometry of a supernova, Nature 318, 25-30 (1985)
- [19] Chugaj N. N., Supernova 1987A Ha Profile and the Distance of the Large Magellanic Cloud, Astronomicheskii Tsirkulyar NO. 1494/MAY (1987)
- [20] Hoeflich, P., Model calculations for scattering dominated atmospheres and the use of supernovae as distance indicators, Nuclear astrophysics; Proceedings of the Workshop, Tegernsee, Federal Republic of Germany, Apr. 21-24, 1987 (A89-10202 01-90). Berlin and New York, Springer-Verlag, 307-315 (1987)
- [21] R. V. Wagoner et al., Supernova 1987A: A Test of the Improved Baade Method of Distance Determination, BAAS 08/1988; 20:985 (1988)
- [22] Bartel N., Determinations of distances to radio sources with VLBI, The impact of VLBI on astrophysics and geophysics; Proceedings of the 129th IAU Symposium, Cambridge, MA, May 10-15, 1987 (A89-13726 03-90). Dordrecht, Kluwer Academic Publishers, 175-184 (1988)
- [23] Chilukuri, M. et al., Type-II Supernova Photospheres and the Distance to Supernova 1987A, Atmospheric Diagnostics of Stellar Evolution. Chemical Peculiarity, Mass Loss, and Explosion. Proceedings of the 108th. Colloquium of the International Astronomical Union, held at the University of Tokyo, Japan, September 1-4, 1987. Lecture Notes in Physics, Volume 305, Editor, K. Nomoto; Publisher, Springer-Verlag, Berlin, New York, 1988. ISBN # 3-540-19478-9. LC # QB806 .I18 1987, P. 295, (1987)
- [24] Schmidt, B. P., Expanding Photospheres of Type II Supernovae and the Extragalactic Distance Scale, American Astronomical Society, 181st AAS Meeting, #107.04D; Bulletin of the American Astronomical Society, vol 24,

p.1292 (1992)

- [25] Schmidt-Kaler, T., The Distance to the Large Magellanic Cloud from Observations of SN1987A, Variable Stars and Galaxies, in honour of M. W. Feast on his retirement, ASP Conference Series, vol 30, B. Warner, Ed., p. 195 (1992)
- [26] Brian P. Schmidt et al., The unusual supernova SN1993J in the galaxy M81, Nature 364, 600 - 602 (1993)
- [27] Brian P. Schmidt et al., Type II Supernovae, Expanding Photospheres, and the Extragalactic Distance Scale, Thesis (PH.D.) - Harvard University, 1993. Source: Dissertation Abstracts International, Volume: 54-11, Section: B, page: 5717 (1993)
- [28] Fernley J. et al., The absolute magnitudes of RR Lyraes from HIPPARCOS parallaxes and proper motions., Astron. Astrophys., vol 330, 515-520 (1998)
- [29] Panagia, N., New Distance Determination to the LMC, Memorie della Societa Astronomia Italiana, vol 69, p.225 (1998)
- [30] Garnavich, P. et al., Supernova 1987A in the Large Magellanic Cloud, IAU Circ., 7102, 1 (1999)
- [31] Panagia N., Distance to SN 1987 A and the LMC, New Views of the Magellanic Clouds, IAU Symposium #190, Edited by Y.-H. Chu, N. Suntzeff, J. Hesser, & D. Bohlender. ISBN: 1-58381-021-8, p.549 (1999)
- [32] Leonard, Douglas C. et al., A Study of the Type II-Plateau Supernova 1999gi and the Distance to its Host Galaxy, NGC 3184, The Astronomical Journal, vol 124, Issue 5, pp. 2490-2505 (2002)
- [33] Dessart, L. et al., Quantitative spectroscopic analysis of and distance to SN1999em Astronomy and Astrophysics, vol 447, Issue 2, pp.691-707 (2006)
- [34] Takats V. J., Improved distance determination to M 51 from supernovae 2011dh and 2005cs, Astronomy & Astrophysics, vol 540, id.A93, 7 pp. (2012)
- [35] Sonnenorn G. et al., The Evolution of Ultraviolet Emission Lines from Circumstellar Material Surrounding SN 1987A, The Astrophysical Journal, vol 477, 848-864 (1997)
- [36] Gould A. et al., Upper Limit to the Distance to the Large Magellanic Cloud, The Astrophysical Journal, vol 494, 118-124 (1998)
- [37] Romaniello M. et al., Hubble Space Telescope Observations of the Large Magellanic Cloud Field Around SN 1987A: Distance Determination with Red Clump and Tup of the Red Giant Branch Stars The Astrophysical Journal, vol 530, 738-743 (2000)
- [38] Hamuy M. et al., The Distance to SN 1999em from the Expanding Photosphere Method, The Astrophysical Journal, vol 558, 615-642 (2001)
- [39] Mitchell R. C. et al., Detailed Spectroscopic Analysis of SN 1987A: The Distance to the Large Magellanic Cloud Using the Spectral-Fitting Expanding Atmosphere Method, The Astrophysical Journal, vol 574, 293-305 (2002)
- [40] Bartel N. et al., SN 1979C VLBI: 22 Years of Almost Free Expansion, The Astrophysical Journal, vol 591, 301-315 (2003)
- [41] Leonard D. C. et al., The Cepheid Distance to NGC 1637: A Direct Test of the Expanding Photosphere Method Distance to SN 1999em, The Astrophysical Journal, vol 594, 247-278 (2003)
- [42] Nugent P. et al., Toward a Cosmological Hubble Diagram for Type II-P Supernovae, The Astrophysical Journal,

vol 645, 841-850 (2006)

- [43] Baron E. et al., Reddening, Abundances and Line Formation in SNe II, The Astrophysical Journal, vol 662, 1148-1155 (2007)
- [44] Bartel N. et al., SN 1993J VLBI. IV. A Geometric Distance to M81 with the Expanding Shock Front Method, The Astrophysical Journal, vol 668, 924-940 (2007)
- [45] Dessart L. et al., Using Quantitative Spectroscopic Analysis to Determine the Properties and Distances of Type II Plateau Supernovae: SN 2005cs and SN 2006bp, The Astrophysical Journal, vol 675, 644-669 (2008)
- [46] Poaznanski D. et al., Improved Standardization of Type II-P Supernovae: Application to an Expanded Sample, The Astrophysical Journal, vol 694, 1067-1079 (2009)
- [47] Jones M. I. et al., Distance Determination to 12 Type II Supernovae Using the Expanding Photosphere Method, The Astrophysical Journal, vol 696, 1176-1194 (2009)
- [48] Kasen D. et al., Type II Supernovae: Model Light Curves and Standard Candle Relationships, The Astrophysical Journal, vol 703, 2205-2216 (2009)
- [49] D'Andrea C. B. et al., Type II-P Supernovae from the SDSS-II Supernova Survey and the Standardized Candle Method, The Astrophysical Journal, vol 708, 661-674 (2010)
- [50] Olivares F. E. et al., The Standardized Candle Method for type II Plateau Supernovae, The Astrophysical Journal, vol 715, 833-853 (2010)
- [51] Roy R. et al., SN 2008in Bridging the Gap Between Normal and Faint Supernovae of Type IIP, The Astrophysical Journal, vol 736, 76 (2011)
- [52] Schmidt B. P. et al., The Expandind Photosphere Method Applied to SN 1992am At cz = 14 600 km/s, The Astronomical Journal, vol 107, 4 (1994)
- [53] Kirshner R. P. at al., Distances to Extragalactic Supernovae, The Astrophysical Journal, vol 193, 27-36 (1974)
- [54] Branch D. et al., The Type II Supernova 1979c in M100 and the Distance to the Virgo Cluster, The Astrophysical Journal, vol 244, 780-804 (1981)
- [55] Panagia N. et al., Subluminous, Radio Emitting Type I Supernovae, The Astrophysical Journal, vol 300, 55-58 (1986)
- [56] Eastman R. G. et al., Model Atmospheres for SN 1987A and the Distance to the Large Magellanic Cloud, The Astrophysical Journal, vol 347, 771-793 (1989)
- [57] Schmutz W. et al., NON-LTE Model Calculations for SN 1987A and the Extragalactic Distance Scale, The Astrophysical Journal, vol 355, 255-270 (1990)
- [58] Panagia N. et al., Properties of the SN 1987A Circumstellar Ring and the Distance to the Large Magellanic Cloud, The Astrophysical Journal, vol 380, 23-26 (1991)
- [59] Schmidt B. P. et al., Expanding Photospheres of Type II Supernovae and the Extragalactic Distance Scale, The Astrophysical Journal, vol 395, 366-386 (1992)
- [60] Baron E., et al., Interpretation of the Early Spectra of SN 1993J in M81, The Astrophysical Journal, vol 416, 21-23 (1993)
- [61] McCall M. L., The Distance to the Large Magellanic Cloud from SN 1987A, The Astrophysical Journal, vol 417, 75-77 (1993)
- [62] Gould A., The Ring Around Supernova 1987A Revisited.
 I. Ellipticity of the Ring, The Astrophysical Journal, vol 425, 51-56 (1994)
- [63] Baron E. et al., Modeling and Interpretation of the Optical and HST UV Spectrum of SN 1993J, The Astrophys-

ical Journal, vol 426, 334-339 (1994)

- [64] Schmidt B. P. et al., The Distance to Five Type II Supernovae Using the Expanding Photosphere Method and the Value of H₀, The Astrophysical Journal, vol 432, 42-48 (1994)
- [65] Sparks W. B., A Direct Way to Measure the Distances of Galaxies, The Astrophysical Journal, vol 433, 19-28 (1994)
- [66] Branchini E. et al., Testing the Lease Action Principle in an $\Omega_0 = 1$ Universe, The Astrophysical Journal, vol 434, 37-45 (1994)
- [67] Iwamoto K. et al., Theoretical Light Curves for the Type Ic Supernova SN 1994I, The Astrophysical Journal, vol 437, 115-118 (1994)
- [68] Crotts A. P. S., et al., The Circumstellar Envelope of SN 1987A. I. The Shape of the Double-Lobed Nebula and its Rings and the Distance to the Large Maggelanic Cloud, The Astrophysical Journal, vol 438, 724-734 (1995)
- [69] Baron E., et al., Non-LTE Spectral Analysis and Model Constraints on SN 1993J, The Astrophysical Journal, vol 441, 170-181 (1995)
- [70] Clocchiatti A., et al., Spectrophotometric Study of SN 1993J at First Maximum Light, The Astrophysical Journal, vol 446, 167-176 (1995)
- [71] Gould A., Supernova Ring Revisited. II. Distance to the Large Magellanic Cloud, The Astrophysical Journal, vol 452, 189-1994 (1995)
- [72] Richmond M. W., et al., UBVRI Photometry of the Type Ic SN 1994I in M51, The Astronomical Journal, vol 111, Number 1 (1996)
- [73] Eastman R. G., et. al., The Atmospheres of Type II Supernovae and the Expanding Photosphere Method, The Astrophysical Journal, vol 466, 911-937 (1996)
- [74] Botticella M. T. et al., Supernova 2009kf: An Ultraviolet Bright Type IIP Supernova Discovered with Pan-Starrs 1 and GALEX, The Astrophysical Journal Letters, vol 717, 52-56 (2010)
- [75] Leonard D. C. et al., The Distance to SN 1999em in NGC 1637 from the Expanding Photosphere Method, Publications of the Astronomical Society of the Pacific, vol 114, 35-64 (2002)
- [76] Van Dyk S. D. et al., The Light Echo Around Supernova 2003gd in Messier 74, Publications of the Astronomical Society of the Pacific, vol 118, 351-357 (2006)
- [77] Walker A. R., The Distances of the Maggelanic Clouds, arXiv:astro-ph/9808336v1 (1998)
- [78] Hanuschik R. W. et al., Absorption Line Velocities and the Distance to Supernova 1987A, Astronomy and Astrophysics vol 249, 36-42 (1991)
- [79] Baron E. et al., Preliminary spectral analysis of SN 1994I, Mon. Not. R. Astron. Soc. vol 279, 799-803 (1996)
- [80] Hendry M. A. et al., SN 2004A: Another Type II-P Supernova with a Red Supergiant Progenitor, Mon. Not. R. Astron. Soc. vol 369, 1303-1320 (2006)
- [81] Nadyozhin D. K., Explosion Energies, Nickel Masses and Distances of Type II Plateau Supernovae, Mon. Not. R. Astron. Soc. vol 346, 97-104 (2003)
- [82] Vinko J et al., The First Year of SN 2004dj in NGC 2403, Mon. Not. R. Astron. Soc. vol 369, 1780-1796 (2006)
- [83] Takats K. et al, Distance Estimate and Progenitor Characteristics of SN 2005cs in M51, Mon. Not. R. Astron. Soc. vol 372, 1735-1740 (2006)
- [84] Fraser M. et al., SN 2009md: Another Faint Supernova from a Low-Mass Progenitor, Mon. Not. R. Astron. Soc.

vol 417, 1417-1433 (2011)

- [85] Takats K. et al., Measuring Expansion Velocities in Type II-P Supernovae, Mon. Not. R. Astron. Soc. vol 419, 2783-2796 (2012)
- [86] Inserra C. et al., Quantitative Photospheric Spectral Analysis of the Type IIP Supernova 2007od, Mon. Not.

R. Astron. Soc. vol 422, 1178-1185 (2012)

- [87] Elmhamdi A. et al., Photometry and Spectroscopy of the Type IIP SN 1999em from Outburst to Dust Formation, Mon. Not. R. Astron. Soc. vol 338, 939-956 (2003)
- [88] The HYG Database, http://www.astronexus.com, (2011).