Phenomenology of the ppK^+K^- system near threshold *

M. Silarski

Institute of Physics, Jagiellonian University, PL-30-059 Cracow, Poland

In this article studies of the near threshold $pp \to ppK^+K^-$ reaction conducted with the COSY-11 and the ANKE detectors are reviewed. In particular recent investigations on the K^+K^- final state interaction are revisited taking into account updated cross sections of the COSY-11 experiment. These studies resulted in the new value of K^+K^- effective range amounting to: $\text{Re}(b_{K^+K^-}) = -0.2^{+0.8_{stat}}_{-0.6_{stat}}^{+0.4_{sys}}$ fm and $\text{Im}(b_{K^+K^-}) = 1.2^{+0.5_{stat}}_{-0.3_{stat}}^{+0.3_{sys}}$ fm. The determined real and imaginary parts of the K^+K^- scattering length were estimated to be: $|\text{Re}(a_{K^+K^-})| = 10^{+17_{stat}}_{-10_{stat}}$ fm and $\text{Im}(a_{K^+K^-}) = 0^{+37_{stat}}_{-10_{stat}}$ fm.

PACS numbers: 13.75.Lb, 14.40.Aq

1. Introduction

The low energy ppK^+K^- system provides opportunity to study both the pK^- and K^+K^- final state interactions. The latter is of a great importance in the still ongoing discussion about the possible formation of the $K\bar{K}$ bound states [1, 2] which requires a strong attractive potential. The pK^- final state interaction (FSI) is also very important in view of the unknown structure of the $\Lambda(1405)$ hyperon which is often considered as the NK^- molecule, and could provide some hints of existence of the deeply bound ppK^- kaonic states [3, 4].

The dynamics of the ppK^+K^- system has been studied mainly in the proton-proton collisions at the cooler synchrotron COSY at the research center in Jülich, Germany [5]. COSY, providing proton and deuteron beams with low emittance and small momentum spread, is an ideal facility for measurements at threshold where the cross sections rise rapidly. First measurements of the $pp \to ppK^+K^-$ reaction were performed by the COSY-11 collaboration to study the properties of f_0 and a_0 scalar resonances which

^{*} Presented at the II International Symposium on Mesic Nuclei, Cracow, September 22 - 25, 2013

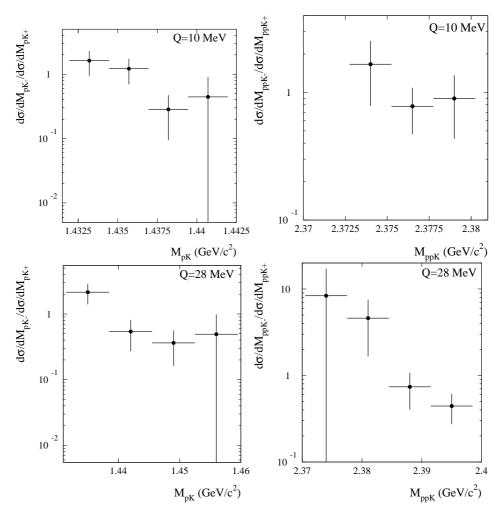


Fig. 1. Ratios of differential cross sections as a function of pK^- invariant mass (M_{pK^-}) and ppK^- invariant mass (M_{ppK^-}) measured by the COSY-11 experiment at excess energies of Q=10 MeV and Q=28 MeV [10, 14].

are proposed to be a bound state of K^+ and K^- mesons¹ [1, 2]. These measurements revealed however that the total cross sections for this reaction near threshold are in the order of nanobarns making these studies difficult due to low statistics [10, 11, 12]. Moreover, the possible f_0 or a_0 signal was too weak to be observed with COSY-11 in the proton-proton col-

¹ Besides that interpretation these particles were also considered to be ordinary $q\bar{q}$ mesons [6], tetraquark states [7], hybrid $q\bar{q}/\text{meson-meson}$ systems [8] or even gluballs [9].

lisions [12, 13]. However, COSY-11 data showed unambiguous signs of the pK^- final state interaction. It manifested itself particularly strongly in the pK^- and ppK^- invariant mass distributions measured at excess energies of Q= 10 MeV and Q= 28 MeV. The following ratios:

$$R_{pK} = \frac{\mathrm{d}\sigma/\mathrm{d}M_{pK^{-}}}{\mathrm{d}\sigma/\mathrm{d}M_{pK^{+}}},$$

$$R_{ppK} = \frac{\mathrm{d}\sigma/\mathrm{d}M_{ppK^{-}}}{\mathrm{d}\sigma/\mathrm{d}M_{ppK^{+}}},$$

showed a significant enhancement in the region of both low pK^- invariant mass M_{pK^-} , and the low ppK^- invariant mass M_{ppK^-} [10, 14] (see Fig. 1). Since the pK^+ interaction is known to be very weak this enhancement indicates a strong influence of the pK^- final state interaction. This effect has been observed then also by the ANKE collaboration at higher energies with data of much better statistics [15, 16, 17]. Examples of R_{pK} and R_{ppK} distributions measured by the ANKE collaboration are presented in Fig. 2. The influence of final state interaction in the low energy ppK^+K^- system manifests itself also in the shape of the $pp \to ppK^+K^-$ excitation function, where one observes a strong deviation from the pure phase space expectations.

2. Description of the dynamics in the low energy ppK^+K^- system

Since shapes of the ratios presented in the previous section indicated a strong pK^- attraction, the $pp \to ppK^+K^-$ reaction near threshold was described in terms of the final state interaction. Because we are dealing with the close-to-threshold region the complete transition matrix element for this reaction may be factorized approximately as [18]:

$$|M_{pp \to ppK^+K^-}|^2 \approx |M_0|^2 \cdot |M_{FSI}|^2$$
, (1)

where $|M_0|^2$ represents the total short range production amplitude, and $|M_{FSI}|^2$ denotes the final state interaction enhancement factor. The ANKE collaboration proposed a simple ansatz assuming factorization of M_{FSI} to the two-particle scattering amplitudes [19], taking into account strong proton-proton and pK^- interactions and neglecting the K^+ influence²:

$$M_{FSI} = F_{pp}(k_1) \times F_{p_1K^-}(k_2) \times F_{p_2K^-}(k_3) , \qquad (2)$$

² This is a very rough approximation, but more realistic calculations for four-body final states are not available.

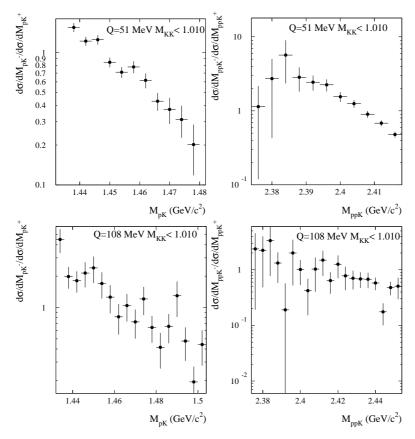


Fig. 2. Ratios of differential cross sections as a function of pK^- invariant mass M_{pK^-} and ppK^- invariant mass M_{ppK^-} measured by the ANKE experiment at excess energies of Q = 51 MeV and Q = 108 MeV [15].

where k_1 , k_2 and k_3 denote the relative momentum of particles in the protonproton and two proton- K^- subsystems. Using this approximation one can describe well all the measured differential distributions using an effective scattering length $a_{pK^-}=i1.5$ fm [15].

This model, however, underestimates COSY-11 total cross sections near threshold, which indicates that in the low energy region the influence of the K^+K^- final state interaction may be significant. Motivated by this observation the COSY-11 collaboration has performed analysis of the low energy $pp \to ppK^+K^-$ Goldhaber Plot distributions measured at excess energies of Q = 10 MeV and 28 MeV [14]. The final state interaction model used in that analysis was based on the factorization ansatz in Eq. 2, with an additional term describing the interaction of the K^+K^- pair. The

proton—proton scattering amplitude was taken into account using the following parametrization:

$$F_{pp} = \frac{e^{i\delta_{pp}(^{1}S_{0})} \cdot \sin \delta_{pp}(^{1}S_{0})}{Ck_{1}}, \qquad (3)$$

where C stands for the square root of the Coulomb penetration factor [20]. The parameter $\delta_{pp}(^1\mathrm{S}_0)$ denotes the phase shift calculated according to the modified Cini–Fubini–Stanghellini formula with the Wong–Noyes Coulomb correction [21, 22, 23]. Moreover, factors describing the enhancement originating from the pK^- and K^+K^- –FSI were parametrized using the scattering length approximation:

$$F_{pK^{-}} = \frac{1}{1 - ika_{pK^{-}}}, \quad F_{K^{+}K^{-}} = \frac{1}{1 - ik_4 \ a_{K^{+}K^{-}}},$$
 (4)

where $a_{pK^-}=i1.5$ fm and $a_{K^+K^-}$ is the scattering length of the K^+K^- interaction treated as a free parameter in the analysis. As a result of these studies $a_{K^+K^-}$ was estimated to be: $|Re(a_{K^+K^-})| = 0.5 ^{+4}_{-0.5}$ fm and $Im(a_{K^+K^-}) = 3 \pm 3$ fm.

This model neglects any coupled channel effects, like e.g. the charge-exchange interaction allowing for the $K^0\bar{K}^0 \rightleftharpoons K^+K^-$ transitions or rescattering to scalar mesons: $K^+K^- \to f_0(980)/a_0(980) \to K^+K^-$, which would generate a significant cusp effect in the K^+K^- invariant mass spectrum near the $K^0\bar{K}^0$ threshold [24], and the $a_{K^+K^-}$ isospin dependence. The detailed analysis of the K^+K^- invariant mass distributions measured by the ANKE experiment showed however, that these effects cannot be distinguished from the pure kaons elastic scattering and the production with isospin I = 0 is dominant in the $pp \to ppK^+K^-$ reaction independently on the exact values of the scattering lengths [24].

Since the shape of the excitation function for the $pp \to ppK^+K^-$ reaction appeared to be quite sensitive to the final state interaction in the close-to-threshold region, we have extended the analysis of differential cross sections measured by the COSY-11 collaboration at Q = 10 and Q = 28 MeV taking into account in the fit also all the $pp \to ppK^+K^-$ total cross sections measured near threshold [25, 26]. Moreover, since the pK^- scattering length estimated by the ANKE group is rather an effective parameter [15], in this analysis we have used more realistic a_{pK^-} value estimated independently as a mean of all the scattering length values summarized in Ref. [27]: $a_{pK^-} = (-0.65 + 0.78i)$ fm. The energy range for the experimental excitation function is rather big, thus the K^+K^- final state enhancement factor

Q [MeV]	$\sigma_{old}[\mathrm{nb}]$	$\sigma_{new}[\mathrm{nb}]$
6	0.49 ± 0.40	0.51 ± 0.42
17	1.80 ± 0.27	1.88 ± 0.28

Table 1. Total cross sections measured by the COSY-11 experiment at excess energies of Q = 6 MeV and Q = 17 MeV determined with the old values of luminosity (σ_{old}) and taking into account the newest EDDA cross sections (σ_{new}) .

was parametrized using the effective range expansion:

$$F_{K^+K^-} = \frac{1}{\frac{1}{a_{K^+K^-}} + \frac{b_{K^+K^-}k_4^2}{2} - ik_4},\tag{5}$$

where $a_{K^+K^-}$ and $b_{K^+K^-}$ are the scattering length and the effective range of the K^+K^- interaction, respectively. As a result of these studies we have obtained the following values of K^+K^- final state interaction parameters [26]:

$$\begin{split} \text{Re}(b_{K^+K^-}) &= -0.1 \pm 0.4_{stat} \pm \ 0.3_{sys} \text{ fm} \\ \text{Im}(b_{K^+K^-}) &= 1.2 \, ^{+0.1_{stat}}_{-0.2_{stat}} \, ^{+0.2_{sys}}_{-0.0_{sys}} \text{ fm} \\ |\text{Re}(a_{K^+K^-})| &= 8.0 \, ^{+6.0_{stat}}_{-4.0_{stat}} \text{ fm} \\ \text{Im}(a_{K^+K^-}) &= 0.0 \, ^{+20.0_{stat}}_{-5.0_{stat}} \text{ fm} \; . \end{split}$$

The fit is in principle sensitive to both the scattering length and effective range, however, with the available low statistics data the sensitivity to $a_{K^+K^-}$ is very weak.

3. Update of the COSY-11 total cross sections measured at $Q=6~{ m MeV}$ and $Q=17~{ m MeV}$

In all the COSY-11 measurements of the $pp \to ppK^+K^-$ reaction the luminosity needed for evaluation of cross sections was determined based on the simultaneous registration of elastically scattered protons. The differential counting rates of elastic protons scattering measured together with the $pp \to ppK^+K^-$ reaction were then compared to data obtained by the EDDA collaboration. The luminosity for measurements at Q = 6 MeV and Q = 17 MeV was calculated using EDDA data gathered in 1997 [29], while for measurements at the two other excess energies the updated and much more precise EDDA differential cross sections were used [30]. Therefore, we have reevaluated the COSY-11 luminosities at Q = 6 MeV and Q = 17 MeV which resulted in new total cross section values for these excess energies [31]. The updated values of the cross sections are gathered in

Tab. 1. One can see that they are slightly higher than the old published total cross sections [11, 12] which increases the observed enhancement at threshold. Therefore, it is worth to check how the values of scattering length and effective range obtained in [26] change for a fit which takes into account the updated COSY-11 cross sections.

4. Determination of the K^+K^- -FSI parameters taking into account updated COSY-11 cross sections

In the new fit we have taken into account not only the updated COSY-11 cross section but also the newest measurement of the ANKE group done at Q = 24 MeV [17]. As in the previous analysis [26] we have preformed combined fit to Goldhaber plots measured at excess energies of Q = 10 MeV and Q = 28 MeV and to the excitation function determined near the threshold. To determine $a_{K^+K^-}$ and $b_{K^+K^-}$ we have constructed the following χ^2 statistics:

$$\chi^{2}\left(a_{K^{+}K^{-}}, b_{K^{+}K^{-}}, \alpha\right) = \sum_{i=1}^{8} \frac{\left(\sigma_{i}^{expt} - \alpha\sigma_{i}^{m}\right)^{2}}{\left(\Delta\sigma_{i}^{expt}\right)^{2}} + 2\sum_{j=1}^{2} \sum_{k=1}^{10} \left[\beta_{j} N_{jk}^{s} - N_{jk}^{e} + N_{jk}^{e} \ln\left(\frac{N_{jk}^{e}}{\beta_{j} N_{jk}^{s}}\right)\right],$$
(6)

where the first term was defined following the Neyman's χ^2 statistics, and accounts for the excitation function near the threshold for the $pp \to ppK^+K^-$ reaction. σ_i^{expt} denotes the ith experimental total cross section measured with uncertainty $\Delta\sigma_i^{expt}$ and σ_i^m stands for the calculated total cross section normalized with a factor α which is treated as an additional parameter of the fit. σ_i^m was calculated for each excess energy Q as a phase space integral over five independent invariant masses [33]:

$$\sigma^{m} = \int \frac{\pi^{2} |M|^{2}}{8s\sqrt{-R}} dM_{pp}^{2} dM_{K^{+}K^{-}}^{2} dM_{pK^{-}}^{2} dM_{ppK^{-}}^{2} dM_{ppK^{+}}^{2}.$$

Here s denotes the square of the total energy of the system determining the value of the excess energy, and B is a function of the invariant masses with the exact form to be found in Nyborg's work [33].

The amplitude for the process $|M|^2$ contains the FSI enhancement factor defined in Eq. (2) with additional factor expressing the K^+K^- interaction. The pp, pK^- and K^+K^- interactions were parametrized according to Eq. 3, Eq. 4 and Eq. 5, respectively. The second term of Eq. (6) corresponds to the Poisson likelihood chi–square value [32] describing the fit to the Goldhaber

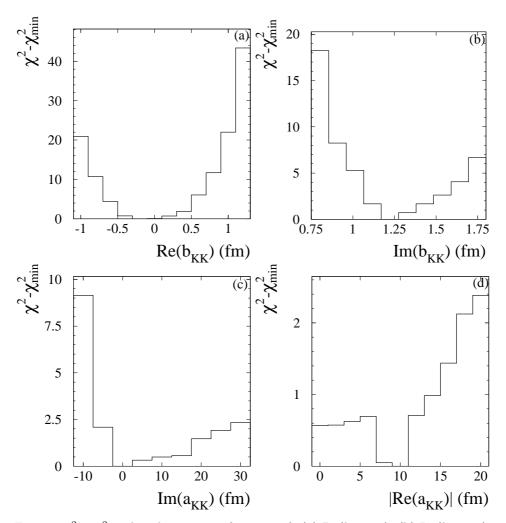


Fig. 3. $\chi^2 - \chi^2_{min}$ distribution as a function of: (a) $\operatorname{Re}(b_{K^+K^-})$, (b) $\operatorname{Im}(b_{K^+K^-})$, (c) $\operatorname{Im}(a_{K^+K^-})$ and (d) $|\operatorname{Re}(a_{K^+K^-})|$. χ^2_{min} denotes the absolute minimum with respect to parameters α , $\operatorname{Re}(b_{K^+K^-})$, $\operatorname{Im}(b_{K^+K^-})$, $|\operatorname{Re}(a_{K^+K^-})|$, and $\operatorname{Im}(a_{K^+K^-})$.

plots. N_{jk}^e denotes the number of events in the kth bin of the jth experimental Goldhaber plot, and N_{jk}^s stands for the content of the same bin in the simulated distributions. β_j is a normalization factor which is fixed by values of the fit parameters, and which is defined for the j^{th} excess energy as the ratio of the total number of events expected from the calculated total cross section σ_j^m and the total luminosity L_j [10], to the total number of

simulated $pp \to ppK^+K^-$ events N_i^{gen} :

$$\beta_j = \frac{L_j \alpha \sigma_j^m}{N_j^{gen}}.$$

The χ^2 distributions (after subtraction of the minimum value) are presented as a function of the real and imaginary parts of $a_{K^+K^-}$ and $b_{K^+K^-}$ in Fig. 3. The best fit to the experimental data corresponds to:

$$\begin{split} \operatorname{Re}(b_{K^+K^-}) &= -0.2^{+0.8_{stat}}_{-0.6_{stat}} \, ^{+0.4_{sys}}_{-0.4_{sys}} \, \operatorname{fm} \\ \operatorname{Im}(b_{K^+K^-}) &= 1.2^{+0.5_{stat}}_{-0.3_{stat}} \, ^{+0.3_{sys}}_{-0.3_{sys}} \, \operatorname{fm} \\ |\operatorname{Re}(a_{K^+K^-})| &= 10^{+17_{stat}}_{-10_{stat}} \, \operatorname{fm} \\ \operatorname{Im}(a_{K^+K^-}) &= 0^{+37_{stat}}_{-10_{stat}} \, \operatorname{fm} \, , \end{split}$$

with a χ^2 per degree of freedom of: $\chi^2/ndof = 1.70$. The statistical uncertainties in this case were determined at the 70% confidence level taking into account that we have varied five parameters [34]. As in the previous analysis we have estimated also systematic errors due to the assumed pK^- scattering length by repeating the analysis for every a_{pK^-} value quoted in Ref. [27]. Due to the fact that in the case of scattering length the obtained systematic uncertainties are much smaller than the statistical ones we neglect them in the final result.

5. Summary and outlook

The new analysis of the K^+K^- final state interaction performed with updated COSY-11 cross sections and taking into account the latest ANKE measurement resulted in the new estimates of the K^+K^- scattering length and effective range. As in the previous analysis the fit is in principle sensitive to the effective range and with the available low statistics the sensitivity to the scattering length is very weak.

The latest ANKE results obtained at Q=24 MeV suggest however, that for the more accurate description of the interaction in the ppK^+K^- system a much more sophisticated model than the factorization ansatz used so far is needed [17]. Thus, the results of analysis quoted in this article should be considered rather as effective parameters.

6. Acknowledgements

The author is grateful to P. Moskal and E. Czerwiński for their valuable comments and corrections and for providing updated values of the COSY-11

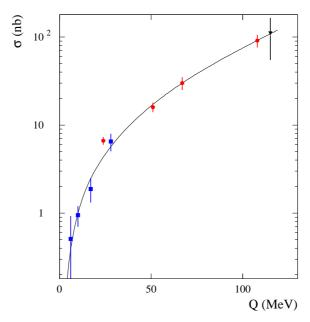


Fig. 4. Excitation function for the $pp \to ppK^+K^-$ reaction. Triangle and circles represent the DISTO and ANKE measurements, respectively [15, 17, 28]. The squares are results of the COSY-11 [11, 12, 14] measurements. The solid curve corresponds to the result of calculations obtained taking into account pp, pK^- , and K^+K^- interactions using the scattering length $a_{K^+K^-}$ and effective range $b_{K^+K^-}$ obtained in the fit taking into account updated COSY-11 cross sections and the latest ANKE measurement.

luminosities for measurements at $Q=6~\mathrm{MeV}$ and $Q=17~\mathrm{MeV}$. This research was supported by the FFE grants of the Research Center Jülich, by the Polish National Science Center and by the Foundation for Polish Science.

REFERENCES

- [1] D. Lohse et al., Nucl. Phys. **A516**, 513 (1990).
- [2] J. D. Weinstein, N. Isgur, Phys. Rev. **D41**, 2236 (1990).
- [3] K. Piscicchia et al., EPJ Web Conf. 37, 07002 (2012).
- [4] C. Curceanu et al., Nucl. Phys. A **914**, 251 (2013).
- [5] D. Prasuhn *et al.*, Nucl. Instrum. Methods Phys. Res. **A441**, 167 (2000).
- [6] D. Morgan, M. R. Pennington, Phys. Rev. **D48**, 1185 (1993).
- [7] R. L. Jaffe, Phys. Rev. **D15**, 267 (1977).
- [8] E. Van Beveren, et al. Z. Phys. C30, 615 (1986).

- [9] R. L. Jaffe, K. Johnson, Phys. Lett. **B60**, 201 (1976).
- [10] P. Winter et al., Phys. Lett. **B635**, 23 (2006).
- [11] M. Wolke, IKP Jül-3532 (1997).
- [12] C. Quentmeier et al., Phys. Lett. **B515**, 276 (2001).
- [13] P. Moskal et al., J. Phys. G 29, 2235(2003).
- [14] M. Silarski et al., Phys. Rev. C80, 045202 (2009).
- [15] Y. Maeda et al., Phys. Rev. C77, 015204 (2008).
- [16] Q. J. Ye et al., Phys. Rev. C85, 035211 (2012).
- [17] Q. J. Ye et al., Phys. Rev. C87, 065203 (2013).
- [18] P. Moskal, Hadronic interaction of η and η' mesons with protons. Jagiellonian University Press, Kraków (2004), arXiv:hep-ph/0408162.
- [19] C. Wilkin, Acta Phys. Polon. B Proceed. Supp. 2, 89 (2009).
- [20] P. Moskal et al., Phys. Lett. B482, 356 (2000).
- [21] H. P. Noyes, H. M. Lipinski, Phys. Rev. C 4, 995 (1971).
- [22] H. P. Noyes, Annu. Rev. Nucl. Part. Sci. 22, 465 (1972).
- [23] J. P. Naisse, Nucl. Phys. A 278, 506 (1977).
- [24] A. Dzyuba, Phys. Lett. **B668**, 315 (2008).
- [25] M. Silarski, Acta Phys. Polon. B Proceed. Suppl. 6, 865 (2013).
- [26] M. Silarski, P. Moskal, Phys. Rev. C 88, 025205 (2013).
- [27] Y. Yan, arXiv:0905.4818 (2009).
- [28] F. Balestra et al., Phys. Lett. **B468**, 7 (1999).
- [29] D. Albers et al., Phys. Rev. Lett. 78, 1652 (1997).
- [30] D. Albers et al., Eur. Phys. J. A 22, 125 (2004).
- [31] E. Czerwiński et al., these proceedings.
- [32] S. Baker and R. D. Cousins, Nucl. Instrum. Meth. 221, 437 (1984).
- [33] P. Nyborg et al., Phys. Rev. 140, 914 (1965).
- [34] F. James, Comput. Phys. Commun. 20, 29 (1980).