This is a preprint copy that has been accepted for publication in *Neurocomputing*.

Please cite this article as:

Yukun Bao, Zhongyi Hu, Tao Xiong, "A PSO and Pattern Search based Memetic Algorithm for SVMs Parameters Optimization," *Neurocomputing*, 117, 2013: 98–106. <u>http://dx.doi.org/10.1016/j.neucom.2013.01.027</u>

Note: This preprint copy is only for personal use.

Research Highlights

- A PSO and pattern search based memetic algorithm is proposed
- Probabilistic selection strategy is proposed to select individuals for local search
- Local refinement with PS and probabilistic selection strategy are confirmed
- Experimental results show that the proposed MA outperforms established counterparts

1	A PSO and Pattern Search based Memetic Algorithm
2	for SVMs Parameters Optimization
3	Yukun Bao [*] , Zhongyi Hu, Tao Xiong
4	Department of Management Science and Information Systems,
5	School of Management, Huazhong University of Science and Technology, Wuhan,
6	P.R.China, 430074
7	Abstract
8	Addressing the issue of SVMs parameters optimization, this study proposes an efficient
9	memetic algorithm based on Particle Swarm Optimization algorithm (PSO) and Pattern Search
10	(PS). In the proposed memetic algorithm, PSO is responsible for exploration of the search space
11	and the detection of the potential regions with optimum solutions, while pattern search (PS) is
12	used to produce an effective exploitation on the potential regions obtained by PSO. Moreover, a
13	novel probabilistic selection strategy is proposed to select the appropriate individuals among the
14	current population to undergo local refinement, keeping a well balance between exploration and
15	exploitation. Experimental results confirm that the local refinement with PS and our proposed
16	selection strategy are effective, and finally demonstrate effectiveness and robustness of the
17	proposed PSO-PS based MA for SVMs parameters optimization.
18 19 20	Key words: Parameters Optimization; Support Vector Machines; Memetic Algorithms; Particle Swarm Optimization; Pattern Search
21	

^{*} Corresponding author: Tel: +86-27-62559765; fax: +86-27-87556437.

Email: yukunbao@mail.hust.edu.cn or y.bao@ieee.org

1 **1. Introduction**

2 Support vector machines (SVMs), first presented by Vapnik [1] based on Statistical Learning 3 Theory (SLT) and Structural Risk Minimization principle (SRM), solve the classification problem 4 by maximizing the margin between the separating hyper-plane and the data. SVMs implement the 5 Structural Risk Minimization Principle (SRM), which seeks to minimize an upper bound of the 6 generalization error by using penalty parameter C as trade-off between training error and model 7 complexity. The use of kernel tricks enables the SVMs to have the ability of dealing with 8 nonlinear features in high dimensional feature space. Due to the excellent generalization 9 performance, SVMs have been widely used in various areas, such as pattern recognition, text 10 categorization, fault diagnosis and so on. However, the generalization ability of SVMs highly 11 depends on the adequate setting of parameters, such as penalty coefficient C and kernel parameters. 12 Therefore, the selection of the optimal parameters is of critical importance to obtain a good 13 performance in handling learning task with SVMs. 14 In this study, we mainly concentrate on the parameters optimization of SVMs, which has 15 gained great attentions in the past several years. The most popular and universal method is grid 16 search, which conducts an exhaustive search on the parameters space with the validation error 17 (such as 5-fold cross validation error) minimized. Obviously, although it can be easily parallelized 18 and seems safe [2], its computational cost scales exponentially with the number of parameters and 19 the number of the sampling points for each parameter [3]. Besides, the performance of grid search 20 is sensitive to the setting of the grid range and coarseness for each parameter, which are not easy

21 to set without prior knowledge. Instead of minimizing the validation error, another streams of

1	studies focused on minimizing the approximated bounds on generalization performance by
2	numerical optimization methods [4-12]. The numerical optimization methods are generally more
3	efficient than grid search for their fast convergence rate. However, this kind of methods can only
4	be suitable for the cases that error bounds are differentiable and continuous with respect to the
5	parameters in SVMs. It is also worth noting that the numerical optimization methods, such as
6	gradient descent, may get stuck in local optima and highly depend on the starting points.
7	Furthermore, experimental evidence showed that several established bounds methods could not
8	compete with traditional 5-fold cross-validation method [6], which indicates inevitably gap
9	between the approximation bounds and real error [13]. Recently, evolutionary algorithms such as
10	Genetic algorithm (GA), particle swarm optimization (PSO), ant colony optimization (ACO) and
11	simulated annealing algorithm (SA) have been employed to optimize the SVMs parameters for
12	their better global search abilities against numerical optimization methods [14-19]. However, GAs
13	and other evolutionary algorithms (EAs) are not guaranteed to find the global optimum solution to
14	a problem, though they are generally good at finding "acceptable good" or near-optimal solutions
15	to problems. Another drawback of EAs is that they are not well suited to perform finely tuned
16	search, but on the other hand, they are good at exploring the solution space since they search from
17	a set of designs and not from a single design.
18	Memetic Algorithms (MAs), first coined by Moscato [20,21], have been regarded as an
19	promising framework that combines the Evolutionary Algorithms (EAs) with problem-specific
20	local searcher (LS), where the latter is often referred to as a meme defined as a unit of cultural
21	evolution that is capable of local refinements. From an optimization point of view, MAs are hybrid

1	EAs that combine global and local search by using an EA to perform exploration while the local
2	search method performs exploitation. This has the ability to exploit the complementary advantages
3	of EAs (generality, robustness, global search efficiency), and problem-specific local search
4	(exploiting application-specific problem structure, rapid convergence toward local minima) [22].
5	Up to date, MAs have been recognized as a powerful algorithmic paradigm for evolutionary
6	computing in a wide variety of areas [23-26]. In particular, the relative advantage of MAs over
7	EAs is quite consistent on complex search spaces.
8	Since the parameters space of SVMs is often considered complex, it is of interest to justify
9	the use of MAs for SVMs parameters optimization. There have been, if any, few works related to
10	MAs reported in the literature of SVMs parameters optimization. In this study, by combining
11	Particle Swarm Optimization algorithm (PSO) and Pattern Search (PS), an efficient PSO-PS based
12	Memetic Algorithm (MA) is proposed to optimize the parameters of SVMs. In the proposed
13	PSO-PS based MA, PSO is responsible for exploration of the search space and the detection of the
14	potential regions with optimum solution, while a direct search algorithm, pattern search (PS) in
15	this case, is used to produce an effective exploitation on the potential regions obtained by PSO.
16	Furthermore, the problem of selecting promising individuals to experience local refinement is also
17	addressed and thus a novel probabilistic selection strategy is proposed to keep a balance between
18	exploration and exploitation. The performance of proposed PSO-PS based MA for parameters
19	optimization in SVMs is justified on several benchmarks against selected established counterparts.
20	Experimental results and comparisons demonstrate the effectiveness of the proposed PSO-PS
21	based MA for parameters optimization of SVMs.

2

3

The rest of the study is organized as follows. Section 2 presents a brief review on SVMs. Section 3 elaborates on the PSO-PS based MA proposed in this study. The results with discussions are reported in Section 4. Finally, we conclude this study in Section 5.

4 2. Support Vector Machines

5 classification problem Consider а binary involving а set of training 6 dataset { $(\mathbf{x}_1, y_1), (\mathbf{x}_2, y_2)...(\mathbf{x}_n, y_n)$ } $\subset \mathbb{R}^n \times \mathbb{R}$, where \mathbf{x}_i is input space, $y_i \in \{-1, 1\}$ is the labels of 7 the input space \mathbf{x}_i and *n* denotes the number of the data items in the training set. Based on the 8 structured risk minimization (SRM) principle [1], SVMs aim to generate an optimal hyper-plane 9 to separate the two classes by minimizing the regularized training error:

10

$$\min \quad \frac{1}{2} \|\mathbf{w}\|^2 + C \sum_{i=1}^n \xi_i$$

$$s.t. \quad y_i \left(\langle \mathbf{w}, \mathbf{x}_i \rangle + b \right) \ge 1 - \xi_i, \quad i = 1, 2, \dots, n \quad (1)$$

$$\xi_i \ge 0, \quad i = 1, 2, \dots, n$$

11 Where, \langle , \rangle denotes the inner product; w is the weight vector, which controls the smoothness 12 of the model; b is a parameter of bias; ξ_i is a non-negative slack variable which defines the 13 permitted misclassification error. In the regularized training error given by Eq. (1), the first term, $\frac{1}{2} \|\mathbf{w}\|^2$, is the regularization term to be used as a measure of flatness or complexity of the function. 14 The second term $\sum_{i=1}^{n} \xi_i$ is the empirical risk. Hence, *C* is referred to as the penalty coefficient and 15 16 it specifies the trade-off between the empirical risk and the regularization term. 17 According to Wolfe's Dual Theorem and the saddle-point condition, the dual optimization

18 problem of the above primal one is obtained as the following quadratic programming form:

$$\max \sum_{i=1}^{n} \alpha_{i} - \frac{1}{2} \sum_{i,j=1}^{n} \alpha_{i} \alpha_{j} y_{i} y_{j} \langle \mathbf{x}_{i}, \mathbf{x}_{j} \rangle$$

$$s.t. \sum_{i=1}^{n} \alpha_{i} y_{i} = 0, \quad 0 \le \alpha_{i} \le C, \quad i = 1, 2....n$$

$$(2)$$

Where (α_i)_{i∈n} are nonnegative Lagrangian multipliers that can be obtained by solving the
convex quadratic programming problem stated above.

Finally, by solving Eq.(2) and using the trick of kernel function, the decision function can be
defined as the following explicit form:

6
$$f(x) = \operatorname{sgn}\left(\sum_{i=1}^{n} y_i \alpha_i K(\mathbf{x}_i, \mathbf{x}) + b\right)$$
(3)

Here, $K(\mathbf{x}_i, \mathbf{x})$ is defined as kernel function. The value of the kernel function is equivalent to the inner product of two vectors \mathbf{x}_i an \mathbf{x}_j in the high-dimensional feature space $\phi(\mathbf{x}_i)$ and $\phi(\mathbf{x}_j)$, that is, $K(\mathbf{x}_i, \mathbf{x}_j) = \langle \phi(\mathbf{x}_i), \phi(\mathbf{x}_j) \rangle$. The elegance of using the kernel function is that one can deal with feature spaces of arbitrary dimensionality without having to compute the map $\phi(\mathbf{x})$ explicitly. Any function that satisfies Mercer's condition [27] can be used as the kernel function. The typical examples of kernel function are as follows:

13 Linear kernel:
$$K(\mathbf{x}_i, \mathbf{x}_j) = \langle \mathbf{x}_i, \mathbf{x}_j \rangle$$

14 Polynomial kernel:
$$K(\mathbf{x}_i, \mathbf{x}_j) = (\gamma \langle \mathbf{x}_i, \mathbf{x}_j \rangle + r)^d, \gamma > 0.$$

15 Radial basis function (RBF) kernel:
$$K(\mathbf{x}_i, \mathbf{x}_j) = \exp\left(-\gamma \|\mathbf{x}_i - \mathbf{x}_j\|^2\right), \gamma > 0.$$

16 Sigmoid kernel:
$$K(\mathbf{x}_i, \mathbf{x}_j) = \tanh(\gamma \langle \mathbf{x}_i, \mathbf{x}_j \rangle + r)$$

17 Where, γ , *r* and *d* are kernel parameters. The kernel parameter should be carefully chosen as 18 it implicitly defines the structure of the high dimensional feature space $\phi(\mathbf{x})$ and thus controls the 19 complexity of the final solution [28]. Generally, among these kernel functions, RBF kernel is 20 strongly recommended and widely used for its performance and complexity [2] and thus SVMs 1 with RBF kernel function is the one studied in this study.

2	Overall, SVMs are a powerful classifier with strong theoretical foundations and excellent
3	generalization performance. Note that before implementing the SVMs with RBF kernel, there are
4	two parameters (penalty parameter C and RBF kernel parameter γ) have to set. Previous studies
5	show that these two parameters play an important role on the success of SVMs. In this study,
6	addressing the selection of these two parameters, a PSO-PS based Memetic Algorithm (MA) is
7	proposed and justified within the context of SVMs with RBF kernel function.

8

3. Proposed Memetic Algorithms

9 Memetic Algorithms (MAs), first coined by Moscato [20,21], have come to light as an union 10 of population-based stochastic global search and local based cultural evolution, which are inspired 11 by Darwinian principles of natural evolution and Dawkins notion of a meme. The meme is defined 12 as a unit of cultural evolution that is capable of local/individual refinements. As designed as 13 hybridization, MAs are expected to make full use of the balance between exploration and 14 exploitation of the search space to complement the advantages of population based methods and 15 local based methods. Nowadays, MAs have revealed their successes with high performance and 16 superior robustness across a wide range of problem domains [29,30]. However, according to the 17 No Free Lunch theory, the hybridization can be more complex and expensive to implement. 18 Considering the simplicity in implementation of particle swarm optimizations (PSO) and its 19 proven performance, being able to produce good solutions at a low computational cost [16,31-33], 20 this study proposed a PSO based memetic algorithm with the pattern search (PS) as a local

individual learner, to solve the parameters optimization problem in SVMs. The concept of the
 proposed Memetic algorithms is illustrated in Fig.1. In the proposed PSO-PS based MA, PSO is
 used for exploring the global search space of parameters, and pattern search is deserved to play the
 role of local exploitation based on its advantages of simplicity, flexibility and robustness.

5 In the following sub-sections, we will explain the implementation of the proposed PSO-PS6 MA for parameters optimization in details.

7

3.1. Representation and Initialization

8 In our MA, each particle/individual in the population is a potential solution to the SVMs 9 parameters. And its status is characterized according to its position and velocity. The 10 D-dimensional position for the particle *i* at iteration *t* can be represented as $\mathbf{x}_i^t = \langle x_{i1}^t, ..., x_{iD}^t \rangle$. 11 Likewise, the fly velocity (position change) for particle *i* at iteration *t* can be described as 12 $\mathbf{v}_i^t = \langle v_{i1}^t, ..., v_{iD}^t \rangle$. In this study, the position and velocity of one particle have only two dimensions 13 that denote the two parameters (*C* and γ) to be optimized in SVMs. A set of particles 14 $\mathbf{P} = {\mathbf{x}_{11}^t, ..., \mathbf{x}_M^t}$ is called a swarm (or population).

Initially, the particles in the population are randomly generated in the solution space
according to Eq.(4) and Eq.(5),

17
$$x_{id} = x_{\min,d} + r \times (x_{\max,d} - x_{\min,d})$$
(4)

$$18 v_{id} = v_{\min,d} + r \times (v_{\max,d} - v_{\min,d}) (5)$$

19 Where x_{id} and v_{id} are the position value and velocity in the *d*th dimension of the 20 *i*th particle, respectively. *r* is a random number in the range of [0,1]. $x_{\min,d}$ and $x_{\max,d}$ denotes the search space of the *d*th dimension (that is, the upper and lower limit of the parameters in SVMs),
 while v_{min,d} and v_{max,d} is used to constraint the velocity of the particle to avoid the particle
 flying outside the search space.
 After the initialization of the population, the algorithm iteratively generates offspring using
 PSO based operator and undergoes local refinement with pattern search, which is to be discussed
 in the following sub-sections.



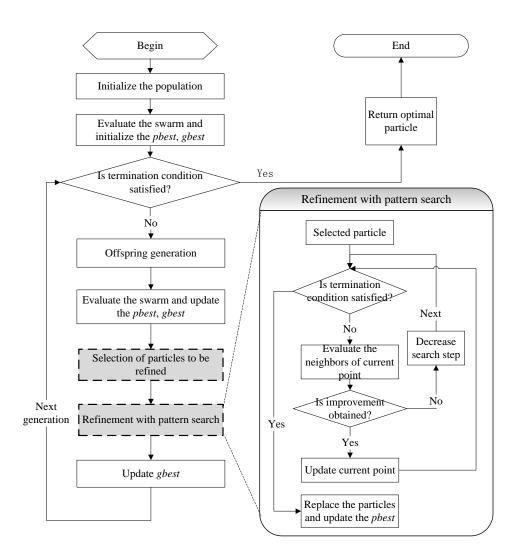




Fig.1. Flowchart of the proposed PSO-PS based Memetic Algorithm

1 **3.2. Fitness Function**

2

9

The objective of optimizing the parameters in a SVMs model is to maximize the 3 generalization ability or minimize generalization error of the model. As cross validation can 4 provide unbiased estimation of the generalization error, in this study, we take the k-fold cross 5 validation error into consideration. Let kCVMR denotes the mean of the k folds' 6 misclassification rate (MR). With the use of cross validation, kCVMR is deserved to be a 7 criterion for generalization ability of a model. Hence, kCVMR is used as fitness function in this 8 study. The fitness function and errors are shown as follows:

$$Fitness = kCVMR$$
$$kCVMR = \frac{1}{k} \sum_{j=1}^{k} MR_{j}$$
(6)

10 Where, k is the size of folds. In this study, 5-fold cross validation is conducted, which is 11 widely used and suggested in [34].

12 3.3. PSO based Operator

13 In the proposed PSO-PS based MA, PSO based operators are used to explore the search 14 space. Particle Swarm Optimization (PSO) [35] is a population-based meta-heuristic that simulates 15 social behavior such as birds flocking to a promising position to achieve precise objectives (e.g., 16 finding food) in a multi-dimensional space by interacting among them. 17 To search for the optimal solution, each particle adjusts their flight trajectories by using the

18 following updating equations:

19
$$v_{id}^{t+1} = w \times v_{id}^{t} + c_1 \times r_1 \times (p_{id} - x_{id}^{t}) + c_2 \times r_2 \times (p_{gd} - x_{id}^{t})$$
(7)

$$x_{id}^{t+1} = x_{id}^t + v_{id}^{t+1}$$
(8)

2	Where $c_1, c_2 \in \mathbb{R}$ are acceleration coefficients, w is inertia weight, r_1 and r_2 are random
3	numbers in the range of [0,1]. v_{id}^t and x_{id}^t denote the velocity and position of the <i>i</i> th particle in <i>d</i> th
4	dimension at <i>t</i> th iteration, respectively. p_{id} is the value in dimension <i>d</i> of the best parameters
5	combination (a particle) found so far by particle <i>i</i> . $\mathbf{p}_i = \langle p_{i1},, p_{iD} \rangle$ is called personal best (<i>pbest</i>)
6	position. p_{gd} is the value in dimension d of the best parameters combination (a particle) found so
7	far in the swarm (P); $\mathbf{p}_g = \langle p_{g1},, p_{gD} \rangle$ is considered as the global best (<i>gbest</i>) position. Note
8	that each particle takes individual (lbest) and social (gbest) information into account for updating
9	its velocity and position.
10	In the search space, particles track the individual's best values and the best global values. The

11 process is terminated if the number of iteration reaches the pre-determined maximum number of 12 iteration.

13 **3.4. Refinement with Pattern Search**

In the proposed PSO-PS based MA, pattern search is employed to conduct exploitation of the parameters solution space. Pattern search (PS) is a kind of numerical optimization methods that do not require the gradient of the problem to be optimized. It is a simple effective optimization technique suitable for optimizing a wide range of objective functions. It does not require derivatives but direct function evaluation, making the method suitable for parameters optimization of SVMs with the validation error minimized. The convergence to local minima for constrained problems as well as unconstrained problems has been proven in [36]. It investigates nearest 2 points fail to produce a decrease, then the search step is reduced. This search stops until the search 3 step gets sufficiently small, which ensuring the convergence to a local minimum. The pattern 4 search is based on a pattern P_k that defines the neighborhood of current points. A well often used 5 pattern is five-point unit-size rood pattern which can be represented by the generating matrix P_k in 6 Eq.(9). $P_k = \begin{bmatrix} 1 & 0 & -1 & 0 & 0 \\ 0 & 1 & 0 & -1 & 0 \end{bmatrix}$ 7 8 The procedure of pattern search is outlined in Fig.2. Δ_0 denotes the default search step of PS,

10 termination conditions are: the maximum iteration is met, or the search step gets a predefined

 Δ is a search step, p_k is a column of P_k , Ω denotes the neighborhood of the center point. The

(9)

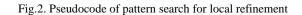
neighbor parameter vectors of the current point, and tries to find a better move. If all neighbor

11 small value. To balance the amount of computational budget allocated for exploration versus

12 exploitation, $\Delta_0/8$ is empirically selected as the minimum search step.

Algorithm 1. Refinement with pattern search for parameters optimization

```
Begin
         Initialize: predefine the default search step \Delta_0, initialize center point p_0;
         \Delta = \Delta_0;
         While (Termination conditions are not satisfied)
              \Omega = \{ p_0 + \Delta^* p_k \mid \text{for each column } p_k \text{ in } P_k \};
              Evaluate the nearest neighbors in \Omega;
              If (there are improvements in the \Omega)
                   Update the current center to the best neighbor in \Omega; \Delta = \Delta_0;
              Else
                   Decrease the search step \Delta = \Delta_0/2;
             End If
         End While
End
```



1

9

1 3.5. A Probabilistic Selection Strategy

2 An important issue in MAs to be addressed is which particles from the population should be 3 selected to undergo local improvement (see "Selection of particles to be refined" procedure in 4 Fig.1). This selection directly defines the balance of evolution (exploration) and the individual 5 learning (exploitation) under limited computational budget, which is of importance to the success 6 of MAs. In previous studies, a common way is to apply a local search to all newly generated 7 offspring, which suffers from much strong local exploitation. Another way is to apply local search 8 to particles with a predefined probability p_l , which seems too blind and the p_l is not easy to define 9 [37]. Besides, as [38] suggests that those solutions that are in proximity of a promising basin of 10 attraction received an extended budget, the randomly selected particles may needs more cost to 11 reach the optimal. Hence, it seems a good choice that only the particles with the fitness larger than 12 a threshold v are selected for local improvement [39], while the threshold is problem specific and 13 some of the selected particles may be crowed in the same promising region. 14 To this end, a probabilistic selection strategy of selecting non-crowed individuals to undergo 15 refinement is proposed in this study. Beginning with the best individual, each individual undergoes 16 local search with the probability $p_i(x)$ (in Eq.(10)), a individual with better fitness has a more 17 chance to be selected for exploitation. To avoid exploiting the same region simultaneously, once 18 an individual is selected to be refined, those individuals crowd around the selected individual (i.e., 19 the Euclidean distance is less than or equal to r) is eliminated from the population. The only 20 parameter in the proposed strategy is r, which denotes the radius of the exploitation region. The r

21 is selected empirically in this study. Detail of this strategy is illustrated in Fig.3.

Formally, the selection probability $p_l(x)$ of each solution x in the current population **P** is

2 specified by the following roulette-wheel selection scheme with the linear scaling:

$$p_{l}(x) = \frac{f_{\max}(\mathbf{P}) - f(x)}{\sum_{y \in \mathbf{P}} \left(f_{\max}(\mathbf{P}) - f(y) \right)}$$
(10)

4

3

1

Where $f_{\text{max}}(\mathbf{P})$ is the maximum (worse) fitness value among the current population \mathbf{P} .

Algorithm 2. A Probabilistic Selection Strategy

Input: current population P , constant radius <i>r</i>
Output: a set of selected individuals that undergo local refinement Ω ;
Begin
Initialize : P' as a copy of P ; Ω as a null set ;
While (P' is not NULL)
Get the best fitness individual x belongs to P' , i.e., $x = \arg \min\{f(x) \mid x \in \mathbf{P'}\}$;
Calculate $p_l(x)$ according to Eq.(10);
If $p_l(x) \ge rand(0,1)$
$\Omega = \Omega \cup \{x\};$
Remove <i>x</i> from P ';
For each individual y in P'
If $d(x, y) \le r$, then remove y from P ';
End For
End If
End While
End

5

Fig.3. Pseudocode of proposed probabilistic selection strategy

6 4. Experimental Results and Discussions

7 **4.1. Experimental Setup**

8 In this study, we conduct two experiments to justify the proposed PSO-PS based MA as well 9 as the proposed probabilistic selection strategy. The first experiment aims to investigate the 10 performance of the four variants of the proposed PSO-PS based MA with different selection

strategies and thus the best variant is determined. Then, the best selected variant is employed to

- 2 compare against the established counterparts in literature in the second experiment.

3	LibSVM (Version 2.91) [34] is used for the implementation of SVMs. PSO and several
4	variants of proposed MA are coded in MATLAB 2009b using computer with Intel Core 2 Duo
5	CPU T5750, 2G RAM. As suggested by Hsu et al. [2], the search space of the parameters is
6	defined as an exponentially growing space: $X = \log_2 C$; $Y = \log_2 \gamma$ and $-10 \le X \le 10$; $-10 \le Y \le 10$.
7	Through initial experiments, the parameters in PSO and MA are set as follows. The acceleration
8	coefficients c_1 and c_2 are both equals to 2. For w, a time varying inertia weight linearly decreasing
9	from 1.2 to 0.8 is employed. The default search step (Δ) in pattern search is set to 1. The radius of
10	the exploitation region (r) used in the probabilistic selection strategy equals to 2.

11

Table 1 Details of the benchmark datasets

Data sets	No. of attributes	No. of training set	No. of testing set	No. of groups
Banana	2	400	4900	100
Breast cancer	9	200	77	100
Diabetis	8	468	300	100
Flare solar	9	666	400	100
German	20	700	300	100
Heart	13	170	100	100
Image	18	1300	1010	20
Ringnorm	20	400	7000	100
Splice	60	1000	2175	20
Thyroid	5	140	75	100
Titanic	3	150	2051	100
Twonorm	20	400	7000	100
Waveform	21	400	4600	100

12

To test the performance of the proposed PSO-PS based memetic algorithms, computational

13 experiments are carried out against some well-studied benchmarks. In this study, thirteen

1	commonly used benchmark datasets from IDA Benchmark Repository ¹ are used. These datasets,
2	having been preprocessed by [40], consist of 100 random groups (20 in the case of <i>image</i> and
3	splice datasets) with training and testing sets (about 60%:40%) describing the binary classification
4	problem. The dataset in each group has already been normalized to zero mean and unit standard
5	deviation. For the dataset in each group, the training set is used to select the optimal parameters in
6	SVM based on 5-fold cross validation and establish the classifier, and then the test set is used to
7	assess the classifier with the optimal parameters. Table 1 summarizes the general information of
8	these datasets.
9	4.2. Experiment I
10	In the proposed PSO-PS based MA, a pattern search is integrated into PSO. So it is worth to
10 11	In the proposed PSO-PS based MA, a pattern search is integrated into PSO. So it is worth to evaluate the influence of pattern search. Besides, in order to establish an efficient and robust MA,
11	evaluate the influence of pattern search. Besides, in order to establish an efficient and robust MA,
11 12	evaluate the influence of pattern search. Besides, in order to establish an efficient and robust MA, the selection of particles to be locally improved plays an important role. Hence, in the first
11 12 13	evaluate the influence of pattern search. Besides, in order to establish an efficient and robust MA, the selection of particles to be locally improved plays an important role. Hence, in the first experiment, a single PSO and four variants of proposed MA with different selection strategies are
11 12 13 14	evaluate the influence of pattern search. Besides, in order to establish an efficient and robust MA, the selection of particles to be locally improved plays an important role. Hence, in the first experiment, a single PSO and four variants of proposed MA with different selection strategies are considered. The following abbreviations represent the algorithms considered in this sub-section.
 11 12 13 14 15 	evaluate the influence of pattern search. Besides, in order to establish an efficient and robust MA, the selection of particles to be locally improved plays an important role. Hence, in the first experiment, a single PSO and four variants of proposed MA with different selection strategies are considered. The following abbreviations represent the algorithms considered in this sub-section. <i>PSO</i> : a single PSO without local search;

19 MA4: PS is applied to the selected particles by probabilistic selection strategy proposed in

¹ http://www.raetschlab.org/Members/raetsch/benchmark/

1 section 3.5;

2

GS: a grid search method on the search space, with the search step equals to 0.5.

3 This experiment is conducted on the first groups of the top six datasets (Banana, Breast 4 cancer, Diabetis, Flare solar, German and Heart). The population size for PSO and each MA is 5 fixed to 15. The stopping criterions of PSO are set as follows: the number of iterations reached 6 100 or there is no improvement in the fitness for 30 consecutive iterations. To compare the 7 algorithms fairly, each MA stops when the number of the fitness evaluations reaches the maximum 8 value that equals to 1500, or there is no improvement in the fitness value for 450 consecutive 9 iterations. Besides, grid search (GS) evaluates the fitness 1681 times by sampling 41×41 points in 10 the parameters' search space. For the purpose of reducing statistical errors, each benchmark is 11 independently simulated 30 times, and the error rates and numbers of fitness evaluations are 12 collected for comparison. 13 Table 2 describes the results obtained with the above algorithms. The column of 'error' 14 shows the mean and standard deviation of the error rates (%) for 30 times. The "#eva" gives the

shows the mean and standard deviation of the error rates (%) for 30 times. The "#eva" gives the mean and standard deviation of the numbers of fitness evaluations. The "Ave" row shows the average error rate (%) and average number of fitness evaluations on all datasets. The last row "AveRank" reports the average of the rank computed through the Friedman test for each algorithm on all datasets.

From Table 2, we can see that, no matter which kind of strategy is selected in MA, the performance in term of mean error rate is always better than that obtained by single PSO, which demonstrates the effectiveness of incorporating the local refinement with PS into PSO. Besides,

1 from the view of standard deviation, it can be seen that the performance of proposed PSO-PS 2 based MA is more stable than single PSO. As pattern search is employed to refine the individuals, 3 the number of fitness evaluations of each MA is larger than that of the PSO, while it can be 4 regarded as the cost to avoid premature convergence and conduct finely local refinement to obtain 5 better performances. Actually, the average number of fitness evaluation of MA is larger than that 6 of PSO by only at most 13% (e.g. MA3). Finally, compared with GS, both PSO and MA achieve 7 better results than GS in terms of test error rates and number of fitness evaluations. The facts 8 above imply that among the six algorithms investigated, four variants of proposed MA tend to 9 achieve the smallest error rates with a little more fitness evaluations than that of PSO but still 10 much less than that of grid search.

11 By comparing four variants of proposed MA, several results can be observed. It is interesting 12 to note that MA1, where PS is applied to all newly generated individuals, does not achieve as good 13 results as expected. This may be due to the premature convergence of the solutions because of the 14 strong local refinement is applied to the population. MA2 performs comparably with the MA1, 15 which indicates that the randomly selected strategy by probability p_l is also failed. MA3 gains 16 better results than MA1 and MA2, and even has competitive results with MA4 on some datasets 17 (e.g. Diabetis dataset). Finally, MA4 always performs the best in terms of the error rate on each 18 dataset and the average error rate on all datasets, while the number of fitness evaluations does not 19 increase too much than that of the other three variants of MA. All the above results suggest the 20 success of our proposed probabilistic selection strategy used in MA4, highlighted by addressing 21 the balance of exploration and exploitation in the proposed MA. Hence, we can conclude that the

MA4 with the proposed probabilistic selection strategy is effective and robust for solving
 parameters optimization in SVMs modeling.

In addition, the average computational time of each method is given in Table 3. It is obvious that all of the four variants of proposed MA consume more time than the single PSO in almost all the datasets, which is mainly due to refinement with pattern search. Among the four variants of the proposed MA with different selection strategy, the *MA4* consumes a little more time than the other three variants. Since the accuracy of a SVM model is often more important and the consumed time of *MA4* is still much less than that of the grid search, *MA4* is selected as the best one to perform a further comparison in subsection 4.3 with the established counterparts in the literature.

10 4.3. Experiment II

Furthermore, following the same experimental settings as in [12,13,40], the second experiment will directly compare the performance of the best variant as *MA4* of the proposed PSO-PS based MA with established algorithms in previous studies.

The experiment is conducted as follows. At first, on each of the first five groups of every benchmark dataset, the parameters are optimized using the proposed *MA4*, and then the final parameters are computed as the median of obtained five estimations. At last, the mean error rate and standard deviation of SVMs with such parameters on all 100 (20 for *image* and *splice* datasets) groups of each dataset are taken as the results of the corresponding algorithm. Table 4 and Fig.4 show the comparison of mean testing error rates (%) and the standard deviations (%) obtained by the proposed PSO-PS based MA and other algorithms proposed in previous studies [12,13,40]. For

	PSO		М	MAI		MA2		MA3		MA4		GS	
	error	#eva	error	#eva	error	#eva	error	#eva	error	#eva	error	#eva	
Banana	11.50±0.75	921.5 ±87	11.03±0.68	997.1± 65	11.05±0.68	1031.2±73.6	10.75±0.52	1108±70.3	10.63±0.48	1029.7±75.5	11.9	1681	
Breast cancer	26.73±5.16	987 ±118.5	25.58±4.87	1058.6± 101	25.65±4.80	1135.8±119.4	24.91 ± 4.72	1165.8±126.7	24.69 ±4.75	1109±115.3	25.97	1681	
Diabetis	25.31±2.35	993.1 ±87	24.41±2.30	1088.3±96	24.59±2.21	1126.6 ± 105	23.47 ±1.98	1140.5±91.8	23.47 ±1.98	1110.8±94.4	23.67	1681	
Flare solar	33.50±2.27	1026.5 ±94.5	33.31±2.06	1071.5±87.7	33.18±2.20	1093.7 ± 109.5	32.71±2.01	1184.3±103.3	32.56±1.8	1055.2± 80.6	34.25	1681	
German	28.03±2.96	1061 ±103.5	25.66±2.50	1153.6±93.5	25.49±2.73	1128.6±114.4	24.36±2.43	1109.5±98.1	24.01±2.26	1079.7± 91.5	24.33	1681	
Heart	17.34±3.9	901.5 ±108	16.85±3.26	985.3±99.7	16.74±3.26	1047.6± 89.6	16.18±2.87	994.4±93.6	16.13±2.45	976.8±90.7	19	1681	
Ave	23.74±2.90	981.8 ±99.8	22.81 ±2.61	1059.1± 90.5	22.78 ±2.65	1093.9±101.9	22.06 ±2.42	1117.1±93.6	21.92 ±2.29	1060.2±90.7	23.19	1681	
AveRank	5.00±5.00	1±3.5	3.83±3.50	2.8±2.3	3.83±3.50	4.2±3.8	2.08 ± 1.75	4.5±3.2	1.08±1.25	2.5±2.17	4.33	6	

Table 2 Comparison of the variants of the proposed MA with PSO and GS

Table 3 Average computational time in seconds of each method

	PSO	MA1	MA2	MA3	MA4	GS
Banana	126.35	129.89	147.81	145.76	149.57	187.8
Breast cancer	56.71	59.69	62.48	62.01	67.25	74.5
Diabetis	275.03	288.73	264.02	278.56	311.61	358.13
Flare solar	405.88	402.13	447.31	474.37	432.12	564.97
German	687.53	700.78	764.22	697.11	787.2	994.01
Heart	34.54	35.94	40.34	35.21	37.07	53.64
Ave	264.34	269.53	287.70	282.17	297.47	372.18
AveRank	1.33	2.50	3.67	3.00	4.50	6.00

1 convenience of comparison, the best errors for every dataset are bolded. The first column reports 2 the results obtained by two stages grid search based on 5 fold cross validation from [40]. The 3 results of second and third column, both reported in [13], are respectively obtained by a 4 radius-margin method and a fast-efficient strategy. "L1-CB" and "L2-CB" respectively show the 5 results of hybridization of CLPSO and BFGS by minimizing the L1-SVMs and L2-SVMs 6 generalization errors in [12]. Among them, although no method can outperform all the others on 7 each dataset, the proposed PSO-PS based MA has lowest error on more than a half of the datasets. 8 From the perspective of average rank, the proposed MA gains the rank 1.54 ± 1.88 , which is the 9 best one among the six methods investigated. Finally, the Wilcoxon signed rank test is used to 10 verify the performance of the proposed approach against "CV" for each dataset². The results show 11 that the proposed MA is significantly superior to "CV" in terms of error rate on eight datasets. To 12 be concluded, those results imply our proposed approach is competitive with other methods and 13 even more effective and robust than others, which indicate that our proposed PSO-PS based MA is 14 a practical method for parameters optimization in SVMs.

15 **5.** Conclusions

16 The parameters of SVMs are of great importance to the success of the SVMs. To optimize the 17 parameters properly, this study proposed a PSO and pattern search (PS) based Memetic Algorithm. 18 In the proposed PSO-PS based MA, PSO was used to explore the search space and detect the 19 potential regions with optimum solutions, while pattern search (PS) was used to conduct an 20 effective refinement on the potential regions obtained by PSO. To balance the exploration of PSO 21 and exploitation of PS, a probabilistic selection strategy was also introduced. The performance of 22 proposed PSO-PS based MA was confirmed through experiments on several benchmark datasets. 23 The results can be summarized as: (1) with different kinds of selection strategy, the variants of the 24 proposed MA are all superior to single PSO and GS in terms of error rates and standard deviations, 25 which confirms the success of refinement with pattern search. (2) Although the number of fitness

² Only "CV" and "Proposed MA" are compared using Wilcoxon signed rank test, because the detail results of others approaches on each dataset are not available. The detail results of "CV" on each dataset are available at http://www.raetschlab.org/Members/raetsch/benchmark/.

Table 4 Comparison with established algorithms

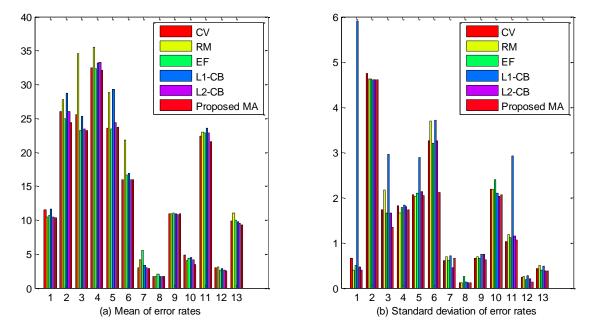
Dataset CV [40] RM [13] Banana 11.53 ±0.66 10.48 ±0.40	FE [13] 10.68±0.50 24.97±4.62	L1-CB [12] 11.65±5.90 28.75±4.61	L2-CB [12] 10.44 ±0.46	Proposed MA 10.35±0.40***
Banana 11.53 ±0.66 10.48 ±0.40				10.35±0.40***
	24.97±4.62	28.75+4.61		
<i>Breast Cancer</i> 26.04 ±4.74 27.83 ±4.62			26.03 ± 4.60	24.37 ±4.61*
<i>Diabetis</i> 25.53±1.73 34.56±2.17	23.16 ±1.65	25.36 ± 2.95	23.50±1.66	23.17 ± 1.35 ***
<i>Flare Solar</i> 32.43±1.82 35.51± 1.65	32.37 ± 1.78	33.15±1.83	33.33±1.79	32.07 ±1.73*
<i>German</i> 23.61±2.07 28.84± 2.03	23.41 ±2.10	29.26±2.88	24.41±2.13	23.72±2.05
<i>Heart</i> 15.95 ±3.26 21.84±3.70	16.62±3.20	16.94±3.71	16.02±3.26	15.95±2.11
Image 2.96±0.60 4.19±0.70	5.55±0.60	3.34±0.71	2.97 ±0.45	2.90 ±0.65
<i>Ringnorm</i> 1.66±0.12 1.65±0.11	2.03 ±0.25	1.68±0.13	1.68±0.12	1.66±0.12
<i>Splice</i> 10.88 ±0.66 10.94 ±0.70	11.11±0.66	10.99±0.74	10.84 ±0.74	10.89 ± 0.63
<i>Thyroid</i> 4.80±2.19 4.01±2.18	4.4±2.40	4.55±2.10	4.20 ±2.03	3.4 ±2.07***
<i>Titanic</i> 22.42 ± 1.02 23.04 ±1.18	22.87±1.12	23.51±2.92	22.89±1.15	21.58±1.06***
<i>Twonorm</i> 2.96±0.23 3.07±0.246	2.69±0.19	2.90±0.27	2.64±0.20	2.49±0.13**
<i>Waveform</i> 9.88±0.43 11.10±0.50	10±0.39	9.78±0.48	9.58± 0.37	9.30±0.37***
Ave 14.67±1.50 16.70±1.55	14.60±1.50	15.53±2.25	14.50 ± 1.46	13.99±1.33
AveRank 3.38±3.73 4.62±3.69	3.62±3.42	4.81±5.31	3.04±2.96	1.54±1.88

* Statistically significant at the level of 0.05 when compared to CV.

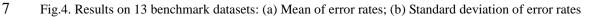
** Statistically significant at the level of 0.01 when compared to CV.

*** Statistically significant at the level of 0.001 when compared to CV.

Bold values are the best ones for each dataset







8

9 evaluations and computational time of each MA are slightly inferior to PSO, each MA consumes 10 much less fitness evaluations and computational time than grid search. (3) Among the variants of 11 the proposed MA, the MA with our proposed probabilistic selection strategy gains the best 12 performance in terms of error rates and standard deviations. (4) Compared with established 13 counterparts in previous studies, the proposed PSO-PS based MA using proposed probabilistic 1 selection strategy is capable of yielding higher and more robust performance than others. Hence, 2 the proposed PSO-PS based MA can be a promising alternative for SVMs parameters 3 optimization.

4 One should note, however, that this study only focus on the PSO-PS based MA for 5 parameters optimization in SVMs, some other varieties of PSO and evolutionary algorithms can 6 also be used in the proposed MA. Besides, as the rapid development of hardware, the 7 parallelization of the proposed MA to make full use of the increasingly vast computing resources 8 (e.g., multiple cores, GPU, cloud computing) is another interesting topic. Other topics include 9 investigating adaptive parameters setting of the proposed algorithms, comparing more extensively 10 with other existing EAs or MAs, and developing more efficient memetic algorithms in dealing 11 with other designing issues, e.g., population management, intensity of refinement [29]. Future 12 work will be on the research of the above cases and applications of the proposed approach in 13 practical problems.

14 Acknowledgement

15 The authors would like to thank the anonymous reviewers for their valuable suggestions and 16 constructive comments. This work was supported by the Natural Science Foundation of China 17 (Grant No. 70771042) and the Fundamental Research Funds for the Central Universities 18 (2012QN208-HUST) and a grant from the Modern Information Management Research Center at 19 Huazhong University of Science and Technology.

20 References

- 21
- 22
- 23 [1] V.N. Vapnik, The Nature of Statistical Learning Theory, Springer, New York, 1995.
- 24 25 [2] C.W. Hsu, C.C. Chang, C.J. Lin, A practical guide to support vector classification, Department of Computer Science, National Taiwan University, 2003.
- 26 27 28 [3] G. Moore, C. Bergeron, K.P. Bennett, Model selection for primal SVM, Machine Learning, 85 (2011) 175-208.
 - [4] O. Chapelle, V. Vapnik, O. Bousqet, S. Mukherjee, Choosing Multiple Parameters for Support Vector Machines, Machine Learning, 46 (1) (2002) 131-159.
- 29 30 31 [5] S.S. Keerthi, Efficient tuning of SVM hyperparameters using radius/margin bound and iterative algorithms, IEEE Transactions on Neural Networks, 13 (5) (2002) 1225-1229.
- 32 [6] K. Duan, S.S. Keerthi, A.N. Poo, Evaluation of simple performance measures for tuning SVM 33 hyperparameters, Neurocomputing, 51 (2003) 41-59.
- 34 [7] K.M. Chung, W.C. Kao, C.L. Sun, L.L. Wang, C.J. Lin, Radius margin bounds for support vector

1 machines with the RBF kernel, Neural Computation, 15 (2003) 2643-2681.

2 3 4

5

6 7

8

- [8] N.E. Ayat, M. Cheriet, C.Y. Suen, Automatic model selection for the optimization of SVM kernels, Pattern Recognition, 38 (10) (2005) 1733-1745.
- [9] M.M. Adankon, M. Cheriet, Optimizing resources in model selection for support vector machine, Pattern Recognition, 40 (3) (2007) 953-963.
- [10] L. Wang, P. Xue, K.L. Chan, Two Criteria for Model Selection in Multiclass Support Vector Machines, IEEE Transactions on Systems Man and Cybernetics Part B-Cybernetics, 38 (6) (2008) 1432-1448.
- 9 [11] M.M. Adankon, M. Cheriet, Model selection for the LS-SVM. Application to handwriting 10 recognition, Pattern Recognition, 42 (12) (2009) 3264-3270.
- 11 [12] S. Li, M. Tan, Tuning SVM parameters by using a hybrid CLPSO - BFGS algorithm, 12 Neurocomputing, 73 (2010) 2089-2096.
- 13 [13] Z.B. Xu, M.W. Dai, D.Y. Meng, Fast and Efficient Strategies for Model Selection of Gaussian 14 Support Vector Machine, IEEE Transactions on Systems Man and Cybernetics Part B-Cybernetics, 15 39 (5) (2009) 1292-1307.
- 16 [14] F. Imbault, K. Lebart, A stochastic optimization approach for parameter tuning of Support Vector 17 Machines, in: J. Kittler, M. Petrou, M. Nixon (Eds.), Proceedings of the 17th International 18 Conference on Pattern Recognition, Vol 4, IEEE Computer Soc, Los Alamitos, 2004, pp.597-600.
- 19 [15] X.C. Guo, J.H. Yang, C.G. Wu, C.Y. Wang, Y.C. Liang, A novel LS-SVMs hyper-parameter 20 selection based on particle swarm optimization, Neurocomputing, 71 (2008) 3211-3215.
- 20 21 22 23 [16] H.J. Escalante, M. Montes, L.E. Sucar, Particle Swarm Model Selection, Journal of Machine Learning Research, 10 (Feb) (2009) 405-440.
- [17] X. Zhang, X. Chen, Z. He, An ACO-based algorithm for parameter optimization of support vector 24 25 machines, Expert Systems with Applications, 37 (9) (2010) 6618-6628.
- [18] T. Gomes, R. Prudencio, C. Soares, A. Rossi, A. Carvalho, Combining meta-learning and search 26 techniques to select parameters for support vector machines, Neurocomputing, 75 (2012) 3-13.
- 27 [19] M.N. Kapp, R. Sabourin, P. Maupin, A dynamic model selection strategy for support vector 28 29 machine classifiers, Applied Soft Computing, 12 (8) (2012) 2550-2565.
- [20] P. Moscato, M.G. Norman, A `memetic' approach for the traveling salesman problem 30 implementation of a computational ecology for combinatorial optimization on message-passing 31 systems, Parallel Computing and Transputer Applications, (1992) 177-186.
- 32 33 34 35 [21] P. Moscato, On Evolution Search Optimization Genetic Algorithms and Martial Arts: Towards Memetic Algorithms, Caltech Concurrent Computation Program, C3P Report, 826 (1989).
 - [22] J. Tang, M.H. Lim, Y.S. Ong, Diversity-adaptive parallel memetic algorithm for solving large scale combinatorial optimization problems, Soft Computing, 11 (9) (2007) 873-888.
- 36 [23] S. Areibi, Z. Yang, Effective Memetic Algorithms for VLSI design = genetic algorithms + local 37 search plus multi-level clustering, Evolutionary Computation, 12 (3) (2004) 327-353.
- 38 [24] A. Elhossini, S. Areibi, R. Dony, Strength Pareto Particle Swarm Optimization and Hybrid 39 EA-PSO for Multi-Objective Optimization, Evolutionary Computation, 18 (1) (2010) 127-156.
- 40 [25] A. Lara, G. Sanchez, C. Coello, O. Schuetze, HCS: A New Local Search Strategy for Memetic 41 Multiobjective Evolutionary Algorithms, IEEE Transactions on Evolutionary Computation, 14 (1) 42 (2010) 112-132.
- 43 [26] Q.H. Nguyen, Y.S. Ong, M.H. Lim, A Probabilistic Memetic Framework, IEEE Transactions on 44 Evolutionary Computation, 13 (3) (2009) 604-623.
- 45 [27] V.N. Vapnik, Statistical Learning Theory, John Wiley&Sons, Inc, New York, 1998.
- 46 [28] F.E.H. Tay, L.J. Cao, Application of support vector machines in financial time series forecasting, 47 Omega, 29 (4) (2001) 309-317.
- 48 [29] X. Chen, Y. Ong, M. Lim, K. Tan, A Multi-Facet Survey on Memetic Computation, IEEE 49 Transactions On Evolutionary Computation, 15 (5) (2011) 591-607.
- 50 [30] F. Neri, C. Cotta, Memetic algorithms and memetic computing optimization: A literature review, 51 Swarm and Evolutionary Computation, 2 (2012) 1-14.
- 52 53 54 [31] X. Hu, R.C. Eberhart, Y. Shi, Engineering optimization with particle swarm, Proceedings of the 2003 IEEE Swarm Intelligence Symposium, 2003, pp.53-57.
- [32] M. Reyes, C. Coello, Multi-objective particle swarm optimizers: A survey of the state-of-the-art, 55 International Journal of Computational Intelligence Research, 2 (3) (2006) 287-308.
- 56 [33] J. Kennedy, R.C. Eberhart, Y. Shi, Swarm intelligence, Morgan Kaufmann Publishers, San 57 Francisco, 2001.
- 58 [34] C. Chang, C. Lin, LIBSVM: a Library for Support Vector Machines, 2001. Software available at 59 http://www.csie.ntu.edu.tw/~cjlin/libsvm.
- 60 [35] J. Kennedy, R.C. Eberhart, Particle Swarm Optimization, Proceedings of the IEEE International

- Conference on Neural Networks, 4 (1995) 1942-1948.
- [36] E.D. Dolan, R.M. Lewis, V. Torczon, On the local convergence of pattern search, SIAM Journal of Optimization, 14 (2) (2003) 567-583.
- [37] B. Liu, L. Wang, Y.H. Jin, An effective PSO-based memetic algorithm for flow shop scheduling, IEEE Transactions on Systems Man and Cybernetics Part B-Cybernetics, 37 (1) (2007) 18-27.
- $\begin{array}{c}1\\2\\3\\4\\5\\6\\7\\8\end{array}$ [38] M. Lozano, F. Herrera, N. Krasnogor, D. Molina, Real-coded memetic algorithms with crossover hill-climbing, Evolutionary Computation, 12 (3) (2004) 273-302.
- [39] M.L. Tang, X. Yao, A memetic algorithm for VLSI floorplanning, IEEE Transactions on Systems 9 Man and Cybernetics Part B-Cybernetics, 37 (1) (2007) 62-69.
- 10 [40] G. Rätsch, T. Onoda, K.R. Müller, Soft Margins for AdaBoost, Machine Learning, 42 (3) (2001) 11 287-320.