# Swapping Variables for High-Dimensional Sparse Regression with Correlated Measurements

Divyanshu Vats and Richard G. Baraniuk Rice University {dvats, richb}@rice.edu

# Abstract

We consider the high-dimensional sparse linear regression problem of accurately estimating a sparse vector using a small number of linear measurements that are contaminated by noise. It is well known that the standard cadre of computationally tractable sparse regression algorithms—such as the Lasso, Orthogonal Matching Pursuit (OMP), and their extensions—perform poorly when the measurement matrix contains highly correlated columns. To address this shortcoming, we develop a simple greedy algorithm, called SWAP, that iteratively *swaps* variables until convergence. SWAP is surprisingly effective in handling measurement matrices with high correlations. In fact, we prove that SWAP outputs the true support, the locations of the non-zero entries in the sparse vector, under a relatively mild condition on the measurement matrix. Furthermore, we show that SWAP can be used to boost the performance of *any* sparse regression algorithm. We empirically demonstrate the advantages of SWAP by comparing it with several state-of-the-art sparse regression algorithms.

**Keywords:** Sparse regression, correlated measurements, high-dimensional statistics, variable selection

# 1. Introduction

Many machine learning and statistics applications involve recovering a high-dimensional sparse (or approximately sparse) vector  $\beta^*$  given a small number of linear observations  $y = X\beta^* + w$ , where X is a known measurement matrix and w is the observation noise. Depending on the problem of interest, the unknown sparse vector  $\beta^*$  could encode relationships between genes (Segal et al., 2003), power line failures in massive power grid networks (Zhu and Giannakis, 2012), sparse representations of signals (Candès et al., 2006; Duarte et al., 2008), or edges in a graphical model (Meinshausen and Bühlmann, 2006; Ravikumar et al., 2010), to name just a few applications. The simplest, but still very useful, setting is when the observations can be approximated by a *sparse* linear combination of the columns of a measurement matrix X weighted by the non-zero entries of the unknown sparse vector. Sparse regression algorithms can be used to estimate the sparse vector, and subsequently the location of the non-zero entries.

In this paper, we study sparse regression in a setting where current state-of-the-art methods falter or fail. One of the key reasons why current methods fail is because of *high correlations* between the columns of the measurement matrix X. For example, if there exists a column  $X_i$  that is nearly linearly dependent on the columns indexed by the locations of the non-zero entries in  $\beta^*$ , then many sparse regression algorithms will falsely select  $X_i$ .

There are many situations where it is natural for X to contain correlated columns. In signal processing, certain signals may admit a sparse representation in a basis, where the basis

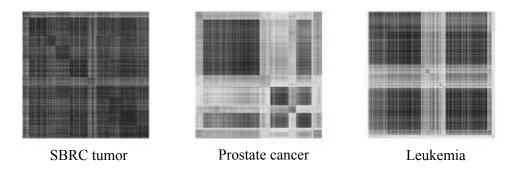


Figure 1: Pairwise correlations in gene expression data. For gene expression data X, each pixel in the figure is equal to  $\frac{|X_i^T X_j|}{\|X_i\|_2 \|X_j\|_2}$ , where  $X_i$  and  $X_j$  refer to the columns of X. The left, middle, and right figures correspond to pairwise correlations in gene expressions from patients with small round blue cell (SRBC) tumor, prostate cancer, and leukemia, respectively. Higher/lower pixel values corresponds to the correlation being close to 1/0.

elements (columns of X) can be significantly correlated with each other (Elad and Aharon, 2006). Such sparse representations are useful in signal processing tasks including denoising and compression (Elad, 2010). In functional magnetic resonance imaging (fMRI) data, measurements from neighboring voxels can be significantly correlated (Varoquaux et al., 2012). This can lead to inaccurate understanding of the connectivity between regions of the brain. In gene expression data analysis, expression values of genes that are in the same pathway may be significantly correlated with each other (Segal et al., 2003). For example, Figure 1 shows the pairwise correlations in three popular gene expression datasets. Each pixel in the image is the absolute value of the normalized inner product of one gene expression with another gene expression, i.e.,  $\frac{|X_i^T X_j|}{||X_i||_2||X_j||_2}$ . The higher/lower pixel intensities correspond to genes that have higher/lower pairwise correlations. We clearly see that all three examples contain a large number of high pixel intensities. This means that the gene expression values are highly correlated with each other, which may to lead to inaccurate identification of genes that are most relevant to understanding a disease.

# 1.1 SWAP: Overview

In this paper, we develop and analyze SWAP, a simple greedy algorithm for sparse regression with correlated measurements. The input to SWAP is an estimate of the support of the unknown sparse vector  $\beta^*$ , i.e., the location of its non-zero entries. The main idea behind SWAP is to iteratively perturb the estimate of the support by swapping variables. The swapping is done in such a way that a loss function is minimized in each iteration of SWAP. In this way, SWAP seeks to estimate a support, in a greedy manner, that minimizes a loss function. The main reason why SWAP is able to handle correlations is because even if an intermediate estimate contains a variable that is not in the true support, we show that SWAP can swap this variable with a true variable under relatively mild conditions on X.

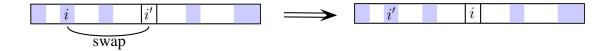


Figure 2: An illustration of one iteration of the SWAP algorithm. The shaded region corresponds to the estimate, say  $S^{(t)}$ , of the unknown true support that we seek to estimate. The SWAP algorithm swaps a variable i in  $S^{(t)}$  with a variable i' not in  $S^{(t)}$ .

As an example, suppose we initialize SWAP using a set  $S^{(1)}$ . We note that  $S^{(1)}$  could either be a random subset or it could be the support estimated by some other sparse regression algorithm. As we discuss later, selecting  $S^{(1)}$  to be the output of a sparse regression algorithm has both statistical and computational advantages. Starting with the support  $S^{(1)}$ , as illustrated in Figure 2, SWAP iterates to an intermediate support  $S^{(2)}$  by swapping a variable  $i \in S^{(1)}$  with a variable  $i' \in (S^{(1)})^c$  such that  $S^{(2)} = \{S^{(1)} \setminus i\} \cup \{i'\}$ . The swapping is performed only if  $S^{(2)}$  is superior to  $S^{(1)}$  in terms of a given loss function and continues until convergence of the loss function. The SWAP iterations can be summarized as follows:

$$S^{(1)} \longrightarrow S^{(2)} = \{S^{(1)} \setminus i\} \cup \{i'\} \longrightarrow S^{(3)} = \{S^{(2)} \setminus i\} \cup \{i'\} \longrightarrow \cdots \longrightarrow S^{(r)}.$$

Naturally, the choice of  $S^{(1)}$  plays an important role in the performance of SWAP. In particular, we prove the following two results:

- (P1) When  $S^{(1)}$  misses at most one entry from the true support, SWAP outputs the true support under very mild conditions (see Theorem 3).
- (P2) When  $S^{(1)}$  misses more than one entry from the true support, SWAP outputs the true support support under conditions that depend on certain correlations among the columns of X (see Theorems 4, 5, and 6).

Property (P1) shows that SWAP can be used to post-process the output of any sparse regression algorithm without sacrificing for performance. Property (P2) shows that SWAP can be used to estimate the true support of  $\beta^*$  even when a sparse regression algorithm outputs a support set that differs significantly from the true support. The particular condition in (P2), defined in Section 4, highlights the role of  $S^{(1)}$ . In particular, a sparse regression algorithm that can identify a larger fraction of the true support can potentially tolerate higher correlations among the columns of X.

We demonstrate the empirical performance of SWAP on synthetic and real gene expression data. In particular, we use several state-of-the-art sparse regression algorithms to initialize SWAP. For every initialization, we demonstrate that SWAP leads to improved support recovery performance. For example, in Figure 3, we plot the true positive rate (TPR), i.e.  $|\hat{S} \cap S^*|/k$ , as the amount of correlation between the columns of X increases. See Section 5.1 for details about the experimental setup. The dashed lines in the plots correspond to a standard sparse regression algorithm, while the solid lines with markers correspond to a SWAP algorithm. In most cases, we observe that the solid lines lie above the dashed line with the same color, which shows that SWAP is able to improve the performance of sparse

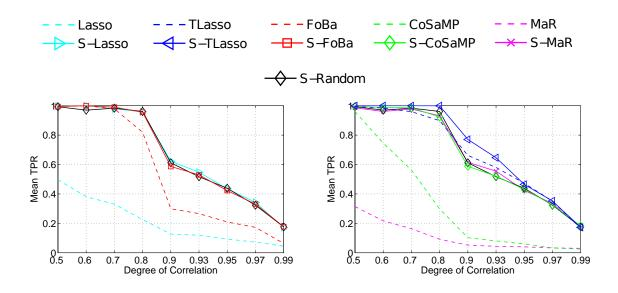


Figure 3: Mean true positive rate (TPR) versus the degree of correlation for several different sparse regression algorithms. As the *degree of correlation* increases, the amount of correlations among the columns of X increases. See method (E1) in Section 5.1 for details about the experimental setup. The dashed lines correspond to standard sparse regression algorithms, while the solid lines with markers correspond to SWAP based regression algorithms.

regression algorithms. Furthermore, we show that initializing SWAP using other sparse regression algorithms has computational benefits as opposed to initializing SWAP using a random subset. In particular, if a sparse regression algorithm can partially estimate the support, then SWAP needs a smaller number of iterations to converge to the true support when compared to the case when SWAP is initialized with a random support.

#### 1.2 Related Work

Current state-of-the-art computationally tractable sparse regression algorithms are only reliable under weak correlations among the columns of the measurement matrix. These correlations are quantified either using the irrepresentability condition (Zhao and Yu, 2006; Tropp and Gilbert, 2007; Meinshausen and Bühlmann, 2006; Wainwright, 2009a) and/or various forms of the restricted eigenvalue (RE) conditions (Meinshausen and Yu, 2009; Bickel et al., 2009). See Bühlmann and Van De Geer (2011) for a comprehensive review of such methods and the related conditions.

To the best of our knowledge, among the current methods in the literature, multi-stage methods (Wasserman and Roeder, 2009; Meinshausen and Yu, 2009; van de Geer et al., 2011; Javanmard and Montanari, 2013) are most appropriate for handing correlated variables in regression. An example of a multi-stage method is thresholded Lasso (TLasso), which first applies Lasso, a popular sparse regression algorithm proposed in Tibshirani (1996), and then thresholds the absolute value of the estimated non-zero entries to output a final support. Theoretically, TLasso requires an RE based condition for accurate support recovery that is stronger than the RE based condition required by SWAP. Moreover, TLasso, and other multi-stage methods, typically require more computations, since they require that computationally intensive model selection methods, such as cross-validation, be applied more than once to produce the final estimate.

When the columns in X are highly correlated with other, exact support recovery may not be feasible, even with SWAP. In such cases, it is instead desirable to obtain a superset of the true support such that the superset is as small as possible. Several methods have been proposed in the literature for estimating such a superset; see Zou and Hastie (2005); She (2010); Grave et al. (2011); Huang et al. (2011); Bühlmann et al. (2013) for some examples. The main idea in these methods is to select all the highly correlated variables, even if only one of these variables is actually in the true support. In its current form, SWAP is designed for exact support recovery in the presence of correlated measurements. However, just as SWAP improves the performance of standard sparse regression algorithms for exact support recovery, we believe that suitable modifications of SWAP can improve the various superset estimation methods to deal with highly correlated measurements.

SWAP can be interpreted as a *genetic algorithm* for solving a combinatorial optimization problem (Melanie, 1999). In prior work, Fannjiang and Liao (2012) empirically show the superior performance of a slightly different version of SWAP for handing correlated measurements. However, no theory was given in Fannjiang and Liao (2012) to understand its superior performance. Our main contribution in this paper is to develop performance guarantees for SWAP, and thereby demonstrate the advantages of using SWAP for sparse regression with correlated measurements. A portion of the results in this paper appeared in Vats and Baraniuk (2013).

#### 2. SWAP: Problem Formulation

In this section, we formulate the sparse regression problem and introduce the relevant notation and assumptions that will be used throughout the paper. We assume that  $y \in \mathbb{R}^n$ , referred to as the *observations*, and  $X \in \mathbb{R}^{n \times p}$ , referred to as the *measurement matrix*, are known and related to each other by the linear model

$$y = X\beta^* + w, \qquad (1)$$

where  $\beta^* \in \mathbb{R}^p$  is the *unknown sparse vector* that we seek to estimate and w is measurement noise. Unless mentioned otherwise, we assume the following throughout this paper:

- (A1) The vector  $\beta^*$  is k-sparse with the location of the non-zero entries given by the set  $S^*$ . It is common to refer to  $S^*$  as the *support* of  $\beta^*$ , and we adopt this notation throughout the paper. Furthermore, we refer to a variable in the support as an *active* variable and refer to a variable outside the support as an *inactive* variable.
- (A2) The matrix X is fixed with normalized columns, i.e.,  $||X_i||_2^2/n = 1$  for all  $i \in [p]$ , where  $[p] = \{1, 2, ..., p\}$ . In practice, normalization can easily be done by scaling X and  $\beta^*$  accordingly.

- (A3) The entries of w are i.i.d. zero-mean sub-Gaussian random variables with parameter  $\sigma$  so that  $\mathbb{E}[\exp(tw_i)] \leq \exp(t^2\sigma^2/2)$ . The sub-Gaussian condition on w is common in the literature and allows for a wide class of noise models, including Gaussian, symmetric Bernoulli, and bounded random variables (Vershynin, 2010).
- (A4) The number of observations n is greater than or equal to k, i.e.,  $n \ge k$ . As we shall see later, this assumption is important to compute the estimates of  $\beta^*$ .
- (A5) The number of observations n and the sparsity level k are all allowed to grow to infinity as p goes to infinity. In the literature, this is referred to as the *high-dimensional* framework.

For any set S, we associate a loss function,  $\mathcal{L}(S; y, X)$ , that represents the cost associated with estimating  $S^*$  by the set S. An appropriate loss function for the linear problem in (1) is the least-squares loss, which is given by

$$\mathcal{L}(S; y, X) := \min_{\alpha \in \mathbb{R}^{|S|}} \|y - X_S \alpha\|_2^2 = \|\Pi^{\perp}[S]y\|_2^2,$$
(2)

where  $X_S$  refers to the  $n \times |S|$  matrix that only includes the columns indexed by S and  $\Pi^{\perp}[S] = I - \Pi[S] = I - X_S (X_S^T X_S)^{-1} X_S^T$  is the orthogonal projection onto the kernel of the matrix  $X_S$ . Assumption (A4) is required so that the inverse of  $X_S^T X_S$  exists. Throughout this paper, we mainly study the problem of estimating  $S^*$ , since, once  $S^*$  has been estimated, an estimate of  $\beta^*$  can be easily computed by solving a constrained least-squares problem. The subsequent error in estimating  $\beta^*$  is given by following proposition.

**Proposition 1** Let  $\widehat{S}$  be an estimate of  $S^*$  such that  $\mathbb{P}(\widehat{S} \neq S^*) \leq e^{-f(n,p,k)}$ . For any  $\tau_n \geq 1$ , the constrained least-squares estimator,  $\widehat{\beta} = (X_{\widehat{S}}^T X_{\widehat{S}})^{-1} X_{\widehat{S}}^T y$ , satisfies the following bound with probability at least  $1 - e^{-\tau_n - f(n,p,k)}$ :

$$\|\widehat{\beta} - \widehat{\beta}^*\|_2^2 \le ck\sigma^2 \tau_n / (n\rho_k^2), \qquad (3)$$

where c is a universal positive constant and  $\rho_k$  is the minimum eigenvalue of  $X_{S^*}^T X_{S^*}/n$ .

Choosing  $\tau_n = \log n$ , Proposition 1 shows that if the support  $S^*$  can be estimated accurately with high probability, then the  $\ell_2$ -error in estimating  $\beta^*$  can be upper bounded, with high probability, by  $ck\sigma^2 \log n/(n\rho_k^2)$ . Clearly, this bound converges to 0 as long as  $n > ck\sigma^2 \log n/\rho_k^2$ . The proof of Proposition 1 follows from standard analysis of sub-Gaussian random variables.

Having established a bound on the estimation error given the true support, we now solely focus on the problem of estimating the true support  $S^*$ . A classical method is to seek a support S that minimizes the loss  $\mathcal{L}(S; y, X)$ . This method, in general, may require a search over an exponentially number of possible supports. The main goal in this paper is to design an algorithm that searches the space of all possible supports in a computationally tractable manner. Furthermore, we are interested in establishing conditions under which the algorithm can accurately estimate  $S^*$ , and as a result  $\beta^*$ , under much broader conditions on the measurement matrix X than those imposed by current state-of-the-art methods.

The rest of the paper is organized as follows. Section 3 presents the SWAP algorithm. Section 4 analyzes SWAP and proves conditions under which SWAP leads to accurate support recovery. Section 5 presents numerical simulations. Section 6 concludes the paper.

# Algorithm 1: SWAP(y, X, S)

Inputs: Observations y, measurement matrix X, and initial support  $S^{(1)}$ . 1 Let r = 1 and  $L^{(1)} = \mathcal{L}(S^{(1)}; y, X)$ 2 Swap  $i \in S^{(r)}$  with  $i' \in (S^{(r)})^c$  and compute the loss  $L_{i,i'}^{(r)} = L(\{S^{(r)} \setminus i\} \cup i'; y, X)$ . 3 if  $\min_{i,i'} \mathcal{L}_{i,i'}^{(r)} < L^{(r)}$  then 4  $\{\hat{i}, \hat{i}'\} = \operatorname{argmin}_{i,i'} \mathcal{L}_{i,i'}^{(r)}$  (In case of a tie, choose a pair arbitrarily) 5 Let  $S^{(r+1)} = \{S^{(r)} \setminus \hat{i}\} \cup \hat{i'}$  and  $L^{(r+1)}$  be the corresponding loss. 6 Let r = r + 1 and repeat steps 2-4. else 7 Return  $\hat{S} = S^{(r)}$ .

# 3. SWAP: Detailed Description

In this section, we describe the SWAP algorithm to find a support that minimizes a loss function. Suppose that we are given an estimate, say  $S^{(1)}$ , of the true support and let  $L^{(1)} = \mathcal{L}(S^{(1)}; y, X)$  be the corresponding least-squares loss (see (2)). We want to transition to another estimate  $S^{(2)}$  that is closer (in terms of the number of true variables), or equal, to  $S^*$ . The SWAP algorithm transitions from  $S^{(1)}$  to an  $S^{(2)}$  in the following manner:

Swap every  $i \in S^{(1)}$  with  $i' \in (S^{(1)})^c$  and compute the loss  $L_{i,i'}^{(1)} = \mathcal{L}\left(\{S^{(1)} \setminus i\} \cup i'; y, X\right)$ .

If  $\min_{i,i'} L_{i,i'}^{(1)} < L^{(1)}$ , then there exists a support that has a lower loss than  $L^{(1)}$ . Subsequently, we find  $\{\hat{i}, \hat{i'}\} = \arg\min_{i,i'} L_{i,i'}^{(1)}$  and let  $S^{(2)} = \{S^{(1)} \setminus \hat{i}\} \cup \{\hat{i'}\}$ . We repeat the above steps to find a sequence of supports  $S^{(1)}, S^{(2)}, \ldots, S^{(r)}$ , where  $S^{(r)}$  has the property that  $\min_{i,i'} L_{i,i'}^{(r)} \ge L^{(r)}$ . In other words, we stop SWAP when perturbing  $S^{(r)}$  by one variable increases or does not change the resulting loss. These steps are summarized in Algorithm 1. We next make several remarks regarding SWAP.

# **3.1** Selecting the Initial Support $S^{(1)}$

The main input to SWAP is the initial support  $S^{(1)}$ , which also implicitly specifies the desired sparsity level of the estimated support. Recall that k is the unknown number of non-zero entries in  $\beta^*$ . If k is known, then SWAP can be initialized using the output of some other sparse regression algorithm. In this way, SWAP can boost the performance of other sparse regression algorithms.

To illustrate the advantages of SWAP, we set up a sparse regression problem with p = 1000, n = 200, k = 20, and  $\sigma^2 = 1$ , where  $\sigma^2$  is the variance of the measurement noise w in (1). The measurement matrix X is chosen such that the pairwise correlations, i.e., the matrix  $X^T X/n$ , is given by the left most figure in Figure 4. We simulate three different observation vectors for three different realizations of the noise w. We use SWAP as a wrapper around four popular sparse regression algorithms: Lasso (Tibshirani, 1996), thresholded Lasso (TLasso) (van de Geer et al., 2011), CoSaMP (Needell and Tropp, 2009), and FoBa

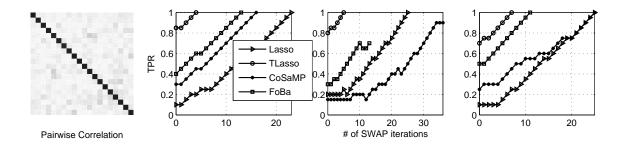


Figure 4: An example that illustrates the performance of SWAP for a matrix X with pairwise correlations given in the first figure. The (i, j)-th pixel in the first figure is equal to  $|X_i^T X_j|/n$ . Here, p = 1000, n = 200, k = 20, and  $\sigma^2 = 1$ . Fixing X and  $\beta^*$ , we generate *three* different observations y for three different realizations of the measurement noise w in (1). The second, third, and fourth figures illustrate the performance of SWAP in the intermediate iterations for the three different realizations of the noise. The horizontal axis is the number of SWAP iterations (r in Algorithm 1) and the vertical axis is the true positive rate (TPR) of the intermediate estimates of the support.

(Zhang, 2011). The three plots in Figure 4 show how the true positive rate (TPR) changes in the intermediate steps of the algorithm for the three different realizations of the noise, where TPR is the total number of active variables in an estimate divided by the total number of active variables. For all the four different sparse regression algorithms, we observe that the TPR eventually increases when SWAP stops. This demonstrates that SWAP is able to replace inactive variables in the initial estimates with active variables. Furthermore, we generally observe that using SWAP with a support that contains more active variables is better for estimating the true support. For example, TLasso is able to estimate more than half of the active variables accurately. Using SWAP with TLasso leads to accurate support recovery such that SWAP terminates after only a few iterations. Our theoretical analysis in Section 4 sheds some light into this phenomenon. In particular, we show that the sufficient conditions for accurate support recovery for SWAP become weaker as the number of active variables in the initial support S increase.

When k is not known, which is the case in many applications, SWAP can be easily used in conjunction with other sparse regression algorithms to compute a solution path, i.e., a list of all possible estimates of the support over different sparsity levels. Once a solution path is obtained, model selection methods, such as cross-validation or stability selection (Meinshausen and Bühlmann, 2010), can be applied to estimate the support.

### 3.2 Computational Complexity

The main computational step in SWAP (Algorithm 1) is Line 2, where the loss  $L_{i,i'}^{(r)}$  is computed for all possible swaps (i, i'). If  $s = |S^{(r)}|$ , then clearly s(p-s) such computations need to be done in each iteration of the algorithm. Using properties of the orthogonal

projection matrix (see Lemma 15) we have that for any S,

$$\Pi[S] = \Pi[S \setminus i] + \frac{(\Pi^{\perp}[S \setminus i]X_i)(\Pi^{\perp}[S \setminus i]X_i)^T}{X_i^T \Pi^{\perp}[S \setminus i]X_i}, \quad i \in S.$$

$$\tag{4}$$

To compute  $L_{i,i'}^{(r)}$ , we need to compute the orthogonal projection matrix  $\Pi^{\perp}[\{S^{(r)} \setminus \{i\}\} \cup \{i'\}]$ . Once  $\Pi^{\perp}[\{S^{(r)} \setminus \{i\}\}]$  is computed,  $\Pi^{\perp}[\{S^{(r)} \setminus \{i\}\} \cup \{i'\}]$  can be easily computed for all  $i' \in (S^{(r)})^c$  using the rank one update in (4). Thus, effectively, the computational complexity of Line 2 is roughly  $O(s(p-s)\mathcal{I}_{s-1})$ , where  $\mathcal{I}_{s-1}$  is the complexity of computing a projection matrix of rank s - 1. Using state-of-the-art matrix inversion algorithms (Coppersmith and Winograd, 1990),  $\mathcal{I}_s = O(s^{2.4})$ .

There are several ways to significantly improve the computational complexity of SWAP at the expense of slightly degraded the performance. One straightforward way, which was used in Fannjiang and Liao (2012), is to restrict the number of swaps using the pairwise correlations among the columns of X. Another method is to first estimate a superset of the support, using methods such as in Bühlmann et al. (2013); Vats (2014), and then restrict the swaps to only lie in the estimated superset. Since the main goal in this paper is to study the statistical properties of SWAP, we will address the computational aspects of SWAP in future work.

# 3.3 Swapping Several Variables

A natural generalization of SWAP is to swap a group of m variables with another group of m variables. The computational complexity of generalized SWAP, which we refer to as SWAP<sup>m</sup>, is roughly  $O\left(\binom{s}{m}\binom{p-s}{m}\mathcal{I}_{s-m}\right)$ , where  $\mathcal{I}_{s-m}$  is the complexity of computing a rank s-m projection matrix. Clearly, for m large, SWAP<sup>m</sup> is not tractable in its naïve form. In particular, as m increases, the complexity of SWAP<sup>m</sup> approaches the complexity of the exponential search algorithm that searches among all possible supports of size s.

# 3.4 Comparison to Other Algorithms

SWAP differs significantly from other greedy algorithms for sparse regression. When k is known, the main distinctive feature of SWAP is that *it always maintains a k-sparse estimate* of the support. Note that the same is true of the computationally intractable exhaustive search algorithm. Other competing algorithms, such as forward-backward (FoBa) (Zhang, 2011) and CoSaMP (Needell and Tropp, 2009), usually estimate a sparse vector with higher sparsity level and iteratively remove variables until k variables are selected. The same is true for multi-stage algorithms (Zhang, 2009; Wasserman and Roeder, 2009; Zhang, 2010; van de Geer et al., 2011). Intuitively, as we shall see in Section 4, by maintaining a support of size k, the performance of SWAP only depends on correlations among the columns of the matrix  $X_A$ , where A is of size at most 2k and includes the true support. In contrast, for other sparse regression algorithms, |A| > 2k.

# 4. Theoretical Analysis of SWAP

In this section, we present the main theoretical results of the paper that identifies the conditions under which SWAP performs accurate support recovery. Section 4.1 analyzes the performance of an exhaustive search decoder to understand the performance guarantees of sparse regression when given no restrictions on the computational complexity. Section 4.2 defines important parameters that are used to state the main theoretical results in Section 4.3. Section 4.4 presents an example to highlight the advantages of using SWAP. Section 4.5 presents some general remarks regarding the main results and discusses some extensions.

#### 4.1 Exhaustive Search Decoder

Recall that we seek to estimate the support set  $S^*$  such that the observations y is a linear combination of the columns in the matrix  $X_{S^*}$ . Before presenting a detailed theoretical analysis of SWAP, we first study the *exhaustive search decoder* that estimates  $S^*$  as follows:

(ESD): 
$$\widehat{S} = \min_{S \in \Omega_k} \mathcal{L}(S; y, X)$$
,

where  $\Omega_k = \{S : S \subset [p], |S| \leq k\}$  is the set of all possible supports of size k. Thus, the ESD method searches among all possible supports of size k to find the support that minimizes the loss. In the literature, the ESD method is also referred to as the  $\ell_0$ -norm solution. Understanding the performance of ESD is important to analyzing the performance of SWAP, since, if  $S^*$  does not minimize the loss, then SWAP will most likely not estimate  $S^*$  accurately. Before stating the theorem, we define the following two parameters:

$$o_{k+\ell} := \inf \left\{ \frac{\|X\theta\|_2^2}{n\|\theta\|_2^2} : \|\theta\|_0 \le k+\ell, S^* \subseteq \operatorname{supp}(\theta) \right\},$$
(5)

$$\beta_{\min} := \min_{i \in S^*} |\beta_i| \,. \tag{6}$$

The parameter  $\rho_{k+\ell}$  is the eigenvalue of certain diagonal blocks of the matrix  $X^T X/n$  of size  $k + \ell$  that includes the block  $X_{S^*}^T X_{S^*}/n$ . The parameter  $\beta_{\min}$  is the minimum absolute value of the non-zero entries in  $\beta^*$ . Both  $\rho_{k+\ell}$  (or its different variations) and  $\beta_{\min}$  are known to be crucial in determining the performance of sparse regression algorithms.

**Proposition 2** Consider the linear model in (1) and suppose (A1)–(A5) holds. Let  $\widehat{S}$  be the ESD estimate with s = k and let  $\rho_{2k} > 0$ . If  $n > \frac{4 + \log(k^2(p-k))}{c^2 \beta_{\min}^2 \rho_{2k}}$ , where  $0 < c^2 \leq 1/(18\sigma^2)$ , then  $\mathbb{P}(\widehat{S} = S^*) \to 1$  as  $p \to \infty$ .

Proposition 2 specifies the scaling on the number of observations n to ensure that ESD estimates the true support in the high-dimensional setting. The proof of Proposition 2 is outlined in Appendix A. The steps in the proof mirror those of the ESD analysis in Wainwright (2009b). The main difference in the proof comes from the assumption that X is fixed, as opposed to being sampled from a Gaussian distribution. The dependence on  $\rho_{2k}$  in Proposition 2 is particularly interesting, since, to the best of our knowledge, the performance of state-of-the-art computationally tractable methods for sparse regression depend either on certain correlations among the columns of X or on the restricted eigenvalues  $\rho_{k+s}$  for some s > k. Since  $\rho_{2k} > \rho_{k+s}$  for s > k, ESD leads to accurate support recovery for a much broader class of measurement matrices X. However, ESD is computationally intractable, and so it is desirable to devise algorithms that are computationally tractable and offer similar performance guarantees.

#### 4.2 Some Important Parameters

In this section, we collect some important parameters that determine the performance of SWAP. We have already defined the minimum absolute value of the non-zero entries,  $\beta_{\min}$ , in (6) and the restricted eigenvalue (RE)  $\rho_{k+\ell}$  in (5). Another form of the restricted eigenvalue used in our analysis is defined as follows:

$$\rho_{k,\ell} := \inf\left\{\frac{\|X\theta\|_2^2}{n\|\theta\|_2^2} : \|\theta\|_0 \le k, |S^* \cap \operatorname{supp}(\theta)| \ge \ell\right\}.$$
(7)

The parameter  $\rho_{k,\ell}$  defined above is the minimum eigenvalue of certain blocks of the matrix  $X^T X/n$  of size k that includes the blocks  $X_A^T X_A/n$ , where A is a subset of  $S^*$  of size at least  $\ell$ . It is clear that smaller values of  $\rho_{k+\ell}$  or  $\rho_{k,\ell}$  correspond to correlated columns in the matrix X.

Next, we define two parameters that characterize the correlations between the columns of the matrix  $X_{S^*}$  and the columns of the matrix  $X_{(S^*)^c}$ , where recall that  $S^*$  is the true support of the unknown sparse vector  $\beta^*$ . For a set  $\Omega_{k,d}$  that contains all supports of size k with atleast k - d active variables from  $S^*$ , define  $\gamma_d$  as

$$\gamma_d := \max_{S \in \Omega_{k,d} \setminus S^*} \min_{i \in (S^*)^c \cap S} \frac{\left\| \sum_{i,\bar{S}}^{S \setminus i} \left( \sum_{\bar{S},\bar{S}}^{S \setminus i} \right)^{-1} \right\|_1^2}{\sum_{i,i}^{S \setminus i}}, \quad \bar{S} = S^* \setminus S,$$
(8)

where  $\Sigma^B = X^T \Pi^{\perp}[B]X/n$ . The matrix  $\Sigma^B$  is the pairwise correlations between vectors that are projected onto the kernel of the matrix  $X_B$ . When  $B = \emptyset$ , we write  $\Sigma = \Sigma^B$ . Popular sparse regression algorithms, such as the Lasso and the OMP, can perform accurate support recovery when  $\zeta = \max_{i \in (S^*)^c} \|\Sigma_{i,S^*} \Sigma_{S^*,S^*}^{-1}\|_1^2 < 1$ . We will show in Section 4.3 that SWAP can perform accurate support recovery when  $\gamma_d < 1$ . Although the form of  $\gamma_d$  is similar to  $\zeta$ , there are several key differences, which we highlight as follows:

- Since  $\Omega_{k,d}$  contains all supports such that  $|S^* \setminus S| = d$ , it is clear that  $\gamma_d$  is the  $\ell_1$ -norm of a  $d \times 1$  vector, where  $d \leq k$ . In contrast,  $\zeta$  is the  $\ell_1$ -norm of a  $k \times 1$  vector. If indeed  $\zeta < 1$ , i.e., accurate support recovery is possible using the Lasso, then SWAP can be initialized by the output of the Lasso. In this case,  $\gamma_d = 0$  and SWAP also outputs the true support as long as  $S^*$  minimizes the loss function. We make this statement precise in Theorem 3. Thus, it is only when  $\zeta \geq 1$  that the parameter  $\gamma_d$  plays a role in the performance of SWAP.
- The parameter  $\zeta$  directly computes correlations between the columns of X. In contrast,  $\gamma_d$  computes correlations between the columns of X when projected onto the null space of a matrix  $X_B$ , where |B| = d 1.
- Note that  $\gamma_d$  is computed by taking a maximum over supports in the set  $\Omega_d \backslash S^*$  and a minimum over inactive variables in each support. The reason that the minimum appears in  $\gamma_d$  is because we choose to swap variables that result in the minimum loss. In contrast,  $\zeta$  is computed by taking a maximum over all inactive variables. This minimum is what allows SWAP to tolerate higher correlations among columns of Xwhen compared to other sparse regression algorithms.

In addition to characterizing the performance of SWAP using the parameter  $\gamma_d$ , we also make use of the following parameter:

$$\nu_{d} := \max_{S \in \Omega_{k,d} \setminus S^{*}} \min_{i} \max_{j,j'} \frac{\left\| \Sigma_{i,\bar{S}_{j}}^{S \setminus \{i,j\}} \left( \Sigma_{\bar{S}_{j},\bar{S}_{j}}^{S \setminus \{i,j\}} \right)^{-1} \right\|_{1}^{2} + \left\| \Sigma_{j',\bar{S}_{j}}^{S \setminus \{i,j\}} \left( \Sigma_{\bar{S},\bar{S}_{j}}^{S \setminus \{i,j\}} \right)^{-1} \right\|_{1}^{2}}{\min\left\{ \Sigma_{i,i}^{S \setminus \{i,j\}}, \Sigma_{j',j'}^{S \setminus \{i,j\}} \right\}}, \quad (9)$$

where  $i \in (S^*)^c \cap S$ ,  $j \in S$ ,  $j' \in S^c \cap (S^*)^c$ , and  $\overline{S} = \{S \setminus i\} \cup \{j\}$ . We will see in Theorem 6 that in the noiseless case, i.e.,  $\sigma = 0$ ,  $\nu_d < 1$  ensures that SWAP only swaps an active variable with another active variable or swaps an inactive variable with another inactive variables. This enables us to show that the sample complexity of SWAP can be at par with that of the exhaustive search decoder.

#### 4.3 Statement of the Main Results

In this section, we state the main theoretical results that characterize the performance of SWAP. A summary of the results in this section is given as follows:

- Theorem 3 (Section 4.3.1): Identifies sufficient conditions for accurate support recovery when SWAP is initialized by a support that is either equal to the true support or differs from the true support by one variable. This theorem motivates the use of SWAP as a method to boost the performance of any sparse regression algorithm.
- Theorem 4 (Section 4.3.2): Identifies sufficient conditions for accurate support recovery when SWAP is used with a sparse regression algorithm that outputs a support that differs from the true support by more than one variable.
- Theorem 5 (Section 4.3.3): Weakens the sufficient conditions in Theorem 4 by assuming certain properties of the initial support.
- Theorem 6 (Section 4.3.4): Shows that SWAP can perform accurate support recovery under the same scaling on the number of observations as the ESD algorithm in Section 4.1.

Throughout this Section, we assume that SWAP is initialized by a support  $S^{(1)}$  of size k and  $\hat{S}$  is the output of SWAP.

# 4.3.1 Initialization with the True Support $S^*$

We claim that SWAP can be used as a wrapper around other sparse regression algorithms to boost their performance. However, for this to be true, it is important to show that SWAP does not spoil the results of other sparse regression algorithms.

**Theorem 3** Consider the linear model in (1) and suppose (A1)–(A5) holds. Let the input  $S^{(1)}$  to SWAP be such that  $|S^{(1)}| = k$  and  $|S^* \setminus S^{(1)}| \le 1$ . If

$$n > \frac{4 + \log(k^2(p-k))}{c^2 \beta_{\min}^2 \rho_{2k}/2},\tag{10}$$

where  $0 < c^2 \leq 1/(18\sigma^2)$ , then  $P(\widehat{S} = S^*) \to 1$  as  $p \to \infty$ .

**Proof** If  $S^*$  minimizes the loss among all supports of size k, then SWAP clearly outputs  $S^*$  when initialized with a support  $S^{(1)}$  such that  $|S^{(1)}| = 1$  and  $|S^* \setminus S^{(1)}| = 1$ . From Theorem 2, the conditions stated in the result guarantee that  $S^*$  minimizes the loss with high probability.

Theorem 3 states that if the input to SWAP falsely detects at most one variable, then SWAP is high-dimensional consistent when given a sufficient number of observations n. In particular, the condition on n in (10) is mainly enforced to guarantee that the true support  $S^*$  minimizes the loss function. This condition is weaker than the sufficient conditions required for computationally tractable sparse regression algorithms. For example, the method FoBa is known to be superior to other methods such as the Lasso and the OMP. Zhang (2011) show that FoBa requires  $n = \Omega(\log(p)/(\rho_{k+\ell}^3 \beta_{\min}^2))$  observations for high-dimensional consistent support recovery, where the choice of  $\ell$ , which is greater than k, depends on the correlations among the matrix X. In contrast, the condition in (10), which reduces to  $n = \Omega(\log(p - k)/(\rho_{2k}\beta_{\min}^2))$ , is weaker since  $1/\rho_{k+\ell}^3 < 1/\rho_{2k}$  for  $\ell > k$ and p - k < p. This shows that if a sparse regression algorithm can accurately estimate the true support, then SWAP does not introduce any false positives and also outputs the true support. Furthermore, if a sparse regression algorithm falsely detects one variable, then SWAP can potentially recover the correct support. Thus, we conclude that using SWAP can only improve the chances of recovering the true support.

### 4.3.2 INITIALIZATION WITH AN ARBITRARY SUPPORT

We now consider the more interesting case when SWAP is initialized by a support  $S^{(1)}$  that falsely detects more than one variable. In this case, SWAP will clearly need more than one iteration to recover the true support. Furthermore, to ensure that the true support can be recovered, we need to impose some additional assumptions on the measurement matrix X. The particular condition we enforce depends on the parameter  $\gamma_k$  defined in (8). As mentioned in Section 4.2,  $\gamma_k$  captures the correlations between the columns of  $X_{S^*}$  and the columns of  $X_{(S^*)^c}$ . To simplify the statement in the next Theorem, define the function  $g(\delta, \rho, c)$  as

$$g(\delta, \rho, c) = (\delta - 1) + 2c(\sqrt{\delta} + 1/\sqrt{\rho}) + 2c^2$$

**Theorem 4** Let the input to SWAP be such that  $|S^{(1)}| = k$  and  $|S^* \setminus S^{(1)}| > 1$ . If for a constant c such that  $0 < c^2 < 1/(18\sigma^2)$ ,  $g(\gamma_k, \rho_{k,1}, c\sigma) < 0$ ,  $\log {p \choose k} > 4 + \log(k^2(p-k))$ , and  $n > \frac{2\log {k \choose k}}{c^2 \beta_{\min}^2 \rho_{2k}^2}$ , then  $P(\widehat{S} = S^*) \to 1$  as  $p \to \infty$ .

Theorem 4 says that if SWAP is initialized by any support of size k, then SWAP outputs the true support in the high-dimensional setting as long as  $\gamma_k$  and n satisfy the conditions stated in the theorem. It is easy to see that in the noiseless case, i.e., when  $\sigma = 0$ , the condition required for accurate support recovery reduces to  $\gamma_k < 1$ . As discussed in Section 4.2, there is reason to believe that this condition may be much weaker than the conditions imposed by other sparse regression algorithms.

The proof of Theorem 4, outlined in Appendix B, relies on imposing conditions on each support  $S \in \Omega_k \backslash S^*$  such that there exists a swap so that the loss can be decreased.

Clearly, if such a property holds for each support, except  $S^*$ , then SWAP will output the true support since (i) there are only a finite number of possible supports, and (ii) each iteration of SWAP results in a different support. The dependence on  $\binom{p}{k}$  in the expression for the number of observations n arises from applying the union bound over all supports of size k.

#### 4.3.3 Initialization with the Output of a Sparse Regression Algorithm

The condition in Theorem 4 is independent of the initialization  $S^{(1)}$ , which is why the sample complexity, i.e., the number of observations *n* required for consistent support recovery, scales as  $\log {\binom{p}{k}}$ . To reduce the sample complexity, we can impose additional conditions on the support  $S^{(1)}$  that is used to initialize SWAP. One such condition is to assume that  $S^{(1)}$ has certain optimality conditions over a subset of the variables from the true support. In particular, define the event  $\mathcal{E}_{k,d}$  as

$$\mathcal{E}_{k,d} = \left\{ \mathcal{L}(S^{(1)}; y, X) < \min_{S \in \bar{\Omega}_{k,d} \setminus S^{(1)}, |S| = k} \mathcal{L}(S; y, X) \right\}, \quad |S^* \setminus S^{(1)}| = d, \tag{11}$$

where  $\bar{\Omega}_{k,d}^c = \{S : |S| = k, |S^* \setminus S| \ge d\}$  contains all supports of size k that contain at most k - d active variables from  $S^*$ . The event  $\mathcal{E}_{k,d}$  is the set of outcomes for which the loss associated with  $S^{(1)}$  is less than the loss associated with all supports that contain a smaller or equal number of active variables than  $S^{(1)}$ . If we assume that  $\mathbb{P}(\mathcal{E}_{S^{(1)}}) = 1$ , then all iterations of SWAP will lie in the set  $\Omega_{k,d+1}$ . Furthermore, by a simple counting argument,  $|\Omega_{k,d+1}| \le {p \choose d}^3$ . This leads to the following theorem.

**Theorem 5** Let the input to SWAP be such that  $|S^{(1)}| = k$ ,  $|S^* \setminus S^{(1)}| = d > 1$ , and  $\mathbb{P}(\mathcal{E}_{S^{(1)}}) \to 1$ . If for a constant c such that  $0 < c^2 < 1/(18\sigma^2)$ ,  $g(\gamma_{d-1}, \rho_{k,1}, c\sigma) < 0$ ,  $3\log{\binom{p}{d}} > 4 + \log(k^2(p-k))$ , and  $n > \frac{6\log{\binom{p}{d}}}{c^2\beta_{\min}^2\rho_{2k}^2}$ , then  $\mathbb{P}(\widehat{S} = S^*) \to 1$  as  $p \to \infty$ .

The proof of Theorem 5 follows easily from the proof of Theorem 4. The main consequence of Theorem 5 is that if a sparse regression algorithm can achieve consistent partial support recovery, then the conditions needed for support recovery using SWAP are weakened. Moreover, as the number of active variables in  $S^{(1)}$  increases, the sufficient conditions required for accurate support recovery using SWAP become weaker since  $\gamma_{d-1} \leq \gamma_k$  for d > 1.

### 4.3.4 Achieving the optimal sample complexity

One drawback of the theoretical analysis presented so far is that the conditions require that the number of observations n scale as  $\log {p \choose d}$ , where  $d \leq k$ . The reason for the dependence on d is that, once we assume that  $\mathbb{P}(\mathcal{E}_{S,d}) = 1$ , there are  $O({p \choose d})$  possible number of supports that SWAP can encounter. To ensure that SWAP does not make an error, we use the union bound over all these sets to bound the probability of making an error. In practice, however, once the support set S is fixed, the total number of possible supports that SWAP can visit can be much smaller than  $O({p \choose d})$ . The exact number of possible supports will depend on the correlations between the columns of X. In the next theorem, we show that under additional assumptions on X, SWAP can achieve similar sample complexity as the exhaustive searcher decoder.

**Theorem 6** Let S be the input to SWAP such that |S| = k and  $|S^* \setminus S| \leq d$ . If for a constant c such that  $0 < c^2 < 1/(18\sigma^2)$ ,  $g(\nu_d, \rho_{k-1,0}/2, c\sigma) < 0$ , and  $n > \frac{2k + \log(k(p-k))}{c^2 \beta_{\min}^2 \rho_{2k}^2/4}$ , then  $P(\widehat{S} = S^*) \to 1$  as  $(n, p, k) \to \infty$ .

The proof of Theorem 6 is similar to the proof of Theorem 4 and is outlined in Appendix C. The condition  $g(\nu_d, \rho_{k-1,0}/2, c\sigma) < 0$  ensures that, when SWAP is initialized with an appropriate support S of size k, then the SWAP iterations only swap an active variable with an active variable or swap an inactive variable with an active variable. This allows us to upper bound the total number of possible supports that SWAP can visit from  $O\left(\binom{p}{d}\right)$  to  $2^k$ . We note that in numerical simulations, we observed that even when the SWAP iterations swapped an inactive variable with an inactive variable, SWAP performed accurate support recovery. Thus, not allowing an inactive variable to be swapped with an inactive variable is rather restrictive. We believe that that a more involved analysis, that allows a constant number of swaps of an inactive with an inactive, can further weaken the condition in Theorem 6 with the number of observations satisfying  $n > \frac{c'k + \log(k(p-k))}{c^2\beta_{\min}^2 \rho_{2k}^2/4}$  for a constant c' that controls the maximum number of inactive with inactive swaps.

#### 4.4 Example

In this section, we present a simple example that highlights the advantages of using SWAP to handle correlated measurement matrices. The particular example we use is motivated from Javanmard and Montanari (2013). Recall the linear model (1) and suppose that  $\Sigma = X^T X/n$  is given as follows:

$$\Sigma_{i,j} = \begin{cases} 1 & i = j \\ a & i = p, \ j \in S^* \text{ or } j = p, \ i \in S^* \\ 0 & \text{otherwise} \end{cases}$$
(12)

where  $\Sigma_{i,j}$  refers to the (i,j) entry of the matrix  $\Sigma$ ,  $S^* = \{1, 2, \ldots, k\}$  is the unknown support that we seek to estimate given y and X, and a is chosen such that  $\Sigma$  is positive definite. From (12), we see that the  $p^{\text{th}}$  column of X is correlated with the columns indexed by the true support. This correlation causes standard sparse linear regression algorithms to estimate the incorrect support. For example, a simple calculation shows that the Lasso can only estimate  $S^*$  accurately when  $a \in [0, 1/k)$ . The calculations in Javanmard and Montanari (2013) show that multi-stage methods can estimate  $S^*$  accurately when  $a \in [0, 1/k) \cup (1/k, 1/\sqrt{k}]$ .

To find the range of values of a for which SWAP can accurately estimate  $S^*$ , we need to compute the parameter  $\gamma_k$  defined in (8). In particular, as shown in Theorem 4, when  $\sigma =$ , SWAP can perform accurate support recovery as long  $\gamma_k < 1$ . A simple calculation shows that  $\gamma_k = 0$ . This means that SWAP can estimate the true support as long  $a \ge 0$  and a is chosen such that  $\Sigma$  is positive definite.

The above example also demonstrates how SWAP can be used with other sparse regression algorithms. In particular, if  $a \in [0, 1/k)$ , then Lasso outputs the true support. In this case, SWAP will also return the true support. However, when a > 1/k, then Lasso is no longer accurate. In this case, SWAP can be used with the output of the Lasso algorithm to estimate the true support. As we shall see in the numerical simulations, one of the main advantages of using SWAP with other sparse regression algorithms is that the number of iterations needed for SWAP to converge can be significantly reduced.

# 4.5 Discussion

In this section, we make some general remarks regarding the theoretical results and discuss some possible extensions of our results.

**Remark 7 (Unknown Sparsity Level)** In all the results, we assumed that k is known. However, in practice, k is typically unknown and must be selected using an appropriate model selection algorithm. The theoretical analysis for the case when k is not known is not within the scope of this paper. However, we note that recent work has shown that, under appropriate conditions, k can be estimated exactly with high probability by computing the solution path of any high-dimensional consistent sparse regression algorithm (Vats and Baraniuk, 2014).

**Remark 8 (Number of SWAP Iterations)** Our theoretical results specified sufficient conditions on the scaling of the number of observations and sufficient conditions on the measurement matrix for accurate support recovery. An open question is to study the number of iterations required by SWAP to converge.

**Remark 9 (Random Measurement Matrices)** In all the results, we assumed that the measurement matrix is deterministic. An interesting extension will be to study the case when the rows of X are sampled from a random vector. Such an analysis will have applications in compressed sensing (Donoho, 2006) and Gaussian graphical model selection (Meinshausen and Bühlmann, 2006).

**Remark 10 (High Correlations)** Our results do not explicitly take into account the correlations among the columns of X, but simply improve upon the conditions required by other sparse regression algorithms. We note that in settings where exact support recovery is not feasible, we cannot expect SWAP to output the true support. This may happen, for example, when the conditions in Theorem 2 are not satisfied. In such cases, it may be desirable to select a superset of the true support instead of the true support. Our future work will study how SWAP can be used for this problem by using SWAP in conjunction with algorithms, such as those proposed in Bühlmann et al. (2013), to select an appropriate superset of the true support.

# 5. Numerical Simulations

In this section, we illustrate the performance of SWAP when initialized by several popular sparse regression algorithms. Section 5.1 presents synthetic data results and Section 5.2 presents pseudo real data results.

# 5.1 Synthetic Data

To illustrate the advantages of SWAP, we use the following two examples:

- (E1) We sample the rows of X from a Gaussian distribution with mean zero and covariance  $\Sigma$ . The covariance  $\Sigma$  is block-diagonal with blocks of size p/k. The entries in each block  $\overline{\Sigma}$  are specified as follows:  $\overline{\Sigma}_{ii} = 1$  for  $i \in \{1, \ldots, p/k\}$  and  $\overline{\Sigma}_{ij} = a$  for  $i \neq j$ . This construction of the measurement matrix is motivated from Bühlmann et al. (2013). The true support is chosen such that each variable in the support is assigned to a different block. The non-zero entries in  $\beta^*$  are chosen to have magnitude one with sign randomly chosen to be either positive or negative (with equal probability). We let  $\sigma = 1, p = 1000, n \in \{100, 150, 200, 250, \ldots, 500\}, k = 20, and a \in [0.6, 0.99].$
- (E2) We sample X from the same distribution as described in (E1). The only difference is that the true support is chosen such that five different blocks contain active variables and each chosen block contains *four* active variables. The rest of the parameters are also the same.

In both (E1) and (E2), as a increases, the strength of correlations between the columns increase. Furthermore, from the construction, it is clear that the restricted eigenvalue parameter for (E1) is, in general, greater than the restricted eigenvalue parameter of (E2). Thus, (E1) requires a smaller number of observations than (E2) for accurate sparse regression.

# 5.1.1 Sparse Regression Algorithms

We use the following sparse regression algorithms to initialize SWAP:

- Lasso (Tibshirani, 1996)
- Thresholded Lasso (TLasso) (van de Geer et al., 2011)
- Forward-Backward (FoBa) (Zhang, 2011)
- CoSaMP (Needell and Tropp, 2009)
- Marginal Regression (MaR)
- Random

TLasso is a two-stage algorithm where the first stage applies Lasso and the second stage selects the top k largest (in magnitude) variables from the Lasso estimate. In our implementation, we applied Lasso using 5-fold cross-validation. FoBa uses a combination of a forward and a backwards algorithm. CoSaMP is an iterative greedy algorithm. MaR selects the support by choosing the largest k variables in  $|X^T y|$ . Random selects a random subset of size k. We use the notation S-TLasso to refer to the algorithm that uses TLasso as an initialization for SWAP. A similar notation follows for other algorithms. Finally, when running the sparse regression algorithms, we assume that k is known. In practice, model selection algorithms can be used to select an appropriate k. Since our main goal is to illustrate the performance of SWAP, and thereby validate our theoretical results in Section 4, we only show results for the case when k is assumed to be known. Finally, all our results are reported over 100 trials.

#### 5.1.2 Dependence on the Degree of Correlation

Figures 3 and 6 plot the mean TPR for (E1) and (E2), respectively, as the parameter *a* increases from 0.5 to 0.99. The dashed lines correspond to a standard sparse regression algorithm, while the solid lines correspond to a SWAP based algorithm. In most cases, we see that, for the same color, the solid lines lie above the dashed lines. This shows, as predicted by our theory, that SWAP is able to improve the performance of other regression algorithms. Furthermore, we observe that TLasso has the best performance among all algorithms, and S-TLasso improves the performance of TLasso. However, the computational complexity of TLasso is higher than that of other algorithms since it requires two stages of model selection.

As expected, the performance of the algorithms degrades as the correlations increase. Moreover, when the correlations are extremely high, then the difference between TLasso and S-TLasso is insignificant. This suggests that for such cases, it might be more suitable to use sparse regression algorithms, such as those in Zou and Hastie (2005); She (2010); Grave et al. (2011); Huang et al. (2011); Bühlmann et al. (2013), which are designed to estimate a superset of the true support.

Figures 5 and 7 show boxplots of the difference between the TPR of a SWAP based algorithm minus the TPR of a standard algorithm. A positive difference means that SWAP is able to improve the performance of a sparse regression algorithm. For Lasso, FoBa, and CoSaMP, we see that the difference is generally positive, even for large values of a. For TLasso, we see that the difference is generally positive for a = 0.90 and a = 0.93. For greater values of a, there does not seem to be any advantages of using SWAP. This is likely due to the correlations being extremely high so that the true support no longer minimizes the loss function.

#### 5.1.3 Number of Iterations and Dependence on the Number of Observations

Figure 8 plots the mean number of iterations required by the SWAP based algorithms as the parameter a varies from 0.55 to 0.99. As expected, the number of iterations generally increases as the correlations among the columns increase. We also observe that FoBa and TLasso require the smallest number of iterations to converge. This is primarily because both these algorithms are able to estimate a large fraction of the true support.

Figure 9 plots the mean TPR for (E1) and (E2) when a = 0.9 and the number of observations vary from 100 to 500. We clearly see that SWAP based algorithms outperform the standard algorithms. For simplicity, we only plot results for TLasso and FoBa.

# 5.2 Pseudo Real Data

In this section, we present results for the case when the measurement matrix X corresponds to gene expression data. Since we do not have any ground truth, we simulate  $\beta^*$  and y. For this reason, we refer to this simulation as pseudo real data. The two simulation settings are as follows:

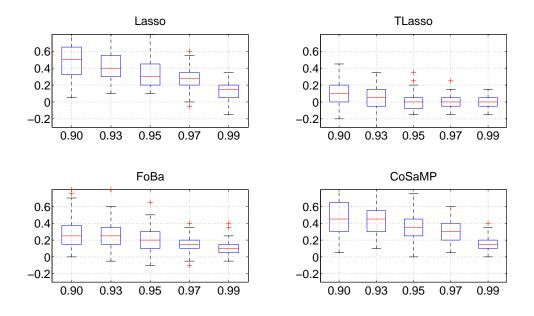


Figure 5: Results for measurement matrix (E1). Box plots of the TPR of SWAP based algorithms minus the TPR of a standard regression algorithm for five different values of the degree of correlation a. For example, top left is the TPR of SWAP based Lasso minus the TPR of Lasso.

- Leukemia: This dataset contains 5147 gene expression values from 72 patients (Golub et al., 1999). For computational reasons, we select only p = 2000 genes to obtain a 72 × 2000 measurement matrix X. We let k = 10,  $\beta_{\min} = 4$ , and  $\sigma = 1$ . As seen in Section 5.1, the choice of the support plays an important role in determining the performance of a sparse regression algorithm. To select the support, we cluster the columns using kmeans to identify 20 clusters. Next, we obtain the support by random selecting five clusters and then selecting exactly two variabes from each cluster,
- Prostate Cancer: This dataset contains 12533 gene expression values from 102 patients (Singh et al., 2002). The selection of X,  $\sigma$ , and  $\beta_{\min}$  is the same as in the Leukemia data. The only difference is that k = 15 and the selected support contains three variables from one cluster (as opposed to the two chosen in the Leukemia data).

Figure 10 plots the mean TPR over 100 realizations versus the sparsity level of the estimated support for several sparse regression algorithms. In the figures, we also compare to the elastic net (ENET) algorithm (Zou and Hastie, 2005), which is known to be suitable for regression with correlated variables. Note that ENET requires two regularization parameters. In our simulations, we run ENET for a two-dimensional grid of regularization parameters and select a support for each sparsity level that results in the smallest loss. We only compare ENET to TLasso and FoBa, since we know from Section 5.1 that these algorithms are superior to other regression algorithms in this situation. From the figures, it is clear that, after a certain sparsity level, the SWAP-based algorithms perform better than

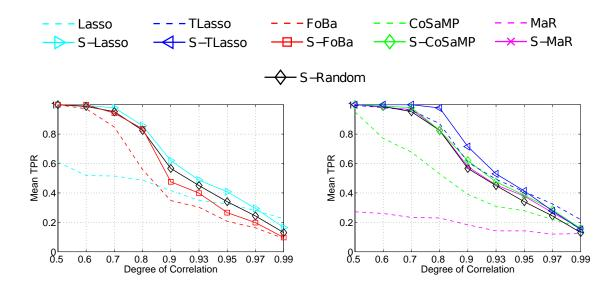


Figure 6: Results for measurement matrix (E2). Mean true positive rate (TPR) versus the degree of correlation (the parameter *a*) for several different sparse regression algorithms. The dashed lines correspond to standard sparse regression algorithms, while the solid lines with markers correspond to SWAP based regression algorithms.

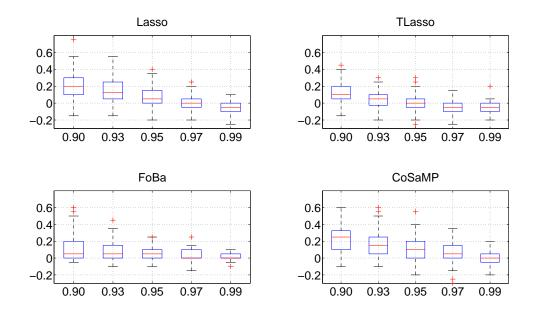


Figure 7: Results for measurement matrix (E2). Box plots of the TPR of SWAP based algorithms minus the TPR of a standard regression algorithm for five different values of the degree of correlation *a*. For example, top left is the TPR of SWAP based Lasso minus the TPR of Lasso.

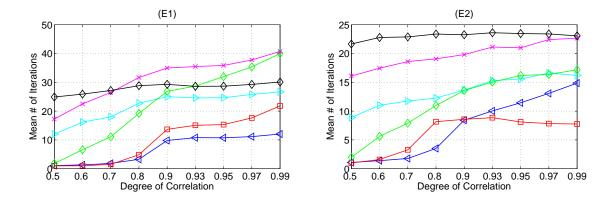


Figure 8: Mean number of iterations required by SWAP when used with different sparse regression algorithms for the synthetic examples (E1) and (E2). Recall that p = 1000, n = 200, and k = 20. See Figure 6 for legend.

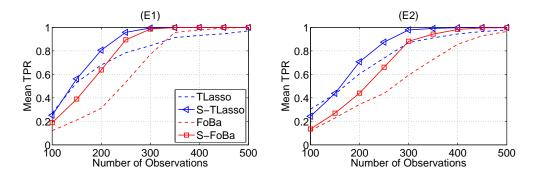


Figure 9: Mean TPR versus the number of observations n for (E1) and (E2).

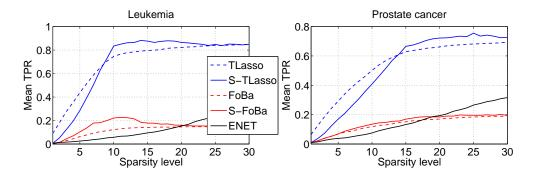


Figure 10: Mean TPR as the sparsity level of the estimated support increases for the Leukemia gene expression data (left) and the prostate cancer gene expression data (right). For the leukemia data, the true sparsity level is k = 10. For the prostate cancer data, the true sparsity level is k = 15.

non-SWAP-based algorithms. Furthermore, we clearly see that SWAP performs significantly better than ENET.

#### 6. Conclusions

Sparse regression is an important tool for analyzing a wide array of high-dimensional datasets. However, standard computationally tractable algorithms can output erroneous results in the presence of correlated measurements. In this paper, we developed and analyzed a simple sparse regression algorithm, called SWAP, that can be used with any regression algorithm to boost its performance. The main idea behind SWAP is to iteratively swap variables, starting with an initial estimate of the support, until a loss function cannot be reduced any further. We have theoretically justified the use of SWAP with other regression algorithms and quantified the conditions on the measurements that guarantee accurate support recovery. Using numerical simulations on synthetic and real gene expression data, we have shown how SWAP boosted the performance of several state-of-the-art sparse regression algorithms. Our work in this paper motivates several interesting extensions of SWAP, not discussed in Section 4.5, are to extend SWAP for logistic regression and to extend SWAP for estimating structured sparse vectors.

# Acknowledgements

Thanks to Aswin Sankaranarayanan, Christoph Studer, and Eric Chi for valuable feedback and discussions. This work was supported by an Institute for Mathematics and Applications (IMA) Postdoctoral Fellowship and by the Grants NSF IIS-1124535, CCF-0926127, CCF-1117939; ONR N00014-11-1-0714, N00014-10-1-0989; and ARO MURI W911NF-09-1-0383.

# Appendix A. Proof of Proposition 2

Recall that  $\mathcal{L}(S; y, X) = \|\Pi^{\perp}[S]y\|_2^2$ . Analyzing the exhaustive search decoder (ESD) for s = k is equivalent to finding conditions under which the following holds:

$$||\Pi^{\perp}[S^*]y||_2^2 < \min_{S \in \Omega_k \setminus S^*} ||\Pi^{\perp}[S]y||_2^2.$$
(13)

Using the properties of the orthogonal projection, it is easy to see that  $||\Pi^{\perp}[S^*]y||_2^2 = ||\Pi^{\perp}[S^*]w||_2^2$ . Furthermore, we have

$$||\Pi^{\perp}[S]y||_{2}^{2} = \xi^{T}\Pi^{\perp}[S]\xi + w^{T}\Pi^{\perp}[S]w + 2\xi^{T}\Pi^{\perp}[S]w,$$

where  $\xi = X\beta^*$ . Substituting the above into (13), we have that (13) is equivalent to showing that the following holds:

$$\min_{S \in \Omega_k \setminus S^*} \left[ \underbrace{\xi^T \Pi^{\perp}[S]\xi + w^T (\Pi^{\perp}[S] - \Pi^{\perp}[S^*])w + 2\xi^T \Pi^{\perp}[S]w}_{\mathcal{W}(S)} \right] > 0.$$

To find conditions under which the above holds, we first lower bound  $\mathcal{W}(S)$ . Using properties of projection matrices, and using arguments in Wainwright (2009b),  $\Pi^{\perp}[S] - \Pi^{\perp}[S^*]$  is a difference of two rank  $\ell = |S^* \setminus S| = |S \setminus S^*|$  projection matrices. Using properties of sub-Gaussian random vectors in Lemma 13 and Lemma 14, we have

$$P\left(|w^{T}(\Pi^{\perp}[S] - \Pi^{\perp}[S^{*}])w| > 4f_{n}\ell\sigma^{2}\right) \leq 2e^{-\ell f_{n}/2}, \quad f_{n} \geq 1,$$
$$P\left(|\xi^{T}\Pi^{\perp}[S]w| \geq \delta_{n}\right) \leq 2e^{-\delta_{n}^{2}/(2||\xi^{T}\Pi^{\perp}[S]||_{2}^{2}\sigma^{2})}.$$

Using the above tail inequalities, we can write down a lower bound for  $\mathcal{W}(s)$  such that

$$\mathcal{W}(s) \ge ||\Pi^{\perp}[S]\xi||_2^2 \left[ 1 - \frac{4\sigma^2 \ell f_n}{||\Pi^{\perp}[S]\xi||_2^2} - \frac{2\sigma \delta_n}{||\Pi^{\perp}[S]\xi||_2} \right],$$

holds with probability at least  $1-2e^{-\ell f_n/2}-2e^{-\delta_n^2/2}$ . Using properties of the eigenvalues, we know that  $||\Pi^{\perp}[S]\xi||_2^2 \ge \ell n\rho_{2k}\beta_{\min}^2$ , where  $\rho_{2k}$  is defined in (5). Thus, we have the following lower bound:

$$\mathcal{W}(s) \ge ||\Pi^{\perp}[S]\xi||_2^2 \left[1 - \frac{4\sigma^2 f_n}{n\rho_{2k}\beta_{\min}^2} - \frac{2\sigma\delta_n}{\sqrt{n\ell\rho_{2k}\beta_{\min}}}\right]$$

which holds with probability at least  $1 - 2e^{-\ell f_n/2} - 2e^{-\delta_n^2/2}$ . Choosing  $f_n = \delta_n^2/\ell$ ,

$$\mathcal{W}(s) \ge ||\Pi^{\perp}[S]\xi||_2^2 \left[ 1 - \frac{2\sigma^2 \delta_n^2}{n\ell\rho_{2k}\beta_{\min}^2} - \frac{2\sigma\delta_n}{\sqrt{n\ell\rho_{2k}}\beta_{\min}} \right],$$

with probability at least  $1 - 4e^{-\delta_n^2/2}$ . Choosing  $\delta_n^2 = c^2 n \ell \rho_{2k} \beta_{\min}^2$ ,

$$\mathcal{W}(s) \ge ||\Pi^{\perp}[S]\xi||_2^2 \left(1 - 2c^2\sigma^2 - 2c\sigma\right) \,.$$

with probability at least  $1-4e^{-c^2n\ell\rho_{2k}\beta_{\min}^2/2}$ . Now, if c is chosen such that  $(1-2(c\sigma)^2-2c\sigma) > 0$ , then

$$P(\mathcal{W}(S) < 0) \le 4e^{-c^2 n \ell \rho_{2k} \beta_{\min}^2/2}$$
. (14)

Recall that we want to find conditions under which  $\min_{S \in \Omega_k \setminus S^*} \mathcal{W}(S) > 0$ . Using standard arguments from probability theory, we have

$$P\left(\min_{S\in\Omega_k\setminus S^*}\mathcal{W}(S)>0\right) = P\left(\bigcap_{S\in\Omega_k\setminus S^*}\{\mathcal{W}(S)>0\}\right), = 1 - P\left(\bigcup_{S\in\Omega_k\setminus S^*}\{\mathcal{W}(S)\le0\}\right) \\
 \geq 1 - \sum_{S\in\Omega_k\setminus S^*}P(\mathcal{W}(S)\le0).$$

Let  $N(\ell)$  be the number of supports of size k that differ from  $S^*$  by  $\ell$  variables. From Wainwright (2009b), we have  $N(\ell) = \binom{k}{\ell} \binom{p-k}{\ell}$ . The summation above can now be upper-bounded as follows:

$$\begin{split} \sum_{S \in \Omega_k \setminus S^*} \mathbf{P}(\mathcal{W}(S) \le 0) &\leq \sum_{\ell=1}^k 4N(\ell) \exp(-c^2 n\ell \rho_{2k} \beta_{\min}^2/2) \\ &\leq \sum_{\ell=1}^k 4\binom{k}{\ell} \binom{p-k}{\ell} \exp(-c^2 n\ell \rho_{2k} \beta_{\min}^2/2) \,, \\ &\leq 4k \max_{\ell=1,\dots,k} \binom{k}{\ell} \binom{p-k}{\ell} \exp(-c^2 n\ell \rho_{2k} \beta_{\min}^2/2) \,, \\ &\stackrel{(a)}{\leq} 4k \max_{\ell=1,\dots,k} \left(\frac{k(p-k)e^2}{\ell^2}\right)^\ell \exp(-c^2 n\ell \rho_{2k} \beta_{\min}^2/2) \,, \\ &\leq 4k \max_{\ell=1,\dots,k} \exp\left(\ell \log(k(p-k)e^2/\ell^2) - c^2 n\ell \rho_{2k} \beta_{\min}^2/2\right) \,, \\ &\leq \max_{\ell=1,\dots,k} \exp\left(\ell (\log(4k^2(p-k)e^2/\ell^2) - c^2 n\rho_{2k} \beta_{\min}^2/2) \,, \right) \end{split}$$

where (a) uses the upper bound  $\binom{p}{k} = (pe/k)^k$ . We want the above expression to diverge to 0 as  $(n, p, k) \to \infty$ . For this to happen, it is sufficient to require that

$$n > \frac{4 + \log(k^2(p-k))}{c^2 \beta_{\min}^2 \rho_{2k}/2},$$

where the factor of 4 comes from  $4 > \log(4e^2)$ ; and recall that c is chosen such that  $1 - 2(c\sigma)^2 - 2c\sigma > 0$ . It is easy to see that is sufficient to choose c such that  $0 < c \le 1/(3\sigma) \Longrightarrow 0 < c^2/2 \le 1/(18\sigma^2)$ .

# Appendix B. Proof of Theorem 4

Let  $\Omega_k$  be the set of all supports of size k. Suppose that for a set  $S \in \Omega_k$ , there exists a variable  $i \in S$  that can be swapped with a variable  $i' \in S^c$  such that the resulting support,  $S^{(i,i')} = \{S \setminus i\} \cup \{i'\}$ , leads to a lower loss than the loss associated with the support S. In this case, SWAP will not stop and find a suitable swapping to reduce the loss. If every

set  $S \in \Omega_k$ , except  $S^*$ , has this property, then SWAP will only stop once it reaches  $S^*$ . Thus, a sufficient condition for SWAP to output the correct support is for the following two conditions to hold:

$$\forall S \in \Omega_k, \quad \min_{i \in S \cap (S^*)^c, i' \in S^c \cap S^*} \mathcal{L}(S^{(i,i')}; y, X) < \mathcal{L}(S; y, X), \tag{15}$$

$$\min_{S \in \Omega_k \setminus S^*} \mathcal{L}(S; y, X) > \mathcal{L}(S^*; y, X) \,. \tag{16}$$

Equation (15) ensures that SWAP does not stop for all  $S \in \Omega_k \setminus S^*$ , and (16) ensures that SWAP stops once the true support has been identified. Note that (15) ensures that an inactive variable from S may be swapped with an active variable from  $S^c$ . Define the events

$$\mathcal{E} = \left\{ \mathcal{L}(S; y, X) > \mathcal{L}(S^*; y, X) \right\},$$
$$\mathcal{D}_S = \left\{ \min_{i \in S \cap (S^*)^c, i' \in S^c \cap S^*} \mathcal{L}(S^{(i,i')}; y, X) < \mathcal{L}(S; y, X) \right\},$$

where  $S \in \Omega_k$ . The probability of accurate support recovery can be lower bounded as follows:

$$\mathbb{P}(\widehat{S} = S^*) \ge \mathbb{P}\left(\widehat{S} = S^* | \{ \cap_{S \in \Omega_k \setminus S^*} \mathcal{D}_S \} \cap \mathcal{E} \right) \mathbb{P}\left( \{ \cap_{S \in \Omega_k \setminus S^*} \mathcal{D}_S \} \cap \mathcal{E} \right) ,$$
  
$$= \mathbb{P}\left( \{ \cap_{S \in \Omega_k \setminus S^*} \mathcal{D}_S \} \cap \mathcal{E} \right) ,$$
  
$$= 1 - \mathbb{P}\left( \bigcup_{S \in \Omega_k \setminus S^*} \mathcal{D}_S^c \right) - \mathbb{P}(\mathcal{E}^c) .$$
(17)

Theorem 2 identifies conditions under which  $\mathbb{P}(\mathcal{E}^c) \to 0$ . Thus, we only need to specify conditions under which  $\mathbb{P}\left(\bigcup_{S \in \Omega_k \setminus S^*} \mathcal{D}_S^c\right) \to 0$ . To do so, we first analyze the event  $\mathcal{D}_S^c$  for a fixed S. Using the definition of the least-squares loss, we have

$$\mathcal{D}_{S}^{c} = \left\{ \min_{i \in S \cap (S^{*})^{c}, i' \in S^{c} \cap S^{*}} \|\Pi^{\perp}[S^{(i,i')}]y\|_{2}^{2} - \|\Pi^{\perp}[S]y\|_{2}^{2} > 0 \right\}, \\ = \left\{ \min_{i \in S \cap (S^{*})^{c}, i' \in S^{c} \cap S^{*}} \left[ \xi^{T} \Gamma_{S}(i,i')\xi + w^{T} \Gamma_{S}(i,i')w + 2\xi^{T} \Gamma_{S}(i,i')w \right] > 0 \right\},$$
(18)

where  $\xi = X_{\bar{S}}\beta_{\bar{S}}^*$ ,  $\bar{S} = S^* \backslash S$ ,  $\Gamma_S(i, i') = \Pi[S] - \Pi[A_i, i']$ , and  $A_i = S \backslash \{i\}$ . Recall that  $i \in S^c \cap (S^*)^c$ , which leads to the expression in (18). Note that the first term in the expression of (18) is deterministic, while the second and third terms are random (they depend on the noise w). To show that  $\mathbb{P}(\mathcal{D}_S^c) \to 0$ , we first upper bound  $\mathbb{P}(\mathcal{D}_S^c)$  and then show that the upper bound converges to 0. Using properties of projection matrices, it is easy to see that  $\Gamma_S(i, i')$  is a difference of two rank one projection matrices. Using Lemma 13 and Lemma 14, we have the following tail bounds:

$$\mathbb{P}\left(|w^T \Gamma_S(i,i')w| \ge 4f_n^{(i,i')}\sigma^2\right) \le 2e^{-f_n^{(i,i')}/2}, \ f_n^{(i,i')} \ge 1,$$
(19)

$$\mathbb{P}\left(|\xi^T \Gamma_S(i,i')w| \ge \sigma \|\xi^T \Gamma_S(i,i')\|_2 \delta_n^{(i,i')}\right) \le 2e^{-\left(\delta_n^{(i,i')}\right)^2/2}.$$
(20)

To simplify notation, define the events  $\mathcal{E}_1 = \left\{ |w^T \Gamma_S(i,i')w| < 4f_n^{(i,i')}\sigma^2 \right\}$  and  $\mathcal{E}_2 = \left\{ |\xi^T \Gamma_S(i,i')w| < \sigma \|\xi^T \Gamma_S(i,i')\|_2 \delta_n^{(i,i')} \right\}$ . We emphasize that both  $\mathcal{E}_1$  and  $\mathcal{E}_2$  depend on

S, i, and i'. Using the total probability theorem, we have the following upper bound for  $\mathbb{P}(\mathcal{D}_S^c)$ :

$$\mathbb{P}(\mathcal{D}_{S}^{c}) \leq \min_{i \in S \cap (S^{*})^{c}, i' \in S^{c} \cap S^{*}} \mathbb{P}(\overbrace{\xi^{T} \Gamma_{S}(i, i')\xi + w^{T} \Gamma_{S}(i, i')w + 2\xi^{T} \Gamma_{S}(i, i')w > 0}^{\mathcal{H}_{S}^{(i,i')}}), \quad (21)$$

$$\mathbb{P}(\mathcal{H}_{S}^{(i,i')}) \leq \mathbb{P}(\mathcal{H}_{S}^{(i,i')} | \mathcal{E}_{1} \cap \mathcal{E}_{2}) \mathbb{P}(\mathcal{E}_{1} \cap \mathcal{E}_{2}) + \mathbb{P}(\mathcal{H}_{S}^{(i,i')} | \mathcal{E}_{1}^{c} \cup \mathcal{E}_{2}^{c}) \mathbb{P}(\mathcal{E}_{1}^{c} \cup \mathcal{E}_{2}^{c}),$$
(22)

$$\leq \mathbb{P}(\mathcal{H}_{S}^{(i,i')}|\mathcal{E}_{1} \cap \mathcal{E}_{2}) + \mathbb{P}(\mathcal{E}_{1}^{c}) + \mathbb{P}(\mathcal{E}_{2}^{c}).$$

$$(23)$$

Next, using the definition of  $\mathcal{E}_1$  and  $\mathcal{E}_2$ , we have

$$\mathbb{P}(\mathcal{H}_{S}^{(i,i')}|\mathcal{E}_{1}\cap\mathcal{E}_{2}) \leq \mathbb{1}_{\mathbb{R}^{+}}\left(\xi^{T}\Gamma_{S}\xi + 4f_{n}^{(i,i')}\sigma^{2} + 2\sigma\|\xi^{T}\Gamma_{S}(i,i')\|_{2}\delta_{n}^{(i,i')}\right),$$
(24)

where  $\mathbb{1}_{\mathbb{R}^+}(q) = 1$  if q > 0 and  $\mathbb{1}_{\mathbb{R}^+}(q) = 0$  if  $q \leq 0$ . Choosing  $f_n^{(i,i')} = (\delta_n^{(i,i')})^2 = \delta_n^2$  (i.e., independent of *i* and *i'*), and substituting (24) and (23) into (21), we have the following upper bound for  $\mathbb{P}(\mathcal{D}_S^c)$ :

$$\mathbb{1}_{\mathbb{R}^+}\left(\min_{i,i'}\left(\xi^T\Gamma_S(i,i')\xi + 2\delta_n^2\sigma^2 + 2\sigma\|\xi^T\Gamma_S(i,i')\|_2\delta_n\right)\right) + 4e^{-\delta_n^2/2},\tag{25}$$

where  $i \in S \cap (S^*)^c$ ,  $i' \in S^c \cap S^*$ , and we use the tail bounds in (19) and (20). In Section B.1, we show that

$$\min_{i\in S\cap(S^*)^c, i'\in S^c\cap S^*} \left(\xi^T \Gamma_S(i,i')\xi + 2\sigma \|\xi^T \Gamma_S(i,i')\|_2 \delta_n + 2\delta_n^2 \sigma^2\right) \\
\leq C \left[ (\gamma_k - 1) + \frac{2\sigma\delta_n}{\sqrt{n\rho_{2k}\beta_{\min}}} \left(\sqrt{\gamma_k} + 1/\sqrt{\rho_{k,1}}\right) + \frac{2\delta_n^2 \sigma^2}{n\rho_{2k}^2 \beta_{\min}^2} \right], \quad (26)$$

where C > 0,  $\gamma_k$  is defined in (8), and  $\rho_{k,1}$  is defined in (7). Choosing  $\delta_n = c_1 \sqrt{n} \rho_{2k} \beta_{\min}$ , and using the bound in (26), we further upper bound (25) as

$$\mathbb{1}_{\mathbb{R}^+} \left( (\gamma_k - 1) + 2c_1 \sigma \left( \sqrt{\gamma_k} + 1/\sqrt{\rho_{k,1}} \right) + 2(c_1 \sigma)^2 \right) + 4e^{-c_1^2 n \beta_{\min}^2 \rho_{2k}^2/2}.$$

If  $c_1$  is chosen such that  $(\gamma_k - 1) + 2c_1\sigma \left(\sqrt{\gamma_k} + 1/\sqrt{\rho_{k,1}}\right) + 2(c_1\sigma)^2 \leq 0$ , then we have

$$\mathbb{P}(\mathcal{D}_S^c) \le 4e^{-c_1^2 n\beta_{\min}^2 \rho_{2k}^2/2}$$

Substituting the above into (17) and using the union bound, we have

$$\mathbb{P}(\widehat{S} = S^*) \ge 1 - \binom{p}{k} 4e^{-c_1^2 n \beta_{\min}^2 \rho_{2k}^2/2} - \mathbb{P}(\mathcal{E}^c).$$

Using Theorem 2, we know that if  $n > \frac{4+\log(k^2(p-k))}{c^2\beta_{\min}^2\rho_{2k}/2}$ , where  $0 < c^2/2 \leq 1/(18\sigma^2)$ , then  $\mathbb{P}(\mathcal{E}^c) \to 0$ . From the above expression, it is clear that if  $n > \max\left\{\frac{\log{\binom{p}{k}}}{c_1^2n\beta_{\min}^2\rho_{2k}/2}, \frac{4+\log(k^2(p-k))}{c^2\beta_{\min}^2\rho_{2k}/2}\right\}$ , then  $\mathbb{P}(\widehat{S} = S^*) \to 1$ . Choosing  $c_1 = c$  and realizing that  $\rho_{2k}^2 < \rho_{2k}$ , we obtain the desired result.

# **B.1** Proof of Equation (26)

Using Lemma 15, we have

$$\Gamma_{S}(i,i') = \Pi[S] - \Pi[A_{i},i'] = \underbrace{\frac{(\Pi^{\perp}[A_{i}]X_{i})(\Pi^{\perp}[A_{i}]X_{i})^{T}}{\|\Pi^{\perp}[A_{i}]X_{i}\|_{2}^{2}}_{P_{i}} - \underbrace{\frac{(\Pi^{\perp}[A_{i}]X_{i'})(\Pi^{\perp}[A_{i}]X_{i'})^{T}}{\|\Pi^{\perp}[A_{i}]X_{i'}\|_{2}^{2}}_{P_{i'}} - \underbrace{\frac{(\Pi^{\perp}[A_{i}]X_{i'}](\Pi^{\perp}[A_{i}]X_{i'})^{T}}_{P_{i'}}}_{P_{i'}} - \underbrace{\frac{(\Pi^{\perp}[A_{i}]X_{i'}](\Pi^{\perp}[A_{i}]X_{i'}](\Pi^{\perp}[A_{i}]X_{i'})^{T}}_{P_{i'}}}_{P_{i'}} - \underbrace{\frac{(\Pi^{\perp}[A_{i}]X_{i'}](\Pi^{\perp}[A_{i}]X_{i'}](\Pi^{\perp}[A_{i}]X_{i'})^{T}}_{P_{i'}}}_{P_{i'}} - \underbrace{\frac{(\Pi^{\perp}[A_{i}]X_{i'}](\Pi^{\perp}[A_{i}]X_{i'})(\Pi^{\perp}[A_{i}]X_{i'}](\Pi^{\perp}[A_{i}]X_{i'})^{T}}_{P_{i'}}}_{P_{i'}} - \underbrace{\frac{(\Pi^{\perp}[A_{i}]X_{i'}](\Pi^{\perp}[A_{i}]X_{i'}](\Pi^{\perp}[A_{i}]X_{i'})(\Pi^{\perp}[A_{i}]X_{i'})(\Pi^{\perp}[A_{i}]X_{i'})^{T}}_{P_{i'}}}_{P_{i'}} - \underbrace{\frac{(\Pi^{\perp}[A_{i}]X_{i'}](\Pi^{\perp}[A_{i}]X_{i'})(\Pi^{\perp}[A_{i}]X_{i'})(\Pi^{\perp}[A_{i}]X_{i'}](\Pi^{\perp}[A_{i}]X_{i'})(\Pi^{\perp}[A_{i}]X_{i'})(\Pi^{\perp}[A_{i}]X_{i'})}_{P_{i'}}}$$

Next, we evaluate  $\xi^T P_i \xi$ :

$$\begin{split} \xi^{T} P_{i} \xi &= \frac{(X_{i}^{T} \Pi^{\perp}[A_{i}]\xi)^{2}}{\|\Pi^{\perp}[A_{i}]X_{i}\|_{2}^{2}} \\ &\stackrel{(a)}{=} \frac{(X_{i}^{T} \Pi[A_{i} \cup \bar{S}]\Pi^{\perp}[A_{i}]\xi)^{2}}{\|\Pi^{\perp}[A_{i}]X_{i}\|_{2}^{2}}, \\ &\stackrel{(b)}{=} \frac{(X_{i}^{T} X_{A_{i} \cup \bar{S}}(X_{A_{i} \cup \bar{S}}^{T} X_{A_{i} \cup \bar{S}})^{-1} X_{A_{i} \cup \bar{S}}^{T} \Pi^{\perp}[A_{i}]\xi)^{2}}{\|\Pi^{\perp}[A_{i}]X_{i}\|_{2}^{2}}, \\ &\stackrel{(c)}{=} \frac{\left(X_{i}^{T} X_{A_{i} \cup \bar{S}}(X_{A_{i} \cup \bar{S}}^{T} X_{A_{i} \cup \bar{S}})^{-1} \left[0_{n \times |A_{i}|} X_{\bar{S}}\right]^{T} \Pi^{\perp}[A_{i}]\xi\right)^{2}}{\|\Pi^{\perp}[A_{i}]X_{i}\|_{2}^{2}} \end{split}$$

Recall that  $\xi = X_{\bar{S}}\beta_{\bar{S}}^*$ . Step (a) follows since  $\Pi^{\perp}[A_i]\xi$  is in the span of  $A_i \cup \bar{S}$ . Step (b) uses the definition of the projection matrix  $\Pi[A_i \cup \bar{S}]$ . Step (c) uses the fact that  $X_{A_i}$  is orthogonal to the projection matrix  $\Pi^{\perp}[A_i]$ . The notation  $0_{n \times |A_i|}$  refers to a matrix of size  $|A_i| \times n$  with all zeros. We now want to find an upper bound for the last expression above. Using Holder's inequality, we have

$$\xi^{T} P_{i} \xi \leq \frac{\left\| \left[ X_{i}^{T} X_{A_{i} \cup \bar{S}} (X_{A_{i} \cup \bar{S}}^{T} X_{A_{i} \cup \bar{S}})^{-1} \right]_{\bar{S}} \right\|_{1}^{2} \cdot \| X_{\bar{S}}^{T} \Pi^{\perp} [A_{i}] \xi \|_{\infty}^{2}}{\| \Pi^{\perp} [A_{i}] X_{i} \|_{2}^{2}},$$

$$(27)$$

where the notation  $\|[v_{A_i\cup\bar{S}}]_{\bar{S}}\|_p$  computes the norm over the variables in  $\bar{S}$ . For notational simplicity, define  $\gamma_{i,S}$  as follows:

$$\gamma_{i,S} = \frac{\sqrt{n} \left| \left| \left[ X_i^T X_{A_i \cup \bar{S}} (X_{A_i \cup \bar{S}}^T X_{A_i \cup \bar{S}})^{-1} \right]_{\bar{S}} \right| \right|_1^2}{\|\Pi^{\perp} [A_i] X_i\|_2^2} \,. \tag{28}$$

Recall that our overall goal is to evaluate  $\xi^T \Gamma_S(i,i')\xi$  and  $\|\Gamma_S(i,i')\xi\|_2$ . We first find an upper bound for  $\|\Gamma_S(i,i')\|_2$ :

$$\begin{split} \|\Gamma_{S}(i,i')\xi\|_{2} \stackrel{(a)}{\leq} \|P_{i}\xi\|_{2} + \|P_{i'}\xi\|_{2} \stackrel{(b)}{\leq} \frac{\sqrt{\gamma_{i,S}} \|X_{\bar{S}}^{T}\Pi^{\perp}[A_{i}]\xi\|_{\infty}}{\|\Pi^{\perp}[A_{i}]X_{i}\|_{2}} + \frac{\|X_{i'}^{T}\Pi^{\perp}[A_{i}]\xi|}{\sqrt{n}}, \\ \stackrel{(c)}{\leq} \frac{\sqrt{\gamma_{i,S}} \|X_{\bar{S}}^{T}\Pi^{\perp}[A_{i}]\xi\|_{\infty}}{\sqrt{n}} + \frac{\|X_{\bar{S}}^{T}\Pi^{\perp}[A_{i}]\xi|^{2}\|_{\infty}}{\|\Pi^{\perp}[A_{i}]X_{i'}\|_{2}}, \\ \stackrel{(d)}{\leq} \|X_{\bar{S}}^{T}\Pi^{\perp}[A_{i}]\xi\|_{\infty} \left(\frac{\sqrt{\gamma_{i,S}}}{\sqrt{n}} + \frac{1}{\|\Pi^{\perp}[A_{i}]X_{i'}\|_{2}}\right), \end{split}$$

$$\stackrel{(e)}{\leq} \|X_{\bar{S}}^T \Pi^{\perp}[A_i]\xi\|_{\infty} \left(\frac{\sqrt{\gamma_{i,S}}}{\sqrt{n}} + \frac{1}{\sqrt{n\rho_k}}\right).$$
<sup>(29)</sup>

Step (a) is due to the triangle inequality. Step (b) substitutes expressions for  $P_i$  and  $P_{i'}$ . Step (c) follows because  $i' \in \overline{S}$ . Step (d) is simple algebra. Finally, step (e) uses the fact that  $\|\Pi^{\perp}[A_i]X_{j''}\| \geq \sqrt{n\rho_{k,1}}$  for all  $j'' \in \overline{S}$ . We now bound the minimum value of  $\xi^T \Gamma_S(i,i')\xi$  for all  $i' \in \overline{S}$ :

$$\min_{i'\in\bar{S}}\xi^{T}\Gamma_{S}(i,i')\xi = \min_{i'\in\bar{S}}\left[\xi^{T}P_{i}\xi - \xi^{T}P_{i'}\xi\right],$$

$$\stackrel{(a)}{\leq} \frac{\gamma_{i,S} \|X_{\bar{S}}^{T}\Pi^{\perp}[A_{i}]\xi\|_{\infty}^{2}}{n} - \max_{i'\in\bar{S}} \frac{(X_{i'}\Pi^{\perp}[A_{i}]\xi)^{2}}{\|\Pi^{\perp}[A_{i}]X_{i'}\|_{2}^{2}},$$

$$\stackrel{(b)}{\leq} \frac{\gamma_{i,S} \|X_{\bar{S}}^{T}\Pi^{\perp}[A_{i}]\xi\|_{\infty}^{2}}{n} - \frac{(X_{\bar{S}}\Pi^{\perp}[A_{i}]\xi)^{2}}{\|\Pi^{\perp}[A_{i}]\xi\|_{2}^{2}},$$

$$\stackrel{(c)}{\leq} \|X_{\bar{S}}^{T}\Pi^{\perp}[A_{i}]\xi\|_{\infty}^{2} \left[\frac{\gamma_{i,S}}{n} - \frac{1}{n}\right].$$
(30)

Step (a) uses the upper bound in (27) and the definition of  $P_{i'}$ . Step (b) uses the definition of the  $\ell_{\infty}$ -norm. Step (c) uses some simple algebra and the bound  $n\rho_k < \|\Pi^{\perp}[A_i]X_{j''}\|_2^2 \leq n$  for any  $j'' \notin A_i$ . We are now ready to find an upper bound for the expression of interest:

$$\begin{split} & \min_{i \in (S^*)^c \cap S, i' \in \bar{S}} \left[ \xi^T \Gamma_S(i, i') \xi + 2\sigma \delta_n \| \Gamma_S(i, i') \|_2 + 2\delta_n^2 \sigma^2 \right] \\ & \stackrel{(a)}{\leq} \min_{i \in (S^*)^c \cap S} \left[ \underbrace{\Re_{\bar{S}}^2 \Pi^\perp [A_i] \xi \|_{\infty}^2}_{\mathbb{T} \Pi^\perp [A_i] \xi \|_{\infty}^2} \left[ \frac{\gamma_{i,S}}{n} - \frac{1}{n} \right] + 2\sigma \delta_n \frac{\| X_{\bar{S}}^T \Pi^\perp [A_i] \xi \|_{\infty}}{\sqrt{n}} \left( \sqrt{\gamma_{i,S}} + \frac{1}{\sqrt{\rho_k}} \right) + 2\delta_n^2 \sigma^2 \right] , \\ & \stackrel{(b)}{\leq} \min_{i \in (S^*)^c \cap S} R_i^2 \left[ \left( \frac{\gamma_{i,S}}{n} - \frac{1}{n} \right) + \frac{2\sigma \delta_n}{\sqrt{n} R_i} \left( \sqrt{\gamma_{i,S}} + \frac{1}{\sqrt{\rho_k}} \right) + \frac{2\delta_n^2 \sigma^2}{R_i^2} \right] , \\ & \stackrel{(c)}{\leq} \min_{i \in (S^*)^c \cap S} R_i^2 \left[ \left( \frac{\gamma_{i,S}}{n} - \frac{1}{n} \right) + \frac{2\sigma \delta_n}{n\sqrt{n} \rho_{2k} \beta_{\min}} \left( \sqrt{\gamma_{i,S}} + \frac{1}{\sqrt{\rho_k}} \right) + \frac{2\delta_n^2 \sigma^2}{n\rho_{2k}^2 \beta_{\min}^2} \right] , \\ & \stackrel{(d)}{\leq} C \min_{i \in (S^*)^c \cap S} \left[ (\gamma_{i,S} - 1) + \frac{2\sigma \delta_n}{\sqrt{n} \rho_{2k} \beta_{\min}} \left( \sqrt{\gamma_{i,S}} + \frac{1}{\sqrt{\rho_{k,1}}} \right) + \frac{2\delta_n^2 \sigma^2}{n\rho_{2k}^2 \beta_{\min}^2} \right] , \\ & \stackrel{(e)}{\leq} C \left[ (\gamma_k - 1) + \frac{2\sigma \delta_n}{\sqrt{n} \rho_{2k} \beta_{\min}} \left( \sqrt{\gamma_k} + 1/\sqrt{\rho_{k,1}} \right) + \frac{2\delta_n^2 \sigma^2}{n\rho_{2k}^2 \beta_{\min}^2} \right] . \end{split}$$

Step (a) uses the bounds obtained in (29) and (30) and introduces the notation  $R_i$  for simplicity. The *i'* is captured in the  $\ell_{\infty}$ -norm term. Step (b) is simple algebra. In step (c), we make use of the bound  $R_i^2 = \|X_{\bar{S}}^T \Pi^{\perp}[A_i] X_{\bar{S}} \beta_{\bar{S}}^* \|_{\infty}^2 \ge n^2 \rho_{2k}^2 \|\beta_{\bar{S}}^* \|_2^2 / |\bar{S}| \ge n^2 \rho_{2k}^2 \beta_{\min}^2$ . In Step (d), we factor out the terms that do not depend on *i* and represent them by *C*, where C > 0. In Step (e), we use the fact that  $\min_{i \in (S^*)^c \cap S} \gamma_{i,S} = \gamma_k$ , where  $\gamma_k$  is defined in (8). This equivalence can be easily established using the block-inversion formula.

# Appendix C. Proof of Theorem 6

Suppose that, after r iterations, SWAP outputs  $\widehat{S} = S^{(r)}$ . To ensure that  $\widehat{S} = S^*$ , we want to impose conditions so that with each iteration, SWAP takes positive steps towards the true support  $S^*$ . Let  $S^{(1)}, S^{(2)}, \ldots, S^{(r)}$  be the intermediate supports computed in each iteration of SWAP. In what follows, the conditions we impose will ensure that

$$|S^* \setminus S^{(1)}| \ge |S^* \setminus S^{(2)}| \ge \dots \ge |S^* \setminus S^{(r-1)}| > |S^* \setminus S^{(r)}| = 0.$$
(31)

In other words, with each iteration, the number of active variables missed by SWAP will not increase and eventually decrease to 0. In order to ensure that (31) holds and that r is much smaller than  $\binom{p}{d}$ , we define the following events:

$$\mathcal{E}_{S^*} = \left\{ S^* = \arg\min_{S \in \Omega_k} \mathcal{L}(S; y, X) \right\},\tag{32}$$

$$\mathcal{D}_S = \left\{ \min_{i \in S \cap (S^*)^c, i' \in S^c \cap S^*} \mathcal{L}(S^{(i,i')}; y, X) < \mathcal{L}(S; y, X) \right\},$$
(33)

$$\mathcal{F}_{S} = \left\{ \min_{i \in S \cap (S^{*})^{c}, i' \in S^{c} \cap S^{*}} \mathcal{L}(S^{(i,i')}; y, X) < \min_{j \in S, j' \in S^{c} \cap S^{*}} \mathcal{L}(S^{(j,j')}; y, X) \right\} .$$
(34)

The event  $\mathcal{E}_{S^*}$  is the set of outcomes where  $S^*$  minimizes the loss. The event  $\mathcal{D}_S$  is the set of outcomes where there exists at least one inactive variable in S that can be swapped with an active variable from  $S^c$ . Finally, the event  $\mathcal{F}_S$  is the set of outcomes where an inactive variable in S can only be swapped with an active variable from  $S^c$  and an active variable from S cannot be swapped with an inactive variable from  $S^c$ . Before analyzing the events  $\mathcal{E}_{S^*}$ ,  $\mathcal{D}_S$ , and  $\mathcal{F}_S$ , we establish an upper bound for the number of iterations in SWAP.

**Lemma 11** If for every  $S \in \Omega_k$  such that  $|S^* \setminus S| \leq d$ ,  $\mathbb{P}(\mathcal{E}_{S^*}) = \mathbb{P}(\mathcal{D}_S) = \mathbb{P}(\mathcal{F}_S) = 1$ , then r can be upper bounded as follows:

$$r \leq \begin{cases} d\binom{k}{d} & d \leq \lceil k/2 \rceil \\ 2^k & d > \lceil k/2 \rceil \end{cases}.$$

**Proof** If  $d \leq 1$ , it is clear that  $\mathbb{P}(\mathcal{E}_{S^*}) = 1$  ensures that r = 1 if  $S = S^*$  and r = 2 if  $|S \setminus S^*| = 1$ . If d > 1, then the conditions  $\mathbb{P}(\mathcal{D}_S) = \mathbb{P}(\mathcal{F}_S) = 1$  ensures that in each iteration, either an active variable is swapped with an active variable or an inactive variable is swapped with an active variable. For each  $d' \leq d$ , there are  $\binom{k}{k-d'}$  possible supports once the inactive variables have been fixed. This means that the maximum possible value of r is  $1 + \sum_{d'=2}^{d} \binom{k}{k-d'} = 1 + \sum_{d'=2}^{d} \binom{k}{d'}$ . The upper bound in (11) follows using standard upper bounds of the binomial coefficients.

For notational convenience, define the event  $\mathscr{E} = \mathcal{E}_{S^*} \bigcap_{\ell=1}^{r-1} \mathcal{D}_{S^{(\ell)}} \bigcap_{\ell=1}^{r-1} \mathcal{F}_{S^{(\ell)}}$ . We have the following lower bound for the probability of correctly recovering the true support:

$$\begin{split} \mathbb{P}(\widehat{S} = S^*) &\geq \mathbb{P}(\widehat{S} = S^* | \mathscr{E}) \mathbb{P}(\mathscr{E}) = \mathbb{P}(\mathscr{E}) \,, \\ &\geq 1 - \mathbb{P}(\mathcal{E}_{S^*}^c) - \sum_{\ell=1}^{r-1} \mathbb{P}(\mathcal{D}_{S^{(\ell)}}^c) - \sum_{\ell=1}^{r-1} \mathbb{P}(\mathcal{F}_{S^{(\ell)}}^c) \,, \end{split}$$

$$\geq 1 - \mathbb{P}(\mathcal{E}_{S^*}^c) - r \max_{S \in \Omega_{k,d} \setminus S^*} \mathbb{P}(\mathcal{D}_S^c) - r \max_{S \in \Omega_{k,d} \setminus S^*} \mathbb{P}(\mathcal{F}_S^c).$$
(35)

From Theorem 3, we know that if  $n > \frac{4+\log(k^2(p-k))}{c^2\beta_{\min}^2\rho_{2k}/2}$ , where  $0 < c^2 \leq 1/(18\sigma^2)$ , then  $\mathbb{P}(\mathcal{E}_{S^*}^c) \to 0$ . Furthermore, from the proof of Theorem 4 in Appendix B, we know that  $\mathbb{P}(\mathcal{D}_S^c) \leq 4e^{-c^2n\beta_{\min}^2\rho_{2k}^2/2}$ . Thus, we only need to analyze  $\mathbb{P}(\mathcal{F}_S^c)$ . Using the definition of the least-squares loss, we have

$$\mathcal{F}_{S}^{c} = \left\{ \min_{i,i'} \max_{j,j'} \left[ \xi^{T} \Theta_{S}(i,i',j,j') \xi + w^{T} \Theta_{S}(i,i',j,j') w + 2\xi^{T} \Theta_{S}(i,i',j,j') w \right] \ge 0 \right\} ,$$

where  $\xi = X\beta^*$ ,  $i \in (S^*)^c \cap S$ ,  $i' \in S^c \cap S^*$ ,  $j \in S$ , and  $j' \in S^c \cap (S^*)^c$ . The matrix  $\Theta_S(i, i', j, j')$  is defined as

$$\Theta_S(i, i', j, j') = \Pi^{\perp}[A_i, i'] - \Pi^{\perp}[A_j, j'].$$

Using similar methods as in Appendix B, we can write down an upper bound for  $\frac{\mathbb{P}(\mathcal{F}_S^c)}{k(p-k)}$  as follows:

$$\mathbb{1}_{\mathbb{R}^+} \left( \min_{i,i'} \max_{j,j'} \left[ \xi^T \Theta_S(i,i',j,j') \xi + 2\delta_n^2 \sigma^2 + 2\sigma || \Theta_S(i,i',j,j')^T \xi ||_2 \delta_n \right] \right) + 4e^{-\delta_n^2/2} + 2e^{-\delta_n^2/2} + 2e^{-\delta_n$$

where the k(p-k) arises because  $\mathcal{F}_S$  is defined by a term that takes a maximum over k(p-k) possible number of elements. In Section C.1, we show that for some C > 0 and  $\nu_d$  defined in (9),

$$\min_{i,i'} \max_{j,j'} \left[ \xi^T \Theta_S(i,i',j,j') \xi + 2\delta_n^2 \sigma^2 + 2\sigma ||\Theta_S(i,i',j,j')^T \xi||_2 \delta_n \right] \\
\leq C \left[ (\nu_d - 1) + \frac{2\sigma \delta_n}{\sqrt{\frac{dn}{d+1}\rho_{2k}\beta_{\min}}} \left( \sqrt{\nu_d} + \sqrt{\frac{2}{\rho_{k-1,0}}} \right) + \frac{2\delta_n^2}{\frac{d}{d+1}n\rho_{2k}^2\beta_{\min}^2/2} \right]. \quad (36)$$

Choosing  $\delta_n^2 = c_1^2 \frac{d}{d+1} n \rho_{2k}^2 \beta_{\min}^2$ , we can upper bound  $\mathbb{P}(\mathcal{F}_S^c)$  as

$$k(p-k)\mathbb{1}_{\mathbb{R}^+}\left((\nu_d-1)+2\sigma c_1\left(\sqrt{\nu_d}+\sqrt{\frac{2}{\rho_{k-1,0}}}\right)+2(c_1\sigma)^2\geq 0\right)+4k(p-k)e^{-c_1^2\frac{d}{d+1}n\rho_{2k}^2\beta_{\min}^2}.$$

If  $(\nu_d - 1) + 2\sigma c_1 \left(\sqrt{\nu_d} + \sqrt{\frac{2}{\rho_{k-1,0}}}\right) + 2(c_1\sigma)^2 < 0$ , then  $\mathbb{P}(\mathcal{F}_S^c) \le 4k(p-k)e^{-c_1^2\frac{d}{d+1}n\rho_{2k}^2\beta_{\min}^2/2}$ . Plugging into (35), we have

$$\mathbb{P}(\widehat{S} = S^*) \ge 1 - \mathbb{P}(\mathcal{E}_{S^*}) - 4re^{-c^2n\beta_{\min}^2\rho_{2k}^2/2} - 4rk(p-k)e^{-c^2\frac{d}{d+1}n\beta_{\min}^2\rho_{2k}^2/2},$$

$$\stackrel{(a)}{\ge} 1 - \mathbb{P}(\mathcal{E}_{S^*}) - 5rk(p-k)e^{-c^2n\beta_{\min}^2\rho_{2k}^2/4}.$$

In (a), we use the simple bound of  $d/(d+1) \ge 1/2$  for  $d \ge 1$  and let  $c_1 = c$ , where  $0 < c^2/2 < 1/(18\sigma^2)$ . From Lemma 11,  $r \le 2^k$ , so it is sufficient to choose  $n > (2k + \log(k(p-k))/(c^2\beta_{\min}^2\rho_{2k}^2/4)$  for  $\mathbb{P}(\widehat{S} = S^*) \to 1$ .

# C.1 Proof of Equation (36)

Using Lemma 15, we have

$$\Theta_{S}(i,i',j,j') = \underbrace{\Pi^{\perp}[A_{ij}]X_{ij'} \left(X_{ij'}^{T}\Pi^{\perp}[A_{ij}]X_{ij'}\right)^{-1}X_{ij'}^{T}\Pi^{\perp}[A_{ij}]}_{P_{ij'}} - \underbrace{\Pi^{\perp}[A_{ij}]X_{i'j} \left(X_{i'j}^{T}\Pi^{\perp}[A_{ij}]X_{i'j}\right)^{-1}X_{i'j}^{T}\Pi^{\perp}[A_{ij}]}_{P_{i'j}}.$$

Using the notation  $Z_l = X_l^T \Pi^{\perp}[A_{ij}]X_l$ , it is easy to see that the following holds:

$$\begin{split} \Lambda_{\min} \left( X_{ij'}^T \Pi^{\perp}[A_{ij}] X_{ij'} \right) &= \left( \|Z_i\|_2^2 + \|Z_{j'}\|_2^2 - \sqrt{\left( \|Z_i\|_2^2 - \|Z_{j'}\|_2^2 \right)^2 - 4(Z_i^T Z_{j'})^2} \right)/2 \\ &\geq \min\{ \|Z_{i'}\|_2^2, \|Z_j\|_2^2 \}, \\ \Lambda_{\max} \left( X_{ij'}^T \Pi^{\perp}[A_{ij}] X_{ij'} \right) &= \left( \|Z_i\|_2^2 + \|Z_{j'}\|_2^2 + \sqrt{\left( \|Z_i\|_2^2 - \|Z_{j'}\|_2^2 \right)^2 - 4(Z_i^T Z_{j'})^2} \right)/2 \\ &\leq \max\{ \|Z_i\|_2^2, \|Z_{j'}\|_2^2 \} \le n \,. \end{split}$$

Next, we have the following upper bound for  $||P_{ij'}\xi||_2^2$ :

$$\begin{split} \|P_{ij'}\xi\|_{2}^{2} &\leq \left\| \left( X_{ij'}^{T}\Pi^{\perp}[A_{ij}]X_{ij'} \right)^{-1} \right\|_{2} \cdot \|X_{ij'}^{T}\Pi^{\perp}[A_{ij}]\xi\|_{2}^{2}, \\ &\leq \frac{\|X_{ij'}^{T}\Pi^{\perp}[A_{ij}]\xi\|_{2}^{2}}{\Lambda_{\min}\left( X_{ij'}^{T}\Pi^{\perp}[A_{ij}]X_{ij'} \right)} \leq \frac{(X_{i}^{T}\Pi^{\perp}[A_{ij}]\xi)^{2} + (X_{j'}^{T}\Pi^{\perp}[A_{ij}]\xi)^{2}}{\min\{\|\Pi^{\perp}[A_{ij}]X_{i}\|_{2}^{2}, \|\Pi^{\perp}[A_{ij}]X_{j'}\|_{2}^{2}\}} \end{split}$$

Using similar steps as in Section B.1, we have

$$(X_{i}^{T}\Pi^{\perp}[A_{ij}]\xi)^{2} = \left\|X_{i}^{T}\Pi^{\perp}[A_{ij}]X_{\bar{S}_{j}}(X_{\bar{S}_{j}}^{T}\Pi^{\perp}[A_{ij}]X_{\bar{S}_{j}})^{-1}\right\|_{1}^{2} \cdot \|X_{\bar{S}_{j}}^{T}\Pi^{\perp}[A_{ij}]\xi\|_{\infty}^{2},$$
$$(X_{j'}^{T}\Pi^{\perp}[A_{ij}]\xi)^{2} = \left\|X_{j'}^{T}\Pi^{\perp}[A_{ij}]X_{\bar{S}_{j}}(X_{\bar{S}_{j}}^{T}\Pi^{\perp}[A_{ij}]X_{\bar{S}_{j}})^{-1}\right\|_{1}^{2} \cdot \|X_{\bar{S}_{j}}^{T}\Pi^{\perp}[A_{ij}]\xi\|_{\infty}^{2},$$

where  $\bar{S}_j = \{S^* \setminus S\} \cup \{j\}$ . Defining  $\nu_{i,j,j',S}$  as

$$\nu_{i,j,j',S} = \frac{\left\| X_i^T \Pi^{\perp}[A_{ij}] X_{\bar{S}_j} (X_{\bar{S}_j}^T \Pi^{\perp}[A_{ij}] X_{\bar{S}_j})^{-1} \right\|_1^2 + \left\| X_{j'}^T \Pi^{\perp}[A_{ij}] X_{\bar{S}_j} (X_{\bar{S}_j}^T \Pi^{\perp}[A_{ij}] X_{\bar{S}_j})^{-1} \right\|_1^2}{\min\{\|\Pi^{\perp}[A_{ij}] X_i\|_2^2, \|\Pi^{\perp}[A_{ij}] X_{j'}\|_2^2\}/n},$$

we have  $||P_{ij'}\xi||_2^2 \leq \nu_{i,j,j',S} ||X_{\bar{S}_j}^T \Pi^{\perp}[A_{ij}]\xi||_{\infty}^2/n$ . Next, upper and lower bounds for  $||P_{i'j}\xi||_2^2$  are given as follows:

$$\begin{split} \|P_{i'j}\xi\|_{2}^{2} &\leq \frac{(X_{i'}^{T}\Pi^{\perp}[A_{ij}]\xi)^{2} + (X_{j}^{T}\Pi^{\perp}[A_{ij}]\xi)^{2}}{\min\{\|\Pi^{\perp}[A_{ij}]X_{i'}\|_{2}^{2}, \|\Pi^{\perp}[A_{ij}]X_{j}\|_{\infty}^{2}\}} \leq \frac{2\|X_{\bar{S}\cup j}\Pi^{\perp}[A_{ij}]\xi\|_{\infty}^{2}}{n\rho_{k-1,0}},\\ \max_{i'\in\bar{S}}\|P_{i'j}\xi\|_{2}^{2} \geq \max_{i'\in\bar{S}}\|X_{i'j}\Pi^{\perp}[A_{ij}]\xi\|_{2}^{2}/n = \|X_{\bar{S}}^{T}\Pi^{\perp}[A_{ij}]\xi\|_{\infty}^{2}/n + (X_{j}^{T}\Pi^{\perp}[A_{ij}]\xi)^{2}/n\\ &\geq \|X_{\bar{S}_{j}}\Pi^{\perp}[A_{ij}]\xi\|_{\infty}^{2}/n\,. \end{split}$$

We can now upper bound  $\xi^T \Theta_S(i, i', j, j') \xi$  and  $\|\Theta_S(i, i', j, j') \xi\|$ :

$$\begin{split} \min_{i'\in\bar{S}} \xi^T \Theta_S(i,i',j,j')\xi &= \|P_{ij'}\|_2^2 - \max_{i'\in\bar{S}} \|P_{i'j}\|_2^2, \\ &\leq \nu_{i,j,j',S} \|X_{\bar{S}_j}^T \Pi^{\perp}[A_{ij}]\xi\|_{\infty}^2/n - \|X_{\bar{S}_j}^T \Pi^{\perp}[A_{ij}]\xi\|_{\infty}^2/n, \\ &\|\Theta_S(i,i',j,j')\xi\| \leq \|P_{ij'}\xi\|_2 + \|P_{i'j}\xi\|_2, \\ &\leq \sqrt{\nu_{i,j,j',S}} \|X_{\bar{S}_j}^T \Pi^{\perp}[A_{ij}]\xi\|_{\infty}/\sqrt{n} + \frac{\sqrt{2}\|X_{\bar{S}\cup j}\Pi^{\perp}[A_{ij}]\xi\|_{\infty}}{\sqrt{n\rho_{k-1,0}}}. \end{split}$$

Putting everything together, we can upper bound the expression on the left of (36) as follows:

$$\begin{split} \frac{\|X_{\bar{S}_{j}}^{T}\Pi^{\perp}[A_{ij}]\xi\|_{\infty}^{2}}{n} \left[ (\nu_{i,j,j',S}-1) + \frac{2\sigma\delta_{n}\sqrt{n}}{\|X_{\bar{S}_{j}}^{T}\Pi^{\perp}[A_{ij}]\xi\|_{\infty}} \left(\sqrt{\nu_{i,j,j',S}} + \frac{\sqrt{2}}{\sqrt{\rho_{k-1,0}}}\right) \right. \\ \left. + \frac{2\delta_{n}^{2}n}{\|X_{\bar{S}_{j}}^{T}\Pi^{\perp}[A_{ij}]\xi\|_{\infty}^{2}} \right] \\ \leq C \left[ (\nu_{i,j,j',S}-1) + \frac{2\sigma\delta_{n}}{\sqrt{\frac{dn}{d+1}}\rho_{2k}\beta_{\min}} \left(\sqrt{\nu_{i,j,j',S}} + \frac{\sqrt{2}}{\sqrt{\rho_{k-1,0}}}\right) + \frac{2\delta_{n}^{2}}{\frac{d}{d+1}n\rho_{2k}^{2}\beta_{\min}^{2}} \right], \end{split}$$

where C > 0 and we use the inequality  $\|X_{\bar{S}_j}^T \Pi^{\perp}[A_{ij}]\xi\|_{\infty}^2 \geq \frac{d}{d+1}n^2\rho_{2k}^2\beta_{\min}^2$ . Taking the minimum over  $i \in (S^*)^c$  and maximum over  $j \in S$  and  $j' \in S^c \cap (S^*)^c$ , we obtain the desired upper bound of

$$C\left[\left(\nu_d-1\right)+\frac{2\sigma\delta_n}{\sqrt{\frac{dn}{d+1}}\rho_{2k}\beta_{\min}}\left(\sqrt{\nu_d}+\frac{\sqrt{2}}{\sqrt{\rho_{k-1,0}}}\right)+\frac{2\delta_n^2}{\frac{dn}{d+1}\rho_{2k}^2\beta_{\min}}\right],$$

where  $\nu_d$  is defined in (9).

# Appendix D. Assorted Useful Lemmata

In this Section, we collect some useful lemmata we used in the proofs above. For the first three lemmas, let w be a random vector with parameter  $\sigma$  so that the entries of w are i.i.d. zero mean sub-Gaussian random variables with parameter  $\sigma$ .

**Lemma 12 (Hsu et al. (2012))** If A is a rank  $\ell$  projection matrix, then  $\mathbb{P}(||Aw||_2^2/\sigma^2 - \ell > 2\sqrt{\ell t} + 2t) \leq e^{-t}$  for all  $t \geq 0$ .

**Lemma 13** If  $A_1$  and  $A_2$  are rank  $\ell$  projection matrices, then for  $t \geq 1$ ,

$$\mathbb{P}\left(\left|\|A_1w\|_2^2 - \|A_2w\|_2^2\right| \ge 8\sigma^2 \ell t\right) \le 2e^{-\ell t}.$$

**Proof** Using the triangle inequality and the union bound, we have

$$\mathbb{P}\left(\left|\|A_1w\|_2^2 - \|A_2w\|_2^2\right|/\sigma^2 > 2x\right) \le \mathbb{P}\left(\left|\|A_1w\|_2^2/\sigma^2 - \ell\right| > x\right) + \mathbb{P}\left(\left|\|A_2w\|_2^2/\sigma^2 - \ell\right| > x\right)$$

$$\leq 2 \mathrm{P}\left(\left|\|A_1w\|_2^2/\sigma^2 - \ell\right| > x\right)$$

Analyzing  $\mathbb{P}\left(\left|\|A_1w\|_2^2/\sigma^2 - \ell\right| > x\right)$ , we have

$$\mathbb{P}\left(\left|\|A_{1}w\|_{2}^{2}/\sigma^{2}-\ell\right| > x\right) \leq \mathbb{P}\left(\|A_{1}w\|_{2}^{2}/\sigma^{2}-\ell > x\right) + \mathbb{P}\left(\|A_{1}w\|_{2}^{2}/\sigma^{2}-\ell < -x\right) \\
\leq \mathbb{P}\left(\|A_{1}w\|_{2}^{2}/\sigma^{2}-\ell > x\right), \text{ when } x > \ell.$$

Substituting, we have that for  $x > \ell$ ,

$$\mathbb{P}\left(\left|\|A_1w\|_2^2 - \|A_2w\|_2^2\right| / \sigma^2 > 2x\right) \le 2\mathbb{P}\left(\|A_1w\|_2^2 / \sigma^2 - \ell > x\right)$$

Let  $x = 2\sqrt{\ell \cdot \ell t} + 2\ell t$ . Since  $4t \ge 2\sqrt{t} + 2t$ , we obtain the desired result using Lemma 12.

**Lemma 14** For any vector  $a \in \mathbb{R}^n$ ,  $\mathbb{P}(|a^T w| > t) \le 2e^{-t^2/(2||a||_2^2 \sigma^2)}$ .

**Lemma 15**  $\Pi[A_1, A_2] = \Pi[A_1] + \Pi^{\perp}[A_1]X_{A_2}(X_{A_2}^T\Pi^{\perp}[A_1]X_{A_2})^{-1}X_{A_2}^T\Pi^{\perp}[A_1]$ 

**Proof** Follows from the block-inversion formula.

In the next lemma, let  $\Lambda_{\min}(W)$  and  $\Lambda_{\max}(W)$  denote the minimum and maximum eigenvalues of a matrix W.

**Lemma 16** Let  $A_1, A_2 \subset [p]$  that are disjoint. We have the following results:

$$\Lambda_{\min}((X_{A_1\cup A_2}^T X_{A_1\cup A_2})^{-1}) \leq \Lambda_{\min}((X_{A_1}^T \Pi^{\perp} [A_2] X_{A_1})^{-1})$$
  
$$\Lambda_{\max}((X_{A_1}^T \Pi^{\perp} [A_2] X_{A_1})^{-1}) \leq \Lambda_{\max}((X_{A_1\cup A_2}^T X_{A_1\cup A_2})^{-1})$$

**Proof** Follows from the block-inversion formula and extensions of the Cauchy's interlacing theorem.

# References

- P. J. Bickel, Y. Ritov, and A. B. Tsybakov. Simultaneous analysis of Lasso and Dantzig selector. *The Annals of Statistics*, 37(4):1705–1732, 2009.
- P. Bühlmann and S. Van De Geer. Statistics for High-Dimensional Data: Methods, Theory and Applications. Springer-Verlag New York Inc, 2011.
- P. Bühlmann, P. Rütimann, S. van de Geer, and C. Zhang. Correlated variables in regression: Clustering and sparse estimation. *Journal of Statistical Planning and Inference*, 143(11):1835–1858, 2013.
- E. J. Candès, J. Romberg, and T. Tao. Robust uncertainty principles: Exact signal reconstruction from highly incomplete frequency information. *IEEE Transactions on Information Theory*, 52(2):489–509, 2006.

- D. Coppersmith and S. Winograd. Matrix multiplication via arithmetic progressions. Journal of symbolic computation, 9(3):251–280, 1990.
- D.L. Donoho. Compressed sensing. *IEEE Transactions on Information Theory*, 52(4): 1289–1306, 2006.
- M. F. Duarte, M. A. Davenport, D. Takhar, J. N. Laska, T. Sun, K. F. Kelly, and R. G. Baraniuk. Single-pixel imaging via compressive sampling. *IEEE Signal Processing Magazine*, 25(2):83–91, Mar. 2008.
- M. Elad. Sparse and Redundant Representations: From Theory to Applications in Signal and Image Processing. Springer, 2010.
- M. Elad and M. Aharon. Image denoising via sparse and redundant representations over learned dictionaries. *IEEE Transactions on Image Processing*, 15(12):3736–3745, 2006.
- A. Fannjiang and W. Liao. Coherence pattern-guided compressive sensing with unresolved grids. SIAM Journal on Imaging Sciences, 5(1):179–202, 2012.
- T. R. Golub, D. K. Slonim, P. Tamayo, C. Huard, M. Gaasenbeek, J. P. Mesirov, H. Coller, M. L. Loh, J. R. Downing, M. A. Caligiuri, et al. Molecular classification of cancer: class discovery and class prediction by gene expression monitoring. *Science*, 286(5439): 531–537, 1999.
- E. Grave, F. Obozinski, and F. Bach. Trace Lasso: A trace norm regularization for correlated designs. In Advances in Neural Information Processing Systems (NIPS), 2011.
- D. Hsu, S. Kakade, and T. Zhang. A tail inequality for quadratic forms of subgaussian random vectors. *Electronic Communications in Probability*, 17(52):1–6, 2012.
- J. Huang, S. Ma, H. Li, and C.H. Zhang. The sparse Laplacian shrinkage estimator for high-dimensional regression. *The Annals of Statistics*, 39(4):2021, 2011.
- A. Javanmard and A. Montanari. Model selection for high-dimensional regression under the generalized irrepresentability condition. In Advances in Neural Information Processing Systems (NIPS), 2013.
- N. Meinshausen and P. Bühlmann. High-dimensional graphs and variable selection with the Lasso. *The Annals of Statistics*, 34(3):1436, 2006.
- N. Meinshausen and P. Bühlmann. Stability selection. Journal of the Royal Statistical Society: Series B (Statistical Methodology), 72(4):417–473, 2010.
- N. Meinshausen and B. Yu. Lasso-type recovery of sparse representations for highdimensional data. The Annals of Statistics, pages 246–270, 2009.
- M. Melanie. An Introduction to Genetic Algorithms. Cambridge, Massachusetts London, England, Fifth printing, 3, 1999.
- D. Needell and J. A. Tropp. CoSaMP: Iterative signal recovery from incomplete and inaccurate samples. *Applied and Computational Harmonic Analysis*, 26(3):301–321, 2009.

- P. Ravikumar, M. J. Wainwright, and J. D. Lafferty. High-dimensional ising model selection using  $\ell_1$ -egularized logistic regression. *The Annals of Statistics*, 38(3):1287–1319, 2010.
- M.R. Segal, K.D. Dahlquist, and B.R. Conklin. Regression approaches for microarray data analysis. *Journal of Computational Biology*, 10(6):961–980, 2003.
- Y. She. Sparse regression with exact clustering. *Electronic Journal of Statistics*, 4:1055–1096, 2010.
- D. Singh, P. G. Febbo, K. Ross, D. G. Jackson, J. Manola, C. Ladd, P. Tamayo, A. A. Renshaw, A. V. D'Amico, J. P. Richie, et al. Gene expression correlates of clinical prostate cancer behavior. *Cancer cell*, 1(2):203–209, 2002.
- R. Tibshirani. Regression shrinkage and selection via the Lasso. Journal of the Royal Statistical Society, Series B, 58:267–288, 1996.
- J. A. Tropp and A. C. Gilbert. Signal recovery from random measurements via orthogonal matching pursuit. *IEEE Transactions on Information Theory*, 53(12):4655–4666, 2007.
- S. van de Geer, P. Bühlmann, and S. Zhou. The adaptive and the thresholded Lasso for potentially misspecified models (and a lower bound for the Lasso). *Electronic Journal of Statistics*, 5:688–749, 2011.
- G. Varoquaux, A. Gramfort, and B. Thirion. Small-sample brain mapping: sparse recovery on spatially correlated designs with randomization and clustering. In *Proceedings of the* 29th International Conference on Machine Learning (ICML), pages 1375–1382, 2012.
- D. Vats and R. G. Baraniuk. When in doubt, SWAP: High-dimensional sparse recovery from correlated measurements. In Advances in Neural Information Processing Systems (NIPS), 2013.
- D. Vats and R. G. Baraniuk. Path thresholding: Asymptotically tuning-free highdimensional sparse regression,. In Proceedings of the 17th International Conference on Artificial Intelligence and Statistics (AISTATS), 2014.
- Divyanshu Vats. High-dimensional screening using multiple grouping of variables. *IEEE Transactions on Signal Processing*, 62(3):694–702, 2014.
- R. Vershynin. *Compressed Sensing: Theory and Applications*, chapter Introduction to the non-asymptotic analysis of random matrices. Cambridge University Press, 2010.
- M. J. Wainwright. Sharp thresholds for noisy and high-dimensional recovery of sparsity using  $\ell_1$ -constrained quadratic programming (Lasso). *IEEE Transactions on Information Theory*, 55(5), May 2009a.
- M. J. Wainwright. Information-theoretic limits on sparsity recovery in the high-dimensional and noisy setting. *IEEE Transactions on Information Theory*, 55(12):5728–5741, 2009b.
- L. Wasserman and K. Roeder. High dimensional variable selection. The Annals of Statistics, 37(5A):2178–2201, 2009.

- T. Zhang. Some sharp performance bounds for least squares regression with  $\ell_1$  regularization. The Annals of Statistics, 37(5A):2109–2144, 2009.
- T. Zhang. Analysis of multi-stage convex relaxation for sparse regularization. Journal of Machine Learning Research, 11:1081–1107, March 2010.
- T. Zhang. Adaptive forward-backward greedy algorithm for learning sparse representations. *IEEE Transactions on Information Theory*, 57(7):4689–4708, 2011.
- P. Zhao and B. Yu. On model selection consistency of Lasso. Journal of Machine Learning Research, 7:2541–2563, 2006.
- H. Zhu and G.B. Giannakis. Sparse overcomplete representations for efficient identification of power line outages. *IEEE Transactions on Power Systems*, 27(4):2215–2224, Nov. 2012.
- H. Zou and T. Hastie. Regularization and variable selection via the elastic net. Journal of the Royal Statistical Society: Series B (Statistical Methodology), 67(2):301–320, 2005.