

PROCEEDINGS OF SCIENCE

On the $N_{\rm f}$ -dependence of gluonic observables

Mattia Bruno* and Rainer Sommer

NIC, DESY. Platanenallee 6, 15738 Zeuthen, Germany

E-mail: mattia.bruno@desy.de

for the ALPHA collaboration

We compute t_0 , w_0 and the topological susceptibility, defined at finite gradient flow time for two-flavour QCD. The use of three lattice spacings and pion masses between 192 and 500 MeV together with a careful error analysis allow to approach the continuum limit of the two-flavour theory despite significant auto-correlations. A comparison to $N_f = 0$ results shows the size of sea quark effects in $t_0^2 \chi$, with χ the topological susceptibility, and low energy observables such as t_0/w_0^2 and t_0/r_0^2 .

DESY 13-216

31st International Symposium on Lattice Field Theory - LATTICE 2013 July 29 - August 3, 2013 Mainz, Germany

*Speaker.

1. Introduction

In these Proceedings we investigate the effects of dynamical quarks on gluonic observables. In the high-energy sector the dominant effect of dynamical quarks is well understood in terms of the running of the coupling. To probe the low-energy sector we use the recently introduced gradient flow, which allows to define new renormalisation-group-invariant observables [1]. Here we concentrate on t_0 and w_0 as well as the topological susceptibility. We compute them with $N_f = 2$ light dynamical quarks using the CLS ensembles, based on O(a)-improved Wilson fermions (see [2] for the set of ensembles), and we compare with $N_f = 0$ and $N_f > 2$ results from the literature. Clearly, the topological susceptibility is of particular interest since chiral perturbation theory predicts a suppression proportional to the quark mass for light sea quarks. However, critical slowing down of the topological modes makes the susceptibility particularly difficult to study [3]. Taken together this means that the susceptibility is an important indicator for the correctness of the simulations.

The gradient flow is defined by the following equation [1]:

$$\partial_t B_{\mu}(x,t) = D_{\nu} G_{\nu\mu}(x,t), \quad B_{\mu}(x,0) = A_{\mu}(x),$$
 (1.1)

$$G_{\mu\nu} = \partial_{\mu}B_{\nu} - \partial_{\nu}B_{\mu} + [B_{\mu}, B_{\nu}], \quad D_{\mu} = \partial_{\mu} + [B_{\mu}, \cdot],$$
 (1.2)

where $B_{\mu}(x,t)$ is the gauge field at positive flow time t (which has dimension length squared). The energy density $\langle E(t) \rangle = -\frac{1}{2} \langle G_{\mu\nu} G_{\mu\nu} \rangle$ has been used to define a scale t_0 via $t^2 \langle E(t) \rangle \big|_{t=t_0} = 0.3$. In general, the correlation functions of the smooth field $B_{\mu}(x,t)$ do not need renormalisation at any separation in space-time. Therefore $q(x,t) = \varepsilon^{\mu\nu\rho\sigma} G_{\mu\nu}(x,t) G_{\rho\sigma}(x,t)$ can be used directly to define the topological charge $Q(t) = a^4 \sum_x q(x,t)$. We evaluate it at $t=t_0$ using the clover-type ("symmetric", cf. [1]) discretisation of $G_{\mu\nu}(x,t)$.

2. Topology and auto-correlations

Following [1] we check how strong the separation of topological sectors is realised with our lattice action. In principle the suppression of regions in configuration space between the charge sectors could be stronger or weaker than in the pure gauge theory. However, as for the pure Wilson gauge theory [1], we find that the probability of fields "between the sectors" goes to zero as $R_0(m)^{-10}$ also for our theory including dynamical Wilson fermions. By $R_0(m)$ we denote r_0/a as a function of the quark mass, a measure for the gluonic correlation length of the system. Fig. 1, left, shows the scaling with a at fixed pion mass, but we also verified the $R_0(m)^{-10}$ scaling as a function of the quark mass at fixed bare coupling.

The strong depletion of the configuration space between the sectors means that eventually the topological charge will not be properly sampled at all. In our case, the algorithm has difficulties and auto-correlations are large in particular for our a=0.048 fm ensembles. They have to be controlled in order to obtain reliable MC results and errors. We first look at the auto-correlation functions of the observables under study and, in order to quote a safe error estimate for our results, we follow the method developed in [3] to evaluate the auto-correlation times $\tau_{\rm exp}$ and $\tau_{\rm int}$.

In Fig. 2 we plot some examples, for two lattice spacings, of the auto-correlation functions $\rho(t_{\text{MC}})$, normalised as $\rho(0) = 1$, of t_0 and $Q^2(t_0)$. In both cases auto-correlations are under reason-

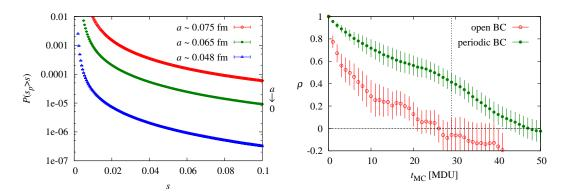


Figure 1: Left: probability of the plaquette $s_p(t_0)$ to be bigger than a certain value s at fixed $r_0m_\pi\approx 0.6$. Note that for $s_p<0.067$ the space of lattice fields consists of disconnected sectors [4]. Right: normalised auto-correlation function of t_0 with periodic and open BC with a=0.075 fm, $m_\pi\approx 280$ MeV and roughly 1000 MDU. Open BC reduce τ_{int} approximately by a factor 2.

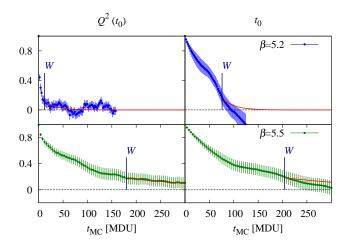


Figure 2: Normalised auto-correlation functions at a = 0.075 fm, $m_{\pi} \approx 280$ MeV (top), and at a = 0.048 fm, $m_{\pi} = 340$ MeV (bottom). The red curves are our estimates of the contribution of the tails of ρ .

able control. For our lattice spacings, t_0 shows larger auto-correlations than the topological charge. It is in fact a good estimator of the exponential auto-correlation time, better than the Q^2 used in [3].

Recent studies [5] showed that when open boundary conditions (along the Euclidean time) are employed, the MC sampling of topology is significantly accelerated. We verify that, even at our largest lattice spacing, the ALPHA Collaboration open BC simulation has reduced auto-correlations compared to the periodic BC one, as shown in Fig. 1, right. The two simulations do not use exactly the same algorithm, differing somewhat in the mass-preconditioning and the number of pseudo-fermion fields, but this is not expected to be the origin of the difference seen in the figure.

A further very useful test of the quality of the ensembles is to look at the distributions of the topological charge. We define the observable

$$f_{\nu}(Q) = \theta(Q - (\nu - \frac{1}{2}))\theta(\nu + \frac{1}{2} - Q), \quad \nu \in \mathbb{N},$$
 (2.1)

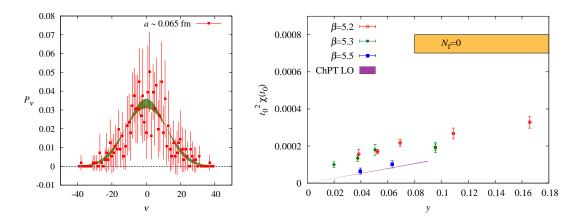


Figure 3: Left: probability distribution of the topological charge at $t = t_0$ of our intermediate lattice spacing. For this ensemble $m_{\pi} = 192$ MeV and $t_{\text{MC}} = 1100$ MDU. Right: the susceptibility in units of t_0 ; the large mass asymptotic value from $N_{\text{f}} = 0$ is indicated as a horizontal error band, while the lowest order chiral perturbation theory prediction (using our results for $t_0 f_{\pi}^2$) is the purple band.

whose mean value $\langle f_v(Q) \rangle = P(v)$ is the probability of the topological charge to be in the unit length interval around v. It is a standard observable whose error can be computed as above. In large volume P(v) approaches a Gaussian [6]. We find this well realised when the Monte Carlo history is at least $\approx 20\tau_{\rm exp}$, (e.g. Fig. 3, left). Our errors render corrections to the gaussian behaviour invisible.

We now restrict ourselves to the ensembles with a length of at least $\approx 20\tau_{\rm exp}$ and investigate the quark mass dependence of the susceptibility $\chi(t_0) = \langle Q^2(t_0) \rangle/(L^3 \cdot T)$. From the comparison to the $N_{\rm f}=0$ result [7, 1] in Fig. 3, right, the strong suppression of the susceptibility caused by the sea quarks is evident. However, also lattice spacing effects are clearly visible. Note that χ has dimension (mass)⁻⁴, where scaling violations, e.g. simply induced through the scale setting, are strongly enhanced. Similar scaling violations have been observed in [8]. When the lattice spacing is reduced down to a=0.048 fm, we obtain a result in rough agreement with the leading order of the chiral expansion of the susceptibility

$$\chi = \frac{m}{2}\Sigma(1 + O(m)) = \frac{f_{\pi}^2 m_{\pi}^2}{8} + O(m_{\pi}^2).$$
 (2.2)

3. Scales from the gradient flow

In scale setting [9], statistically precise scales that mildly depend on the quark masses are particularly welcome. A scale closely related to t_0 is w_0 , defined by [10] $t \frac{d}{dt} [t^2 E(t)]|_{t=w_0^2} = 0.3$. Despite the large auto-correlations shown above, both t_0 and w_0 are more precise than r_0 [11]; their variance is *very* small.

At fixed β a dependence on the renormalised quark mass is present but not very strong. We linearly extrapolate the three scales using the quantity $y = m_{\pi}^2 t_0$, defined at finite mass, as shown in Fig. 4, left. In the future we will incorporate the asymptotic behaviour of chiral perturbation theory into the extrapolation of t_0 [12]. An interesting question is whether there are mass-dependent cutoff effects. None of these are visible in ratios such as $t_0/t_{0,\text{ref}}$ (Fig. 4, right). Within our good precision

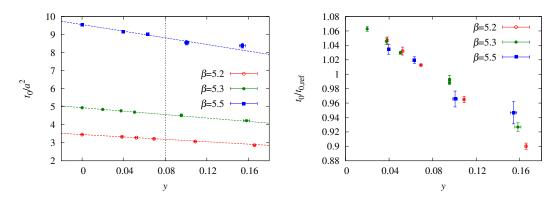


Figure 4: Left: behaviour of t_0/a^2 as a function of the pion mass; to have control on the extrapolation we use different functions and ranges in y and we quote, as final result, the linear extrapolation with $y \le 0.08$, corresponding to $m_\pi \le 390$ MeV. Right: for each β , $t_{0,\text{ref}}$ is the value of t_0 interpolated to y = 0.08.

this ratio is described by a universal curve. At this point we note that in our O(a) improved action we have neglected a small term $ab_g m_q \text{tr} F_{\mu\nu} F_{\mu\nu}$ [13]. The reason to neglect it was that both b_g is very small at 1-loop [14] and the bare subtracted quark masses am_q are very small. We can now verify that, with few-per-mille precision, no residual O(a) effects are present in t_0 . All statements made hold also for w_0 and r_0 , apart from a worse precision for the latter.

To convert our results to physical units we use the lattice spacings of [15], based on $f_K = 155$ MeV. We then extrapolate linearly in a^2/t_0 to the continuum limit, finding:

$$t_0^{\text{chiral}} = 0.02396(37) \,\text{fm}^2, \quad w_0^{\text{chiral}} = 0.1776(13) \,\text{fm},$$
 (3.1)

$$t_0^{\text{phys}} = 0.02356(36) \,\text{fm}^2, \quad w_0^{\text{phys}} = 0.1757(13) \,\text{fm},$$
 (3.2)

where "phys" indicates the physical point, given by the physical pion mass (and f_K). A comparison to other determinations of these scales in physical units needs care, since it depends on how that scale was set originally, e.g. in [10] the mass of the Ω baryon was used. A proper discussion of the dependence on the number of flavours requires to consider specific ratios. We now turn to those.

4. Dynamical quark effects

The three possible ratios obtained by combining t_0/a^2 , $(r_0/a)^2$ and $(w_0/a)^2$ are extrapolated to the physical point as discussed above. We then approach the limit $a \to 0$ of all three ratios by a linear extrapolation in a^2/t_0 , shown in Fig. 5. Here t_0/r_0^2 has the smallest discretisation effects. The Figure also shows a comparison with results with a different number of flavours. Those for $N_f = 0$ either come directly from [1] or from our analysis of $\langle E(t) \rangle$ computed there. For $N_f = 2 + 1$, we estimated t_0/r_0^2 and w_0^2/r_0^2 by combining $r_0 = 0.480(11)$ fm [16] with $\sqrt{t_0} = 0.1465(25)$ fm and $w_0 = 0.1755(18)$ fm [10]. Also t_0/w_0^2 is computed from those numbers neglecting error correlations, which most certainly yields a strong overestimate of the error. Finally for $N_f = 2 + 1 + 1$ we combine $r_0/r_1 = 1.508(5)$ [17] (neglecting a difference between $N_f = 2 + 1$ and $N_f = 2 + 1 + 1$), $\sqrt{t_0}/w_0 = 0.835(8)$ and $r_1/w_0 = 1.790(25)$ [18].

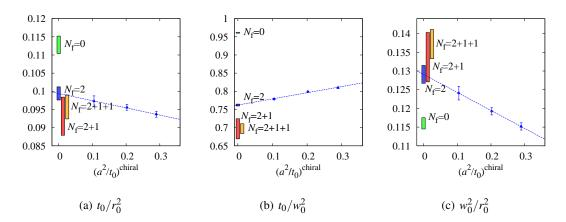


Figure 5: Continuum extrapolation and flavour number dependence of ratios of scales.

The ratios shown in Fig. 5 demonstrate that the $N_{\rm f}=0$ and the $N_{\rm f}=2$ theories differ quite strongly for these purely gluonic observables. This is interesting since we are looking at infrared-dominated quantities – non-perturbative features of the theory. The effects of the heavier quarks, strange and charm, appear to be less pronounced, but still noticeable. Of course, for a very heavy quark, decoupling is expected in the sense that such dimensionless low energy quantities should agree for theories with $N_{\rm f}$ and $N_{\rm f}-1$ quarks up to corrections suppressed by inverse powers of the mass $m_{N_{\rm f}}$ of the heaviest quark.

5. Conclusions

In this work we have studied the topological charge and the scales t_0 and w_0 for $N_{\rm f}=2$ O(a)-improved Wilson fermions. We demonstrated the quality of our ensembles via empirical tests such as the distribution of the topological charge and its susceptibility. Both turn out to be in agreement with theoretical expectations, even if the latter is affected by large discretisation effects. We verified that when the statistics is at least $20\tau_{\rm exp}$ auto-correlations are under reasonable control and error estimates are possible down to lattice spacings ≈ 0.05 fm. The dynamical separation of the topological sectors in the $N_{\rm f}=2$ theory is very similar to the pure gauge theory.

The expected suppression of topology by dynamical fermions is observed. We investigated the N_f dependence of t_0 , w_0 and r_0 by a comparison to data in the literature. The use of the full CLS ensembles and the mild dependence on the quark mass allowed for a controlled extrapolation to the two-flavour continuum theory. Ratios of the scales show a rather significant effect of the two light dynamical fermions, but, interestingly, already the effect of the heavier strange quark is not as pronounced.

Acknowledgments

We would like to thank M. Lüscher for sharing the $N_f = 0$ data, M. Della Morte, T. Korzec and S. Schaefer for the configurations of the openBC ensemble. We had access to HPC resources in the form of a regular GCS/NIC project¹, a JUROPA/NIC project¹ and through PRACE-2IP, receiving

¹http://www.fz-juelich.de/ias/jsc/EN/Expertise/Supercomputers/ComputingTime/Acknowledgements.html

funding from the European Community's Seventh Framework Programme (FP7/2007-2013) under grant agreement RI-283493. This work is supported in part by the grants SFB/TR9 of the Deutsche Forschungsgemeinschaft.

References

- [1] M. Lüscher, *Properties and uses of the Wilson flow in lattice QCD*, *JHEP* **1008** (2010) 071, [arXiv:1006.4518].
- [2] S. Lottini, Chiral behaviour of the pion decay constant in N_f =2 QCD, PoS LATTICE2013 (2013) 315, [arXiv:1311.3081].
- [3] **ALPHA Collaboration** Collaboration, S. Schaefer, R. Sommer, and F. Virotta, *Critical slowing down and error analysis in lattice QCD simulations*, *Nucl. Phys.* **B845** (2011) 93–119, [arXiv:1009.5228].
- [4] M. Lüscher, Topology of Lattice Gauge Fields, Commun.Math.Phys. 85 (1982) 39.
- [5] M. Lüscher and S. Schaefer, *Lattice QCD without topology barriers*, *JHEP* **1107** (2011) 036, [arXiv:1105.4749].
- [6] L. Giusti, M. Lüscher, P. Weisz, and H. Wittig, *Lattice QCD in the epsilon regime and random matrix theory*, *JHEP* **0311** (2003) 023, [hep-lat/0309189].
- [7] L. Del Debbio, L. Giusti, and C. Pica, *Topological susceptibility in the SU(3) gauge theory*, *Phys.Rev.Lett.* **94** (2005) 032003, [hep-th/0407052].
- [8] **MILC collaboration** Collaboration, A. Bazavov et al., *Topological susceptibility with the asqtad action*, *Phys.Rev.* **D81** (2010) 114501, [arXiv:1003.5695].
- [9] R. Sommer, Scale Setting in Lattice QCD, PoS LATTICE2013 (2013) 015.
- [10] S. Borsanyi, S. Durr, Z. Fodor, C. Hoelbling, S. D. Katz, et al., *High-precision scale setting in lattice QCD*, *JHEP* **1209** (2012) 010, [arXiv:1203.4469].
- [11] R. Sommer, A new way to set the energy scale in lattice gauge theories and its applications to the static force and α_s in SU(2) Yang-Mills theory, Nucl. Phys. **B411** (1994) 839–854, [hep-lat/9310022].
- [12] M. Lüscher, Future applications of the Yang-Mills gradient flow in lattice QCD, PoS LATTICE2013 (2013) 016, [arXiv:1308.5598].
- [13] M. Lüscher, S. Sint, R. Sommer, and P. Weisz, *Chiral symmetry and O(a) improvement in lattice QCD*, *Nucl. Phys.* **B478** (1996) 365–400, [hep-lat/9605038].
- [14] S. Sint and R. Sommer, *The Running coupling from the QCD Schrodinger functional: A One loop analysis*, *Nucl. Phys.* **B465** (1996) 71–98, [hep-lat/9508012].
- [15] P. Fritzsch, F. Knechtli, B. Leder, M. Marinkovic, S. Schaefer, et al., *The strange quark mass and Lambda parameter of two flavor QCD*, *Nucl.Phys.* **B865** (2012) 397–429, [arXiv:1205.5380].
- [16] **RBC Collaboration, UKQCD Collaboration** Collaboration, R. Arthur et al., *Domain Wall QCD with Near-Physical Pions*, *Phys.Rev.* **D87** (2013) 094514, [arXiv:1208.4412].
- [17] A. Bazavov, T. Bhattacharya, M. Cheng, C. DeTar, H. Ding, et al., *The chiral and deconfinement aspects of the QCD transition, Phys.Rev.* **D85** (2012) 054503, [arXiv:1111.1710].
- [18] R. Dowdall, C. Davies, G. Lepage, and C. McNeile, *Vus from pi and K decay constants in full lattice QCD with physical u, d, s and c quarks, Phys.Rev.* **D88** (2013) 074504, [arXiv:1303.1670].