2

9

10

11

## Acoustic scaling of anisotropic flow in shape-engineered events: implications for extraction of the specific shear viscosity of the quark gluon plasma

Roy A. Lacey,<sup>1,2,\*</sup> D. Reynolds,<sup>1</sup> A. Taranenko,<sup>1</sup> N. N. Ajitanand,<sup>1</sup>

J. M. Alexander,<sup>1</sup> Fu-Hu Liu,<sup>1,3</sup> Yi Gu,<sup>1</sup> and A. Mwai<sup>1</sup>

<sup>1</sup>Department of Chemistry, Stony Brook University,

Stony Brook, NY, 11794-3400, USA

<sup>2</sup>Department of Physics and Astronomy, Stony Brook University,

<sup>3</sup>Institute of Theoretical Physics, Shanxi University,

Taiyuan, Shanxi 030006, China

(Dated: July 30, 2018)

It is shown that the acoustic scaling patterns of anisotropic flow for different event shapes at a fixed collision centrality (shape-engineered events), provide robust constraints for the event-byevent fluctuations in the initial-state density distribution from ultrarelativistic heavy ion collisions. The empirical scaling parameters also provide a dual-path method for extracting the specific shear viscosity  $(\eta/s)_{QGP}$  of the quark-gluon plasma (QGP) produced in these collisions. A calibration of these scaling parameters via detailed viscous hydrodynamical model calculations, gives  $(\eta/s)_{QGP}$ estimates for the plasma produced in collisions of Au+Au ( $\sqrt{s_{NN}} = 0.2$  TeV) and Pb+Pb ( $\sqrt{s_{NN}} =$ 2.76 TeV). The estimates are insensitive to the initial-state geometry models considered.

PACS numbers: 25.75.-q, 12.38.Mh, 25.75.Ld, 24.10.Nz

Considerable attention has been given to the study of <sup>44</sup> <sup>14</sup> anisotropic flow measurements in heavy-ion collisions at  $_{45}$  ( $\eta/s$ )<sub>QGP</sub> have focused on: (i) the development of a 15 both the Relativistic Heavy Ion Collider (RHIC) and the 46 more constrained description of the fluctuating initial-<sup>16</sup> Large Hadron Collider (LHC) [1–14]. Recently, the at-  $_{47}$  state geometry [22], (ii) the combined analysis of  $v_2$  and 17 tack has focused on studies of initial state fluctuations  $48 v_3$  [18, 23, 24] and other higher order harmonics [11] and 18 and their role in the extraction of the specific shear vis- 49 (iii) a search for new constraints via "acoustic scaling"  $_{19}$  cosity (i.e. the ratio of shear viscosity to entropy density  $_{50}$  of  $v_n$  [25–27]. The latter two approaches [(ii) and (iii)]  $_{20} \eta/s$ ) of the quark-gluon plasma (QGP). These flow mea-  $_{51}$  utilize the prediction that the strength of the dissipative <sup>21</sup> surements are routinely quantified as a function of colli- <sup>52</sup> effects which influence the magnitude of  $v_n$  (cent), grow <sup>22</sup> sion centrality (cent) and particle transverse momentum <sup>53</sup> exponentially as  $n^2$  and  $1/\bar{R}$  [25, 26, 28];  $_{23}$   $p_{\rm T}$  by the Fourier coefficients  $v_n$ 

$$v_n(p_{\rm T}, \text{cent}) = \langle \cos[n(\phi - \Psi_{\rm n})] \rangle.$$
 (1)

24 Here  $\phi$  is the azimuthal angle of an emitted particle and 55 temperature and R is the initial-state transverse size of  $_{25} \Psi_n$  is the estimated azimuth of the *n*-th order event 56 the collision zone. Thus, a characteristic linear depen-<sup>26</sup> plane [15, 16]; brackets denote averaging over parti-<sup>27</sup> cles and events. The current measurements for charged <sub>28</sub> hadrons [17, 18] indicate significant odd and even  $v_n$  co-<sup>29</sup> efficients up to about the sixth harmonic.

30 The estimates of  $(\eta/s)_{\text{QGP}}$  from these  $v_n$  measurements have indicated a small value (i.e. 1-3 times the lower conjectured bound of  $1/4\pi$  [19]). Substantial theo-32 retical uncertainties have been assigned primarily to in-33 complete knowledge of the initial-state geometry and its 34 <sup>35</sup> associated event-by-event fluctuations. Indeed, an un-<sup>36</sup> certainty of  $\mathcal{O}(100\%)$  in the value of  $(\eta/s)_{\text{QGP}}$  extracted from  $v_2$  measurements at RHIC ( $\sqrt{s_{\text{NN}}} = 0.2 \text{ TeV}$ ) [5, 6],  $_{38}$  has been attributed to a  $\sim 20\%$  uncertainty in the the-<sup>39</sup> oretical estimates [20, 21] for the event-averaged initial 40 eccentricity  $\varepsilon_2$  of the collision zone. Here, it is important 72 various cuts on the full distribution of initial shapes [at <sup>41</sup> to note that a robust method of extraction should not de-<sup>42</sup> pend on the initial geometrical conditions since  $(\eta/s)_{\text{QGP}}$  <sup>74</sup> nitudes of  $\langle \varepsilon_n \rangle$ ,  $\langle \overline{R_n} \rangle$  and  $\langle v_n \rangle$ . Note however, that ac-<sup>43</sup> is only a property of the medium itself.

Recent attempts to reduce the uncertainty for

$$\frac{v_n(\text{cent})}{\varepsilon_n(\text{cent})} \propto \exp\left(-\beta \frac{n^2}{\bar{R}}\right), \quad \beta \sim \frac{4}{3} \frac{\eta}{Ts}, \quad (2)$$

<sup>54</sup> where  $\varepsilon_n$  is the *n*-th order eccentricity moment, T is the <sup>57</sup> dence of  $\ln(v_n/\varepsilon_n)$  on  $n^2$  and  $1/\bar{R}$  [cf. Eq. 2], with slopes <sup>58</sup>  $\beta' \propto (\eta/s)_{\text{QGP}}$  and  $\beta'' \propto (\eta/s)_{\text{QGP}}$  are to be expected.

These scaling patterns have indeed been validated and 59 <sup>60</sup> shown to give important constraints for the extraction <sub>61</sub> of  $(\eta/s)_{\rm QGP}$  from both RHIC  $(\sqrt{s_{\rm NN}} = 0.2 \text{ TeV})$  and  $_{63}$  LHC ( $\sqrt{s_{_{\rm NN}}} = 2.76$  TeV) data [25, 26]. Here, we explore 64 a more explicit constraint for initial-state shape fluctu- $_{65}$  ations, via scaling studies of  $v_n$  measurements obtained <sup>66</sup> for shape-engineered events, i.e. different event shapes at 67 a fixed centrality.

68 Such a constraint is derived from the expectation that <sup>69</sup> the event-by-event fluctuations in anisotropic flow, result <sup>70</sup> primarily from fluctuations in the size and shape (eccen-71 tricity) of the initial-state density distribution. Thus, <sup>73</sup> a given centrality], should result in changes in the mag-75 ceptable models for the initial-state fluctuations should

Stony Brook, NY, 11794-3800

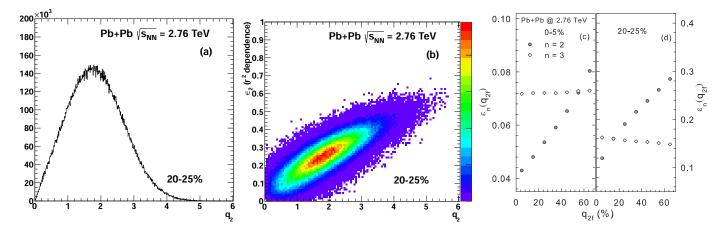


FIG. 1. (Color online) Calculated values for (a) the  $q_2$  distribution for 20-25% central events; (b)  $\varepsilon_2$  vs.  $q_2$  for 20-25% central events; (c)  $\varepsilon_{2,3}$  vs.  $q_{2f}$  for 0-5% central events; (d)  $\varepsilon_{2,3}$  vs.  $q_{2f}$  for 20-25% central events. The calculations were made for Pb+Pb collisions at  $\sqrt{s_{\rm NN}} = 2.76$  TeV with the MC-Glauber model.

<sup>76</sup> give  $\langle \varepsilon_n \rangle$  and  $\langle \bar{R}_n \rangle$  values each of which lead to acoustic 108 sen so as to give a sizable pseudo-rapidity gap  $(\Delta \eta_p)$  $\pi$  scaling of  $\langle v_n \rangle$  with little, if any, change in the slope pa- 109 between the particles in different subevents. For each <sup>78</sup> rameter  $\beta'(\beta'')$  for different event shape selections, i.e., <sup>110</sup> centrality,  $v_2(q_2)$  measurements were made for the full  $q_2$  $_{79} \beta' (\beta'') \propto (\eta/s)_{\text{QGP}}$  is a property of the medium, not the  $_{111}$  distribution  $[v_2(q_{2(\text{Avg.})})]$ , as well as for events with the <sup>80</sup> initial state geometry.

The  $q_n$  flow vector has been proposed [29] as a tool 113 of the  $q_2$  distribution. 81 82 to select different initial shapes from the distribution of <sup>83</sup> initial-state geometries at a fixed centrality;

$$Q_{n,x} = \sum_{i}^{M} \cos(n\phi_i); \ Q_{n,y} = \sum_{i}^{M} \sin(n\phi_i);$$
 (3)

$$q_n = Q_n / \sqrt{M},\tag{4}$$

<sup>85</sup> imuthal angles of the particles in the sub-event used to <sup>122</sup> in Refs. [31], [32] and [33] respectively.  $_{86}$  determine  $q_n$ . We use this technique for model-based <sup>87</sup> evaluations of  $\varepsilon_2(q_2, \text{cent})$  and  $\bar{R}(q_2, \text{cent})$  to perform val-<sup>88</sup> idation tests for acoustic scaling of recent  $v_2(q_2, \text{cent})$ <sup>89</sup> measurements, as well as to determine if  $\beta''$  is indepen-<sup>90</sup> dent of event shape. We use the acoustic scaling patterns, <sup>91</sup> indicated in the results of  $q_n$ -averaged viscous hydro-<sup>92</sup> dynamical calculations [30], to calibrate  $\beta'$  and  $\beta''$  and <sup>93</sup> make estimates of  $(\eta/s)_{OGP}$  for the plasma produced in <sup>94</sup> Au+Au and Pb+Pb collisions at RHIC and the LHC respectively. 95

The data employed in this work are taken from mea-96 surements by the ALICE and CMS collaborations for 97 Pb+Pb collisions at  $\sqrt{s_{NN}} = 2.76$  TeV [31, 32], as well 98 as measurements by the STAR collaboration for  $\mathrm{Au}{+}\mathrm{Au}$ 99 collisions at  $\sqrt{s_{NN}} = 200$  GeV [7, 33]. The ALICE measurements [31] exploit a three subevents technique 101 to evaluate  $v_2(q_2, \text{cent})$ , where the first subevent SE<sub>1</sub> is 102 used to determine  $q_2$ , and the particles in the second 103 104 subevent SE<sub>2</sub> are used to evaluate  $v_2(q_2, \text{cent})$  relative to 105 the  $\Psi_2$  event plane determined from the particles in the 142 <sup>106</sup> third subevent SE<sub>3</sub>. To suppress non-flow correlations, <sup>143</sup> 20-25% central MC-Glauber events for Pb+Pb collisions. 107 the detector subsystems used to select SE<sub>1,2,3</sub> were cho- 144 The relatively broad distribution reflects the effects of

<sup>112</sup> 10% lowest  $[v_2(q_{2(\text{Lo})})]$  and 5% highest  $[v_2(q_{2(\text{Hi})})]$  values

114 The CMS [30] and STAR [33]  $v_n$  (cent) measurements 115 for n = 2 - 6 (CMS) and n = 2 (STAR) were selected <sup>116</sup> to ensure compatibility with the viscous hydrodynamical ) 117 calculations discussed below. An explicit selection on <sup>118</sup>  $q_n$  was not used for these measurements; instead, they <sup>119</sup> were averaged over the respective  $q_n$  distributions to give  $v_n(q_{n(Avg.)}, \text{cent}) \equiv v_n(\text{cent})$ . The systematic errors for <sup>84</sup> where M is the particle multiplicity and  $\phi_i$  are the az- 121 the ALICE, CMS and STAR measurements are reported

> Monte Carlo versions were used for (a) the Glauber <sup>124</sup> (MC-Glauber) [34] and (b) Kharzeev-Levin-Nardi [21, 125 35, 36] (MC-KLN) models for fluctuating initial condi-126 tions. Each was used to compute the number of par-<sup>127</sup> ticipants N<sub>part</sub>(cent),  $q_n$ (cent),  $\varepsilon_n$ (cent) [with weight  $_{128} \omega(\mathbf{r}_{\perp}) = \mathbf{r}_{\perp}^{n}$  and  $\bar{R}_{n}$  (cent) from the two-dimensional 129 profile of the density of sources in the transverse plane 130  $\rho_s(\mathbf{r}_{\perp})$  [23], where  $1/\bar{R}_2 = \sqrt{(1/\sigma_x^2 + 1/\sigma_y^2)}$ , with  $\sigma_x$ 131 and  $\sigma_y$  the respective root-mean-square widths of the 132 density distributions. Computations for these initial-133 state geometric quantities were also made for 5% and <sup>134</sup> 10% increments in  $q_n$ , from the lowest  $(q_{n(Lo)})$  to the <sup>135</sup> highest  $(q_{n(\text{Hi})})$  values of the  $q_n$  distribution. The com-<sup>136</sup> putations were performed for both Au+Au ( $\sqrt{s_{NN}} = 0.2$ <sup>137</sup> TeV) and Pb+Pb ( $\sqrt{s_{NN}} = 2.76$  TeV) collisions. From 138 variations of the MC-Glauber and MC-KLN model pa-<sup>139</sup> rameters, a systematic uncertainty of 2-3% was obtained 140 for  $\overline{R}$  and  $\varepsilon$  (respectively).

Figure 1(a) shows a representative  $q_2$  distribution for

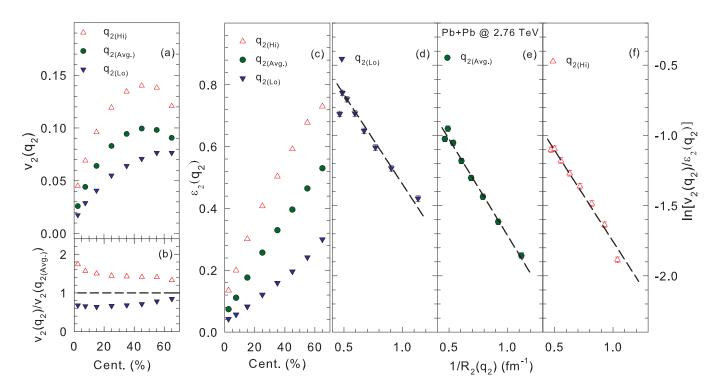


FIG. 2. (a) (Color online) Centrality dependence of  $v_2(q_{2(Lo)})$ ,  $v_2(q_{2(Avg.)})$  and  $v_2(q_{2(Hi)})$  [31] for 0 < cent < 70% for Pb+Pb collisions at  $\sqrt{s_{\rm NN}} = 2.76$  TeV. (b) Centrality dependence of the ratios  $v_2(q_{2(\rm Lo)})/v_2(q_{2(\rm Avg.)})$  and  $v_2(q_{2(\rm Hi}))/v_2(q_{2(\rm Avg.)})$ . (c) Centrality dependence of  $\varepsilon_2(q_{2(\text{Lo})})$ ,  $\varepsilon_2(q_{2(\text{Avg.})})$  and  $\varepsilon_2(q_{2(\text{Hi})})$ , evaluated with the MC-Glauber model. (d)  $\ln[v_2(q_2)/\varepsilon_2(q_2)]$  vs.  $1/\bar{R}_2(q_2)$  for  $q_{2(\text{Lo})}$ . (e) same as (d) but for  $q_{2(\text{Avg.})}$ . (f) same as (d) but for  $q_{2(\text{Hi})}$ .

 $_{145}$  sizable event-by-event fluctuations convoluted with sta- $_{172}$  (higher) values of  $v_2(q_2, \text{cent})$  for  $q_2$  values lower (higher) <sup>146</sup> tistical fluctuations due to finite particle number. Quali- <sup>173</sup> than  $q_{2(Avg.)}$ . 147 <sup>148</sup> tralities and for other harmonics. These  $q_n$  distributions <sup>175</sup> two) between  $v_2(q_{2(\text{Hi})}, \text{cent})$  and  $v_2(q_{2(\text{Lo})}, \text{cent})$ , as il-149 150 ther detailed selections on the event shape. 151

152 <sup>153</sup> Fig. 1(b), which shows a strong correlation between  $\varepsilon_2$  <sup>100</sup> sured magnitudes for  $v_2(q_{2(Lo)}, \text{cent}), v_2(q_{2(Avg.)}, \text{cent})$  $_{154}$  and  $q_2$  for 20-25% central Pb+Pb events. Similar trends  $_{181}$  and  $v_2(q_{2(\text{Hi})}, \text{cent})$ , are driven by the corresponding dif-<sup>156</sup> monics. Figs. 1(c) and (d) show the dependence of  $\varepsilon_2$  and <sup>183</sup>  $\varepsilon_2(q_{2(Avg.)}, \text{cent})$  and  $\varepsilon_2(q_{2(Hi)}, \text{cent})$ .  $_{157} \varepsilon_3$  on  $q_{2f}$  for two centrality selections as indicated. For 158 central collisions (0-5%),  $\varepsilon_2(q_{2f})$  and  $\varepsilon_3(q_{2f})$  both show  $v_2(q_{2(Lo)}, cent)$ ,  $v_2(q_{2(Avg.)}, cent)$  and  $v_2(q_{2(Hi)}, cent)$  all  $_{159}$  an increase with  $q_{2f}$ , albeit with a much stronger depen- $_{186}$  show an increase from central to mid-central colli-160 dence for  $\varepsilon_2(q_{2f})$ . This increase is expected to lead to a 187 sions, as would be expected from an increase in corresponding increase of  $v_2(q_{2f})$  and  $v_3(q_{2f})$  with  $q_{2f}$ . 161

162 163 <sup>164</sup> a decrease with  $q_{2f}$ , suggesting that a characteristic in-<sup>191</sup>  $v_2(q_{2(Avg.)}, cent)$  and  $v_2(q_{2(Hi)}, cent)$  contrasts with the is signature in future  $v_3(q_2)$  measurements for central and  $_{193}$  and  $\varepsilon_2(q_{2(\text{Hi})}, \text{cent})$ , suggesting that the viscous effects mid-central collisions. 167

168 <sup>169</sup> of the shape-engineered measurements of  $v_2(q_{2(Lo)}, \text{cent})$ , <sup>196</sup> and  $v_2(q_{2(Hi)}, \text{cent})$ . This is confirmed by the symbols  $v_2(q_{2(Aye.)}, \text{cent})$  and  $v_2(q_{2(Hi)}, \text{cent})$  reported in Ref. [31]. 197 and dashed curves in Figs. 2(d) - (f) which validates <sup>171</sup> They show that this event-shape selection leads to lower <sup>198</sup> the expected linear dependence of  $\ln[v_2(q_2)/\varepsilon_2(q_2)]$  on

They also show that such selections tatively similar distributions were obtained for other cen- 174 can lead to a sizable difference (more than a factor of were partitioned into the 5% and 10% increments  $q_{nf}$  <sup>176</sup> lustrated in Fig. 2(b). Strikingly similar differences [from the lowest to the highest values] and used for fur- 177 can be observed in Fig. 2(c) for the MC-Glauber re-<sup>178</sup> sults shown for  $\varepsilon_2(q_{2(Lo)}, \text{cent}), \ \varepsilon_2(q_{2(Avg.)}, \text{cent})$  and The effectiveness of such selections is illustrated in  $r_2 \varepsilon_2(q_{2(\text{Hi})}, \text{cent})$ . They suggest that differences in the meawere obtained for other centrality cuts and for other har- 182 ferences in the calculated magnitudes for  $\varepsilon_2(q_{2(Lo)}, cent)$ ,

184 The shape-selected measurements in Fig. 2(a) for <sup>188</sup>  $\varepsilon_2(q_{2(\text{Lo})}, \text{cent}), \varepsilon_2(q_{2(\text{Avg.})}, \text{cent}) \text{ and } \varepsilon_2(q_{2(\text{Hi})}, \text{cent}) \text{ over}$ Fig. 1(d) indicates a similar increase of  $\varepsilon_2(q_{2f})$  with  $q_{2f}$  189 the same centrality range [cf. Fig. 2(c)]. For cent  $\gtrsim$ for 20-25% central collisions. However,  $\varepsilon_3(q_{2f})$  indicates  $_{190}$  45% however, the decreasing trends for  $v_2(q_{2(Lo)}, \text{cent})$ , version of the dependence of  $v_3(q_2)$  is to be expected as a  $_{192}$  increasing trends for  $\varepsilon_2(q_{2(Lo)}, \text{cent}), \ \varepsilon_2(q_{2(Avg.)}, \text{cent})$ <sup>194</sup> due to the smaller systems produced in peripheral colli-Figure 2(a) shows the centrality dependence for one set 195 sions, serve to suppress  $v_2(q_{2(Lo)}, \text{cent}), v_2(q_{2(Avg.)}, \text{cent})$ 

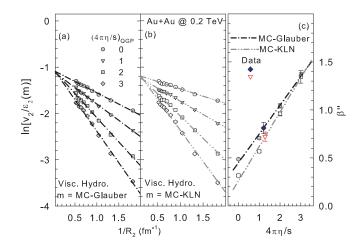


FIG. 3. (Color online)  $\ln[v_2/\varepsilon_2]$  vs.  $1/\bar{R}_2$  for viscous hydrodynamical calculations [30] for Au+Au collisions at  $\sqrt{s_{_{\rm NN}}}=$ 0.2 TeV with (a) MC-Glauber initial-state geometries and (b) MC-KLN initial-state geometries; the dashed-dot and the dotted-dashed curves represent linear fits. Results are shown for several values of  $4\pi\eta/s$  as indicated. (c) Calibration curve for  $\beta''$  vs.  $4\pi\eta/s$ ; the  $\beta''$  values are obtained from the slopes of the curves shown in (a) and (b). The indicated data points are obtained from a linear fit to  $\ln[v_2/\varepsilon_2]$  vs.  $1/\bar{R}_2$  for the STAR Au+Au data at  $\sqrt{s_{\text{NN}}} = 0.2 \text{ TeV} [7, 33]$ 

200 The dashed curves, which indicate a similar slope value 232  $\varepsilon_2$  and  $\overline{R}_2$  values obtained from the MC-Glauber and  $_{201}$  ( $\beta'' \sim 1.3 \pm 0.07$ ) for each of the scaling curves in  $_{233}$  MC-KLN models respectively. The filled diamond and 202 Figs. 2(d) - (f), provide an invaluable model constraint 234 the open triangle in Fig. 3(c), represent the slopes ex-203 for the event-by-event fluctuations in the initial-state 235 tracted from the respective scaling plots for MC-Glauber 204 density distribution, as well as for robust estimates of 236 and MC-KLN initial conditions; a comparison to the re-205  $\eta/s$ .

207  $_{208}$  also exhibited in the results of  $q_n$ -averaged viscous hydro- $_{239}$  collisions. Here, it is noteworthy that our extraction pro-209 dynamical calculations [30] as demonstrated in Figs. 3(a) 240 cedure leads to an estimate which is basically insensitive 210 and (b) and Fig. 4(a). The scaled results, which are 241 to the choice of the MC-Glauber or MC-KLN initial-state <sup>211</sup> shown for several values of  $4\pi\eta/s$  in each case, exhibit <sup>243</sup> geometry. <sup>212</sup> the expected linear dependence of  $\ln(v_n/\varepsilon_n)$  on  $1/\bar{R}$  for <sup>244</sup> <sup>213</sup> both MC-Glauber (Figs. 3(a)) and MC-KLN (Figs. 3(b)) <sup>245</sup> in Fig. 4(c), represent the calibration curve for  $\beta'$  vs. 214 initial conditions, as well as the expected linear depen- 246  $4\pi\eta/s$ , obtained from the linear fits (dashed curves) 215 dence of  $\ln(v_n/\varepsilon_n)$  on  $n^2$  (Fig. 4(a)). They also give a 247 to the viscous hydrodynamical calculations shown in  $_{216}$  clear indication that the slopes of these curves are sensi- $_{246}$  Fig. 4(a). Fig. 4(b) shows the expected linear depen-217 218 219

220 221 lations shown in Figs. 3(a) and (b). The filled circles and  ${}^{254}$  2.2  $\pm$  0.2 for the plasma created in LHC collisions. 223 224 225 227 dot-dot-dashed curve, represent the slope parameters ob- 259 sible model-driven calibration uncertainties, our method 228 tained from linear fits to the viscous hydrodynamical re- 260 benefits from the implicit constraint for the event-by-

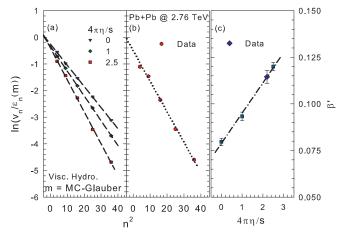


FIG. 4. (Color online) (a)  $\ln(v_n/\varepsilon_n)$  vs.  $n^2$  from viscous hydrodynamical calculations [30] for three values of specific shear viscosity as indicated. (b)  $\ln(v_n/\varepsilon_n)$  vs.  $n^2$  for Pb+Pb data. The  $p_T$ -integrated  $v_n$  results in (a) and (b) are for 0.2%central Pb+Pb collisions at  $\sqrt{s_{NN}} = 2.76$  TeV [30]; the curves are linear fits. (c) Calibration curve for  $\beta'$  vs.  $4\pi\eta/s$ ; the  $\beta'$ values are obtained from the slopes of the curves shown in (a). The indicated data point is obtained from a linear fit to the scaled data shown in (b).

<sup>230</sup> The STAR  $v_2$ (cent) data for Au+Au collisions, also show <sup>199</sup>  $1/R_2(q_2)$  (cf. Eq. 2) for the data shown in Fig. 2(a). <sup>231</sup> the expected linear dependence of  $\ln(v_2/\varepsilon_2)$  on  $1/\bar{R_2}$  for  $_{237}$  spective calibration curves in Fig. 3(c), gives the estimate The acoustic scaling patterns summarized in Eq. 2 are  $_{238}$   $\langle 4\pi\eta/s \rangle_{\rm QGP} \sim 1.3 \pm 0.2$  for the plasma created in RHIC

The solid squares and the associated dashed-dot curve tive to the magnitude of  $4\pi\eta/s$ . Therefore, we use them <sup>249</sup> dence of  $\ln(v_n/\epsilon_n)$  on  $n^2$  for CMS Pb+Pb data [30] scaled to calibrate  $\beta''$  and  $\beta'$  to obtain estimates for  $(4\pi\eta/s)_{QGP}$  250 with same  $\varepsilon_n$  values employed in Fig. 4(a). The slope for the plasma produced in RHIC and LHC collisions. 251 extracted from Fig. 4(b) is indicated by the solid blue Figure 3(c) shows the calibration curves for  $\beta''$  vs. 252 diamond shown in Fig. 4(c); a comparison with the the  $4\pi\eta/s$ , obtained from the viscous hydrodynamical calcu- 253 calibration curve gives the the estimate  $\langle 4\pi\eta/s \rangle_{\rm QGP} \sim$ 

the associated dot-dashed curve, represent the slope pa- 255 The  $\langle 4\pi\eta/s \rangle_{\rm OGP}$  estimates for the plasma produced rameters ( $\beta''$ ) obtained from linear fits to the viscous hy-  $_{256}$  in RHIC and LHC collisions are in reasonable agreement drodynamical results for MC-Glauber initial conditions  $_{257}$  with recent  $\langle \eta/s \rangle$  estimates [11, 26, 36–38]. While further shown in Fig. 3(a). The open squares and the associated <sup>258</sup> calculations will undoubtedly be required to reduce pos-229 sults for MC-KLN initial conditions shown in Fig. 3(b). 261 event fluctuations in the initial-state density distribution, 262 as well as its lack of sensitivity to the initial-state models 318 <sup>263</sup> employed in our analysis. 319

In summary, we have presented a detailed phenomeno-264 <sup>265</sup> logical exploration of a new constraint for initial-state 266 fluctuations, via scaling studies of  $v_2$  measurements ob-267 tained for shape-engineered events. We find acoustic 324 <sup>268</sup> scaling patterns for shape-selected events (via  $q_{2(Lo)}$ ),  $_{269} q_{2(Avg.)}$  and  $q_{2(Hi)}$ ) which provide robust constraints for  $_{270}^{270}$  the event-by-event fluctuations in the initial-state density  $_{328}^{327}$ 271 distribution, as well as methodology with two consistent 329 <sup>272</sup> paths for estimating  $(\eta/s)_{QGP}$  of the QGP produced in <sup>330</sup> [10] 273 Au+Au and Pb+Pb collisions at RHIC and the LHC. 331  $_{274}$  A calibration of the method with  $q_2$ -averaged viscous  $_{332}$  $_{\rm 275}$  hydrodynamical model calculations, gives estimates for  $_{\rm 333}$  [11] B.  $_{\rm 276}~(4\pi\eta/s)_{\rm QGP}$  of  $1.3\pm0.2$  and  $2.2\pm0.2,$  for the plasma  $^{\rm 334}$ 277 produced in Au+Au ( $\sqrt{s_{NN}} = 0.2$  TeV) and Pb+Pb  $_{278}$  ( $\sqrt{s_{NN}} = 2.76$  TeV) collisions (respectively). These val-  $_{337}$  [12] H. 279 ues are insensitive to the initial-state geometry models 338 280 employed.

Acknowledgments This research is supported by the 281 282 US DOE under contract DE-FG02-87ER40331.A008.

- E-mail: Roy.Lacey@Stonybrook.edu 283
- Phys.Rev. C68, 034913 (2003), [1] D. Teaney, 284 arXiv:nucl-th/0301099 [nucl-th]. 285
- [2] R. A. Lacey and A. Taranenko, PoS CFRNC2006, 021 350 286 (2006), arXiv:nucl-ex/0610029 [nucl-ex]. 287

[3] R. A. Lacey, N. Ajitanand, J. Alexander, P. Chung, 352 288 W. Holzmann, et al., Phys.Rev.Lett. 98, 092301 (2007), 353 289 arXiv:nucl-ex/0609025 [nucl-ex]; Adare 354 290 Α. (PHENIX Collaboration), 355 [17] al. 291 et. Phys.Rev.Lett. 98, 172301 (2007), 292 arXiv:nucl-ex/0611018 [nucl-ex]; H.-J. Drescher, 357 [18] A. 293 Dumitru, С. Gombeaud, J.-Y. 358 Α. and 294 Phys.Rev. C76, 024905 (2007), 359 Ollitrault, 295 arXiv:0704.3553 [nucl-th]; Κ. Dusling and 360 296 D. Teaney, Phys.Rev. C77, 034905 (2008), 361 297 arXiv:0710.5932 [nucl-th]; Z. Xu, C. Greiner, 362 298 and H. Stocker, Phys.Rev.Lett. 101, 082302 (2008), 363 299 arXiv:0711.0961 [nucl-th]; D. Molnar and P. Huovinen, 364 300 J.Phys. G35, 104125 (2008), arXiv:0806.1367 [nucl-th]; <sup>365</sup> 301 R. A. Lacey, A. Taranenko, and R. Wei, (2009), 366 302 arXiv:0905.4368 [nucl-ex]; K. Dusling, G. D. Moore, 367 [19] P. 303 Phys.Rev. C81, 034907 (2010), 368 D. Teaney, 304 and arXiv:0909.0754 [nucl-th]; Α. Chaudhuri, 369 305 J.Phys. G37, 075011 (2010), arXiv:0910.0979 [nucl-th]; 370 [20] 306 R. A. Lacey, A. Taranenko, R. Wei, N. Ajitanand, 371 307 J. Alexander, et al., Phys.Rev. C82, 034910 (2010), 372 308 arXiv:1005.4979 [nucl-ex]. 309 Romatschke U. [4] P. and Romatschke, 374 310 Phys.Rev.Lett. 99, 172301 (2007), 311

- 375 arXiv:0706.1522 [nucl-th]. 376 312
- [5]Luzum Ρ. Romatschke, М. and 377 313 Phys.Rev. C78, 034915 (2008), 314 378 arXiv:0804.4015 [nucl-th]; Phys.Rev.Lett. 103, 262302 (2009), 315
- arXiv:0901.4588 [nucl-th]. 316 [6] H. Song, S. A. Bass, U. Heinz, T. Hirano, 381 317

Κ. Aamodt (ALICE Collabora-|7|et al. tion), Phys.Rev.Lett. 105, 252302 (2010), arXiv:1011.3914 [nucl-ex]; М. Luzum, Phys.Rev. C83, 044911 (2011), arXiv:1011.5173 [nucl-th].

320

321

322

325

326

- [8] R. A. Lacey, A. Taranenko, N. Ajitanand, and Phys.Rev. C83, 031901 (2011), J. Alexander, arXiv:1011.6328 [nucl-ex].
- P. Bozek, M. Chojnacki, W. Florkowski, and B. Tomasik, [9] Phys.Lett. B694, 238 (2010), arXiv:1007.2294 [nucl-th].
- Hirano, Huovinen. Т. Ρ. and Υ. Nara, Phys.Rev. C83, 021902 (2011), arXiv:1010.6222 [nucl-th].
- Schenke, S. Jeon. and С. Gale, Phys.Rev.Lett. 106, 042301 (2011), arXiv:1009.3244 [hep-ph]; Phys.Lett. **B702**, 59 (2011), arXiv:1102.0575 [hep-ph].
- Song, S. Α. Bass, and Phys.Rev. C83, 054912 (2011), U. Heinz, arXiv:1103.2380 [nucl-th]; C. Shen, U. Heinz, P. Huovi-339 and H. Song, Phys.Rev. C82, 054904 (2010), nen. 340 arXiv:1010.1856 [nucl-th]; F. 341 G. Gardim. Grassi, 342 F. М. Luzum, and J.-Y. Olli-Phys.Rev.Lett. 109, 202302 (2012), trault, 343 arXiv:1203.2882 [nucl-th]. 344
- [13] H. Niemi, G. Denicol, P. Huovinen, E. Mol-345 nar, and D. Rischke, Phys.Rev. C86, 014909 (2012), 346 arXiv:1203.2452 [nucl-th]. 347
- 348 [14] G.-Y. Qin, H. Petersen, S. A. Bass, and B. Muller. Phys.Rev. C82, 064903 (2010), 349 arXiv:1009.1847 [nucl-th].
- <sup>351</sup> [15] J.-Y. Ollitrault, Phys. Rev. **D46**, 229 (1992).
  - [16]Α. Adare (PHENIX). etal. Phys. Rev. Lett. 105, 062301 (2010), arXiv:1003.5586 [nucl-ex].
- (PHENIX Collaboration), R. Lacey J.Phys. G38, 124048 (2011), arXiv:1108.0457 [nucl-ex]. 356
  - (PHENIX Collabora-Adare et al. Phys.Rev.Lett. 107, 252301 (2011), tion), arXiv:1105.3928 [nucl-ex]; K. Aamodt et al. (AL-ICE Collaboration), Phys.Rev.Lett. 107, 032301 (2011), arXiv:1105.3865 [nucl-ex]; G. Aad et al. (ATLAS Collaboration). Phys.Rev. C86, 014907 (2012), arXiv:1203.3087 [hep-ex]; Р. Sorensen (STAR Collaboration), J.Phys. G38, 124029 (2011), arXiv:1110.0737 [nucl-ex]; S. Sanders (CMS Collaboration), PoS QNP2012, 148 (2012).
  - Kovtun, D. Son. and A. Starinets. Phys.Rev.Lett. 94, 111601 (2005), arXiv:hep-th/0405231 [hep-th].
  - T. Hirano, U. W. Heinz, D. Kharzeev, R. Lacey, and Υ. Nara, Phys.Lett. B636, 299 (2006), arXiv:nucl-th/0511046 [nucl-th].
- 373 [21] H.-J. Drescher. Α. Dumitru, A. Havashigaki. Nara, Phys.Rev. C74, 044905 (2006). Y. and arXiv:nucl-th/0605012 [nucl-th]; H.-J. Drescher Phys.Rev. C76, 041903 (2007), and Υ. Nara, arXiv:0707.0249 [nucl-th]; Z. Qiu and U. W. Heinz, Phys.Rev. C84, 024911 (2011), arXiv:1104.0650 [nucl-th].
- 380 [22] В. Schenke, Ρ. Tribedy, and R. Venugopalan, Phys.Rev.Lett. 108, 252301 (2012),

382 arXiv:1202.6646 [nucl-th].

- R. A. Lacey, R. Wei, N. Ajitanand, and 407
   A. Taranenko, Phys.Rev. C83, 044902 (2011), 408
- arXiv:1009.5230 [nucl-ex];
   R. Snellings, 409
   J.Phys. G38, 124013 (2011), arXiv:1106.6284 [nucl-ex]. 410
- 387 [24] C. Shen, S. A. Bass, T. Hirano, P. Huovi- 411
- <sup>388</sup> nen, Z. Qiu, et al., J.Phys. **G38**, 124045 (2011), <sub>412</sub> [33] J.
- 389 arXiv:1106.6350 [nucl-th]; Z. Qiu and 413
- U. Heinz, AIP Conf.Proc. 1441, 774 (2012), 414
   arXiv:1108.1714 [nucl-th]. 415
- <sup>392</sup> [25] R. A. Lacey, Y. Gu, X. Gong, D. Reynolds, N. Ajitanand, <sup>416</sup>
   <sup>393</sup> et al., (2013), arXiv:1301.0165 [nucl-ex]. 417
- <sup>394</sup> [26] R. A. Lacey, A. Taranenko, N. Ajitanand, and J. Alexan-<sup>418</sup> [35] der, (2011), arXiv:1105.3782 [nucl-ex]. <sup>419</sup>
- <sup>396</sup> [27] R. A. Lacey, A. Taranenko, J. Jia, D. Reynolds, N. Aji-<sup>420</sup> tanand, et al., (2013), arXiv:1305.3341 [nucl-ex]. <sup>421</sup>
- 398
   [28]
   E.
   Shuryak
   and
   I.
   Zahed,
   (2013), 422
   423

   399
   arXiv:1301.4470 [hep-ph].
   423
   423
   423
   423
   423
   423
   423
   423
   423
   423
   423
   423
   423
   423
   423
   423
   423
   423
   423
   423
   423
   423
   423
   423
   423
   423
   423
   423
   423
   423
   423
   423
   423
   423
   423
   423
   423
   423
   423
   423
   423
   423
   423
   423
   423
   423
   423
   423
   423
   423
   423
   423
   423
   423
   423
   423
   423
   423
   423
   423
   423
   423
   423
   423
   423
   423
   423
   423
   423
   423
   423
   423
   423
   423
   423
   423
   423
   423
   423
   423
   423
   423
   423
- 400 [29] J. Schukraft, A. Timmins, and S. A. Voloshin, 424
- 401 Phys.Lett. **B719**, 394 (2013), arXiv:1208.4563 [nucl-ex]. 425 [37]
- 402 [30] H. Song, S. A. Bass, U. Heinz, T. Hirano, 426
- 403 and C. Shen, Phys.Rev. C83, 054910 (2011), 427 [38]
- 404 arXiv:1101.4638 [nucl-th]; See Fig. 14 in CMS PAS 428 405 HIN-12-011.

- 406 [31] A. Dobrin (ALICE Collaboration),
   407 Nucl.Phys. A904-905, 455c (2013),
  - arXiv:1211.5348 [nucl-ex].
  - [32] S. Chatrchyan <u>et al.</u> (CMS Collaboration), <u>Phys.Rev.</u> C87, 014902 (2013), arXiv:1204.1409 [nucl-ex].
  - [33] J. Adams <u>et al.</u> (STAR Collaboration), <u>Phys.Rev. C72</u>, 014904 (2005), arXiv:nucl-ex/0409033 [nucl-ex].
- <sup>415</sup> [34] M. L. Miller, K. Reygers, S. J. Sanders, and P. Steinberg,
   <sup>416</sup> Ann. Rev. Nucl. Part. Sci. 57, 205 (2007); B. Alver
   <sup>417</sup> et al., Phys. Rev. Lett. 98, 242302 (2007).
- 418 [35] D. Kharzeev and M. Nardi, 419 Phys.Lett. **B507**, 121 (2001),
  - arXiv:nucl-th/0012025 [nucl-th].
- 421 [36] T. Lappi and R. Venugopalan,
   422 Phys. Rev. C74, 054905 (2006); B. Schenke,
   423 S. Jeon, and C. Gale, Phys.Rev. C85, 024901 (2012),
   424 arXiv:1109.6289 [hep-ph].
  - [37] C. Gale, S. Jeon, B. Schenke, P. Tribedy, and R. Venugopalan, (2012), arXiv:1210.5144 [hep-ph].
  - [38] Z. Qiu, C. Shen, and U. Heinz, Phys.Lett. B707, 151 (2012), arXiv:1110.3033 [nucl-th].