# Search for anomalous production of events with same-sign dileptons and b jets in 14.3 fb<sup>-1</sup> of pp collisions at $\sqrt{s} = 8$ TeV with the ATLAS detector

#### XIAOWEN LEI

Department of Physics University of Arizona, Tucson, AZ, USA

A search is presented for exotic processes that result in final states containing jets including at least one *b* jet, sizable missing transverse momentum, and a pair of leptons with the same electric charge. Using a sample of 14.3 fb<sup>-1</sup> of *pp* collisions at  $\sqrt{s} = 8$  TeV recorded by the ATLAS detector at the Large Hadron Collider, no significant excess of events over the background expectation is observed. This observation is interpreted as constraining several signal hypotheses beyond the Standard Model and limits are set at 95% confidence level on relevant parameters of the signal hypotheses.

#### PRESENTED AT

DPF 2013

The Meeting of the American Physical Society Division of Particles and Fields Santa Cruz, California, August 13–17, 2013

# 1 Introduction

The Standard Model (SM) has been repeatedly confirmed experimentally. Nonetheless there appears to be a need for physics beyond the SM at about the weak scale, with additional features that explain the presence of dark matter in the universe, and provide a mechanism to naturally stabilize the Higgs boson mass. This note reports on a search for new physics resulting in isolated high- $p_T$  lepton pairs with the same electric charge and b jets. This is a promising search channel since the SM yields of such events are small, and several types of new physics may contribute. The analysis is described in detail in [1].

Among the models that predict enhanced same-sign lepton production are those that postulate the existence of a fourth generation of chiral quarks, the existence of vector-like quarks (VLQ), production of two positively-charged top quarks, and an enhancement of the four top quark production cross section. We use a common data sample to search for each of these signatures, and optimise the event selection criteria for each signal model.

This analysis studies the chiral fourth generation quark with charge -1/3, called the b' [2]. There are several possible varieties of VLQ. This analysis studies those with the same electric charge as the SM b and t quarks, called the B and T. It is assumed for this analysis that VLQ decay predominantly to third-generation SM quarks. The branching fractions to each allowed final state are model-dependent. As a reference we will use the branching ratios naturally occurring in models where the B and Texist as singlets or doublets [3].

The same-sign top pair production can be described by an effective four-fermion contact interaction, with separate operators for the different initial-state chiralities [2]. The four top quarks production can generically be described in terms of a fourfermion contact interaction with coupling strength  $C/\Lambda^2$  [4]. Two specific models are also considered. The first is solven pair production, where solvens are color-adjoint scalars. The second model is one with two universal extra dimensions under the real projective plane geometry (2UED/RPP) [5]. This model predicts the pair production of Kaluza-Klein excitations of the photon with mass  $\sqrt{2}m_{KK}$ .

### 2 Data and Monte Carlo Simulation

The data used were recorded by the ATLAS detector [6] at the LHC pp collider operating at  $\sqrt{s} = 8$  TeV between April and October 2012, and correspond to an integrated luminosity of 14.3 fb<sup>-1</sup>. Signal and some background sources were modelled using Monte Carlo (MC) simulations. The remaining background sources are determined from the data, as described in Section 4.

## **3** Event selection

The final state considered in this search requires the presence of exactly two isolated leptons \* in the event, with the same electric charge. In addition, two or more jets are required, at least one of which is consistent with being a b jet, and sizable missing transverse momentum ( $E_{\rm T}^{\rm miss}$ ). Other event selection criteria include at least one good primary vertex and passing either an electron or muon trigger. Data events are also required to be from a run where the detector performance is known to be good.

Depending on the flavour of the leptons the event is identified as an ee,  $e\mu$ , or  $\mu\mu$ candidate. If the same-sign leptons are of the same flavour, their invariant mass  $m_{\ell\ell}$ is required to be > 15 GeV and to satisfy  $|m_{\ell\ell} - m_Z| > 10$  GeV. This rejects events from a resonance where the charge of one lepton is misidentified. Finally, the scalar sum of all jet and lepton  $p_{\rm T}$ 's  $(H_{\rm T})$  is required to be > 550 GeV. These basic selection criteria are applied to all searches; some of them are tightened when optimising the selection for each signal model (see Section 6).

#### 4 Background Estimation

Backgrounds arise from two distinct sources: SM processes that result in the same final-state objects as the signal, and instrumental backgrounds where objects are misidentified or misreconstructed such that they appear to have the same final state. The former category is estimated using MC simulation. The latter category can be further separated into two categories: i) events that contain two leptons of opposite charge, where one of the charges is mismeasured and ii) events where one or more jets are misidentified as leptons.

To estimate the number of events with misidentified leptons (fakes), we begin by relaxing the lepton identification criteria to form a *loose* sample. Single lepton events were used to measure the efficiencies r and f for real and fake leptons selected using the loose criteria to also satisfy the standard (or *tight*) criteria. The estimated number of events with misidentified leptons in the selected sample is then estimated using a matrix method with a four-by-four matrix. Care must be taken in applying the procedure to muons, since the difference between the tight and loose criteria for muons is only in the isolation requirement, and the trigger used for low- $p_{\rm T}$  muons also requires isolation. This is addressed by requiring low- $p_{\rm T}$  muons in the loose sample to satisfy isolation criteria similar to those applied in the trigger, and to apply different values of r and f for muons that require this isolation.

Charge misidentification is negligible for muons due to the presence of the muon system. For electrons, the rate of charge mismeasurement ( $\varepsilon$ ) is first calculated from

<sup>\*</sup>Only electrons and muons are considered in the search. Tau leptons are not explicitly reconstructed, but electrons and muons from tau decay may enter the selected samples.

a sample of  $Z \to ee$  events. The rate is parametrized in electron  $\eta$  and measured for several regions of electron  $p_{\rm T}$ . In the high  $p_{\rm T}$  region,  $\varepsilon$  is scaled to the value measured using  $t\bar{t}$  MC simulated events, in order to reduce the large uncertainty due to limited  $Z \to ee$  statistics. To determine the number of events expected from charge mismeasurement in the signal region, a sample is selected using the same criteria as for the analysis selection, except that an opposite-sign rather than same-sign ee or  $e\mu$  pair is required. The measured  $\varepsilon$  values are then applied to each electron in this sample to determine the charge misidentification yield in the analysis sample.

To correct for the overlap between the charge misidentification and fake electron estimates, the charge mismeasurement rate is recalculated with the estimated fake electron contribution removed from the tight selection sample. The ratio of the initial and recalculated rates is taken as an  $\eta$ - and  $p_{\rm T}$ -dependent correction factor to be applied to the charge mismeasurement rates.

The background estimates are validated using samples selected with criteria similar to our standard selection, but where the expected yield from signal events is small. One such control region (called the  $E_{\rm T}^{\rm miss}$  control region) is defined by dropping the requirement on  $E_{\rm T}^{\rm miss}$  and requiring 100 <  $H_{\rm T}$  < 400 GeV. The predicted and observed yields in the  $E_{\rm T}^{\rm miss}$  control region are given in Table 1.

## 5 Systematic Uncertainties

The expected signal and background yields are subject to several systematic uncertainties. For the yields derived from simulation, the largest source of uncertainty is that on the calculated cross section. The largest uncertainties specific to ATLAS arise from the jet energy scale, the *b*-tagging efficiency, and the lepton identification efficiency.

Systematic uncertainties on the backgrounds estimated from data are evaluated separately. The uncertainties on the charge mis-identification rates and correction factors are propagated to the systematic uncertainty on the charge mis-identification prediction. The level of agreement between the observed and predicted yields in the control regions is taken as an estimate of the systematic uncertainty in the fake lepton prediction, resulting in a 30% uncertainty.

The sources of systematic uncertainties that contribute more than 1% uncertainty on the expected signal or background yield for the b'/VLQ selection are summarised in Table 2. These uncertainties have similar impact on the expected yields for the other signal models.

Table 1: Observed and expected number of events with statistical (first) and systematic (second) uncertainties for the  $E_{\rm T}^{\rm miss}$  control region selection. For the Monte Carlo simulation, the systematic uncertainties include only the production cross section uncertainty.

	Channel				
Samples	ee	$e\mu$	$\mu\mu$		
Charge misid	$25.7 \pm 0.7 \pm 6.6$	$30.2 \pm 0.6 \pm 7.9$			
Fakes	$38.7 \pm 3.7 \pm 11.6$	$73.1 \pm 5.3 \pm 21.9$	$33.4 \pm 8.5 \pm 10.0$		
Diboson					
• $WZ/ZZ$ +jets	$3.9\pm0.7\pm1.3$	$10.9 \pm 1.2 \pm 3.7$	$5.1 \pm 0.8 \pm 1.7$		
• $W^{\pm}W^{\pm}+2$ jets	$0.4\pm0.2\pm0.2$	$1.2\pm0.3\pm0.6$	$0.8\pm0.2\pm0.4$		
$t\bar{t} + W/Z$					
• $t\bar{t}W(+jet)$	$1.7\pm0.1\pm0.5$	$6.6\pm0.2\pm2.0$	$4.3 \pm 0.2 \pm 1.3$		
• $t\bar{t}Z(+jet)$	$0.5\pm0.1\pm0.1$	$1.5\pm0.1\pm0.5$	$0.8\pm0.1\pm0.2$		
• $t\bar{t}W^+W^-$	$0.014\pm0.002$	$0.050\pm0.004$	$0.029 \pm 0.003$		
Total expected bkg	$71 \pm 5 \pm 13$	$124 \pm 8 \pm 24$	$44 \pm 11 \pm 10$		
Observed	64	97	38		
Signal contamination					
• $\mathbf{b}' \to Wt \ (800 \text{ GeV})$	< 0.003	$0.009 \pm 0.006$	$0.002\pm0.001$		
• 4 tops contact	$0.009 \pm 0.005$	$0.06\pm0.02$	$0.02\pm0.01$		
$(C/\Lambda^2 = -4\pi \text{ TeV}^{-2})$					

#### 6 Selection optimisation

For each signal model, the event selection was optimised using a grid search of requirements on  $H_{\rm T}$ ,  $E_{\rm T}^{\rm miss}$ , the number of jets, and the number of *b*-tagged jets. The set of criteria that provided the best expected sensitivity to new physics (including the effect of systematic uncertainties) was chosen. A summary of the optimised selection for each channel is given in Table 3.

# 7 Results

For each signal selection, the yield in the *ee* and  $\mu\mu$  channels is consistent with the background expectation. There is an excess of events in the  $e\mu$  channel, which is most significant for the four top quark selection where six events are observed. The probability of observing six or more events, given the expected background and its statistical and systematic uncertainties, is 3.9%. Since this probability is not small enough to support any claim of new physics, we interpret the data as constraining

	Uncertainty in %					
	650  GeV b'		Background			
Source	ee	$e\mu$	$\mu\mu$	ee	$e\mu$	$\mu\mu$
Cross section	-	—	—	14.4	25.4	32.9
Fakes	-	_	_	9.7	1.4	10.1
Charge misidentification	-	-	-	7.2	7.1	_
Jet energy scale	4.6	2.5	0.2	3.5	10.2	4.4
ISR/FSR	6.0	6.0	6.0	2.6	4.5	4.0
<i>b</i> -tagging efficiency	4.6	3.1	3.0	2.1	4.4	4.0

5.3

0.8

3.6

0.8

2.5

4.9

0.9

3.6

0.4

2.9

8.2

0.3

3.6

0.0

2.6

Lepton ID efficiency

Jet energy resolution

Lepton energy scale

JVF selection efficiency

Luminosity

2.2

0.9

1.6

1.4

1.1

3.6

2.7

2.7

0.9

1.5

5.4

2.0

3.6

0.1

1.4

Table 2: Leading sources of systematic uncertainty on the signal and background estimates for the b'/VLQ selection, and their relative impact on the total background estimate. A b' mass of 650 GeV is assumed.

each of the new physics models, and report the 95% C.L. limits relevant for each model. The  $CL_s$  method [7] is used to set the limits.

The 95% C.L. upper limits on the b' pair production cross section are shown in Fig. 1(a), as a function of b' mass. Comparison with the calculated cross section implies that the observed lower limit on the b' mass must be > 0.72 TeV, assuming 100% branching fraction to Wt. The corresponding expected lower limit is 0.77 TeV, and the observed result is consistent with this expectation at about the one standard deviation level. If light quark decays are also considered, the limits become weaker. A two-dimensional scan of excluded b' masses as a function of branching fraction to Wt is shown in Fig. 1(b).

Limits on the VLQ pair-production cross section, assuming the branching ratios to W, Z, and H modes prescribed by the singlet model, are shown in Fig. 2. Comparison with the calculated cross section results in lower limits on the B mass of 0.59 TeV and on the T mass of 0.54 TeV at 95% C.L. The expected limits are 0.63 TeV for the B mass and 0.59 TeV for the T mass. If the three branching fractions are allowed to vary independently, the data can be interpreted as excluding at 95% C.L. some of the possible sets of branching ratios for a given B or T mass. These exclusions are shown in Figs. 3 and 4.

For the positively-charged top quark pair selection, the observed upper limit on the production cross section is 0.19 pb for left-left chirality, 0.20 pb for left-right chirality, and 0.21 pb for right-right chirality. The corresponding expected limits are

Variable	b' and VLQ	tt	$t\overline{t}t\overline{t}$	
$H_{\mathrm{T}}$	> 650  GeV	> 550  GeV	> 650  GeV	
$N_{b-jets}$	$\geq 1$	$\geq 1$	$\geq 2$	
$N_{b-jets}$ Charge	±±	++	土土	

Table 3: Summary of the selection for the various signals. For all signals, the number of jets is required to be at least two and  $E_{\rm T}^{\rm miss}$  is required to be > 40 GeV.

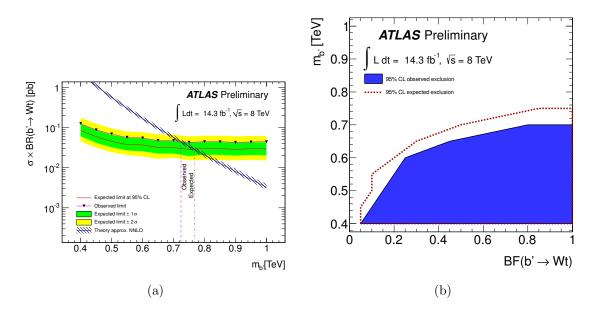


Figure 1: Expected and observed upper limits on the pair production cross section of  $b' \to Wt$ , (a) as a function of the b' mass, and (b) as a function of the b' mass and the branching ratio to Wt, calculated from the  $b' \to Wq$  sample

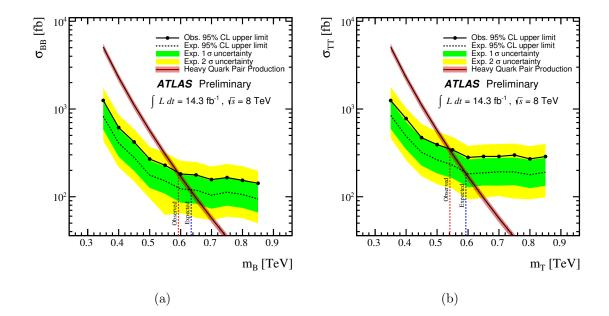


Figure 2: Observed limits on the mass of (a) vector-like B and (b) vector-like T quarks. These limits assume pair production, with branching ratios given by model where the B and T quarks exist as singlets [3].

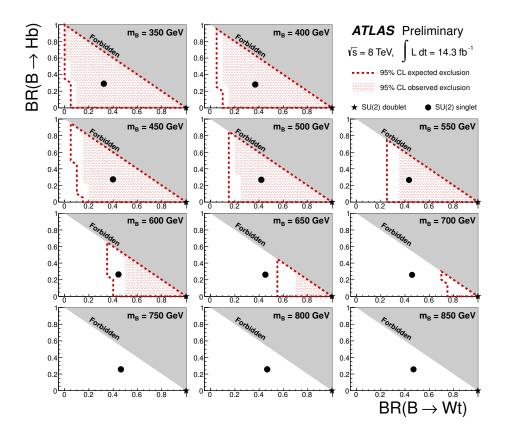


Figure 3: Observed and expected vector-like B branching ratios excluded at 95% C.L. for several B mass hypotheses. For reference, the branching ratios expected in models [3] where the B is in a SU(2) singlet (doublet) are indicated by a circle (star).

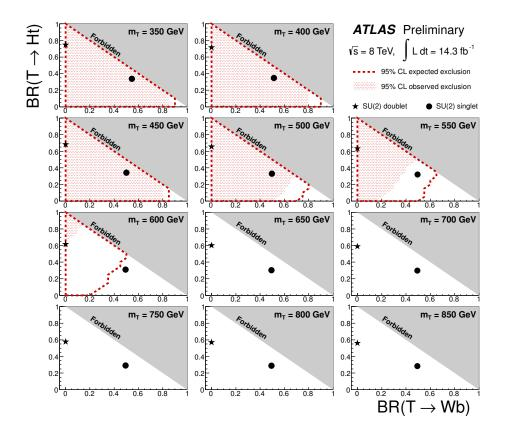


Figure 4: Observed and expected vector-like T branching ratios excluded at 95% C.L. for several T mass hypotheses. For reference, the branching ratios expected in models [3] where the T is in a SU(2) singlet (doublet) are indicated by a circle (star).

 $0.19^{+0.09}_{-0.05}$  pb,  $0.21^{+0.09}_{-0.06}$  pb, and  $0.22^{+0.10}_{-0.07}$  pb, respectively. For each chirality, the upper limit on C as a function of  $\Lambda$  is shown in Fig. 5.

For the four top production, the observed upper limit on the cross section is 85 fb assuming SM kinematics, and 59 fb for a new-physics contact interaction. Both of these results are consistent with the expected limits within one standard deviation. The upper limit on C as a function of  $\Lambda$  is shown in Fig. 6. Figure 6 also shows the limits for the two specific new physics models. We find that the lower limit on the sgluon mass is 0.80 TeV(for an expected limit of 0.83 TeV). The lower-limit on the Kaluza-Klein mass is 0.90 TeV (for an expected limit of 0.92 TeV).

# 8 Conclusion

A search for new physics has been performed using events with two same-sign leptons, at least one identified b jet, sizable  $E_{\rm T}^{\rm miss}$ , and large  $H_{\rm T}$ . The search has been done in the context of several new physics models, with event selection criteria optimised for each scenario. No significant excess of events over background is observed for any of the selections, resulting in the 95% C.L. limits  $m_{b'} > 0.72$  TeV (assuming 100% branching fraction to Wt),  $m_B > 0.59$  TeV,  $m_T > 0.54$  TeV (in a natural singlet scenario), positively-charged top pair cross section < 0.21 pb, sgluon mass > 0.80 TeV, and Kaluza-Klein mass > 0.90 TeV.

### References

- [1] The ATLAS collaboration, ATLAS-CONF-2013-051.
- [2] ATLAS Collaboration, JHEP **1204** (2012) 069.
- [3] J. Aguilar-Saavedra, JHEP **0911** (2009) 030.
- [4] C. Degrande, J.-M. Gerard, C. Grojean, F. Maltoni, and G. Servant, JHEP 1103 (2011) 125.
- [5] G. Cacciapaglia, A. Deandrea, and J. Llodra-Perez, JHEP 1003 (2010) 083.
- [6] ATLAS Collaboration, JINST **3** (2008) S08003.
- [7] T. Junk, Nucl.Instrum.Meth. A434 (1999) 435–443.

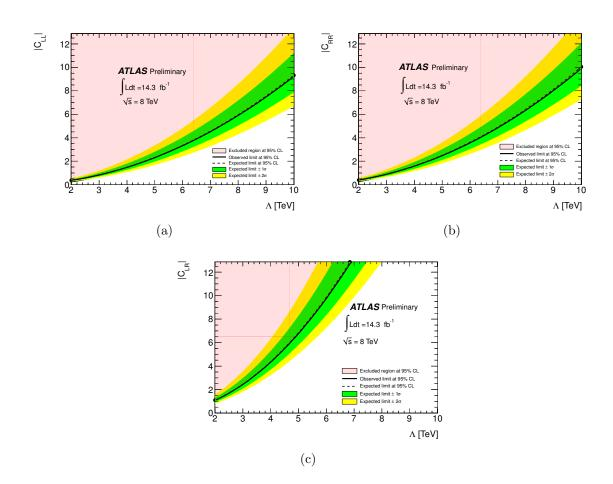


Figure 5: Limits on positively-charged top quark pair production on the the coupling constant C as a function of the new physics energy scale  $\Lambda$  for (a) left-left, (b) right-right, and (c) left-right chiralities. The hashed region is excluded at 95% C.L.

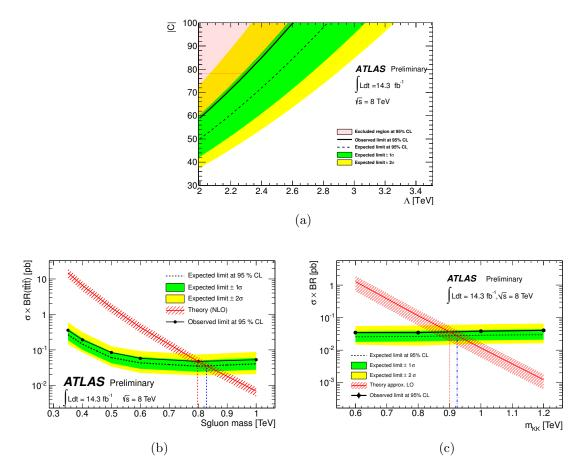


Figure 6: Limits on the four top quarks production interpreted in the context of (a) the four-fermion contact interaction, (b) sgluon pair production, and (c) the 2UED/RPP model (in (a) the hashed region is excluded at 95% C.L.).