Measurements of VV Boson Production And Self-Interactions in The Semileptonic Channel at CMS

OSIPENKOV, ILYA¹

Department of Physics and Astronomy Texas A&M University, College Station, TX, USA

We present a summary of the latest measurements of the VV crosssections, where V=W or Z and one of the bosons decays into a pair of jets while the other decays leptonically. The data sample(s) correspond to proton-proton collision events collected with the CMS detector at \sqrt{s} = 7 TeV. Subsequent searches for Anomalous Triple Gauge couplings, which allow us to probe the non-Abelian structure in the Electroweak Sector, are described. We present the exclusion limits on the corresponding couplings.

PRESENTED AT

DPF 2013 The Meeting of the American Physical Society Division of Particles and Fields Santa Cruz, California, August 13–17, 2013

¹On behalf of the CMS Collaboration

1 Introduction

Triple gauge boson couplings, which determine the self-interactions of W and Z bosons, are fixed by the gauge symmetry of the standard model (SM). Consequently, pair production of vector gauge bosons allows a direct test of the electroweak sector of the SM [1]. Observation of anomalous triple gauge boson couplings (aTGCs) would correspond to the presence of physics beyond the SM.

In this paper we summarize the first measurement of WW+WZ diboson production in pp collisions in the semileptonic final state at the Large Hadron Collider (LHC) [2]. Here one W boson decays leptonically while the other boson (W or Z) decays hadronically (jj), giving rise to two energetic jets in the final state. The measurement is particularly challenging due to the fact that vast majority of events in this final state originate from the W + Jets irreducible background. The production is dominated by quark-gluon scattering (vs. $q\bar{q}$ at the Tevatron), which further increases its relative contribution. The predicted cross-sections are $\sim 3 \times 10^4$ pb for W + Jets vs. ~ 70 pb for VV at NLO. Overall, the Signal to Background ratio is much worse at the LHC and stronger cuts as well as improved analysis techniques are needed.

The advantage for studying the diboson production in the semileptonic final state, over the purely leptonic final ones, is the larger branching fraction of W and Z bosons to quarks. The process also permits a direct measurement of the boson transverse momentum (p_T) . The analysis can be expanded to include boosted topology, complimentary final states (e.g. $W(\rightarrow jj) + \gamma$, $V(\rightarrow jj) + Z(\rightarrow MET)$) as well as Vector Boson Fusion studies at 8 and 13 TeV. The current goals are to confirm the WV signal in the semileptonic events at CMS and set limits on corresponding aTGCs.

2 Object Selection And Backgrounds

The data were collected with a series of single-lepton triggers mostly using p_T thresholds of 24 GeV for muons and 25–32 GeV for electrons. In order to select events with on-shell W bosons we require lepton $p_T > 25$ GeV (35 GeV), $\eta < 2.1$ (2.4), W transverse mass >30 GeV (50 GeV), MET>25 GeV (30 GeV) and secondary lepton veto in the muon (electron) channel. Exactly two AK5 jets are reconstructed subject to PileUp corrections, isolation from leptons >0.3, $p_T > 35$ GeV, $\eta < 2.6$ and jet b-tag veto on the secondary vertex. We implement additional quality cuts in order to to enhance signal to background ratio, reduce the leading background by removing low $p_T > V$ candidates and jets with a high degree of separation by requiring dijet $p_{Tjj} > 20$ GeV, $|\Delta \eta_{jj}| < 1.5$.

The main backgrounds are:

• $W + Jets \ (\sigma = 3.1 \times 104 \text{pb})$ - Dominant background, with a significant effort made

Table 1: Treatment of background dijet mass shapes and normalizations in a fit to the data. The cross section values are calculated with the programs cited on the corresponding rows. The background normalizations are constrained to Gaussian distributions with the listed central values and widths.

Process	Shape	Constraint on normalization	
Diboson (WW+WZ)	MC	Unconstrained	
W+Jets	MC	$31.3nb \pm 5\%$ (NLO)	
$t\overline{t}$	MC	$163pb \pm 7\%$ (NLO)	
Single top	MC	$85pb \pm 5\%$ (NNLL)	
Drell–Yan+jets	MC	$3.05nb \pm 4.3\%$ (NNLO)	
Multijet (QCD)	data	MET fit in data	

to reduce its contribution.

- Z + Jets ($\sigma=3.0x103$ pb) Similar to W + Jets but smaller in amount. One of the leptons doesn't pass the selection requirements.
- $t\bar{t}$ (σ =163pb) Two real Ws and two b-jets. The contribution is reduced by antibtagging. Alternatively, we can identify the hadronic W and use as a control sample to study the JES, JER.
- Single Top (σ =85pb) One (leptonic) W and a b-jet, with the contribution reduced by anti-btagging.
- Multijet The events are taken from the Data sideband with inverted isolation and the yield is estimated based on MET fit.

W vs Z mass difference is on the order of resolution of the detector, as a result the reconstructed signal is a combination WW + WZ. Reasonable agreement between data and MC is observed.

3 Cross Section Measurement

In order to extract the cross section we perform an unbinned maximum likelihood for the dijet mass $40 < m_{jj} < 150$ GeV. The shape templates taken from Monte Carlo (and multijet sideband), while the background yield contributions are free to float subject to Gaussian constraints described in Table. 1. Two separate fits for muon and electron event yields are performed and subsequently combined when evaluating the cross-section. The W + Jets shape is a combination of: Default (MADGRAPH) MC, either Matrix Element - Parton Shower Matching Up ($\mu = 2\mu_0$) or Matching Down $(\mu = 0.5\mu_0)$ MC, either Factorization Scale Up $(q' = 2q_0)$ or Scale Down $(q' = 0.5q_0)$ MC. Namely, the m_{jj} shape \mathcal{F}_{W+Jets} is given by

$$F_{W+Jets} = \alpha \mathcal{F}_{W+Jets}(\mu_0^2, q'^2) + \beta \mathcal{F}_{W+Jets}(\mu'^2, q_0^2) + (1 - \alpha - \beta) \mathcal{F}_{W+Jets}(\mu_0^2, q_0^2), \%$$
(1)

where the parameters $\mu_0(\mu')$ and $q_0(q')$ correspond to the default (alternative) values of μ and q, respectively. The relative fractions α and β are free to vary during the fit and remain within the physical ranges $(0 \le \alpha, \beta \le 1 \text{ and } 1 - \alpha - \beta \ge 0)$. Likewise, the choice of Up or Down Sample is based on the best fit to the data with $\mu' = 2\mu_0$ or $0.5\mu_0$ ($q' = 2q_0$ or $0.5q_0$). Thus, we probe variations of a factor of two in both μ and q (with the corresponding shape fluctuations accounted for when setting exclusion limits).

The fit output is shown in Fig. 1 and summarized in Table. 2. We extract $2682 \pm 482 WW + WZ$ events out of 1.15×10^5 . Signal significance is 8.8σ using a simple likelihood ratio and 4.3σ using the profile likelihood ratio.

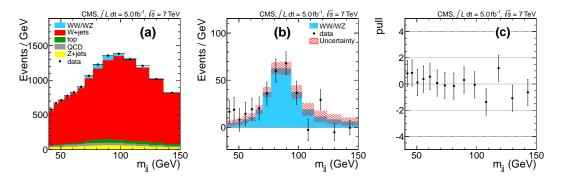


Figure 1: (a) Distribution of the dijet invariant mass in data, with the binning chosen based on the resolution and fit projections of the relevant components overlaid. (b) The dijet invariant mass after subtraction of all components except the electroweak WW+WZ processes. The error bars represent the statistical uncertainties and the hatched bands represent the systematic uncertainties. (c) The normalized residual or pull: (data - fit)/(fituncertainty).

We validate the fitter by performing pseudo-experiments (with correlations taken into account) and correct the yields and errors based on the resulting pull distributions. The procedure also accounts for the uncertainty due to limited MC. W + Jetsshape error, as well as uncertainties due to the choice of ME-PS matching and Factorization/Renormalization scale are covered by the empirical model. The systematics due to trigger efficiency (1%), lepton reconstruction and selection efficiency (2%), jet energy scale (0.6%), missing transverse energy resolution (0.5%), fit uncertainty (0.2%), luminosity determination (2.2%) as well as theory uncertainty on acceptance (4%) are included. We measure the WW + WZ cross section to

Table 2: Event yields determined from a maximum-likelihood fit to the data. The total uncertainty is computed using the full covariance matrix. Owing to a higher kinematic threshold the product of acceptance \times efficiency is smaller for the electron channel. The term $\mathcal{A}\varepsilon$ includes W and Z branching fractions.

Process	Muon channel	Electron channel
Diboson (WW+WZ)	1900 ± 370	800 ± 310
W + Jets	67380 ± 590	31640 ± 850
$t\bar{t}$	1660 ± 120	950 \pm 70
Single top	650 ± 30	310 ± 20
Drell–Yan+jets	3610 ± 160	1410 ± 60
Multijet (QCD)	300 ± 320	4190 ± 870
Data	75419	39365
Fit χ^2/N_{dof} (probability)	$9.73/12 \ (0.64)$	$5.30/12 \ (0.95)$
Acceptance \times efficiency $(\mathcal{A}\varepsilon)$	$(5.15 \pm 0.24) \times 10^{-3}$	$(2.63 \pm 0.12) \times 10^{-3}$
Expected WW+WZ yield from simulation	1700 ± 60	870 ± 30

be 68.9 ± 8.7 (stat) ± 9.7 (syst) ± 1.5 (lumi) pb, consistent with the SM prediction of 65.6 ± 2.2 pb.

4 aTGC Limits

In the standard model the triple-gauge couplings γWW and ZWW, responsible for *s*-channel production of WW events, are defined up to an overall constant. Corresponding new physics processes would naturally affect the measured WW cross section and can be parametrized at low energy by an effective Lagrangian containing a subset of the 14 possible terms consistent with Lorentz invariance [3]:

$$\frac{\mathcal{L}_{eff}^{VWW}}{g_{VWW}} = ig_1^V (W_{\mu\nu}^* W^{\mu} V^{\nu} - W_{\mu}^* V_{\nu} W^{\mu\nu}) + i\kappa_V W_{\mu}^* W_{\nu} V^{\mu\nu} + i\frac{\lambda_V}{M_W^2} W_{\lambda,\mu}^* W_{\nu}^{\mu} V^{\nu\lambda}
- g_4^V W_{\mu}^* W_{\nu} (\partial^{\mu} V^{\nu} + \partial^{\nu} V^{\mu}) + g_5^V \epsilon^{\mu\nu\lambda\rho} (W_{\mu}^* \partial_{\lambda} W_{\nu} - \partial_{\lambda} W_{\mu}^* W_{\nu}) V_{\rho}
+ i\tilde{\kappa}_V W_{\mu}^* W_{\nu} \tilde{V}^{\mu\nu} + i\frac{\lambda_V}{M_W^2} W_{\lambda\mu}^* W_{\nu}^{\mu} \tilde{V}^{\nu\lambda},$$
(2)

where $\epsilon_{\mu\nu\lambda\rho}$ is the fully antisymmetric ϵ - tensor, W denotes the W boson field, V denotes the photon or Z boson field, $V_{\mu\nu} = \partial_{\mu}V_{\nu} - \partial_{\nu}V_{\mu}$, $W_{\mu\nu} = \partial_{\mu}W_{\nu} - \partial_{\nu}W_{\mu}$, $\tilde{V}_{\mu\nu} = 1/2(\epsilon_{\mu\nu\lambda\rho}V^{\lambda\rho})$, $g_{\gamma WW} = -e$ and $g_{ZWW} = -e \cot \theta_w$. The equation is further simplified in the presence of following symmetries:

- 1. C and P invariance: $g_5^V = g_4^V = \tilde{\kappa}_V = \tilde{\lambda}_V = 0$
- 2. Electro-magnetic gauge invariance: $g_1^{\gamma} = 1$.

3. $SU(2) \times U(1)$ gauge invariance in the presence of a Higgs doublet and considering up to dimension 6 operators:

$$\Delta \kappa_Z = \Delta g_1^Z - \Delta \kappa_\gamma \cdot tan^2 \theta_w \quad and \quad \lambda_Z = \lambda_\gamma = \lambda, \tag{3}$$

where θ_w is the weak-mixing angle and Δ denotes deviation from the standard model.

. Furthermore, Δg_1^Z is small and we take it to be 0. The limits on the remaining two parameters are then set by examining the hadronic $V \rightarrow jj p_T$ distributions. We place a 75 $< m_{jj} < 95$ GeV cut to enhance signal purity and normalize the backgrounds based on fit results. The distributions are shown in Fig. 2, where the last bin includes overflow events. We model aTGC dependence by reweighting SM Diboson MC to MCFM predictions; account for systematics due to luminosity, signal selection efficiency, signal shape, from the normalization and shape of the SM processes; and use a CLs (a modified frequentist construction) with profile likelihood as a test statistic is used to set limits (Fig. 3).

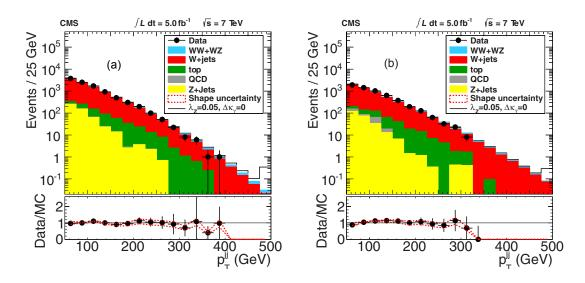


Figure 2: Dijet p_T distributions for (a) the muon and (b) the electron channels after full selection and with the requirement $75 < m_{jj} < 95$ GeV. The stacked histogram shapes are taken from simulation or, where applicable, from data-driven estimates. They are normalized according to the fit to the observed m_{jj} spectrum in data. Below we show the Data/MC ratio with the (dashed) red lines corresponding to the shape uncertainty. The last bin includes the overflow.

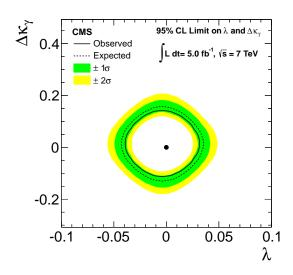


Figure 3: Observed (solid) and expected (dashed) exclusion limits at 95% CL for anomalous triple gauge couplings. The dark green and light yellow bands correspond to the one and two sigma intervals, respectively, in the expected limit distribution. The SM expectation is shown by the solid dot.

5 Conclusions

We measure of the sum of the inclusive WW and WZ production cross sections by using events containing a leptonically decaying W and two jets. This is the first measurement of WW+WZ production in pp collisions using this signature. Its measured to be $\sigma(WW + WZ) = 68.9 \pm 8.7(\text{stat}) \pm 9.7(\text{syst}) \pm 1.5(\text{lumi})$ pb, consistent with the SM prediction. No evidence for anomalous triple gauge couplings is found, and we set the 1-Dimensional limits of $-0.038 < \lambda < 0.030$, $-0.11 < \Delta \kappa_{\gamma} < 0.14$ at 95% C.L. The result is an improvement upon the leptonic channels and competitive with the LEP combination [4].

ACKNOWLEDGMENTS

References

- K. Hagiwara et al., Low energy effects of new interactions in the electroweak boson sector. Phys. Rev. D 48, 2182 (1993).
- [2] S. Chatrchyan et al., Measurement of the sum of WW and WZ production with W+dijet events in pp collisions at $\sqrt{s} = 7$ TeV. Eur. Phys. J. C (2013) 73:2283.

- [3] K. Hagiwara et al., Probing the weak boson sector in $e^+e^- \rightarrow W^+W^-$, Nuclear Physics 1602 B 282 (1987).
- $[4] \ https://twiki.cern.ch/twiki/bin/view/CMSPublic/PhysicsResultsSMPaTGC$