# Single inclusive particle production at high energy from HERA data to proton-nucleus collisions.

T. Lappi<sup>1,2</sup> and H. Mäntysaari<sup>1</sup>

<sup>1</sup> Department of Physics, P.O. Box 35, 40014 University of Jyväskylä, Finland <sup>2</sup> Helsinki Institute of Physics, P.O. Box 64, 00014 University of Helsinki, Finland

We study single inclusive hadron production in proton-proton and proton-nucleus collisions in the CGC framework. The parameters in the calculation are determined solely by standard nuclear geometry and by electron-proton deep inelastic scattering data, which is fit using the running coupling BK equation. We show that it is possible to obtain a good fit of the HERA inclusive cross section also without an anomalous dimension in the initial condition. We argue that one must consistently use the proton transverse area as measured by a high virtuality probe in DIS also for the single inclusive cross section in proton-proton and proton-nucleus collisions. We show that this leads to a midrapidity nuclear modification ratio  $R_{pA}$  that approaches unity at high transverse momentum independently of  $\sqrt{s}$ , in contrast to most CGC calculations in the literature. We also present predictions for future forward  $R_{pA}$  measurements at the LHC.

PACS numbers: 13.85.Ni, 13.85.Hd 24.85.+p,

#### I. INTRODUCTION

The Color Glass Condensate (CGC) provides a convenient way to describe strongly interacting systems in the high energy limit, where nonlinear phenomena, such as gluon recombination, become important. Because the gluon density scales as  $\sim A^{1/3}$ , these nonlinearities are enhanced when the target is changed from a proton to a heavy nucleus. The p+Pb run at the LHC provides access to a kinematical region never explored so far and makes it possible to study QCD phenomena in a region where gluon densities are large and non-linear effects become important.

The structure of a hadron can be studied accurately in deep inelastic scattering (DIS) where a (virtual) photon scatters off the hadron. A large amount of precise high energy electron-proton data measured at HERA has shown that the gluon density inside a proton grows rapidly at small Bjorken x or, equivalently, at high energy. These accurate measurements have also been a crucial test for the CGC, and recent analyses have confirmed that the CGC description is consistent with all the available small-x DIS data [1–3]. The CGC makes it possible to consistently describe also other high-energy hadronic interactions than inclusive deep inelastic scattering within the same unified framework. These include, for example, single [4–6] and double inclusive [7–10] particle production in proton-proton and proton-nucleus collisions, diffractive DIS [11, 12] and the initial state for the hydrodynamical modeling of a heavy ion collision [13– 15]. First steps beyond the leading order calculations have also been taken recently [16–18]. Comparing calculations fit to DIS data to particle production results for proton-proton and proton-nucleus collisions at different energies provides a nontrivial test of the universality of the CGC description, and makes predictions for future LHC pA measurements.

In this work we study to what extent it is possible to

compute single inclusive hadron production in protonproton and proton-nucleus collisions in a consistent CGC framework. As an input we use only the HERA data for the inclusive DIS cross section, which is fitted using the running coupling Balitsky-Kovchegov (BK) equation [19-21]. The resulting initial condition for the dipole cross is extended to nuclei using only the standard Woods-Saxon nuclear density, without any additional nuclear parameters. Unlike in some of the recent works using dipole cross sections measured in DIS to compute particle production in hadronic collisions, we consistently use also the transverse area of the small-x gluonic degrees of freedom in a nucleon ( $\sigma_0$ ) determined from the DIS fits. This is to be contransted with the conceptually separate and numerically much larger "soft" area of the nucleus given by the total inelastic nucleon-nucleon cross section  $\sigma_{\text{inel}}$ , which is needed in the Glauber modeling of a nuclear collision. Treating the area factor consistently also makes it possible to interpret the "K-factor" between the normalization of the data and our LO calculation as a real indication of the magnitude of higher order effects and not only as a completely uncontrolled fit parameter. In particular, we will argue that this leads to a much more controlled result for the nuclear modification factor  $R_{pA}$ than in the existing literature.

This work is structure as follows. In Sec. II we discuss how one fits the deep inelastic scattering data in order to obtain an initial condition for the BK evolution. In Sec. III we discuss how single inclusive hadron production can be computed in proton-proton collisions and generalize the discussion to proton-nucleus case in Sec. IV. Finally we show our numerical results in Sec. V before concluding in Sec. VI.

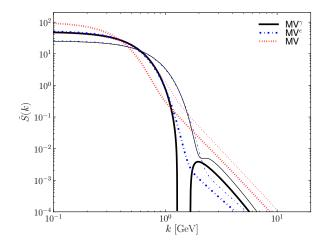


FIG. 1: Two dimensional Fourier transform of  $S(r) = 1 - \mathcal{N}(r)$  in fundamental (thick lines) and adjoint (thin lines) representations for  $MV^{\gamma}$ ,  $MV^{e}$  and MV models.

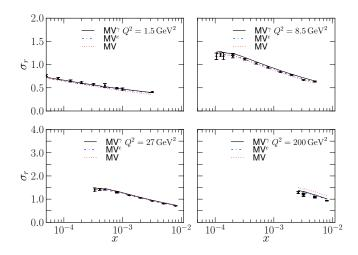


FIG. 2: Reduced cross section  $\sigma_r$  computed using the MV<sup> $\gamma$ </sup>, MV<sup>e</sup> and MV model initial conditions for the dipole amplitude compared with combined HERA (H1 and ZEUS) data [22].

## **II. ELECTRON-PROTON BASELINE**

Deep inelastic scattering provides a precision measurement of proton structure. The H1 and ZEUS collaborations have measured the proton structure functions  $F_2$ and  $F_L$ , and very precise combined results for the reduced cross section  $\sigma_r$  were published recently [22].

The reduced cross section is a function of the proton structure functions:

$$\sigma_r(y, x, Q^2) = F_2(x, Q^2) - \frac{y^2}{1 + (1 - y)^2} F_L(x, Q^2).$$
 (1)

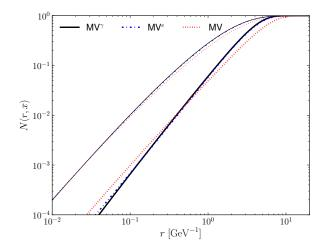


FIG. 3: Dipole amplitude at initial  $x = 10^{-2}$  (thick lines) and after BK evolution at  $x = 10^{-5}$  (thin lines) from MV<sup> $\gamma$ </sup>, MV<sup>e</sup> and MV models.

Here  $y = Q^2/(sx)$  and  $\sqrt{s}$  is the center of mass energy. The structure functions are related to the virtual photonproton cross sections  $\sigma_{T,L}^{\gamma^*p}$  for transverse (T) and longitudinal (L) photons:

$$F_2(x,Q^2) = \frac{Q^2}{4\pi^2 \alpha_{\rm em}} (\sigma_T^{\gamma^* p} + \sigma_L^{\gamma^* p})$$
(2)

and

$$F_L(x,Q^2) = \frac{Q^2}{4\pi^2 \alpha_{\rm em}} \sigma_L^{\gamma^* p}.$$
(3)

In this work we perform a fit to combined HERA  $\sigma_r$  data [22] for  $Q^2 < 50 \text{ GeV}^2$  and x < 0.01.

The virtual photon-proton cross sections in the Color Class Condensate framework can be computed as

$$\sigma_{T,L}^{\gamma^* p}(x,Q^2) = 2\sum_f \int \mathrm{d}z \int \mathrm{d}^2 \mathbf{b}_T |\Psi_{T,L}^{\gamma^* \to f\bar{f}}|^2 \mathcal{N}(\mathbf{b}_T,\mathbf{r}_T,x)$$
(4)

where  $\Psi_{T,L}^{\gamma^* \to f\bar{f}}$  is the photon light cone wave function describing how the photon fluctuates to a quark-antiquark pair, computed from light cone QED [23]. The QCD dynamics is inside the function  $\mathcal{N}(\mathbf{b}_T, \mathbf{r}_T, x)$  which is the imaginary part of the scattering amplitude for the process where a dipole (quark-antiquark pair with transverse separation  $\mathbf{r}_T$ ) scatters off the color field of a hadron with impact parameter  $\mathbf{b}_T$ . It can not be computed perturbatively, but its energy (or equivalently Bjorken x) dependence satisfies the BK equation, for which we use the running coupling corrections derived in Ref. [24]. The explicit factor 2 in Eq. (4) comes from the optical theorem, which tells us that the total cross section is given by twice the imaginary part of the forward scattering amplitude. We assume here that the impact parameter dependence of the proton factorizes and one replaces

$$2\int \mathrm{d}^2 \mathbf{b}_T \to \sigma_0. \tag{5}$$

Note that with the usual convention adopted here the factor 2 from the optical theorem is absorbed into the constant  $\sigma_0$ , thus the transverse area of the proton is now  $\sigma_0/2$ . The proton area  $\sigma_0/2$  could in principle be obtained from diffractive vector meson production measurements where one can parametrize the transverse momentum dependence of the production cross section as  $\sim e^{-B_D \Delta_T^2}$ , where  $\Delta_T$  is the momentum transfer in the process. From the HERA  $J/\Psi$  data [25, 26] one obtains  $B_D \approx 4$  GeV. For a gaussian impact parameter profile (exponential in t) these are related by  $\sigma_0 = 4\pi B_D$ . This would correspond to  $\sigma_0 \approx 19.5$  mb, which is approximately two thirds of the value obtained from the fit to the inclusive data. For comparison, a theta-function profile, in b with the same t-slope at t = 0 leads to  $\sigma_0 = 8\pi B_D$ . which is larger than the value from the inclusive fit. While the observed t-distribution of diffractive  $J/\Psi$ -does not favor a the theta function profile, it is not known well enough to determine the profile precisely. We conclude that in practice the measured *t*-distribution is insufficient to precisely determine  $\sigma_0$  alone, and we need to include it as a free parameter in the fit.

As a non-perturbative input one needs also the dipoleproton amplitude at the initial  $x = x_0$ . For the dipole amplitude we use the following parametrization, based on the McLerran-Venugopalan model [27]:

$$\mathcal{N}(\mathbf{r}_T) = 1 - \exp\left[-\frac{(\mathbf{r}_T^2 Q_{s0}^2)^{\gamma}}{4} \ln\left(\frac{1}{|\mathbf{r}_T|\Lambda_{\text{QCD}}} + e_c \cdot e\right)\right],\tag{6}$$

where we have generalized the AAMQS [1] form by also allowing the constant inside the logarithm to be different from e. This constant plays the role of an infrared cutoff in the MV model and its value cannot be fixed by a weak coupling calculation, it is therefore natural to leave it as a free parameter. The other fit parameters are anomalous dimension  $\gamma$  and initial saturation scale  $Q_{s0}^2$ .

The BK equation with running coupling requires the strong coupling constant  $\alpha_{\rm s}$  as a function of the transverse separation  $r = |\mathbf{r}_T|$ . In order to obtain a slow enough evolution to be compatible with the data (see discussion in Ref. [28]) we include, as in [1], an additional fit parameter  $C^2$  such that

$$\alpha_{\rm s}(r) = \frac{12\pi}{(33 - 2N_f)\log\left(\frac{4C^2}{r^2\Lambda_{\rm QCD}^2}\right)},\tag{7}$$

with  $\Lambda_{\rm QCD}$  fixed to the value 0.241 GeV. It has been argued that this encodes the uncertainty for the scale at which the coordinate space strong coupling constant should be evaluated. On the other hand it has been justified analytically [29] and confirmed numerically [30] (for a slightly different running coupling prescription and for the JIMWLK equation) that performing the Fouriertransform would lead to  $C^2 = e^{-2\gamma_e}$ . With this interpretation the fit result  $C^2 \sim 6$  corresponds to the QCD scale taking the value  $\Lambda_{\rm QCD}/C \sim 50$  MeV. In numerical solutions we freeze  $\alpha_{\rm s}$  to 0.7 in the infrared. The quark mass is fixed to m = 0.14 GeV, as it was found in Ref. [1] that taking it to be a fit parameter does not improve the fit quality significantly. We also consider only the three light quarks in this work.

The unknown parameters are obtained by performing a fit to small-x DIS data. The first parametrization considered in this work, denoted by  $MV^{\gamma}$ , is obtained by setting  $e_c \equiv 1$  in Eq. (6) but keeping the anomalous dimension  $\gamma$  as a fit parameter. A global fit to HERA, NMC and E665 deep inelastic scattering data for this parametrization was performed by the AAMQS collaboration in Ref. [1], resulting in a very good fit  $\chi^2/d.o.f \approx 1.17$ . The fit parameters are listed in Table I.

We fit two other initial conditions for the dipole amplitude to the HERA reduced cross section data. First, we consider a parametrization where we do not include anomalous dimension ( $\gamma \equiv 1$ ) but let  $e_c$  to be a free fit parameter. The second model studied for comparison is the MV model without modifications, where  $\gamma \equiv 1$ and  $e_c \equiv 1$ . As we do not include E665 or NMC data, the fit procedure is not exactly the same as in Ref. [1]. However, due to its very small errors the HERA data dominates the AAMQS fit, and this results in only very minor differences between our result and that of Ref. [1]<sup>1</sup>. Our fit result for the MV<sup> $\gamma$ </sup> model is  $Q_{s0}^2 = 0.159$ GeV<sup>2</sup>,  $\gamma = 1.129$ ,  $C^2 = 7.05$  and  $\sigma_0/2 = 16.35$  fm. We have also confirmed numerically that the two different MV<sup> $\gamma$ </sup> model parametrizations give basically the same result when computing quantities considered in this work.

Our second parametrization, denoted by  $\mathrm{MV}^e$  here, has an infrared cutoff  $e_c$  as a fit parameter but no anomalous dimension ( $\gamma \equiv 1$ ). The fit quality is essentially as good as for the  $\mathrm{MV}^{\gamma}$  model, with the best fit giving  $\chi^2/\mathrm{d.o.f} \approx 1.15$ . The fit parameters are listed in Table I. Viewed in momentum space this parametrization provides a smoother interpolation between the small-k saturation region (where it resembles the Gaussian GBW form) and the power law at behavior high k. This is demonstrated in Fig. 1, where we show the Fouriertrasform of  $S(\mathbf{r}_T) = 1 - \mathcal{N}(\mathbf{r}_T)$ , which is proportional to the "dipole" gluon distribution.

For comparison we also study a pure MV model initial condition fixing  $\gamma = 1$  and  $e_c = 1$ , resulting in the parameters listed in Table I. The fit quality is not as good as with the modified MV model, ( $\chi^2/d.o.f \sim 2.8$ ), but as one can see from Fig. 2, the description of the small-xDIS data is still reasonable.

<sup>&</sup>lt;sup>1</sup> The other difference between our approach and Ref. [1] is that for simplicity we do use the redefinition of  $x \to x(1 + 4m_f^2/Q^2)$ , where  $m_f$  is the quark mass.

| Model         | $\chi^2/d.o.f$ | $Q_{\rm s0}^2 ~[{\rm GeV^2}]$ | $Q_{\rm s}^2 ~[{\rm GeV^2}]$ | $\gamma$ | $C^2$ | $e_c$ | $\sigma_0/2 \; [{\rm mb}]$ |
|---------------|----------------|-------------------------------|------------------------------|----------|-------|-------|----------------------------|
| MV            | 2.76           | 0.104                         | 0.139                        | 1        | 14.5  | 1     | 18.81                      |
| $MV^{\gamma}$ | 1.17           | 0.165                         | 0.245                        | 1.135    | 6.35  | 1     | 16.45                      |
| $MV^e$        | 1.15           | 0.060                         | 0.238                        | 1        | 7.2   | 18.9  | 16.36                      |

TABLE I: Parameters from fits to HERA reduced cross section data at  $x < 10^{-2}$  and  $Q^2 < 50 \,\text{GeV}^2$  for different initial conditions. Also the corresponding initial saturation scales  $Q_s^2$  defined via equation  $\mathcal{N}(r^2 = 2/Q_s^2) = 1 - e^{-1/2}$  are shown. The parameters for the  $MV^{\gamma}$  initial condition are obtained by the AAMQS collaboration [1].

The dipole amplitudes at initial Bjorken-x obtained from the MV<sup> $\gamma$ </sup> and MV<sup>e</sup> models are close to each other, and they both deviate significantly from the pure MV model. To demonstrate this, we show in Fig. **3** the dipole amplitudes  $\mathcal{N}(\mathbf{r}_T, x)$  at initial  $x = x_0 = 0.01$  and at  $x = 10^{-5}$ . Note that one can not directly compare the values of the parameters  $Q_{s0}^2$  in the initial condition, as the functional form in different parametrizations is different. To perform a model-independent comparison of the values of the saturation scale in different fits, we define the saturation scale  $Q_s^2$  as a solution to the equation  $\mathcal{N}(\mathbf{r}_T^2 = 2/Q_s^2) = 1 - e^{-1/2}$ . The initial saturation scales with this model-independent definition are also summarized in Table I.

### III. SINGLE INCLUSIVE HADRON PRODUCTION IN CGC

The spectrum of gluons can be computed using  $k_T$ -factorization [31] which, for  $k_T \gtrsim Q_s$  is known to give the same gluon spectrum than what is obtained by solving the classical Yang-Mills equations [32]:

$$\frac{\mathrm{d}\sigma}{\mathrm{d}y\mathrm{d}^{2}\mathbf{k}_{T}\mathrm{d}^{2}\mathbf{b}_{T}} = \frac{2\alpha_{\mathrm{s}}}{C_{\mathrm{F}}\mathbf{k}_{T}^{2}} \int \mathrm{d}^{2}\mathbf{q}_{T}\mathrm{d}^{2}\mathbf{s}_{T}\frac{\varphi_{p}(\mathbf{q}_{T},\mathbf{s}_{T})}{\mathbf{q}_{T}^{2}} \times \frac{\varphi_{p}(\mathbf{k}_{T}-\mathbf{q}_{T},\mathbf{b}_{T}-\mathbf{s}_{T})}{(\mathbf{k}_{T}-\mathbf{q}_{T})^{2}}.$$
 (8)

Here  $\varphi_p$  is the dipole unintegrated gluon distribution (UGD) of the proton [33–35] and  $\mathbf{b}_T$  is the impact parameter. For the proton we assume that the impact parameter dependence factorizes and

$$\varphi_p(\mathbf{k}_T) = \int \mathrm{d}^2 \mathbf{b}_T \varphi_p(\mathbf{k}_T, \mathbf{b}_T) = \frac{C_F \sigma_0 / 2}{8\pi^3 \alpha_s} \mathbf{k}_T {}^4 \tilde{S}^p(\mathbf{k}_T).$$
(9)

Here  $\tilde{S}^p(k)$  is the two dimensional Fourier transform of the dipole-proton scattering matrix  $S^p(r) = 1 - \mathcal{N}^p_A(r)$ , where  $\mathcal{N}^p_A$  is the dipole-proton scattering amplitude in adjoint representation:  $\mathcal{N}_A = 2\mathcal{N} - \mathcal{N}^2$ . For the proton DIS area  $\sigma_0/2$  we use the value from the fits to DIS data, see Sec. II.

Let us now consider a proton-proton collision. The cross section is obtained by integrating Eq. (8) over the

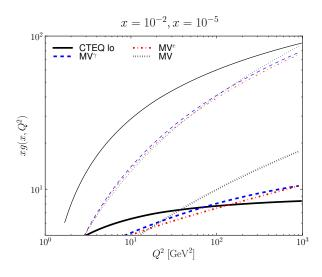


FIG. 4: Gluon distribution function at  $x = 10^{-2}$  (lower thick lines) and at  $x = 10^{-4}$  (upper thin lines) computed using MV,  $MV^{\gamma}$  and  $MV^{e}$  initial conditions compared with the leading order CTEQ gluon distribution.

impact parameter, which gives

$$\frac{\mathrm{d}\sigma}{\mathrm{d}y\mathrm{d}^{2}\mathbf{k}_{T}} = \frac{(\sigma_{0}/2)^{2}}{(2\pi)^{2}} \frac{C_{\mathrm{F}}}{2\pi^{2}\mathbf{k}_{T}^{2}\alpha_{\mathrm{s}}} \int \frac{\mathrm{d}^{2}\mathbf{q}_{T}}{(2\pi)^{2}} \mathbf{q}_{T}^{2}\tilde{S}^{p}(\mathbf{q}_{T}) \times (\mathbf{k}_{T} - \mathbf{q}_{T})^{2}\tilde{S}^{p}(\mathbf{k}_{T} - \mathbf{q}_{T}).$$
(10)

The invariant yield is defined as the production cross section divided by the total inelastic cross section  $\sigma_{\text{inel}}$  and thus becomes

$$\frac{\mathrm{d}N}{\mathrm{d}y\mathrm{d}^{2}\mathbf{k}_{T}} = \frac{(\sigma_{0}/2)^{2}}{\sigma_{\mathrm{inel}}} \frac{C_{\mathrm{F}}}{8\pi^{4}\mathbf{k}_{T}^{2}\alpha_{\mathrm{s}}} \int \frac{\mathrm{d}^{2}\mathbf{q}_{T}}{(2\pi)^{2}} \mathbf{q}_{T}^{2}\tilde{S}^{p}(\mathbf{q}_{T}) \times (\mathbf{k}_{T} - \mathbf{q}_{T})^{2}\tilde{S}^{p}(\mathbf{k}_{T} - \mathbf{q}_{T}).$$
(11)

Assuming that  $|\mathbf{k}_T|$  is much larger than the saturation scale of one of the protons we obtain the hybrid formalism result

$$\frac{\mathrm{d}N}{\mathrm{d}y\mathrm{d}^2\mathbf{k}_T} = \frac{\sigma_0/2}{\sigma_{\mathrm{inel}}} \frac{1}{(2\pi)^2} xg(x, \mathbf{k}_T^2) \tilde{S}^p(\mathbf{k}_T), \qquad (12)$$

where

$$xg(x, \mathbf{k}_T^2) = \int_0^{\mathbf{k}_T^2} \frac{\mathrm{d}\mathbf{q}_T^2}{\mathbf{q}_T^2} \varphi_p(\mathbf{q}_T)$$
(13)

is the integrated gluon distribution function. This can then be replaced by the conventional parton distribution function, for which we can use the CTEQ LO [36] pdf. In Fig. 4 we show this function as resulting from the dipole fits to HERA data at  $x = 10^{-2}$  and  $x = 10^{-4}$  compared with the leading order CTEQ distribution. At the initial  $x = 10^{-2}$  the gluon density grows much faster as a function of  $Q^2$  when the MV model is used, and the results obtained using the  $MV^{\gamma}$  and  $MV^{e}$  models are close to each other. This observation suggests a new interpretation for why the experimental data seems to favor a steeper initial condition for BK evolution such as  $MV^{\gamma}$ and  $MV^e$ : this form provides a better parametrization of the large logarithms of  $Q^2$  that are resummed by DGLAP evolution, but not included in the leading order BK equation. When moving from the initial condition to smaller x the gluon density from the CTEQ distribution grows faster than what is obtained from the BK evolution. At smaller x the difference between the initial conditions is relatively small as the solutions of the BK equation approach the universal form.

HERA measurements of diffractive vector meson electroproduction [37] indicate that the proton transverse area measured with a high virtuality probe is smaller than in soft interactions. In our case this shows up as a large difference in the numerical values of  $\sigma_0/2$  and  $\sigma_{\text{inel}}$ , and leads to an energy dependent factor  $\frac{\sigma_0/2}{\sigma_{\text{inel}}} \sim 0.2 \dots 0.3$ in the particle yield (12), in contrast with the treatment often used in CGC calculations. Physically this corresponds to a two-component picture of the transverse structure of the nucleon (see also Ref. [38] for a very similar discussion). The small-x gluons responsible for semihard particle production occupy a small area  $\sim \sigma_0/2$  in the core of the nucleon. This core is surrounded by a nonperturbative edge that becomes larger with  $\sqrt{s}$ , but only participates in soft interactions that contribute to the large total inelastic cross section  $\sigma_{\text{inel}}$ (we use  $\sigma_{\text{inel}} = 42 \text{ mb}$  at RHIC [39],  $\sigma_{\text{inel}} = 44.4 \text{ mb}$  at Tevatron [40] and  $\sigma_{\text{inel}} = 70 \text{ mb}$  at LHC energies [41]). This description of the transverse profile in terms of only two numbers, an energy-independent  $\sigma_0$  and an energydependent  $\sigma_{inel}$  is of course very simplistic, but we believe it captures a physical feature that has been neglected in many works on the subject. Note that Ref. [42] models the same physics by consistently using a b-dependent dipole cross section, and incorporating the soft physics as a  $\sqrt{s}$ -dependent upper limit in the integration over b. We will in Sec. IV show that this separation between the two transverse areas brings much clarity to the extension of the calculation from protons to nuclei.

Now that also the normalization  $(\sigma_0/2)$  from HERA data is used in the calculation of the single inclusive spectrum, the result represents the actual LO CGC prediction for also the normalization of the spectrum. As is often the case for perturbative QCD, the LO result only agrees with data within a factor of ~ 2. We therefore multiply the resulting spectrum with a "K-factor" to bring it to the level of the experimental data. Now that the different

areas  $\sigma_0$  and  $\sigma_{\text{inel}}$  are properly included, this factor has a more conventional interpretation of the expected effect of NLO corrections on the result; although it depends quite strongly on the fragmentation function. In particular we note that the numerical values cannot be directly compared with the numerical values given in Ref. [5].

In order to obtain a hadron spectrum from the parton spectrum we calculate convolution with the DSS LO fragmentation function [43] and, when using the hybrid formalism, also add the light quark-initiated channel to the gluonic one in Eq. (12). The momentum scale for the parton distribution functions, fragmentation functions and the strong coupling constant  $\alpha_s$  are chosen as the transverse momentum of the produced hadron.

# **IV. FROM PROTON TO NUCLEUS**

Due to a lack of small-x nuclear DIS data we can not perform a similar fit to nuclear targets than what is done with the proton. Instead we use the optical Glauber model to generalize our dipole-proton amplitude to dipole-nucleus scattering.

First we observe that the total dipole (size r)-proton cross section reads

$$\sigma_{\rm dip}^p = \sigma_0 \mathcal{N}^p(r). \tag{14}$$

In the dilute limit of very small dipoles the dipole-nucleus cross section should be just an incoherent sum of dipolenucleon cross sections, i.e.  $\sigma_{dip}^A = A \sigma_{dip}^p$ . On the other hand for large dipoles we should have  $d\sigma_{dip}^A/d^2 \mathbf{b}_T \equiv 2\mathcal{N}^A(\mathbf{r}_T, \mathbf{b}_T) \leq 2$ . These requirements are satisfied with an exponentiated dipole-nucleus scattering amplitude

$$\mathcal{N}^{A}(\mathbf{r}_{T}, \mathbf{b}_{T}) = \left[1 - \exp\left(-\frac{AT_{A}(\mathbf{b}_{T})}{2}\sigma_{\mathrm{dip}}^{p}\right)\right]. \quad (15)$$

This form is an average of the dipole cross section over the fluctuating positions of the nucleons in the nucleus (see e.g. [44]), and thus incorporates in an analytical expression the fluctuations discussed e.g. in Ref. [5].

Using the form (15) directly in computing particle production is, however problematic. Because the forward Smatrix element  $S = 1 - \mathcal{N}^A(\mathbf{r}_T, \mathbf{b}_T)$  approaches a limiting value  $\exp\left(-\frac{AT_A(\mathbf{b}_T)}{2}\sigma_0\right) \sim \exp\left(-A^{1/3}\right)$  and not exactly zero at large r, the dipole gluon distribution develops unphysical oscillations as a function of k. We therefore expand the proton-diple cross section in Eq. (15) and use the approximation

$$\sigma_{\rm dip}^p = \sigma_0 \mathcal{N}^p(\mathbf{r}_T) \approx \sigma_0 \frac{(\mathbf{r}_T^2 Q_{\rm s0}^2)^{\gamma}}{4} \ln\left(\frac{1}{|\mathbf{r}_T|\Lambda_{\rm QCD}} + e_c \cdot e\right)$$
(16)

in the exponent of Eq. (15). The dipole-nucleus amplitude is then obtained by solving the rcBK evolution equation with an initial condition

$$\mathcal{N}^{A}(\mathbf{r}_{T}, \mathbf{b}_{T}) = 1 - \exp\left[-AT_{A}(\mathbf{b}_{T})\frac{\sigma_{0}}{2}\frac{(\mathbf{r}_{T}^{2}Q_{s0}^{2})^{\gamma}}{4} \times \ln\left(\frac{1}{|\mathbf{r}_{T}|\Lambda_{\text{QCD}}} + e_{c} \cdot e\right)\right]. \quad (17)$$

We emphasize that besides the Woods-Saxon nuclear density  $T_A(\mathbf{b}_T)$ , all the parameters in this expression result from the fit to HERA data. Among recent works on the subject this can be contrasted with e.g. Ref. [5] where the area corresponding to  $\sigma_0/2$  in Eq. (17) is set by fiat to 42 mb, or to Ref. [2], where initial saturation scale is varied within a large range. The "optical Glauber" initial condition (17) also brings to evidence the advantage of the MV<sup>e</sup> parametrization, which achieves a good fit to HERA data while imposing  $\gamma = 1$ . In contrast to the MV<sup> $\gamma$ </sup> fit, this functional form avoids the ambiguity encountered in e.g. [5] of whether the factor  $AT_A(\mathbf{b}_T)\sigma_0/2$ should be replaced by  $(AT_A(\mathbf{b}_T)\sigma_0/2)^{\gamma}$  to achieve a natural scaling of  $Q_8^2$  with the nuclear thickness.

The fully impact parameter dependent BK equation develops unphysical Coulomb tails which would need an additional screening mechanism at the confinement scale (see e.g. [45–48]). We therefore solve the scattering amplitudes for each  $\mathbf{b}_T$  independently. Due to the rapid increase of the scattering amplitude at low densities (large  $|\mathbf{b}_T|$ ) this effectively causes the nucleus to grow rapidly on the edges at large energies. To demonstrate this we plot in Fig. 5 the saturation scale  $Q_s^2$  of the nucleus as a function of impact parameter  $\mathbf{b}_T$ , using again the model-independent definition of  $Q_{\rm s}$  as the solution of  $\mathcal{N}(\mathbf{r}_T^2 = 2/Q_s^2, \mathbf{b}_T) = 1 - e^{-1/2}$ . The saturation scale of the lead nucleus falls below the proton saturation scale at  $|\mathbf{b}_T| \gtrsim 6.3 \,\mathrm{fm}$ , which corresponds to centrality  $\gtrsim 70\%$ , see Table III. Due to the unphysical increase of the gluon density at very large  $|\mathbf{b}_T|$  we do not consider this parametrization to be reliable in that region. Instead, for calculating minimum bias observables we simply scale up from proton-proton collisions by assuming that  $R_{pA} = 1$  for very large impact parameters (see below). A more refined treatment of the nuclear edge would be possible by replacing the optical Glauber framework by a Monte Carlo one among the lines of [5], but the edge region gives a very small contribution to total inclusive cross sections and this would have a negligible effect on the observables considered in this paper.

When computing proton-nucleus cross sections we compute convolutions of the nuclear and the proton unintegrated gluon distributions. In terms of the dipole amplitudes the  $k_T$  factorization formula now reads

$$\frac{\mathrm{d}N(\mathbf{b}_T)}{\mathrm{d}y\mathrm{d}^2\mathbf{k}_T} = \frac{\sigma_0/2}{(2\pi)^2} \frac{C_{\mathrm{F}}}{2\pi^2\mathbf{k}_T^2\alpha_{\mathrm{s}}} \int \frac{\mathrm{d}^2\mathbf{q}_T}{(2\pi)^2} \mathbf{q}_T^{\ 2}\tilde{S}^p(\mathbf{q}_T) \times (\mathbf{k}_T - \mathbf{q}_T)^2\tilde{S}^A(\mathbf{k}_T - \mathbf{q}_T), \quad (18)$$

where  $\tilde{S}^p$  and  $\tilde{S}^A$  are Fourier transforms of the dipoleproton and dipole-nucleus scattering matrices, respec-

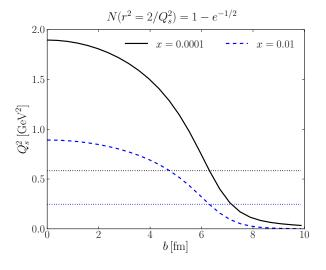


FIG. 5: Saturation scale of the lead nucleus at  $x = 10^{-2}$ and at  $x = 10^{-4}$  as a function of impact parameter obtained using the MV<sup> $\gamma$ </sup> initial condition. The dashed lines show the saturation scale of the proton at the same values of x.

tively. Assuming moreover that the transverse momentum of the produced parton is much larger than the proton saturation scale we get the hybrid formalism result

$$\frac{\mathrm{d}N(\mathbf{b}_T)}{\mathrm{d}y\mathrm{d}^2\mathbf{k}_T} = \frac{1}{(2\pi)^2} xg(x, \mathbf{k}_T^{\ 2})\tilde{S}^A(\mathbf{k}_T).$$
(19)

Notice that, in contrast to Eq. (12) in this case we do not get a factor  $(\sigma_0/2)/\sigma_{\text{inel}}$  in the yield.

Let us then show that with this parametrization we get  $R_{pA} \rightarrow 1$  at large transverse momenta. First we observe that at large  $|\mathbf{k}_T|$  (when also x approaches the initial condition value) the particle yield in proton-nucleus collisions is

$$dN^{pA} \sim xg\tilde{S}^{A}(\mathbf{k}_{T})$$

$$\sim xg \int d^{2}\mathbf{r}_{T}e^{i\mathbf{k}_{T}\cdot\mathbf{r}_{T}} \exp\left(-\frac{AT_{A}(b)}{2}\sigma_{dip}^{p}\right)$$

$$\sim xgAT_{A}(b)\frac{\sigma_{0}}{2}\mathcal{N}^{p}.$$
 (20)

On the other hand in proton-proton collisions we get

$$\mathrm{d}N^{pp} \sim \frac{\sigma_0/2}{\sigma_{\mathrm{inel}}} x g \mathcal{N}^p.$$
 (21)

Now as  $N_{\rm bin} = AT_A \sigma_{\rm inel}$ , the nuclear modification ratio is

$$R_{pA} = \frac{\mathrm{d}N^{pA}}{N_{\rm bin}\mathrm{d}N^{pp}} \to 1 \tag{22}$$

at all  $\sqrt{s}$ , even as  $\sigma_{\text{inel}}$  and thus  $N_{\text{bin}}$  are changing with  $\sqrt{s}$  while the initial saturation scale  $Q_{s0}$  is not. This is in marked contrast to e.g. Refs. [4, 5, 49]), where the physics of high energy evolution is basically the same,

but the treatment of the transverse geometry different, resulting in a variety of very different predictions for the high transverse momentum behavior of  $R_{pA}$ .

Once the dipole-nucleus amplitude is known, one immediately gets the unintegrated gluon distribution of the nucleus at fixed impact paramter  $\mathbf{b}_T$  from Eq. (9):

$$\varphi^{A}(\mathbf{k}_{T}, \mathbf{b}_{T}) = \frac{C_{\mathrm{F}}}{8\pi^{3}\alpha_{\mathrm{s}}} \mathbf{k}_{T}^{4} \tilde{S}^{A}(\mathbf{k}_{T}, \mathbf{b}_{T}).$$
(23)

In order to obtain estimates for the dipole-nucleus scattering amplitude at large impact parameters we assume that in the region where the saturation scale of the nucleus would fall below the corresponding scale of the proton, at  $|\mathbf{b}_T| > b_0$ , we obtain the differential particle production yield in proton-nucleus collision by using the expanded form Eq. (20) at all r. This expansion is justified because at large impact parameters the combination  $AT_A(b)$  is small. This gives, substituting  $AT_A = N_{\rm bin}/\sigma_{\rm inel}$ ,

$$\mathrm{d}N^{pA} \sim xgN_{\mathrm{bin}} \frac{\sigma_0/2}{\sigma_{\mathrm{inel}}} N^p = N_{\mathrm{bin}} \mathrm{d}N^{pp}.$$
 (24)

Notice that this parametrization is equivalent to imposing  $R_{pA} = 1$  at large impact parameters.

In proton-nucleus collisions it is not possible to determine the impact parameter by measuring the total multiplicity as well as in heavy ion collisions, due to the large multiplicity fluctuations for a fixed impact parameter. The first LHC proton-lead results are divided to centrality classes based on multiplicity or energy deposit in forward calorimeters. This is theoretically difficult quantity to handle, so we assume that we can obtain reasonable estimates for different centrality classes by using a standard optical Glauber model described briefly in Appendix A.

#### V. RESULTS

In Fig. 6 we show the single inclusive  $\pi^0$  and negative hadron yields computed using the hybrid formalism at  $\sqrt{s} = 200$  GeV and compare with the experimental data from RHIC [39, 50, 51]. As an initial condition for the BK evolution we use MV, MV<sup> $\gamma$ </sup> and MV<sup>e</sup> fits. We recall that all fits, especially MV<sup> $\gamma$ </sup> and MV<sup>e</sup>, give good description of the HERA DIS data (see Fig. 2). We observe that all initial conditions yield very similar particle spectra, and especially the STAR  $\pi^0$  spectra work very well, using K = 2.5. The agreement with BRAHMS and PHENIX data is still reasonably good even though the  $p_T$  slope is not exactly correct.

Fig. 7 shows a comparison with the CDF charged hadron data [40] at  $\sqrt{s} = 1960$  GeV computed using  $k_T$ factorization. The Tevatron data seems to require a Kfactor  $K \sim 2$ , and our calculation slightly overestimates the yield at small  $p_T$ . The standard MV model does not any more give a reasonable description of the data, whereas the MV<sup> $\gamma$ </sup> and MV<sup>e</sup> models are in good agreement, still giving a slightly wrong slope at small  $p_T$ .

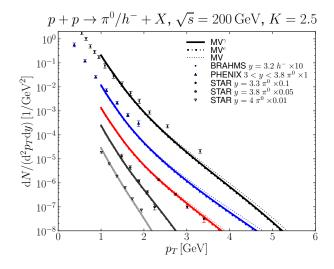


FIG. 6: Single inclusive  $\pi^0$  and negative hadron production computed using MV, MV<sup>e</sup> and MV<sup> $\gamma$ </sup> initial conditions compared with RHIC data from STAR [39], PHENIX [50] and BRAHMS [51] collaborations.

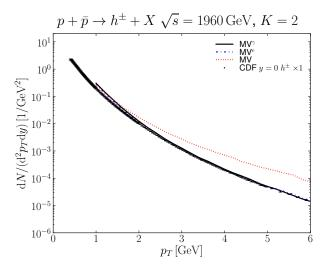


FIG. 7: Single inclusive charged hadron production computed using MV,  $MV^e$  and  $MV^{\gamma}$  initial conditions compared with CDF data [40].

The single inclusive  $\pi^0$  and charged hadron yields at  $\sqrt{s} = 7000$  GeV computed using  $k_T$ -factorization and compared with ALICE [52] and CMS [53] data are shown in Fig. 8. Both MV<sup> $\gamma$ </sup> and MV<sup>e</sup> models describe the data well without any additional K factor<sup>2</sup>. The pure MV

 $<sup>^2</sup>$  As the Tevatron data seems to require a K factors  $\sim 2$  and no such a factor is needed for the LHC, it seems that the required K factor decreases as a function of energy. A similar result for LO pQCD calculations was found in Ref. [56].

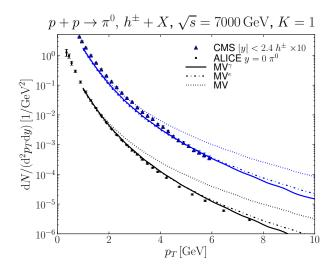


FIG. 8: Single inclusive  $\pi^0$  production computed using MV, MV<sup> $\gamma$ </sup> and MV<sup>e</sup> initial conditions at  $\sqrt{s} = 7000$  GeV compared with ALICE  $\pi^0$  [52] and CMS charged hadron data [53]. The CMS yield is computed at y = 0.

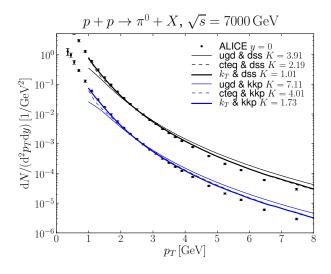


FIG. 9: Single inclusive  $\pi^0$  production at  $\sqrt{s} = 7000$  GeV compared with ALICE  $\pi^0$  [52] data computed using  $k_T$ -factorization and the hybrid formalism with CTEQ and UGD parton distribution functions and DSS (upper curves, multiplied by 10) and KKP (lower curves) fragmentation functions. The initial condition for the BK evolution is MV<sup>e</sup>.

model gives a too hard spectrum, similarly as with the Tevatron data.

In order to study the sensitivity to different ingredients we compute also the neutral pion spectrum at LHC energies using both  $k_T$ -factorization and the hybrid formalism using the MV<sup>e</sup> initial condition. The results are shown in Fig. 9. With the hybrid formalism we use both CTEQ parton distribution functions and a gluon distribution obtained by integrating the unintegrated gluon

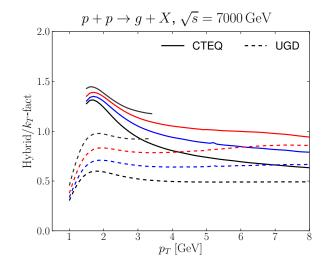


FIG. 10: Single inclusive gluon production spectrum at  $\sqrt{s} =$  7000 GeV obtained by using the hybrid formalism and CTEQ (solid lines) or UGD (dashed lines) parton gluon distribution functions normalized by the corresponding spectrum obtained by using the  $k_T$  factorization. The rapidities are, from bottom to top, y = 0, 1, 2, 3. The results are shown in the kinematical region where  $x < 10^{-2}$ .

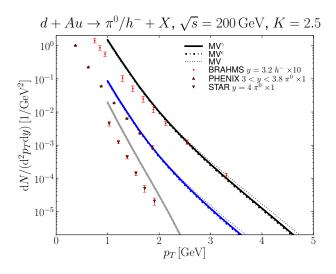


FIG. 11: Single inclusive  $\pi^0$  and negative hadron production at  $\sqrt{s} = 200$  GeV d+Au collisions compared with BRAHMS [51], STAR [39] and PHENIX [54] data.

distribution, see Eq. (13). We also compare the DSS and KKP fragmentation functions (we use consistently only LO distributions in this work). The results are scaled by a K factor which is chosen to fit the data around  $\mathbf{p}_T \approx 2 \,\text{GeV}$ . We observe that apart from the different overall normalization the different model combinations give very similar spectra, the hybrid formalism with unintegrated gluon distribution PDF deviating slightly from

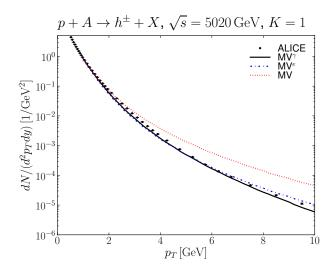


FIG. 12: Single inclusive charged hadron production in minimum bias p+Pb collisions at  $\sqrt{s} = 5020$  GeV computed using the  $k_T$  factorization and compared with ALICE data [55].

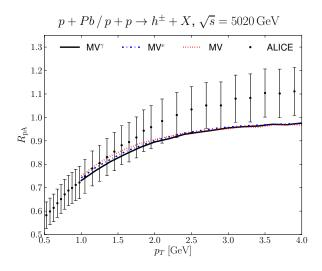


FIG. 13: Minimum bias nuclear suppression factor  $R_{pA}(y = 0)$  at different centrality classes computed using  $k_T$  factorization and MV<sup> $\gamma$ </sup>, MV<sup>e</sup> and MV model initial conditions compared with the minimum bias ALICE data [55] at smallest  $p_T$  region.

the data at large  $|\mathbf{p}_T|$ . Notice that when using the UGD parton distribution function we can only compute the gluon channel as we have no straightforward way to obtain the quark distribution from the gluon density. Similar conclusions are obtained when the analysis is performed with NLO PDFs and FFs, when one generally needs slightly larger K factors and the  $\mathbf{p}_T$  slope obtained using the hybrid formalism is slightly worse.

We can conclude from Fig. 9 that the absolute normal-

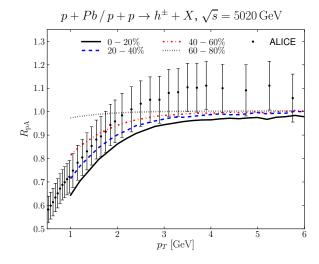


FIG. 14: Centrality dependence of  $R_{pA}(y=0)$  computed using  $k_T$  factorization and  $MV^e$  initial condition compared with the ALICE data [55].

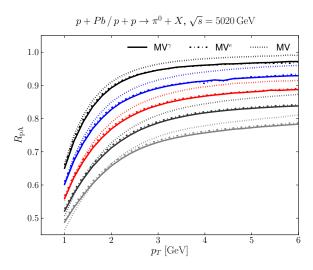


FIG. 15: Rapidity dependence of the nuclear modification factor at rapidities y = 2, 3, 4, 5, 6 (from top to bottom) using the MV, MV<sup> $\gamma$ </sup> and MV<sup>e</sup> initial conditions.

ization depends strongly on the choice of hybrid vs.  $k_T$ -factorized formalisms, and also the fragmentation function set used. The  $\mathbf{p}_T$  slope, on the other hand, is a more solid prediction of the BK evolution. This is easily understood as the  $\mathbf{p}_T$  is directly related to the probed Bjorken x of the target, as (neglecting fragmentation)  $x \sim p_T e^{-y}/\sqrt{s}$ , thus the  $\mathbf{p}_T$  dependence is given by the BK equation.

In order to study the differences between the  $k_T$ -factorization and the hybrid formalisms we plot in Fig. 10 the parton level gluon production yield at rapidities y = 0, 1, 2 and 3 at LHC energies,  $\sqrt{s} = 7000$  GeV com-



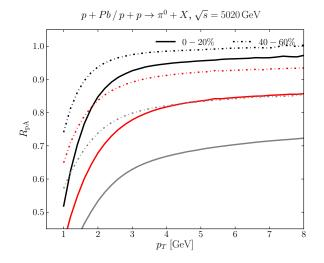


FIG. 16: Nuclear modification factor at rapidities y = 2, 4, 6 (from top to bottom) using the MV<sup> $\gamma$ </sup> initial condition at centrality classes 0 - 20% and 40 - 60%.

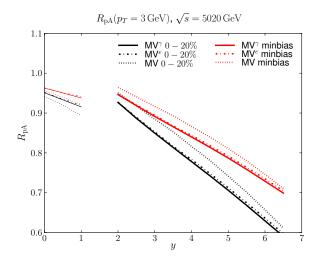


FIG. 17: Rapidity and centrality dependence of the nuclear modification factor in neutral pion production in 0-20% most central (solid lines) and minimum bias collisions using MV,  $MV^{\gamma}$  and  $MV^{e}$  initial conditions. Thin lines at  $y \leq 1$  are computed using the  $k_{T}$  factorization and thick lines at  $y \geq 2$  using the hybrid formalism.

puted using the hybrid formalism (with both CTEQ and UGD parton distribution function) and normalized by the corresponding yield obtained using  $k_T$ -factorization. We observe that at more forward rapidities, where the saturation scale of one of the protons is relatively small, the hybrid formalism and the  $k_T$  factorization are relatively close to each other. This is especially clear when the gluon distribution is computed from the same dipole amplitude (called UGD parton distribution function). We conclude that as the  $k_T$ -factorization and the hybrid function is computed from the same dipole amplitude (called UGD parton distribution function).

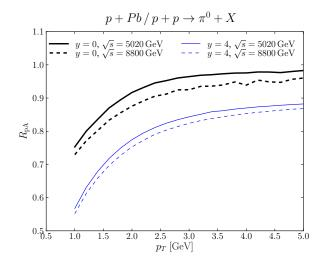


FIG. 18: Center of mass energy  $(\sqrt{s})$  dependence of the nuclear modification factor in neutral pion production in minimum-bias p+Pb collisions. computed using the  $MV^e$  initial condition. The results at midrapidity y = 0 are computed using the  $k_T$  factorisation and at y = 4 the hybrid formalism is used.

brid formalisms are relatively close to each other around  $y \sim 2$ , and as the  $k_T$ -factorization can not be used in kinematics when the x of one of the protons is large, it is reasonable to switch to the hybrid formalism around  $y \sim 2$ .

Let us then discuss proton-nucleus and deuteronnucleus collisions. In Fig. 11 we present the single inclusive  $\pi^0$  and negative charged hadron production yields in minimum bias deuteron-nucleus collisions at forward rapidities computed using the hybrid formalism with different initial conditions for the BK evolution and compared with the RHIC data [39, 51, 54]. We use here the same Kfactor K = 2.5 that was required to obtain correct normalization with the RHIC pp data. The  $p_T$  slopes agree roughly with the data, the agreement being very good with the STAR data. The absolute normalization now works relatively well with the BRAHMS and PHENIX data (which were underestimated in proton-proton case) whereas the STAR yield is overestimated by a factor of  $\sim 2$ .

In Fig. 12 we show the single inclusive charged hadron yield in proton-lead collisions compared with the ALICE data [55]. The conclusion is very similar as for protonproton collisions (see Fig. 8): the pure MV model gives a completely wrong  $p_T$  slope, but both MV<sup> $\gamma$ </sup> and MV<sup>e</sup> models describe the data well.

In Fig. 13 we compare our result for midrapidity minimum bias  $R_{pA}$  with ALICE charged hadron measurements [55]. Even though the  $p_T$  spectra obtained using the MV<sup> $\gamma$ </sup> and MV<sup>e</sup> initial conditions are very different from the pure MV model, all three initial conditions yield a very similar  $R_{pA}$ . Recall that we get exactly  $R_{pA} \rightarrow 1$ at large  $p_T$ , consistently with the ALICE result. The centrality dependence of midrapidity  $R_{pA}$  is shown in Fig. 14. Here we only compute results using the MV<sup>e</sup> initial condition as the results obtained using different initial conditions are basically the same. The centrality dependence is relatively weak, the results start to differ only at most peripheral classes where centrality  $\gtrsim 60\%$ . Notice that in our calculation we set explicitly  $R_{pA} = 1$ at centralities  $\gtrsim 70\%$ , see discussion in Sec. IV.

Let us then present predictions for the future  $R_{pA}$  measurements. In Fig. 15 we show  $R_{pA}$  at  $\sqrt{s} = 5020$  GeV in minimum bias collisions at forward rapidities. As can be seen from Fig. 10, at more forward rapidities the hybrid formalism and the  $k_T$ -factorization are closer to each other, and we compute the nuclear suppression factors using the hybrid formalism at  $y \ge 2$ . Note that it is not possible to use  $k_T$  factorization in this kinematical region as one also has a relatively large component from the large-x part of the proton. We compute  $R_{pA}$  using the MV,  $MV^{\gamma}$  and  $MV^{e}$  initial conditions, and we see that their difference remains small at all rapidities. The centrality dependence of  $R_{pA}$  is shown in Fig. 16. At y = 2 most central and peripheral collisions give a similar  $R_{pA}$ , and the difference between the two centrality classes increases when we move to more forward rapidities.

We observe slightly less suppression than obtained in Ref. [5] where the saturation scale of the nucleus is computed in a Monte Carlo Glauber model. We conjecture that this is due to the fact that since  $\sigma_0/2 < 42$  mb, the nuclear  $Q_s$  is smaller than assumed in Ref. [5]. The evolution speed obtained using the Monte Carlo method is very similar than what is obtained in this work.

In order to further demonstrate the evolution speed of the nuclear modification factor we plot  $R_{pA}(\mathbf{p}_T = 3 \,\text{GeV})$ for neutral pion production at LHC energies in Fig. 17 in most central and minimum bias collisions. We compute  $R_{pA}$  close to midrapidity using  $k_T$ -factorization and at forward rapidites using the hybrid formalism, where we use CTEQ the parton distribution function and also include the quark initated channel. Thus the obtained curve is not exactly continuous. The evolution speed close to midrapidity (where  $k_T$ -factorization should be valid) is slightly slower than at more forward rapidities where the hybrid formalism is more reliable. The MV model initial condition gives a slightly different result than the  $MV^{\gamma}$  and  $MV^{e}$  models, and all dipole models give basically the same evolution speed. Thus  $R_{pA}$ is not sensitive to the details of the initial dipole amplitude, and the evolution speed of  $R_{pA}$  is driven by the BK evolution. The centrality and especially rapidity evolution speed is significantly faster than in a NLO pQCD calculation using the EPS09s nuclear parton distribution functions [57, 58].

Finally we demonstrate the energy dependence of the nuclear modification factor by showing in Fig. 18  $R_{pA}$  at midrapidity and at y = 4 in minimum-bias p+Pb collisions. Increasing the energy from the current  $\sqrt{s} = 5020$  GeV to the design energy  $\sqrt{s} = 8800$  GeV (where we use

 $\sigma_{\text{inel}} = 75 \text{ mb } [41]$ ) does not change  $R_{pA}$  significantly, and we get midrapidity  $R_{pA} \rightarrow 1$  at large  $p_T$  at all  $\sqrt{s}$  as discussed in Sec. IV. The result differs significantly from the corresponding prediction shown in Ref. [4] where a much faster energy evolution was predicted.

# VI. CONCLUSIONS

Taking only input from electron-proton deep inelastic scattering and standard nuclear geometry we compute single inclusive hadron production in proton-proton and proton-nucleus collisions from the Color Glass Condensate framework. We observe that in order to obtain a consistent description of all the single inclusive data one has to modify the MV model, which is used as an initial condition for the BK evolution. We show that while a modification is required, one does not have to introduce an anomalous dimension  $\gamma > 1$ , but instead it is enough to take the infrared cutoff in the MV model to be a fit parameter. Using the pure MV model (without anomalous dimension or modification to the infrared cutoff) one also obtains a reasonable good description of the HERA and RHIC data, but Tevatron and LHC proton-proton data clearly favour models with an anomalous dimension or scaling of the infrared cutoff parameter.

We obtain a good description of the available protonnucleus and deuteron-nucleus data, the absolute normalizations of the RHIC results being difficult to reproduce simultaneously, as is the case also with the RHIC forward proton-proton data. We obtain exactly  $R_{pA} \rightarrow 1$  at large  $\mathbf{p}_T$  which is a natural requirement and consistent with the available ALICE data, and follows directly from our consistent treatment of the difference between the proton transverse areas measured in DIS and the inelastic proton-proton cross section. We present predictions for the future forward  $R_{pA}$  measurements. Especially we find that the rapidity evolution of the  $R_{pA}$  at fixed  $\mathbf{p}_T$  is a solid prediction of the CGC, given by the BK equation.

## Appendix A: Optical glauber

Let us briefly specify the optical Glauber model used here. In a proton-nucleus collision at an impact parameter  $\mathbf{b}_T$  the number of binary collisions is given by

$$N_{\rm bin} = AT_A(\mathbf{b}_T)\sigma_{\rm inel} \tag{A1}$$

where  $\sigma_{\text{inel}}$  is the total inelastic nucleon-nucleon cross section and  $T_A(\mathbf{b}_T)$  is the transverse thickness function of the nucleus obtained by integrating the Woods-Saxon distribution

$$\rho_A(\mathbf{b}_T, z) = \frac{n}{1 + \exp\left[\frac{\sqrt{\mathbf{b}_T^2 + z^2} + R_A}{d}\right]}$$
(A2)

over the longitudinal distance z. The parameters are  $d = 0.54 \,\mathrm{fm}$  and  $R_A = (1.12 A^{1/3} - 0.86 A^{-1/3}) \,\mathrm{fm}$ . The

| Bin      | $b_1$ [fm] | $b_2$ [fm] | $\langle N_{\rm bin}/2 \rangle$ |
|----------|------------|------------|---------------------------------|
| 0-20%    | 0.0        | 3.26       | 8.45                            |
| 20 - 40% | 3.26       | 4.62       | 6.95                            |
| 40-60%   | 4.62       | 5.66       | 5.03                            |
| 60-80%   | 5.66       | 6.61       | 2.89                            |
| 0-100%   | 0          |            | 4.95                            |

TABLE II: Impact parameter intervals and number of binary collisions in deuteron-gold collisions for different centrality classes at RHIC energies, where  $\sqrt{s} = 200 \text{ GeV}$  and  $\sigma_{\text{inel}} = 42$  mb. We assume that assume that deuteron consist of two independent nucleons, giving  $N_{\text{bin}}^{dA} = 2N_{\text{bin}}^{pA}$ .

distribution is normalized to unity,  $\int d^2 \mathbf{b}_T dz \rho_A(\mathbf{b}_T, z) = 1.$ 

The probability for having an inelastic collision is

$$p(\mathbf{b}_T) \approx 1 - e^{-AT_A(\mathbf{b}_T)\sigma_{\text{inel}}},$$
 (A3)

and the total inelastic proton-nucleus cross section is then

$$\sigma_{\text{inel}}^{pA} = \int d^2 \mathbf{b}_T \, p(\mathbf{b}_T). \tag{A4}$$

A centrality class  $(c_1 - c_2)$ % corresponds to impact parameter interval  $[b_1, b_2]$  for which

$$(c_1 - c_2)\% = \frac{1}{\sigma_{\text{inel}}^{pA}} \int_{b_1}^{b_2} \mathrm{d}^2 \mathbf{b}_T p(\mathbf{b}_T).$$
 (A5)

The (0-c)% most central collisions give c% of the total inelastic proton-nucleus cross section.

- J. L. Albacete, N. Armesto, J. G. Milhano,
   P. Quiroga-Arias and C. A. Salgado, *Eur. Phys. J.* C71 (2011) 1705 [arXiv:1012.4408 [hep-ph]].
- [2] A. H. Rezaeian, M. Siddikov, M. Van de Klundert and R. Venugopalan, *Phys.Rev.* D87 (2013) 034002
   [arXiv:1212.2974 [hep-ph]].
- [3] A. H. Rezaeian and I. Schmidt, arXiv:1307.0825 [hep-ph].
- [4] P. Tribedy and R. Venugopalan, *Phys. Lett.* B710 (2012) 125 [arXiv:1112.2445 [hep-ph]].
- [5] J. L. Albacete, A. Dumitru, H. Fujii and Y. Nara, *Nucl. Phys.* A897 (2013) 1 [arXiv:1209.2001 [hep-ph]].
- [6] A. H. Rezaeian, *Phys.Lett.* B718 (2013) 1058 [arXiv:1210.2385 [hep-ph]].
- [7] T. Lappi and H. Mäntysaari, Nucl. Phys. A908 (2013) [arXiv:1209.2853 [hep-ph]].
- [8] J. L. Albacete and C. Marquet, *Phys. Rev. Lett.* 105 (2010) 162301 [arXiv:1005.4065 [hep-ph]].
- [9] A. Stasto, B.-W. Xiao and D. Zaslavsky, *Phys. Rev.* D86 (2012) 014009 [arXiv:1204.4861 [hep-ph]].
- [10] J. Jalilian-Marian and A. H. Rezaeian, *Phys. Rev.* D86 (2012) 034016 [arXiv:1204.1319 [hep-ph]].
- [11] H. Kowalski, L. Motyka and G. Watt, *Phys. Rev.* D74 (2006) 074016 [arXiv:hep-ph/0606272].

$$\langle N_{\rm bin} \rangle_{b_1, b_2} = \frac{\int_{b_1}^{b_2} \mathrm{d}^2 \mathbf{b}_T N_{\rm bin}(\mathbf{b}_T)}{\int_{b_1}^{b_2} \mathrm{d}^2 \mathbf{b}_T p(\mathbf{b}_T)},$$
 (A6)

where the denominator is  $(c_1 - c_2)\%$  of the total inelastic proton-nucleus cross section  $\sigma_{\text{inel}}^{pA}$ . The centrality classes and the corresponding values of  $N_{\text{bin}}$  for RHIC and LHC energies are shown in Tables II and III.

The particle yield in a centrality class is computed as

$$\frac{\mathrm{d}N}{\mathrm{d}y\mathrm{d}^{2}\mathbf{k}_{T}} = \frac{\int \mathrm{d}^{2}\mathbf{b}_{T} \frac{\mathrm{d}N(\mathbf{b}_{T})}{\mathrm{d}y\mathrm{d}^{2}\mathbf{k}_{T}}}{\int \mathrm{d}^{2}\mathbf{b}_{T} p(\mathbf{b}_{T})},\tag{A7}$$

where integration limits are set according to the corresponding centrality class.

#### Acknowledgements

We thank I. Helenius and L. Korkeala for discussions and M. Chiu for providing us the PHENIX  $\pi^0$  yield in proton-proton collisions. This work has been supported by the Academy of Finland, projects 133005, 267321, 273464 and by computing resources from CSC – IT Center for Science in Espoo, Finland. H.M. is supported by the Graduate School of Particle and Nuclear Physics.

| Bin      | $b_1$ [fm] | $b_2$ [fm] | $\langle N_{\rm bin} \rangle$ |
|----------|------------|------------|-------------------------------|
| 0-20%    | 0.0        | 3.47       | 14.24                         |
| 20-40%   | 3.47       | 4.91       | 11.41                         |
| 40-60%   | 4.91       | 6.01       | 7.66                          |
| 60-80%   | 6.01       | 6.99       | 3.68                          |
| 0 - 100% | 0.0        |            | 7.69                          |

TABLE III: Impact parameter intervals and number of binary collisions in proton-lead collisions at LHC energies, where  $\sqrt{s} = 5020$  GeV and  $\sigma_{\text{inel}} = 70$  mb.

- [12] T. Lappi and H. Mäntysaari, *Phys. Rev.* C87 (2013) 032201 [arXiv:1301.4095 [hep-ph]].
- [13] T. Lappi, *Phys. Lett.* B703 (2011) 325
   [arXiv:1105.5511 [hep-ph]].
- [14] B. Schenke, P. Tribedy and R. Venugopalan, *Phys. Rev. Lett.* **108** (2012) 252301 [arXiv:1202.6646 [nucl-th]].
- [15] C. Gale, S. Jeon, B. Schenke, P. Tribedy and R. Venugopalan, *Phys. Rev. Lett.* **110** (2013) 012302
   [arXiv:1209.6330 [nucl-th]].
- [16] I. Balitsky and G. A. Chirilli, Phys. Rev. D77 (2008)

014019 [arXiv:0710.4330 [hep-ph]].

- [17] G. A. Chirilli, B.-W. Xiao and F. Yuan, *Phys. Rev.* D86 (2012) 054005 [arXiv:1203.6139 [hep-ph]].
- [18] A. M. Stasto, B.-W. Xiao and D. Zaslavsky, arXiv:1307.4057 [hep-ph].
- [19] I. Balitsky, Nucl. Phys. B463 (1996) 99 [arXiv:hep-ph/9509348].
- [20] Y. V. Kovchegov, Phys. Rev. D60 (1999) 034008 [arXiv:hep-ph/9901281 [hep-ph]].
- [21] Y. V. Kovchegov, *Phys. Rev.* D61 (2000) 074018 [arXiv:hep-ph/9905214].
- [22] H1 and ZEUS collaboration, F. Aaron *et. al.*, *JHEP* 1001 (2010) 109 [arXiv:0911.0884 [hep-ex]].
- [23] Y. V. Kovchegov and E. Levin, *Quantum chromodynamics at high energy*. Cambridge University Press, 2012.
- [24] I. Balitsky, Phys. Rev. D75 (2007) 014001 [arXiv:hep-ph/0609105 [hep-ph]].
- [25] ZEUS collaboration, S. Chekanov et. al., Nucl. Phys. B695 (2004) 3 [arXiv:hep-ex/0404008].
- [26] H1 collaboration, A. Aktas et. al., Eur. Phys. J. C46 (2006) 585 [arXiv:hep-ex/0510016].
- [27] L. D. McLerran and R. Venugopalan, *Phys. Rev.* D49 (1994) 2233 [arXiv:hep-ph/9309289].
- [28] J. Kuokkanen, K. Rummukainen and H. Weigert, arXiv:1108.1867 [hep-ph].
- [29] Y. V. Kovchegov and H. Weigert, Nucl. Phys. A784 (2007) 188 [arXiv:hep-ph/0609090 [hep-ph]].
- [30] T. Lappi and H. Mäntysaari, Eur. Phys. J. C73 (2013) 2307 [arXiv:1212.4825 [hep-ph]].
- [31] Y. V. Kovchegov and K. Tuchin, *Phys. Rev.* D65 (2002) 074026 [arXiv:hep-ph/0111362 [hep-ph]].
- [32] J. P. Blaizot, T. Lappi and Y. Mehtar-Tani, Nucl. Phys. A846 (2010) 63 [arXiv:1005.0955 [hep-ph]].
- [33] D. Kharzeev, Y. V. Kovchegov and K. Tuchin, *Phys. Rev.* D68 (2003) 094013 [arXiv:hep-ph/0307037 [hep-ph]].
- [34] J. P. Blaizot, F. Gelis and R. Venugopalan, Nucl. Phys. A743 (2004) 13 [arXiv:hep-ph/0402256 [hep-ph]].
- [35] F. Dominguez, C. Marquet, B.-W. Xiao and F. Yuan, *Phys. Rev.* D83 (2011) 105005 [arXiv:1101.0715 [hep-ph]].
- [36] J. Pumplin, D. Stump, J. Huston, H. Lai, P. M. Nadolsky *et. al.*, *JHEP* **0207** (2002) 012 [arXiv:hep-ph/0201195 [hep-ph]].
- [37] H1 collaboration, F. Aaron *et. al.*, *JHEP* 1005 (2010)
   032 [arXiv:0910.5831 [hep-ex]].
- [38] L. Frankfurt, M. Strikman and C. Weiss, *Phys. Rev.*

**D83** (2011) 054012 [arXiv:1009.2559 [hep-ph]].

- [39] STAR collaboration, J. Adams et. al., Phys. Rev. Lett. 97 (2006) 152302 [arXiv:nucl-ex/0602011 [nucl-ex]].
- [40] CDF collaboration, T. Aaltonen et. al., Phys. Rev. D79 (2009) 112005 [arXiv:0904.1098 [hep-ex]].
- [41] TOTEM collaboration, G. Antchev, P. Aspell,
   I. Atanassov, V. Avati, J. Baechler et. al., Europhys. Lett. 96 (2011) 21002 [arXiv:1110.1395 [hep-ex]].
- [42] P. Tribedy and R. Venugopalan, Nucl. Phys. A850 (2011) 136 [arXiv:1011.1895 [hep-ph]].
- [43] D. de Florian, R. Sassot and M. Stratmann, *Phys.Rev.* D75 (2007) 114010 [arXiv:hep-ph/0703242 [HEP-PH]].
- [44] H. Kowalski, T. Lappi and R. Venugopalan, *Phys. Rev. Lett.* **100** (2008) 022303 [arXiv:0705.3047 [hep-ph]].
- [45] K. J. Golec-Biernat and A. Stasto, Nucl. Phys. B668 (2003) 345 [arXiv:hep-ph/0306279 [hep-ph]].
- [46] J. Berger and A. Stasto, *Phys. Rev.* D83 (2011) 034015 [arXiv:1010.0671 [hep-ph]].
- [47] J. Berger and A. M. Stasto, *Phys. Rev.* D84 (2011) 094022 [arXiv:1106.5740 [hep-ph]].
- [48] J. Berger and A. M. Stasto, arXiv:1205.2037 [hep-ph].
- [49] J. L. Albacete and C. Marquet, *Phys. Lett.* B687 (2010) 174 [arXiv:1001.1378 [hep-ph]].
- [50] PHENIX collaboration, A. Adare et. al., Phys. Rev. Lett. 107 (2011) 172301 [arXiv:1105.5112 [nucl-ex]].
- [51] BRAHMS collaboration, I. Arsene *et. al.*, *Phys. Rev. Lett.* **93** (2004) 242303 [arXiv:nucl-ex/0403005 [nucl-ex]].
- [52] ALICE collaboration, B. Abelev et. al., Phys. Lett. B717 (2012) 162 [arXiv:1205.5724 [hep-ex]].
- [53] CMS collaboration, V. Khachatryan et. al., Phys. Rev. Lett. 105 (2010) 022002 [arXiv:1005.3299 [hep-ex]].
- [54] B. A. Meredith, A Study of Nuclear Effects using Forward-Rapidity Hadron Production and Di-Hadron Angular Correlations in √s<sub>NN</sub> = 200 GeV d+Au and p+p Collisions with the PHENIX Detector at RHIC. Ph.D. thesis at University of Illinois at Urbana-Champaign, 2011.
- [55] ALICE collaboration, B. Abelev et. al., arXiv:1210.4520 [nucl-ex].
- [56] K. Eskola and H. Honkanen, Nucl. Phys. A713 (2003) 167 [arXiv:hep-ph/0205048 [hep-ph]].
- [57] I. Helenius, K. J. Eskola, H. Honkanen and C. A. Salgado, *JHEP* **1207** (2012) 073 [arXiv:1205.5359 [hep-ph]].
- [58] I. Helenius. Private communication.