CoRoT and *Kepler* results: solar-like oscillators

S. Hekker

Astronomical Institute 'Anton Pannekoek', University of Amsterdam, Science Park 904, 1098 XH Amsterdam, The Netherlands email: S.Hekker@uva.nl, tel: +31 20 525 7491, fax: +31 20 525 7484

Abstract

The space-borne observatories CoRoT (Convection Rotation and planetary Transits) and *Kepler* have provided photometric time series data of unprecedented precision for large numbers of stars. These data have revolutionized the fields of transiting exoplanets and asteroseismology. In this review some important asteroseismic results obtained using data from the CoRoT and *Kepler* space missions concerning stars that show solar-like oscillations are discussed. These results comprise, among others, measurements of the location of the base of the convection zone and helium second-ionization zone in main-sequence stars, the presence (or not) of core-helium burning in red-giant stars, as well as differential rotation in these stars.

Keywords:

stars – main-sequence; stars – subgiants; stars – red giants; methods – asteroseismology

1 1. Introduction

Internal structure and compositions of stars as well as changes with evo-2 lution are broadly understood, but still have many challenges. Classical 3 photometric and spectroscopic observations do not expose the stellar inte-4 rior due to the extreme opacity of stellar material which masks the internal 5 structure from view. For the Sun the 5-minute acoustic oscillations allow 6 us to peer inside the Sun (helioseismology) and provide much needed in-7 formation about the internal structure of the Sun and the relevant physical 8 processes. We expect that oscillations in distant stars will also provide invalu-9 able probes of the internal structures of these stars. Oscillations in distant 10 stars have been measured from the ground (e.g. Kjeldsen et al., 1995; Carrier 11

Preprint submitted to Advances in Space Research

August 13, 2021

and Bourban, 2003; Bedding et al., 2004; Arentoft et al., 2008). However, 12 these observations have limitations with respect to 1) the length and conti-13 nuity of the observations, 2) number of stars that can be observed (mostly 14 relevant for spectroscopy, i.e. high-resolution spectrographs used for astero-15 seismology can only observe one star at a time, while in photometry many 16 stars can be observed during one integration), and 3) the signal-to-noise ratio 17 of the data (mostly relevant for photometry of low-amplitude oscillations). 18 Space missions have distinct advantages that overcome most of these prob-19 lems. Therefore, dedicated space-missions have been developed. The first 20 asteroseismic space mission MOST (Microvariability & Oscillations of STars, 21 Matthews et al., 2000) was launched on June 30, 2003. MOST is a Canadian 22 microsatellite observing bright stars (down to 6th magnitude) with a photo-23 metric precision of one part per million. In recent years major contributions 24 in asteroseismology have come from the space missions CoRoT and Kepler. 25 The $CoRoT^1$ (Convection Rotation and planetary Transits, Baglin et al., 26 2006) and $Kepler^2$ (Borucki et al., 2008) space missions have provided un-27 precedented photometric observations that allowed for many breakthroughs 28 in both stellar and exoplanet research. Some details and characteristics of 29 these missions are outlined here. 30

31 *1.1.* CoRoT

The objectives of the CoRoT mission were two-fold: discovering exoplan-32 ets down to super-earth radii and unravelling the internal structures of stars. 33 To achieve this the CoRoT spacecraft was equipped with a 27 cm-diameter 34 afocal telescope with an 8 square-degree field of view. To discover exoplan-35 ets via the transit method (when a planet crosses in front of its parent star 36 as viewed by an observer) nearly twelve thousand stars of magnitude 11-16 37 were observed simultaneously with a cadence of 512 or 32 seconds (i.e., a 38 measurement every 512 or 32 seconds). For seismology about 10 stars with 39 magnitude between 6 and 9 were monitored simultaneously during each run 40 at a cadence of 32 seconds. After the initial observing run of nearly 60 days 41 there were long runs of 150 days alternated with short runs of 20-30 days 42

¹The CoRoT space mission was developed and operated by the CNES, with participation of the Science Programs of ESA, ESA's RSSD, Austria, Belgium, Brazil, Germany, and Spain.

 $^{^2} Kepler$ is a NASA discovery class mission, whose funding is provided by NASA's Science Mission Directorate.

each monitoring a different patch of the sky around the so-called CoRoT
eyes. See Baglin et al. (2006), Auvergne et al. (2009) for further technical
details of the CoRoT telescope.

CoRoT has observed pre-main-sequence stars (e.g. Zwintz et al., 2013), 46 stars on the main-sequence ranging from O and B type stars (e.g. Belka-47 cem et al., 2009; Degroote et al., 2010) to stars slightly more massive than 48 the Sun (e.g. Michel et al., 2008), as well as more evolved subgiants (e.g. 49 Deheuvels and Michel, 2011), red giants (e.g. De Ridder et al., 2009), and 50 supergiants (Aerts et al., 2010b). Additionally, detailed studies of stars har-51 bouring planets have been performed (e.g. Ballot et al., 2011; Gaulme et al., 52 2010). 53

Launched in December 2006 the CoRoT mission had a nominal lifetime of 2.5 years. It exceeded this nominal period and has taken scientific data till November 2012.

57 1.2. Kepler

The *Kepler* mission was designed primarily to detect earth-size planets in 58 or near the habitable zone (region around a star in which it is theoretically 59 possible for a planet with sufficient atmospheric pressure to maintain liquid 60 water on its surface) and to determine what percentage of the billions of stars 61 in our galaxy have such planets. To this end a 0.95-meter Schmidt telescope 62 was designed to be able to observe a 105 square-degree field of view. Kepler 63 has been launched in 2009 and monitored about 150 000 stars at the same 64 time in a single field (Cygnus-Lyra region) with magnitudes between 9 and 65 16 and a cadence of 29.4 minutes (so-called long-cadence mode). Stars with 66 oscillation periods longer than about an hour, such as A and F stars (e.g. 67 Uytterhoeven et al., 2011), and B stars (e.g. Balona et al., 2011b) on the 68 main sequence, red giants (e.g. Bedding et al., 2010), RR Lyrae stars (e.g. 69 Kolenberg et al., 2010) as well as eclipsing binaries (e.g. Prša et al., 2011) 70 could be observed in this way. 71

Aditionally, the *Kepler* satellite was operated in a short cadence mode 72 in which 512 stars could be observed simultaneously at a cadence of 58.85 73 seconds (Gilliland et al., 2010). This allowed for asteroseismic analyses of 74 Sun-like stars and subgiants (e.g. Chaplin et al., 2010) which show oscilla-75 tions with periods of the order of a few minutes. Other stars observed in 76 this observing mode are compact oscillators such as sub-dwarf B stars (e.g. 77 Kawaler et al., 2010) and white dwarfs (e.g. Córsico et al., 2012), as well as 78 Ap stars (e.g. Balona et al., 2011a). 79

The nominal life time of the mission was 3.5 years. Following the nominal lifetime, the scientific exploitation of *Kepler* was extended but a failure in a reaction wheel put the satellite in safe mode in May 2013. Since then scientific data acquisition has ceased. The *Kepler* team is exploring all possibilities to solve the problem and put *Kepler* back in scientific operation mode.

The data of the CoRoT and *Kepler* satellites have already led to several breakthrough results in our understanding of the internal structures of stars as well as in the vast numbers and diversity of detected planetary systems. In the next section a more detailed description of asteroseismology is presented followed by a selection of important asteroseismic results obtained with CoRoT and *Kepler* for low-mass main-sequence stars, subgiants, and red-giant stars. This review finishes with some future perspectives.

93 2. Asteroseismology

94 2.1. Introduction

Asteroseismology is the study of the internal structures of stars by means of their intrinsic global oscillations. The characteristics of these oscillations are determined by the stellar interior and hence it is possible to infer the stellar structure from the oscillations. Many (but, as far as we know, not all) stars across the Hertzsprung-Russell diagram oscillate.

Stellar oscillations can be characterised by their frequencies, typical life-100 time (coherence time), amplitudes and mode identification. Oscillation modes 101 are identified by the radial order (n) indicating the number of nodes in the 102 radial direction, the spherical degree (ℓ) indicating the number of nodal lines 103 on the surface, and the azimuthal order (m) indicating the number of nodal 104 lines that pass through the rotation axis. Examples of $\ell = 3 \mod i$ with dif-105 ferent m values are shown in Figure 1. The mode identification in terms of 106 n, ℓ, m , the frequency and amplitude of the modes as well as effective tem-107 perature, surface gravity, and metallicity, allow for a study of the internal 108 structure of the star. The internal stellar structure can be studied by com-109 paring the observational results with results from stellar models, or directly 110 from the observational data as is the case for glitches (see Section 2.3.4). An 111 example of model dependent results is presented by Metcalfe et al. (2012), 112 while Mazumdar et al. (2012b) show model independent results. 113

There exist mainly two types of oscillators depending on the driving mechanism and their resulting mode pattern.

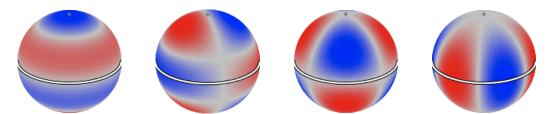


Figure 1: Schematic representation of $\ell = 3$ oscillation modes with m = 0, 1, 2, 3 from left to right. The blue areas indicate regions where the star expands while the red parts contract. The gray lines are the nodal lines with the dark gray dot at the top indicating the rotation axis, which lies in the plane of the paper. The equator is indicated in white. Figure obtained from non radial pulsator (NRP) animation creator (Schrijvers et al., 1997).

- 116 2.2. Driving mechanisms
- 117 2.2.1. Heat engine

Oscillations can be driven by a so-called heat engine. In this mechanism 118 a particular layer in the star gains heat during the compression part of the 119 oscillation cycle. This usually occurs in partially ionized layers of elements 120 with high opacity, such as hydrogen, helium, or iron. Inside these partially 121 ionized layers the energy, which would normally heat the zone, mostly goes 122 into increasing the ionization as the star is compressed. This increases the 123 opacity of the zone, trapping radiation more efficiently, and resulting in out-124 ward pressure. The zone is then driven outwards, cooling as it rises, which 125 increases the opacity and outward pressure. Further cooling of the zone 126 results in recombination of the ionized material, and with that a sudden de-127 crease in the opacity decreasing the outward pressure. Hence, the zone drops 128 back and the cycle can start again. Due to the role of opacity this is also 129 called κ mechanism. 130

The location of the layer(s) that act(s) as a heat engine is crucially important to effectively drive global oscillations as all other layers that lose heat on compression damp the oscillations. See for more details Aerts et al. (2010a).

Oscillators driven by the heat engine, such as Cepheids, have coherent oscillation modes with very long lifetimes and hence their oscillation peaks in the Fourier spectrum resemble δ -functions. The observed oscillations are affected by selection effects and the mode identification has to be obtained from multi-colour photometry (amplitude ratios and / or phase differences), or from high-resolution spectroscopy (line-profile variations).

141 2.2.2. Stochastic driving

Oscillations can be stochastically excited by the turbulent convection of 142 stars (e.g. Goldreich and Keeley, 1977; Goldreich and Kumar, 1988). Ef-143 fectively, some of the convective energy is transferred into energy of global 144 oscillations. The oscillations in the Sun are stochastically driven and damped. 145 Hence these type of oscillations are referred to as solar-like oscillations. It 146 is expected that in all stars with turbulent outer layers such oscillations are 147 excited. For a recent extensive overview of solar-like oscillators see Chaplin 148 and Miglio (2013). In addition to the oscillations the convection also pro-140 duces a convective background on which the p-mode spectrum is seated. See 150 Mathur et al. (2011b) for a description and characterization of the convective 151 background. 152

The stochastic driving and damping of solar-like oscillations results in a 153 finite mode lifetime (few minutes to about hundred days) of the oscillation 154 modes. This finite mode lifetime is visible as a typical width in the peaks 155 representing the oscillations in the Fourier spectrum, with shorter lifetimes 156 resulting in wider peaks. Additionally, in stochastic oscillators essentially all 157 modes are excited albeit with different amplitudes. This results in a clear 158 pattern of overtones in the Fourier spectrum (see top panel of Figure 2). This 159 is of great value for identifying the oscillation modes. 160

161

For the remainder of this review only stars with stochastically-driven solarlike oscillations will be considered.

164 2.3. Solar-like oscillators

Stars with a convective zone that excite stochastic oscillations extend 165 from low-mass $(M \leq 2M_{\odot})$ main-sequence stars till evolved red giants. Stars 166 on the main sequence are those that fuse hydrogen in their core. Then when 167 the core hydrogen is exhausted, the stars start to burn hydrogen in a shell 168 around an inert helium core, while the surface is cooling (subgiants). On the 169 red-giant branch the luminosity and radii of the stars increase up to the onset 170 of helium-core burning. Then the radii and surface temperatures decrease 171 and the helium-core burning stars settle on the horizontal branch (also called 172 red clump). 173

Oscillations can be trapped in a cavity in the outer layers of the star where the restoring force is pressure and the oscillations have the nature of standing acoustic waves. These oscillation modes are referred to as p-mode oscillations. The oscillations can also be trapped in an inner cavity in the

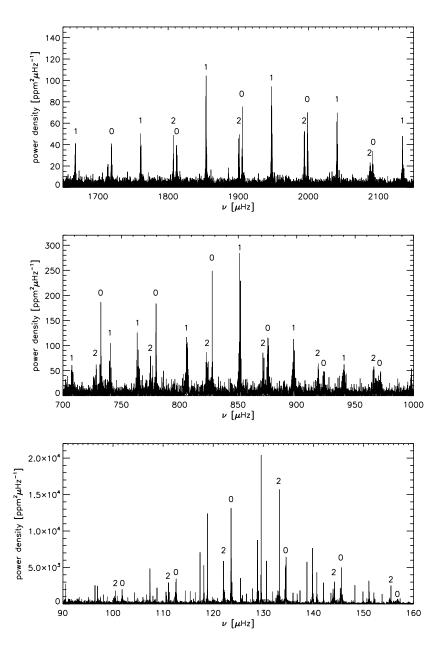


Figure 2: Fourier power density spectra of a main-sequence star (KIC 3656479 (top), Mathur et al., 2012), a subgiant (KIC 11395018 (middle), Mathur et al., 2011a), and a red giant (KIC 9145955, bottom). The numbers indicate the degree (ℓ) of the modes. The subgiant in the middle panel has a mixed mode pair at 740.3 and 764.0 μ Hz. This can be identified by the fact that two $\ell = 1$ modes are present between the $\ell = 0, 2$ pairs at ~ 730 and 770 μ Hz. The vertical dotted lines indicate $\nu_{\rm max}$ (Eq. 1) and the horizontal dashed-dotted line (top panel) indicates $\Delta \nu$ (Eq. 3).

inner radiative region of the stars where the restoring force is buoyancy and
the oscillations have the character of standing gravity waves. These are called
g-mode oscillations.

In the Sun the lower turning points of low-degree non-radial modes –that 181 can be observed in other stars- are roughly between 0.05 and 0.2 solar radius, 182 depending on the frequency and degree of the mode (e.g. Lopes and Turck-183 Chieze, 1994; García et al., 2008). Note, however, that the non-radial p modes 184 are most sensitive to the part of the cavity where they spend most time, i.e., 185 the part where the sound speed is lowest. The sound speed decreases towards 186 the surface, and hence the oscillations carry most information of the outer 187 part of the cavity. The g modes are most sensitive in a radiative region 188 deeper in the star below the lower turning point of the p modes. The dipole 189 asymptotic g-mode spacing in the Sun was measured by García et al. (2007). 190 Unfortunately, due to the small amplitude of the g modes at the surface of the 191 Sun, it has not been possible to detect g modes directly. When stars evolve 192 to the subgiant phase the frequencies of the oscillations in the p- and g-mode 193 cavities nearly overlap and a few so-called mixed modes can be observed (see 194 middle panel of Figure 2). Such modes have g-mode nature in the radiative 195 interior and p-mode nature in the outer cavity. For further evolved red-giant 196 stars a large number of frequencies in the g-mode cavity overlap with the 197 oscillation frequencies in the p-mode cavity and many mixed modes can be 198 observed (see bottom panel of Figure 2). 199

200 2.3.1. Pressure modes

P-mode oscillations in the Sun have a typical period of about 5 minutes 201 which corresponds to frequencies of roughly 3 mHz. Lower-mass stars on the 202 main-sequence are smaller and have oscillations with shorter periods, i.e., 203 higher frequencies. More evolved stars with larger radii show oscillations 204 with longer periods of hours to days, resulting in frequencies in the sub-mHz 205 or μ Hz regime. The typical frequency region in which the acoustic modes 206 oscillate can be characterised by $\nu_{\rm max}$, the frequency of maximum oscillation 207 power (vertical dotted lines in Fig. 2). This is an important diagnostic as it 208 scales with the mass (M), radius (R), and effective temperature (T_{eff}) of the 209 star (e.g. Brown et al., 1991; Kjeldsen and Bedding, 1995; Belkacem et al., 210 2011): 211

$$\nu_{\rm max} \propto \frac{M}{R^2 \sqrt{T_{\rm eff}}} \propto \frac{g}{\sqrt{T_{\rm eff}}},$$
(1)

with g the surface gravity.

The pattern of the frequencies in the Fourier spectrum can be described asymptotically by (Tassoul, 1980; Gough, 1986):

$$\nu_{n,\ell} \simeq \Delta \nu (n + \frac{\ell}{2} + \epsilon) - \delta \nu_{n,\ell}, \qquad (2)$$

where ν is frequency and ϵ is a phase term. $\Delta \nu$ is the regular spacing in frequency of oscillations with the same degree ℓ and consecutive orders n(horizontal dashed-dotted line in the top panel of Fig. 2). This is proportional to the inverse of the acoustic diameter, i.e. the sound travel time across a stellar diameter. Furthermore, it can be shown that $\Delta \nu$ is proportional to the square root of the mean density ($\overline{\rho}$) of the star (Ulrich, 1986):

$$\Delta \nu = \nu_{n,\ell} - \nu_{n-1,\ell} = \left(2 \int \frac{\mathrm{d}r}{c}\right)^{-1} \propto \sqrt{\overline{\rho}},\tag{3}$$

with c the adiabatic sound speed and r the distance to the centre of the star. Note that slightly different methods to measure ν_{max} and $\Delta\nu$ are available (e.g. Huber et al., 2009; Mosser and Appourchaux, 2009; Hekker et al., 2010; Kallinger et al., 2010; Mathur et al., 2010). It has been shown that the different determinations are consistent within their uncertainties and definitions (e.g. Verner et al., 2011; Hekker et al., 2011, 2012).

Finally, $\delta \nu_{n,\ell}$ is the so-called small frequency separation which can be approximated asymptotically by (e.g. Gough, 1986):

$$\delta\nu_{n,\ell} = \nu_{n,\ell} - \nu_{n-1,\ell+2} \simeq -(4\ell+6)\frac{\Delta\nu}{4\pi^2\nu_{n,\ell}} \int_0^R \frac{\mathrm{d}c}{\mathrm{d}r} \frac{\mathrm{d}r}{r}.$$
 (4)

For main-sequence stars Eq. 4 is rather strongly weighted towards the central parts of the star. Hence $\delta \nu_{n,\ell}$ provides a measure of the helium content in the core. In the core of more evolved stars the increase in the helium content causes a reduction in the sound speed, and hence a reduced weight of the central parts of the star in the integral of Eq. 4. Therefore in more evolved stars $\delta \nu_{n,\ell}$ does not provide a measure of the helium content in the core.

The near-surface regions of stars are difficult to model properly due to convection. Additionally the oscillations are strongly non-adiabatic in the superficial layers. These near-surface problems cause a shift in the frequencies of stellar models compared to the observed frequencies, which should be accounted for. The large and small frequency separation (Eqs. 3 and 4) are also affected by the near-surface problems although less severely. To eliminate the influence of the near-surface region, frequency ratios such as r_{02} (Eq. 5) can be constructed, which are essentially independent of the near-surface problems (e.g. Roxburgh and Vorontsov, 2003; Roxburgh, 2005).

$$r_{02} = \frac{\nu_{n,0} - \nu_{n-1,2}}{\nu_{n,1} - \nu_{n-1,1}} \tag{5}$$

244 2.3.2. Gravity modes

The g modes in the inner radiative region have a high number of radial nodes (n_g) due to the high density of the core. These oscillation modes follow an asymptotic approximation equivalent to the p modes, but with a regular spacing in period ($\Delta\Pi$):

$$\Delta \Pi_{\ell} = \frac{2\pi^2}{\sqrt{\ell(\ell+1)}} \left(\int \frac{N}{r} dr \right)^{-1} \tag{6}$$

with N the so-called buoyancy frequency, i.e., the characteristic frequency for internal gravity waves (e.g. Tassoul, 1980).

251 2.3.3. Mixed modes

In subgiants and red giants the frequencies in both the p-mode cavity in 252 the outer atmosphere and the g-mode cavity in the inner radiative region 253 have similar values and a coupling between the cavities can persist. In that 254 case a p and g mode with similar frequencies and same spherical degree 255 undergo a so-called avoided crossing. The interactions between the modes 256 will affect (or bump) the frequencies. This bumping can be described as a 257 resonance interaction of two oscillators (e.g. Aizenman et al., 1977; Deheuvels 258 and Michel, 2010; Benomar et al., 2013). This causes additional non-radial 259 $(\ell > 0)$ mixed modes with dual p-g character to appear in the near regular 260 p-mode frequency pattern described above (see middle and bottom panel of 261 Figure 2). These mixed modes show a predictable pattern in period spacing 262 originating from the g-mode nature and the bumping with the p modes. 263

264 2.3.4. Sharp changes in stellar properties: Glitches

Information on specific transition regions in a star, such as the boundaries of convective zones or ionization zones of helium or hydrogen, can be obtained from the fact that, at such boundaries, the properties of the star change on a scale substantially smaller than the local wavelength of the oscillations (e.g. Vorontsov, 1988; Gough, 1990). These sharp features (also called glitches) cause oscillatory variations in the frequencies with respect to the pattern described in Eq. 2, where the period of the variation depends on the location of the feature, while its amplitude depends on the detailed properties of the feature. Note that the determination of glitches is completely independent of stellar models.

275 2.3.5. Rotation

Stellar rotation lifts the degeneracy of non-radial modes, producing a mul-276 tiplet of $(2\ell+1)$ frequency peaks in the Fourier spectrum for each mode. The 277 frequency separation between two mode components of a multiplet is related 278 to the angular velocity of the stellar material in the propagation region, under 279 the assumption of the absence of magnetic splitting. This allows us to derive 280 the rotation rate of the star in the region to which the mode is most sensi-281 tive. The relative height of the mode components in a multiplet is sensitive 282 to the inclination angle at which the star is viewed (Gizon and Solanki, 2003). 283 284

Note that there are several excellent review papers by Christensen-Dalsgaard (e.g. Christensen-Dalsgaard, 2004, 2011, 2012) which provide a thorough theoretical overview of solar-like oscillations.

288 3. Recent results from CoRoT and Kepler

In this section a selection of the results obtained with CoRoT and *Kepler* for main-sequence stars and red-giant stars is presented.

291 3.1. Main-sequence stars

292 3.1.1. F-stars

Early results from CoRoT came from a number of preselected main-293 sequence stars that are slightly hotter than the Sun (Michel et al., 2008) 294 of which HD49933 became the best known 'prototype'. This star is an F5V 295 star about 1000 K hotter than the Sun. In these hotter stars the stochastic 296 oscillations have shorter lifetimes, which results in wide peaks in the Fourier 297 spectrum. Due to this effect the $\ell = 2$ and $\ell = 0$ modes might overlap in 298 their frequency values. This causes difficulties for the mode identification 299 (e.g. Appourchaux et al., 2008; Benomar et al., 2010). This phenomenon is 300 also seen in other F stars observed with CoRoT (e.g. Barban et al., 2009; 301 García et al., 2009) and *Kepler* (e.g. Appourchaux et al., 2012a,b) as well as 302 for oscillations in F-stars observed with radial velocity measurements such 303

as Procyon (Hekker et al., 2008; Arentoft et al., 2008; Bedding et al., 2010; Huber et al., 2011). White et al. (2012) have now devised a method based on the phase term ϵ (see Eq. 2), which seems to be able to identify the correct scenario.

308 3.1.2. Planet-hosting stars

The power of asteroseismology for planet-hosting stars lies in the determi-309 nation of accurate stellar parameters. From the detection of exoplanets using 310 the transit method as done by CoRoT and *Kepler* it is possible to obtain the 311 planetary properties as a function of the host-star properties. Hence, the ac-312 curacy of, for instance, the determined planetary radius depends crucially on 313 the stellar radius. Stellar radii from asteroseismology have typical uncertain-314 ties of the order of 2-3% and are thus far better than can be obtained from 315 the position in the H-R diagram, which is often the alternative. Such accu-316 rate stellar properties have led to breakthrough results, such as CoRoT-7b, 317 the first transiting super-earth (e.g. Léger et al., 2009; Wagner et al., 2012, 318 and references therein); Kepler-21b, a 1.6 earth-radius planet (Howell et al., 319 2012); Kepler-36, a system with a pair of planets with neighbouring orbits 320 and dissimilar densities (Carter et al., 2012); or Kepler-37b, a sub-Mercury 321 sized planet (Barclay et al., 2013). 322

From asteroseismology it is also possible to obtain the stellar rotation 323 and the inclination angle, i.e., the angle between the rotation axis and the 324 observer (e.g. Ballot et al., 2011). These parameters can be used to study 325 the obliquity of exoplanet host stars, i.e., the angle between the stellar spin 326 axis and the planetary orbital axis. Chaplin et al. (2013) present such a 327 study for two planetary systems and find that coplanar orbits are favored 328 in both systems, and that the orientations of the planetary orbits and the 329 stellar rotation axis are correlated. Huber et al. (2013) revisited all Kepler 330 planet-host stars showing pulsations and refined the fundamental properties 331 of these planet-candidate host stars. 332

333 3.2. Evolved stars

334 3.2.1. Non-radial oscillations

Before the first results of CoRoT it was debated whether non-radial oscillations would be observable for red-giant stars. It was thought that non-radial oscillations would be damped in the inner g-mode cavity. This was based on the analysis of WIRE data of the KOIII star α UMa (Buzasi et al., 2000) and the subsequent theoretical interpretation (Dziembowski et al., 2001).

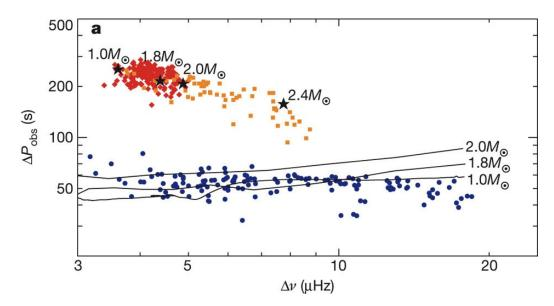


Figure 3: Observed period spacing (ΔP) as a function of large frequency separation ($\Delta \nu$) with stars in the hydrogen-shell-burning phase on the red-giant branch shown in blue dots and the stars in the helium-core-burning phase shown in red diamonds and orange squares. The solid lines show average observable period spacings for ASTEC (Christensen-Dalsgaard, 2008) models of hydrogen-shell-burning giants on the red-giant branch as they evolve from right to left. The black stars show theoretical period spacings calculated in the same way, for four models of helium-core-burning stars that are midway through that phase (core-helium fraction 50%). The 2.4 M_{\odot} model was calculated with ASTEC and commenced helium-burning without passing through a helium flash. The other three models, which did undergo a helium flash, were computed using the ATON code (Ventura et al., 2008). Solar metallicity was adopted for all models, which were computed without mass loss. Figure adapted from Bedding et al. (2011).

Observations in a radial velocity multi-site campaign of two other stars, ξ 340 Hydrae and ϵ Ophiuchi, were interpreted accordingly (Frandsen et al., 2002; 341 Stello et al., 2006; De Ridder et al., 2006; Mazumdar et al., 2009). However, 342 investigation of spectral-line shapes of these stars revealed that non-radial 343 oscillations are detectable in red-giant stars (Hekker et al., 2006). Data from 344 the CoRoT mission confirmed this unambiguously (De Ridder et al., 2009) 345 with hundreds of stars showing a Fourier spectrum with a similar pattern 346 of $\ell = 0, 1, 2$ modes as present in the Sun. At the same time this was also 347 understood from theoretical calculations by Dupret et al. (2009). Not only 348 did these authors predict that non-radial oscillations with predominantly p-349 mode nature could reach observable heights in the Fourier spectrum, they 350 also predicted the presence of additional g-dominated mixed modes. 351

Gravity-dominated mixed modes in red-giant stars have recently been 352 discovered observationally for $\ell = 1$ modes by Beck et al. (2011). From these 353 mixed modes the period spacings (see Eq. 6) can be derived. Bedding et al. 354 (2011) and Mosser et al. (2011a) showed that the observed period spacings 355 of red giants in the hydrogen-shell-burning phase ascending the red-giant 356 branch is significantly different from the period spacing for red giants also 357 burning helium in the core. This provides a clear separation into these two 358 groups of stars that are superficially very similar (see Figure 3). This effect 359 was explained by Christensen-Dalsgaard (2011) as being due to convection 360 in the central regions of the core in the helium-burning stars. The buoyancy 361 frequency (N) is nearly zero in the convective region. As the period spacing 362 is inversely proportional to the integral over N (see Eq. 6), this increases the 363 period spacing compared to a star without a convective region in the core. 364

365 3.2.2. Rotation

Mixed modes are most sensitive in either the internal or the outer region 366 of the star depending on their predominant g- or p-mode nature. Hence the 367 characteristics of these modes with different nature can reveal information 368 on properties at different depths in the star. One of these characteristics is 369 the splitting of the mode in $m = -\ell, ..., \ell$ azimuthal orders due to rotation. 370 The rotational splitting of dipole mixed modes with different p-g nature 371 have been measured (Beck et al., 2012) and show that for a red-giant branch 372 star the core rotates approximately ten times faster than the surface (see 373 Figure 4). This discovery was followed by a result for a low-luminosity red-374 giant branch star for which the core rotation is about five times faster than 375 the surface rotation (Deheuvels et al., 2012). Subsequently, Mosser et al. 376

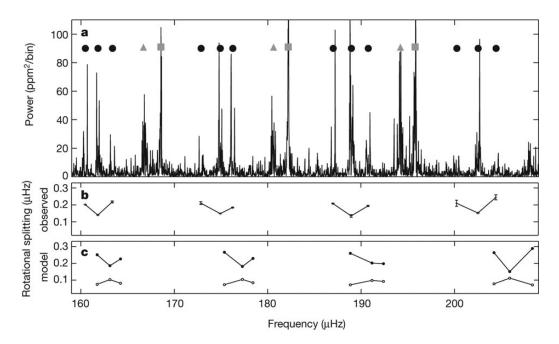


Figure 4: Top: Fourier spectrum of a rotating red giant. Grey squares indicate radial modes, grey triangles indicate $\ell = 2$ modes, and black circles indicate $\ell = 1$ rotational multiplets. Middle: the observed rotational splitting for individual $\ell = 1$ modes. Bottom: theoretically predicted rotational splitting assuming two different rotation laws. Dots: splitting for non-rigid rotation for the case of a core rotation ten times faster than the surface rotation, which resembles the observations qualitatively well. Open circles: theoretical splittings for rigid rotation, which show a trend opposite to the observed one, with the largest splitting in the centre of the dipole forest and lower splitting in gravity-dominated modes. Figure taken from Beck et al. (2012).

(2012) showed that stars ascending the red-giant branch experience a small
increase of the core rotation followed by a significant slow-down in the later
stages of the red-giant branch resulting in slower rotating cores in red-clump
(or horizontal-branch) stars compared to stars on the red-giant branch.

381 3.3. Glitches

Only with the data from CoRoT and *Kepler* it has become possible to measure glitches, i.e., the signature of sharp internal structure changes, in other stars than the Sun. Miglio et al. (2010) studied the internal structure of the CoRoT target HR 7349 from frequencies obtained by Carrier et al. (2010). Miglio et al. (2010) interpreted a periodic component in the oscillation frequencies as caused by a local depression of the sound speed that

occurs in the helium second-ionization region at a relative acoustic radius 388 of ~ 0.55 (in the Sun the helium second-ionization region lies at a relative 389 acoustic radius of ~ 0.83 and the base of the convection zone at a relative 390 acoustic radius of ~ 0.4). Subsequently, Mazumdar et al. (2012a) studied the 391 sharp internal structure changes of HD49933 and were able to find both the 392 signatures of the helium second-ionization zone and of the base of the con-393 vective envelope. Similar studies of 19 stars observed with *Kepler* found that 394 the extracted locations of the layers of sharp variation in sound speed are 395 consistent with representative models of these stars (e.g. Mazumdar et al., 396 2012b). 397

398 3.4. Ensemble asteroseismology

Before the CoRoT and *Kepler* era solar-like oscillations were confirmed 399 in 10-20 stars. This number increased significantly with CoRoT and Kepler 400 data. For example, with CoRoT the number of red giants with detected 401 solar-like oscillations increased from three to hundreds. These large numbers 402 allowed for the first time to investigate an ensemble of stars as a whole, i.e., 403 to perform statistical studies of intrinsic stellar properties (such as mass and 404 radius) and to test theories of stellar evolution. Such "ensemble asteroseis-405 mology" studies were performed by e.g. Hekker et al. (2009); Huber et al. 406 (2010); Kallinger et al. (2010); Mosser et al. (2010). These studies led, among 407 others, to observational evidence for a tight correlation between $\nu_{\rm max}$ and $\Delta \nu$ 408 (Hekker et al., 2009; Stello et al., 2009; Mosser et al., 2010). Additionally, it 409 was found that oscillations in red giants follow a universal pattern (Mosser 410 et al., 2011b). Furthermore, investigations of properties, such as the am-411 plitudes of the oscillations, as a function of evolution have been presented 412 (Huber et al., 2010). Miglio et al. (2009) followed this up with a comparison 413 of the observed distribution of the large frequency separation with distribu-414 tions from different synthetic populations showing that it is not likely that a 415 recent starburst has taken place in our part of the Milky Way. 416

With *Kepler* the number of stars with detected solar-like oscillations 417 has been increased to tens of thousands, among which about 500 are main-418 sequence and subgiant stars. An ensemble study of these main-sequence and 419 subgiant stars was performed by Chaplin et al. (2011). One of the main con-420 clusions resulting from this work concerned the similarity in the observed and 421 simulated radius distributions as well as the difference between the stellar-422 mass distribution derived observationally from the asteroseismic measure-423 ments and the mass distribution of synthetic populations (see also Figure 5). 424

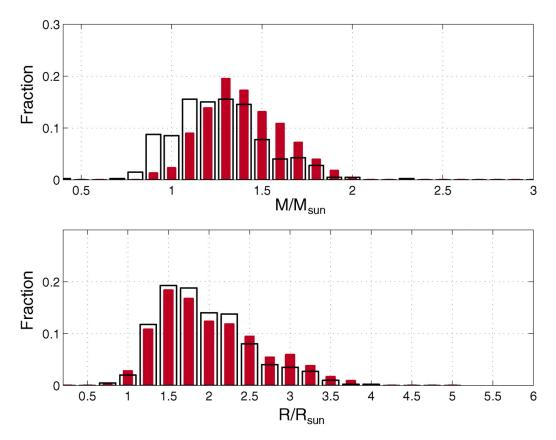


Figure 5: Black lines show histograms of the observed distribution of masses (top) and radii (bottom) of the *Kepler* main-sequence and subgiants ensemble (Chaplin et al., 2011). In red, the predicted distributions from population-synthesis modeling, after correction for the effects of detection bias. The population modeling was performed by using the TRILEGAL code (Girardi et al., 2005; Miglio et al., 2009). Figure taken from Chaplin et al. (2011).

On the assumption that the observed masses and radii are robust, this result may have implications for both the currently excepted star-formation rate as well as initial-mass function of stars. Mixing or overshooting of material between different layers (including stellar cores) and the choice of the socalled mixing-length parameter, which measures the typical length scale of the convection, may also be relevant (Chaplin et al., 2011).

⁴³¹ A more detailed review of ensemble asteroseismology based on CoRoT ⁴³² and *Kepler* data has been presented by Chaplin and Miglio (2013).

433 4. Future

⁴³⁴ CoRoT and *Kepler* have both exceeded their minimal lifetime, but are ⁴³⁵ currently out of operation since November 2nd 2012 (CoRot) and mid May ⁴³⁶ 2013 (*Kepler* in safe mode).

Notwithstanding the technical problems at these stages, both CoRoT 437 and Kepler have done an outstanding job and provided the community with 438 a wealth of data that revolutionised the fields of extra-solar planets and 439 asteroseismology. Data from these satellites revealed, among others, the 440 possibility to distinguish between red-giant branch stars and red-clump stars, 441 to determine differential rotation between the core and the outer layers of the 442 stars, as well as the location of sharp internal structure changes in stars other 443 than the Sun. Nevertheless, there exist still open questions such as, what 444 are the ages of stars, or how do the large variety of planetary systems form. 445 To answer these questions dedicated efforts for several new instruments are 446 underway: 447

- BRITE-Constellation (BRIght Target Explorer) is a network of nanosatellites with different colour filters to investigate the properties of the brightest stars in the sky (Kaiser et al., 2012). The Austrian BRITEsatellites have been launched successfully on February 25, 2013.
- On April 5, 2013, NASA announced the selection of the Transiting Exoplanet Survey Satellite (TESS). TESS will perform an all-sky survey to discover transiting exoplanets ranging from Earth-sized to gas giants in orbit around the nearest and brightest stars in the sky. Its goal is to identify terrestrial planets in the habitable zones of nearby stars. This mission will also be very useful to obtain accurate asteroseismology for the nearest and brightest stars.

 PLATO (PLAnetary Transits and Oscillations of stars) is a candidate mission for ESA. The primary goal of PLATO is to open a new way in exoplanetary science, by providing a full statistical analysis and characterisation of exoplanetary systems around stars that are bright and nearby enough to allow for simultaneous detailed studies of their host stars (Rauer, 2012).

• From the ground a network of telescopes is under construction. SONG 465 (Stellar Observations Network Group) is a Danish-led project to con-466 struct a global network of 1m telescopes. These telescopes have a high-467 resolution spectrograph dedicated to asteroseismic measurements. The 468 first telescope has been built at Observatorio del Teide, Tenerife, and 469 will enter the operation mode in the summer of 2013 (Uytterhoeven 470 et al., 2012). Another telescope of the SONG network is currently 471 under development in China (Deng et al., 2013). 472

473 Spectroscopic observations of solar-like oscillations have the advantage 474 that the granulation signal is less prominent and hence the oscilla-475 tions are more prominent. Furthermore, it is more likely to observe 476 $\ell = 3$ modes using spectroscopic observations providing additional con-477 straints for the determination of the stellar structures.

All these efforts are complementary to CoRoT and *Kepler* in both ob-478 serving strategy and in the target stars. BRITE, TESS, and PLATO will aim 479 at much brighter stars than CoRoT and *Kepler* which will allow for comple-480 mentary ground-based efforts to determine effective temperatures and metal-481 licities, which are important observables for stellar modeling. Furthermore, 482 these missions will observe different parts of the sky allowing for stellar-483 population studies of different fields. TESS will even perform an all-sky 484 survey albeit at the cost of shorter datasets, i.e., lower frequency resolution. 485 PLATO will observe two different large fields (~ 500 square degrees) for 486 about two to three years each before going to a step and stare mode. This 487 will have the advantage of long datasets for tens of thousands of bright stars, 488 which are currently lacking. Additionally, the synergy with Gaia (Torra and 489 Gaia group, 2013) will allow for accurate distance and luminosity determi-490 nations. Finally, BRITE has different colour filters which will be of prime 491 importance for the mode identification of oscillations driven by the heat-492 engine mechanism. 493

494

With the efforts that are currently underway future high-quality astero-

seismic observations are secured. These efforts are necessary to fully understand the internal structures of stars including their ages and planet formation scenarios.

498

Finally, the CoRoT and *Kepler* legacy is a truly incredible amount of very 499 high quality data. These data are of unprecedented quality in terms of signal-500 to noise ratio, continuity and total length of the timeseries as well as the vast 501 number and range of different stars. The analysis and interpretation of these 502 data will continue to reveal important results. These add to the wealth of 503 results already obtained and (partly) described in this review, indicating the 504 significant impact of asteroseismic results from CoRoT and Kepler on our 505 understanding of stellar structure and evolution. 506

507 5. Acknowledgements

508 SH would like to thank Anwesh Mazumdar and Maarten Mooij for useful 509 discussions and for providing detailed feedback on earlier drafts. SH also 510 wants to thank the referee R.A. García for critical comments that improved 511 the paper significantly. SH acknowledges financial support from the Nether-512 lands Organisation for Scientific Research (NWO).

513 References

- Aerts, C., Christensen-Dalsgaard, J., Kurtz, D. W., 2010a. Asteroseismology.
- Aerts, C., Lefever, K., Baglin, A., et al., Apr. 2010b. Periodic mass-loss
 episodes due to an oscillation mode with variable amplitude in the hot
 supergiant HD 50064. A&A 513, L11.
- Aizenman, M., Smeyers, P., Weigert, A., Jun. 1977. Avoided Crossing of
 Modes of Non-radial Stellar Oscillations. A&A 58, 41.
- Appourchaux, T., Benomar, O., Gruberbauer, M., et al., Jan. 2012a. Oscillation mode linewidths of main-sequence and subgiant stars observed by
 Kepler. A&A 537, A134.
- Appourchaux, T., Chaplin, W. J., García, R. A., et al., Jul. 2012b. Oscilla tion mode frequencies of 61 main-sequence and subgiant stars observed by
 Kepler. A&A 543, A54.

Appourchaux, T., Michel, E., Auvergne, M., et al., Sep. 2008. CoRoT sounds
the stars: p-mode parameters of Sun-like oscillations on HD 49933. A&A
488, 705–714.

- Arentoft, T., Kjeldsen, H., Bedding, T., et al., Nov. 2008. A Multisite Campaign to Measure Solar-like Oscillations in Procyon. I. Observations, Data
 Reduction, and Slow Variations. ApJ 687, 1180–1190.
- Auvergne, M., Bodin, P., Boisnard, L., et al., Oct. 2009. The CoRoT satellite
 in flight: description and performance. A&A 506, 411–424.
- ⁵³⁴ Baglin, A., Auvergne, M., Barge, P., et al., Nov. 2006. Scientific Objectives
 ⁵³⁵ for a Minisat: CoRoT. In: Fridlund, M., Baglin, A., Lochard, J., Conroy,
 ⁵³⁶ L. (Eds.), ESA Special Publication. Vol. 1306 of ESA Special Publication.
 ⁵³⁷ p. 33.
- Ballot, J., Gizon, L., Samadi, R., et al., Jun. 2011. Accurate p-mode measurements of the GOV metal-rich CoRoT target HD 52265. A&A 530, A97.
- ⁵⁴⁰ Balona, L. A., Cunha, M. S., Kurtz, D. W., et al., Jan. 2011a. Kepler obser-⁵⁴¹ vations of rapidly oscillating Ap, δ Scuti and γ Doradus pulsations in Ap ⁵⁴² stars. MNRAS 410, 517–524.
- Balona, L. A., Pigulski, A., Cat, P. D., et al., Jun. 2011b. Kepler observations
 of the variability in B-type stars. MNRAS 413, 2403–2420.
- Barban, C., Deheuvels, S., Baudin, F., et al., Oct. 2009. Solar-like oscillations
 in HD 181420: data analysis of 156 days of CoRoT data. A&A 506, 51–56.
- Barclay, T., Rowe, J. F., Lissauer, J. J., et al., Feb. 2013. A sub-Mercurysized exoplanet. Nature 494, 452–454.
- Beck, P. G., Bedding, T. R., Mosser, B., et al., Apr. 2011. Kepler Detected
 Gravity-Mode Period Spacings in a Red Giant Star. Science 332, 205.
- Beck, P. G., Montalban, J., Kallinger, T., et al., Jan. 2012. Fast core rotation
 in red-giant stars as revealed by gravity-dominated mixed modes. Nature
 481, 55–57.
- Bedding, T. R., Huber, D., Stello, D., et al., Apr. 2010. Solar-like Oscillations
 in Low-luminosity Red Giants: First Results from Kepler. ApJ 713, L176–
 L181.

⁵⁵⁷ Bedding, T. R., Kjeldsen, H., Butler, R. P., McCarthy, C., Marcy, G. W.,
O'Toole, S. J., Tinney, C. G., Wright, J. T., Oct. 2004. Oscillation Frequencies and Mode Lifetimes in α Centauri A. ApJ 614, 380–385.

Bedding, T. R., Mosser, B., Huber, D., et al., Mar. 2011. Gravity modes as a
way to distinguish between hydrogen- and helium-burning red giant stars.
Nature 471, 608–611.

- ⁵⁶³ Belkacem, K., Goupil, M. J., Dupret, M. A., et al., Jun. 2011. The underlying ⁵⁶⁴ physical meaning of the ν_{max} - ν_c relation. A&A 530, A142.
- Belkacem, K., Samadi, R., Goupil, M.-J., et al., Jun. 2009. Solar-Like Oscil lations in a Massive Star. Science 324, 1540.
- Benomar, O., Baudin, F., Marques, J. P., et al., Dec. 2010. Spectrum analysis
 and seismic interpretation of a solar-like pulsator (HD 49933) observed by
 CoRoT. Astronomische Nachrichten 331, 956.
- Benomar, O., Bedding, T. R., Mosser, B., et al., Apr. 2013. Properties of
 Oscillation Modes in Subgiant Stars Observed by Kepler. ApJ 767, 158.
- Borucki, W., Koch, D., Basri, G., et al., May 2008. Finding Earth-size planets
 in the habitable zone: the Kepler Mission. In: Sun, Y.-S., Ferraz-Mello,
 S., Zhou, J.-L. (Eds.), IAU Symposium. Vol. 249 of IAU Symposium. pp. 17–24.
- Brown, T. M., Gilliland, R. L., Noyes, R. W., Ramsey, L. W., Feb. 1991.
 Detection of possible p-mode oscillations on Procyon. ApJ 368, 599–609.
- ⁵⁷⁸ Buzasi, D., Catanzarite, J., Laher, R., et al., Apr. 2000. The Detection of ⁵⁷⁹ Multimodal Oscillations on α Ursae Majoris. ApJ 532, L133–L136.
- Carrier, F., Bourban, G., Jul. 2003. Solar-like oscillations in the K1 dwarf
 star alpha Cen B. A&A 406, L23–L26.
- ⁵⁸² Carrier, F., De Ridder, J., Baudin, F., et al., Jan. 2010. Non-radial oscilla⁵⁸³ tions in the red giant HR 7349 measured by CoRoT. A&A 509, A73.
- Carter, J. A., Agol, E., Chaplin, W. J., et al., Aug. 2012. Kepler-36: A Pair
 of Planets with Neighboring Orbits and Dissimilar Densities. Science 337,
 556.

- ⁵⁸⁷ Chaplin, W. J., Appourchaux, T., Elsworth, Y., et al., Apr. 2010. The As⁵⁸⁸ teroseismic Potential of Kepler: First Results for Solar-Type Stars. ApJ
 ⁵⁸⁹ 713, L169–L175.
- ⁵⁹⁰ Chaplin, W. J., Kjeldsen, H., Christensen-Dalsgaard, J., et al., Apr. 2011.
 ⁵⁹¹ Ensemble Asteroseismology of Solar-Type Stars with the NASA Kepler
- ⁵⁹² Mission. Science 332, 213.
- ⁵⁹³ Chaplin, W. J., Miglio, A., Mar. 2013. Asteroseismology of Solar-Type and
 ⁵⁹⁴ Red-Giant Stars. ArXiv e-prints: 1303.1957.
- ⁵⁹⁵ Chaplin, W. J., Sanchis-Ojeda, R., Campante, T. L., et al., Apr. 2013. Aster ⁵⁹⁶ oseismic Determination of Obliquities of the Exoplanet Systems Kepler-50
 ⁵⁹⁷ and Kepler-65. ApJ 766, 101.
- ⁵⁹⁸ Christensen-Dalsgaard, J., Apr. 2004. Physics of solar-like oscillations. Solar
 ⁵⁹⁹ Physics 220, 137–168.
- ⁶⁰⁰ Christensen-Dalsgaard, J., Aug. 2008. ASTEC the Aarhus STellar Evolution
 ⁶⁰¹ Code. Ap&SS 316, 13–24.
- ⁶⁰² Christensen-Dalsgaard, J., Jun. 2011. Asteroseismology of red giants. ArXiv
 ⁶⁰³ e-prints: 1106.5946.
- ⁶⁰⁴ Christensen-Dalsgaard, J., Dec. 2012. Stellar model fits and inversions. As ⁶⁰⁵ tronomische Nachrichten 333, 914.
- Córsico, A. H., Althaus, L. G., Miller Bertolami, M. M., Bischoff-Kim, A.,
 May 2012. Asteroseismology of the Kepler V777 Herculis variable white
 dwarf with fully evolutionary models. A&A 541, A42.
- De Ridder, J., Barban, C., Baudin, F., et al., May 2009. Non-radial oscillation
 modes with long lifetimes in giant stars. Nature 459, 398–400.
- ⁶¹¹ De Ridder, J., Barban, C., Carrier, F., et al., Mar. 2006. Discovery of solar-⁶¹² like oscillations in the red giant \varepsilon Ophiuchi. A&A 448, 689–695.
- Degroote, P., Aerts, C., Baglin, A., et al., Mar. 2010. Deviations from a
 uniform period spacing of gravity modes in a massive star. Nature 464,
 259–261.

Deheuvels, S., García, R. A., Chaplin, W. J., et al., Sep. 2012. Seismic Evidence for a Rapidly Rotating Core in a Lower-giant-branch Star Observed with Kepler. ApJ 756, 19.

- ⁶¹⁹ Deheuvels, S., Michel, E., Jul. 2010. New insights on the interior of solar-like ⁶²⁰ pulsators thanks to CoRoT: the case of HD 49385. Ap&SS 328, 259–263.
- Deheuvels, S., Michel, E., Nov. 2011. Constraints on the structure of the core of subgiants via mixed modes: the case of HD 49385. A&A 535, A91.
- Deng, L., Xin, Y., Zhang, X., et al., Jan. 2013. SONG China project participating in the global network. In: Burton, M. G., Cui, X., Tothill, N. F. H.
 (Eds.), IAU Symposium. Vol. 288 of IAU Symposium. pp. 318–319.
- Dupret, M.-A., Belkacem, K., Samadi, R., et al., Oct. 2009. Theoretical
 amplitudes and lifetimes of non-radial solar-like oscillations in red giants.
 A&A 506, 57–67.
- Dziembowski, W. A., Gough, D. O., Houdek, G., Sienkiewicz, R., Dec. 2001.
 Oscillations of α UMa and other red giants. MNRAS 328, 601–610.
- Frandsen, S., Carrier, F., Aerts, C., et al., Oct. 2002. Detection of Solar-like
 oscillations in the G7 giant star xi Hya. A&A 394, L5–L8.
- García, R. A., Mathur, S., Ballot, J., et al., Sep. 2008. Influence of Low Degree High-Order p-Mode Splittings on the Solar Rotation Profile. SoPh
 251, 119–133.
- García, R. A., Régulo, C., Samadi, R., et al., Oct. 2009. Solar-like oscillations
 with low amplitude in the CoRoT target HD 181906. A&A 506, 41–50.
- García, R. A., Turck-Chièze, S., Jiménez-Reyes, S. J., et al., Jun. 2007.
 Tracking Solar Gravity Modes: The Dynamics of the Solar Core. Science
 316, 1591–.
- Gaulme, P., Deheuvels, S., Weiss, W. W., et al., Dec. 2010. HD 46375: seismic and spectropolarimetric analysis of a young Sun hosting a Saturn-like
 planet. A&A 524, A47.
- Gilliland, R. L., Jenkins, J. M., Borucki, W. J., et al., Apr. 2010. Initial
 Characteristics of Kepler Short Cadence Data. ApJ 713, L160–L163.

- Girardi, L., Groenewegen, M. A. T., Hatziminaoglou, E., da Costa, L., Jun.
 2005. Star counts in the Galaxy. Simulating from very deep to very shallow
 photometric surveys with the TRILEGAL code. A&A 436, 895–915.
- Gizon, L., Solanki, S. K., Jun. 2003. Determining the Inclination of the
 Rotation Axis of a Sun-like Star. ApJ 589, 1009–1019.
- Goldreich, P., Keeley, D. A., Feb. 1977. Solar seismology. II The stochastic excitation of the solar p-modes by turbulent convection. ApJ 212, 243–251.
- Goldreich, P., Kumar, P., Mar. 1988. The interaction of acoustic radiation
 with turbulence. ApJ 326, 462–478.
- Gough, D. O., 1986. Solar and solar-like oscillations Theory. Highlights of Astronomy 7, 283–293.
- Gough, D. O., 1990. Comments on Helioseismic Inference. In: Osaki, Y.,
 Shibahashi, H. (Eds.), Progress of Seismology of the Sun and Stars. Vol.
 367 of Lecture Notes in Physics, Berlin Springer Verlag. p. 283.
- Hekker, S., Aerts, C., De Ridder, J., Carrier, F., Nov. 2006. Pulsations detected in the line profile variations of red giants. Modelling of line moments,
 line bisector and line shape. A&A 458, 931–940.
- Hekker, S., Arentoft, T., Kjeldsen, H., et al., Oct. 2008. Oscillations in Procyon A: First results from a multi-site campaign. Journal of Physics Conference Series 118 (1), 012059.
- Hekker, S., Broomhall, A.-M., Chaplin, W. J., et al., Mar. 2010. The Octave
 (Birmingham-Sheffield Hallam) automated pipeline for extracting oscillation parameters of solar-like main-sequence stars. MNRAS 402, 2049–2059.
- Hekker, S., Elsworth, Y., De Ridder, J., et al., Jan. 2011. Solar-like oscillation
 tions in red giants observed with Kepler: comparison of global oscillation
 parameters from different methods. A&A 525, A131.
- Hekker, S., Elsworth, Y., Mosser, B., et al., Aug. 2012. Solar-like oscillations
 in red giants observed with Kepler: influence of increased timespan on
 global oscillation parameters. A&A 544, A90.

- Hekker, S., Kallinger, T., Baudin, F., et al., Oct. 2009. Characteristics of
 solar-like oscillations in red giants observed in the CoRoT exoplanet field.
 A&A 506, 465–469.
- Howell, S. B., Rowe, J. F., Bryson, S. T., et al., Feb. 2012. Kepler-21b: A
 1.6 R _{Earth} Planet Transiting the Bright Oscillating F Subgiant Star HD
 179070. ApJ 746, 123.
- Huber, D., Bedding, T. R., Arentoft, T., et al., Apr. 2011. Solar-like Oscillations and Activity in Procyon: A Comparison of the 2007 MOST and
 Ground-based Radial Velocity Campaigns. ApJ 731, 94.
- Huber, D., Bedding, T. R., Stello, D., et al., Nov. 2010. Asteroseismology of
 Red Giants from the First Four Months of Kepler Data: Global Oscillation
 Parameters for 800 Stars. ApJ 723, 1607–1617.
- Huber, D., Chaplin, W. J., Christensen-Dalsgaard, J., et al., Apr. 2013.
 Fundamental Properties of Kepler Planet-candidate Host Stars using Asteroseismology. ApJ 767, 127.
- Huber, D., Stello, D., Bedding, T. R., et al., Oct. 2009. Automated extraction of oscillation parameters for Kepler observations of solar-type stars.
 Communications in Asteroseismology 160, 74.
- Kaiser, A., Kuschnig, R., Weiss, W. W., BRITE-Constellation Team, Dec.
 2012. Brite-Constellation: A status report. Astronomische Nachrichten
 333, 1096.
- Kallinger, T., Mosser, B., Hekker, S., et al., Nov. 2010. Asteroseismology of
 red giants from the first four months of Kepler data: Fundamental stellar
 parameters. A&A 522, A1.
- Kawaler, S. D., Reed, M. D., Quint, A. C., et al., Dec. 2010. First Kepler results on compact pulsators II. KIC 010139564, a new pulsating subdwarf
 B (V361 Hya) star with an additional low-frequency mode. MNRAS 409, 1487–1495.
- Kjeldsen, H., Bedding, T. R., Jan. 1995. Amplitudes of stellar oscillations:
 the implications for asteroseismology. A&A 293, 87–106.

- Kjeldsen, H., Bedding, T. R., Viskum, M., Frandsen, S., Mar. 1995. Solarlike
 oscillations in eta Boo. AJ 109, 1313–1319.
- Kolenberg, K., Szabó, R., Kurtz, D. W., et al., Apr. 2010. First Kepler
 Results on RR Lyrae Stars. ApJ 713, L198–L203.
- Léger, A., Rouan, D., Schneider, J., et al., Oct. 2009. Transiting exoplanets
 from the CoRoT space mission. VIII. CoRoT-7b: the first super-Earth
 with measured radius. A&A 506, 287–302.
- Lopes, I., Turck-Chieze, S., Oct. 1994. The second order asymptotic theory
 for the solar and stellar low degree acoustic mode predictions. A&A 290,
 845–860.
- Mathur, S., García, R. A., Régulo, C., et al., Feb. 2010. Determining global
 parameters of the oscillations of solar-like stars. A&A 511, A46.
- Mathur, S., Handberg, R., Campante, T. L., et al., Jun. 2011a. Solar-like
 Oscillations in KIC 11395018 and KIC 11234888 from 8 Months of Kepler
 Data. ApJ 733, 95.
- Mathur, S., Hekker, S., Trampedach, R., et al., Nov. 2011b. Granulation in
 Red Giants: Observations by the Kepler Mission and Three-dimensional
 Convection Simulations. ApJ 741, 119.
- Mathur, S., Metcalfe, T. S., Woitaszek, M., et al., Apr. 2012. A Uniform
 Asteroseismic Analysis of 22 Solar-type Stars Observed by Kepler. ApJ
 749, 152.
- Matthews, J. M., Kuschnig, R., Walker, G. A. H., et al., 2000. Ultraprecise
 Photometry from Space: The MOST Microsat Mission. In: Szabados, L.,
 Kurtz, D. (Eds.), IAU Colloq. 176: The Impact of Large-Scale Surveys on
 Pulsating Star Research. Vol. 203 of Astronomical Society of the Pacific
 Conference Series. pp. 74–75.
- Mazumdar, A., Mérand, A., Demarque, P., et al., Aug. 2009. Asteroseismology and interferometry of the red giant star ϵ Ophiuchi. A&A 503, 521–531.
- Mazumdar, A., Michel, E., Antia, H. M., Deheuvels, S., Apr. 2012a. Seismic
 detection of acoustic sharp features in the CoRoT target HD 49933. A&A
 540, A31.

- Mazumdar, A., Monteiro, M. J. P. F. G., Ballot, J., et al., Dec. 2012b. Acoustic glitches in solar-type stars from Kepler. Astronomische Nachrichten 333, 1040–1043.
- Metcalfe, T. S., Chaplin, W. J., Appourchaux, T., et al., Mar. 2012. Asteroseismology of the Solar Analogs 16 Cyg A and B from Kepler Observations.
 ApJ 748, L10.
- Michel, E., Baglin, A., Auvergne, M., et al., Oct. 2008. CoRoT Measures
 Solar-Like Oscillations and Granulation in Stars Hotter Than the Sun.
 Science 322, 558.
- Miglio, A., Montalbán, J., Baudin, F., et al., Sep. 2009. Probing populations
 of red giants in the galactic disk with CoRoT. A&A 503, L21–L24.
- Miglio, A., Montalbán, J., Carrier, F., et al., Sep. 2010. Evidence for a sharp
 structure variation inside a red-giant star. A&A 520, L6.
- Mosser, B., Appourchaux, T., Dec. 2009. On detecting the large separation
 in the autocorrelation of stellar oscillation times series. A&A 508, 877–887.
- Mosser, B., Barban, C., Montalbán, J., et al., Aug. 2011a. Mixed modes in
 red-giant stars observed with CoRoT. A&A 532, A86.
- Mosser, B., Belkacem, K., Goupil, M.-J., et al., Jul. 2010. Red-giant seismic
 properties analyzed with CoRoT. A&A 517, A22.
- Mosser, B., Belkacem, K., Goupil, M. J., et al., Jan. 2011b. The universal
 red-giant oscillation pattern. An automated determination with CoRoT
 data. A&A 525, L9.
- Mosser, B., Goupil, M. J., Belkacem, K., et al., Dec. 2012. Spin down of the
 core rotation in red giants. A&A 548, A10.
- Prša, A., Batalha, N., Slawson, R. W., et al., Mar. 2011. Kepler Eclipsing
 Binary Stars. I. Catalog and Principal Characterization of 1879 Eclipsing
 Binaries in the First Data Release. AJ 141, 83.
- Rauer, H., Sep. 2012. The PLATO Mission. In: European Planetary Science
 Congress 2012. p. 415.

- Roxburgh, I. W., May 2005. The ratio of small to large separations of stellar
 p-modes. A&A 434, 665–669.
- Roxburgh, I. W., Vorontsov, S. V., Nov. 2003. The ratio of small to large
 separations of acoustic oscillations as a diagnostic of the interior of solarlike stars. A&A 411, 215–220.
- Schrijvers, C., Telting, J. H., Aerts, C., et al., Feb. 1997. Line-profile variations due to adiabatic non-radial pulsations in rotating stars. I. Observable
 characteristics of spheroidal modes. A&AS 121, 343–368.
- Stello, D., Chaplin, W. J., Basu, S., et al., Nov. 2009. The relation between $\Delta \nu$ and ν_{max} for solar-like oscillations. MNRAS 400, L80–L84.
- ⁷⁷⁶ Stello, D., Kjeldsen, H., Bedding, T. R., Buzasi, D., Mar. 2006. Oscillation ⁷⁷⁷ mode lifetimes in ξ Hydrae: will strong mode damping limit asteroseismol-⁷⁷⁸ ogy of red giant stars? A&A 448, 709–715.
- Tassoul, M., Aug. 1980. Asymptotic approximations for stellar nonradial
 pulsations. ApJS 43, 469–490.
- Torra, J., Gaia group, May 2013. Gaia: the challenge begins. In: Highlights
 of Spanish Astrophysics VII. pp. 82–94.
- ⁷⁸³ Ulrich, R. K., Jul. 1986. Determination of stellar ages from asteroseismology.
 ⁷⁸⁴ ApJ 306, L37–L40.
- ⁷⁸⁵ Uytterhoeven, K., Moya, A., Grigahcène, A., et al., Oct. 2011. The Kepler
 ⁶⁸⁶ characterization of the variability among A- and F-type stars. I. General
 ⁶⁸⁷ overview. A&A 534, A125.
- Uytterhoeven, K., Pallé, P. L., Grundahl, F., et al., Dec. 2012. SONG-OT:
 The prototype SONG node at Tenerife. Astronomische Nachrichten 333,
 1103–1106.
- Ventura, P., D'Antona, F., Mazzitelli, I., Aug. 2008. The ATON 3.1 stellar
 evolutionary code. A version for asteroseismology. Ap&SS 316, 93–98.
- Verner, G. A., Elsworth, Y., Chaplin, W. J., et al., Aug. 2011. Global asteroseismic properties of solar-like oscillations observed by Kepler: a comparison of complementary analysis methods. MNRAS 415, 3539–3551.

- Vorontsov, S. V., 1988. A Search of the Effects of Magnetic Field in the Solar 5-MINUTE Oscillations. In: Christensen-Dalsgaard, J., Frandsen, S. (Eds.), Advances in Helio- and Asteroseismology. Vol. 123 of IAU Symposium. p. 151.
- Wagner, F. W., Tosi, N., Sohl, F., et al., May 2012. Rocky super-Earth
 interiors. Structure and internal dynamics of CoRoT-7b and Kepler-10b.
 A&A 541, A103.
- White, T. R., Bedding, T. R., Gruberbauer, M., et al., Jun. 2012. Solving
 the Mode Identification Problem in Asteroseismology of F Stars Observed
 with Kepler. ApJ 751, L36.
- ⁸⁰⁶ Zwintz, K., Fossati, L., Ryabchikova, T., et al., Feb. 2013. γ Doradus pul-⁸⁰⁷ sation in two pre-main sequence stars discovered by CoRoT. A&A 550, ⁸⁰⁸ A121.