(IN-)STABILITY AND STABILISATION OF QNL-TYPE ATOMISTIC-TO-CONTINUUM COUPLING METHODS

C. ORTNER, A. V. SHAPEEV, AND L. ZHANG

ABSTRACT. We study the stability of ghost force-free energy-based atomistic-to-continuum coupling methods. In 1D we essentially complete the theory by introducing a universally stable a/c coupling as well as a stabilisation mechanism for unstable coupling schemes.

We then present a comprehensive study of a two-dimensional scalar planar interface setting, as a step towards a general 2D/3D vectorial analysis. Our results point out various new challenges. For example, we find that none of the ghost force-free methods known to us are universally stable (i.e., stable under general interaction and general loads). We then explore to what extent our 1D stabilisation mechanism can be extended.

1. Introduction

Atomistic-to-continuum (a/c) coupling schemes are a class of computational multiscale methods for the efficient simulation of crystalline solids in the presence of defects. Different variants have been among the tools of computional materials science for many decades [18, 10, 19]. More recently, a numerical analysis theory of a/c coupling has emerged; we refer to [17] for an introduction, a summary of the state of the art, and extensive references.

While the *consistency* theory of a/c coupling methods has a solid foundation [21, 22], understanding their stability properties essentially remains an outstanding open problem. The main difficulty is that the a/c model interface, even if treated consistently, can generate new eigenmodes present in neither the atomistic nor continuum model, which can render a/c coupling methods unstable. Indeed, we emphasize that we are not only concerned with questions of analysis, but also with the construction of stable schemes.

In one dimension, an essentially complete survey of stability is presented in the review article [17], which is partially based on the results of the present article. In dimension greater than one very little is known. Some recent progress for 2D force-based blending methods [12, 13] remains incomplete and partially based on numerical evidence. For a sharp interface force-based coupling scheme more comprehensive analytical results are presented in [16], but even these are restricted to flat a/c interfaces and are dependent upon conditions that cannot be readily checked analytically.

In the present work we focus on the stability of a particular class of conservative a/c schemes, generally called quasinonlocal (QNL) type coupling schemes. In one dimension we present examples of stability and instability (§3), construct a new "universally stable" scheme (§4), and further show how unstable QNL schemes can be stabilised (§5).

We then consider a two-dimensional model problem, for which our results are more limited, in that we need to make much more stringent assumptions on the deformation and interaction potential than in 1D. Within these assumptions, we show that there is a source of instability in 2D interfaces, which was not present in the 1D setting ($\S7.1$). Moreover, we show that this instability is universal. It is not only present in specific instances of QNL type a/c couplings (Proposition A.1), but in a fairly wide class of generalized geometric reconstruction methods [24] ($\S7.2$) which cover most of the existing methods. This new source of instability is more severe than the instabilities observed in 1D and cannot be "easily" stabilised. To be precise, we show that stabilising QNL type schemes in 2D severely affects their consistency when the system approaches a bifurcation point ($\S7.4$).

Date: October 29, 2018.

 $^{2000\} Mathematics\ Subject\ Classification.\ 65Q99,\ 74S30,\ 65N12,\ 70C20.$

Key words and phrases. atomistic-to-continuum coupling, quasinonlocal, stability.

CO and LZ were supported by the EPSRC grant EP/H003096 "Analysis of atomistic-to-continuum coupling methods". AS was supported by AFOSR Award FA9550-12-1-0187.

2. A General 1D QNL Formulation

2.1. Notation for lattice functions. For a lattice function $v : \mathbb{Z} \to \mathbb{R}$ and $\rho \in \mathbb{Z} \setminus \{0\}$, we define the finite difference operators

$$D_{\rho}v(\xi) := v(\xi + \rho) - v(\xi).$$

For some finite interaction stencil $\mathcal{R} = \{\pm 1, \dots, \pm r_{\text{cut}}\}$, where $r_{\text{cut}} \in \mathbb{N}$ is a fixed cut-off radius, we define

$$Dv(\xi) := (D_{\rho}v(\xi))_{\rho \in \mathcal{R}}.$$

The space of compact displacements is defined by

$$\mathcal{W}_0 := \{u : \mathbb{Z} \to \mathbb{R} \mid \text{supp}(u) \text{ is bounded} \}.$$

Each lattice function $v: \mathbb{Z} \to \mathbb{R}$ is identified with its canonical continuous piecewise affine interpolant. In particular, we define the gradients $\nabla v(x) := v(\xi) - v(\xi - 1)$ for $x \in (\xi - 1, \xi)$.

If $H: \mathcal{W}_0 \to \mathcal{W}_0^*$ is a linear operator (or, $\langle H \cdot, \cdot \rangle$ a bilinear form on \mathcal{W}_0), then we define the associated stability constant

$$\gamma(H) := \inf_{\substack{u \in \mathcal{W}_0 \\ \|\nabla u\|_{L^2} = 1}} \langle Hu, u \rangle.$$

We say that H is stable if $\gamma(H) > 0$.

2.2. Many-body interactions for an infinite chain. We consider finite-range many-body interactions of deformed configurations of the infinite chain \mathbb{Z} . Let $V \in C^2(\mathbb{R}^{\mathcal{R}})$ be the many-body site energy potential with partial derivatives

$$V_{
ho}(oldsymbol{g}) := rac{\partial V(oldsymbol{g})}{\partial g_{
ho}} \quad ext{and} \quad V_{
ho\varsigma}(oldsymbol{g}) := rac{\partial^2 V(oldsymbol{g})}{\partial g_{
ho}\partial g_{\varsigma}} \quad ext{for } oldsymbol{g} = (g_{
ho})_{
ho \in \mathcal{R}} \in \mathbb{R}^{\mathcal{R}}.$$

We assume that V is invariant under reflections of the local configuration, that is,

$$V((g_{\rho})_{\rho \in \mathcal{R}}) = V((-g_{-\rho})_{\rho \in \mathcal{R}}). \tag{2.1}$$

Immediate consequences of (2.1) are the symmetries

$$V_{-\rho}(\mathsf{F}\mathcal{R}) = -V_{\rho}(\mathsf{F}\mathcal{R}) \quad \text{and} \quad V_{-\rho,-\varsigma}(\mathsf{F}\mathcal{R}) = V_{\rho\varsigma}(\mathsf{F}\mathcal{R}) \qquad \forall \rho,\varsigma \in \mathcal{R}, \mathsf{F} > 0.$$
 (2.2)

A macroscopic strain F and a displacement $u \in \mathcal{W}_0$ induce a deformed configuration $y(\xi) = \mathsf{F}\xi + u(\xi)$, $\xi \in \mathbb{Z}$. To such a configuration we assign the energy difference

$$\mathcal{E}^{\mathbf{a}}(y) := \sum_{\xi \in \mathbb{Z}} \left[V(Dy(\xi)) - V(\mathsf{F}\mathcal{R}) \right]. \tag{2.3}$$

Since the lattice sum is finite, this expression is well-defined. The first and second variations with respect to u (in the sense of Gateaux derivatives) are also well-defined and are given by

$$\begin{split} \langle \delta \mathcal{E}^{\mathbf{a}}(y), v \rangle &:= \sum_{\xi \in \mathbb{Z}} \sum_{\rho \in \mathcal{R}} V_{\rho}(Dy(\xi)) \cdot D_{\rho} v(\xi), \quad \text{and} \\ \langle \delta^2 \mathcal{E}^{\mathbf{a}}(y) v, v \rangle &:= \sum_{\xi \in \mathbb{Z}} \sum_{\rho,\varsigma \in \mathcal{R}} V_{\rho\varsigma}(Dy(\xi)) \cdot D_{\rho} v(\xi) D_{\varsigma} v(\xi), \qquad \text{for } v \in \mathscr{W}_0. \end{split}$$

We are particularly interested in the second variation evaluated at the homogeneous deformation y = Fx (where $(Fx)(\xi) := F\xi$),

$$\langle H_{\mathsf{F}}^{\mathsf{a}}v, v \rangle := \langle \delta^{2} \mathcal{E}^{\mathsf{a}}(\mathsf{F}x)v, v \rangle = \sum_{\xi \in \mathbb{Z}} \sum_{\rho, \varsigma \in \mathcal{R}} V_{\rho\varsigma} \cdot D_{\rho}v(\xi) D_{\varsigma}v(\xi), \tag{2.4}$$

where, here and throughout most of this work, we are suppressing the dependence of $V_{\rho\varsigma}$ on $F\mathcal{R}$ when it is clear from the context that we mean $V_{\rho\varsigma}(F\mathcal{R})$.

The stability of non-homogeneous states y = F + u can be deduced from the stability of homogeneous states; see [17, Theorem 7.8].

2.3. A general QNL formulation. The QNL approximation of \mathcal{E}^a [27] transitions between the atomistic model and a continuum model by introducing modified site potential at the a/c interface. To simplify our analysis we focus on a single a/c interface. Let $\mathbb{Z}_- := \{-\infty, \dots, 0\}$ be the atomistic region and $\mathbb{R}_+ := (0, \infty)$ the continuum region. In the atomistic region, we employ modified site energies $\tilde{V}_{\xi} \in C^2(\mathbb{R}^{\mathcal{R}}), \ \xi \leq 0$, while, in the continuum region we employ the Cauchy–Born strain energy density [1, 11, 8, 23],

$$W(\mathsf{G}) := V(\mathsf{G}\mathcal{R}).$$

The QNL a/c coupling energy functional is then given by

$$\mathcal{E}^{\mathrm{ac}}(y) := \sum_{\xi = -\infty}^{0} \left[\tilde{V}_{\xi}(Dy(\xi)) - V(\mathsf{F}\mathcal{R}) \right] + \int_{1/2}^{\infty} \left[W(\nabla y) - W(\mathsf{F}) \right] \mathrm{d}x, \tag{2.5}$$

for all deformations $y = Fx + u, u \in \mathcal{W}_0$.

We shall assume throughout that the modified site energies satisfy the following conditions: there exists $\xi_0 \in \mathbb{Z}_-$ such that

$$\tilde{V}_{\xi,\rho}(Dy(\xi)) = 0$$
 whenever $\xi + \rho > 1$, (2.6)

$$\tilde{V}_{\xi}(Dy) = V(Dy) \quad \text{for } \xi \le \xi_0,$$
 (2.7)

$$\delta \mathcal{E}^{\mathrm{ac}}(\mathsf{F}x) = 0 \qquad \forall \mathsf{F} > 0.$$
 (2.8)

Condition (2.6) states that atoms do not interact with the continuum region, except for the interface atom at $\xi = 0$. Condition (2.7) states that the transition region is bounded. Condition (2.8) is the force-consistency condition (absence of "ghost forces"), which ensures first-order consistency of the QNL approximation [21].

As in the case of the atomistic model, \mathcal{E}^{ac} is well-defined and has variations in the sense of Gateaux derivatives. The second variation, evaluated at the homogeneous deformation $y = \mathsf{F} x$, $H_\mathsf{F}^{ac} = \delta^2 \mathcal{E}^{ac}(\mathsf{F} x)$, is given by

$$\langle H_{\mathsf{F}}^{\mathrm{ac}} u, u \rangle = \sum_{\xi = -\infty}^{0} \sum_{\rho, \varsigma \in \mathcal{R}} \tilde{V}_{\xi, \rho\varsigma} \cdot D_{\rho} u(\xi) D_{\varsigma} u(\xi) + W''(\mathsf{F}) \int_{1/2}^{\infty} |\nabla u|^{2} \, \mathrm{d}x. \tag{2.9}$$

- 2.3.1. Error in critical strains. We shall be interested in understanding the regimes of strains F for which H_F^a and H_F^{ac} are stable. To explain why this is relevant in practical simulations, consider the following description of a quasi-static loading scenario (adapted from [5]):
 - (i) $F(t) \in C([t_0, t_*])$ is a given path in deformation space, where t_* is a critical load, and constants $c_0, c_1 > 0$, such that

$$c_0(t_* - t) \le \gamma(H_{\mathsf{F}(t)}^{\mathrm{a}}) \le c_1(t_* - t)$$
 for $t_0 \le t \le t_*$.

At the critical load t_* (e.g., a bifurcation) an instability occurs, which typically indicates the onset of defect nucleation of defect motion ("critical event").

(ii) Suppose now that QNL is initially stable but has a reduced stability region: $\gamma(H_{\mathsf{F}(t_0)}^{\mathrm{qnl}}) > 0$ but $\gamma(H_{\mathsf{F}(t_*)}^{\mathrm{qnl}}) < 0$. Then, there exists a reduced critical load $t_*^{\mathrm{qnl}} < t_*$ such that $\gamma(H_{\mathsf{F}(t_*^{\mathrm{qnl}})}^{\mathrm{qnl}}) = 0$.

In such a situation we first of all predict an incorrect critical load, i.e., incorrect magnitude applied forces under which the critical event occurs. Moreover, since the event may occur in a different region of deformation space, it is even possible that a qualitatively different event is observed (e.g., a different type of defect is nucleated).

2.3.2. Preliminary estimates. We can immediately make the following generic observation.

Proposition 2.1. $\gamma(H_{\mathsf{F}}^{\mathrm{ac}}) \leq \gamma(H_{\mathsf{F}}^{\mathrm{a}})$ for all $\mathsf{F} > 0$.

Remark 2.2. If the atomistic region is finite, then we would obtain that $\gamma^{ac}(\mathsf{G}) \leq \gamma^a(\mathsf{F}) + \mathrm{err}$, where err decreases with increasing atomistic region size. See [11] for results along these lines.

Proof. Let $\varepsilon > 0$ and let $u \in \mathcal{W}_0$ such that $\|\nabla u\|_{L^2} = 1$ and $\langle H^a u, u \rangle \leq \gamma^a(\mathsf{F}) + \varepsilon$. Upon shifting u by $v(\xi) = u(\xi + \eta)$ for η sufficiently large, we can assume without loss of generality that $u(\xi) = 0$ for all $\xi \geq \xi_0 - r_{\text{cut}} - 1$. Therefore, we obtain

$$\gamma(H^{\mathrm{ac}}_{\mathsf{F}}) \leq \langle H^{\mathrm{ac}}_{\mathsf{F}} u, u \rangle = \langle H^{\mathrm{a}} u, u \rangle \leq \gamma(H^{\mathrm{a}}_{\mathsf{F}}) + \varepsilon.$$

Since ε was arbitary, the result follows.

Proposition 2.1 ensures that, if a lattice FZ is unstable in the atomistic model, then it must also be unstable in the a/c coupling model. The converse question, whether stability of $H_{\mathsf{F}}^{\mathsf{a}}$ implies stability of $H_{\mathsf{F}}^{\mathrm{ac}}$ is more difficult to answer in general. This question was first raised in [5] for 1D secondneighbour Lennard-Jones type pair interactions, where this implication holds. Further investigations in this direction can be found in [6, 15, 14]. In the present work we aim to present a more complete picture for the case of general range many-body interactions.

To conclude this section, we present another elementary auxiliary result that we will reference later on. Let the Cauchy-Born energy functional be given by $\mathcal{E}^{c}(y) := \int_{\mathbb{R}} [W(\nabla y) - W(\mathsf{F})] \, \mathrm{d}x$, and the corresponding hessian operator by

$$\langle H_{\mathsf{F}}^{\mathsf{c}}u, u \rangle := W''(\mathsf{F}) \|\nabla u\|_{L^2}^2.$$

Then, we have the following result.

Lemma 2.3.
$$\gamma(H_{\mathsf{F}}^{\mathsf{c}}) = W''(\mathsf{F}) \geq \gamma(H_{\mathsf{F}}^{\mathsf{a}}) \text{ for all } \mathsf{F} > 0.$$

Proof. The idea of this result is classical; see for example [28]. A proof, which can be translated verbatim to our present setting, is given in [11].

3. (In-)stability of a Second-Neighbour QNL Method

3.1. The second-neighbour QNL method. The original QNL energy, in the case of secondneighbours $(\mathcal{R} = \{\pm 1, \pm 2\})$, is given by [27, 4]

$$\mathcal{E}^{\text{qnl}}(y) = \sum_{\xi = -\infty}^{-2} \left[V(Dy(\xi)) - V(\mathsf{F}\mathcal{R}) \right] + \sum_{\xi = -1}^{0} \left[V(\tilde{D}y(\xi)) - V(\mathsf{F}\mathcal{R}) \right] + \int_{1/2}^{\infty} \left[W(\nabla y) - W(\mathsf{F}) \right] dx, \tag{3.1}$$

where

$$\tilde{D} := (D_{-2}, D_{-1}, D_1, 2D_1).$$

(That is, interaction of interface atoms with the atomistic region use the atomistic finite difference, D_{-i} , while interaction of interface atoms with the continuum region use only nearest-neighbour finite difference, jD_1 .)

It is well-known that this energy functional is force-consistent [27, 7],

$$\langle \delta \mathcal{E}^{\text{qnl}}(\mathsf{F}x), v \rangle = 0 \qquad \forall v \in \mathscr{W}_0$$

which implies a general first-order consistency result [17, 21].

Moreover, for the case of Lennard-Jones type interactions under expansion, and periodic boundary conditions, it has been shown in [5] that $\gamma(H_{\mathsf{F}}^{\mathrm{qnl}}) > 0$ if and only if $\gamma(H_{\mathsf{F}}^{\mathrm{a}}) > 0$, up to a small error. This can be generalised and translated to our setting as follows.

Proposition 3.1. Suppose that $\mathcal{R} = \{\pm 1, \pm 2\}$ and $V(Dy) = \sum_{j \in \mathcal{R}} \phi(|D_j y|)$, where $\phi \in C^2(\mathbb{R}_+)$. Then, for F > 0, $\gamma(H_{\mathsf{E}}^{\mathrm{qnl}}) > 0$ if and only if $\gamma(H_{\mathsf{E}}^{\mathrm{a}}) > 0$.

Proof. We only give a brief outline of the proof, as the essential ideas are already contained in [5]. We already know that $\gamma(H_{\mathsf{F}}^{\mathrm{qnl}}) \leq \gamma(H_{\mathsf{F}}^{\mathrm{a}})$, hence we only prove the opposite inequality. A short calculation (see [5, 17] for more details), employing the identity

$$\phi''(2\mathsf{F})|D_2u(\xi)|^2 = 2\phi''(2\mathsf{F})\{|D_1u(\xi)|^2 + |D_1u(\xi+1)|^2\} - \phi''(2\mathsf{F})|D_1^2u(\xi)|^2,$$

yields

$$\langle H^{\text{qnl}}u, u \rangle = \langle H^{\text{c}}u, u \rangle - \phi''(2\mathsf{F}) \sum_{\xi = -\infty}^{-2} |D_1^2 u(\xi)|^2. \tag{3.2}$$

Hence, if $\phi''(2\mathsf{F}) \leq 0$ (Lennard-Jones case), then $\gamma(H_\mathsf{F}^{\mathrm{qnl}}) \geq \gamma(H_\mathsf{F}^{\mathrm{c}}) \geq \gamma(H_\mathsf{F}^{\mathrm{a}})$.

If $\phi''(2\mathsf{F}) > 0$, then employing the identity $\langle H^{\mathrm{a}}u, u \rangle = \langle H^{\mathrm{c}}u, u \rangle - \phi''(2\mathsf{F}) \|D_1^2 u\|_{\ell^2}^2$ (which follows from the same calculation as (3.2)), we obtain

$$\langle H^{\mathrm{qnl}}u,u\rangle = \langle H^{\mathrm{a}}u,u\rangle + \phi''(2\mathsf{F})\sum_{\xi=-1}^{\infty}|D_1^2u(\xi)|^2.$$

Hence,
$$\gamma(H_{\mathsf{F}}^{\mathrm{qnl}}) \geq \gamma(H_{\mathsf{F}}^{\mathrm{a}}).$$

3.2. **Instability Example.** Proposition 3.1 leads us to investigate, whether the result holds also for general many-body interactions. An analysis of Li and Luskin [14] in a similar context, but ignoring the transition from the atomistic to continuum model, indicates that this may be false. Indeed, we can construct a counterexample. Here, we present only a brief summary, but give more detail in §A.1. Our example is somewhat academic in that we do not show that any concrete interaction potential exhibits this instability, but only that it may occur *in principle*.

For ease of notation, we write $V_{\rho,\varsigma} = V_{\rho,\varsigma}(\mathsf{F}\mathcal{R})$. Exploiting the point symmetry of V, possibly rescaling by a scalar, we assume that

$$\begin{split} V_{1,1} &= V_{-1,-1} = 1, & V_{1,-1} &=: \alpha, \\ V_{2,2} &= V_{-2,-2} =: \beta, & V_{2,-2} &=: \gamma, \\ V_{1,2} &= V_{-1,-2} = -V_{-1,2} = -V_{1,-2} =: \delta, \end{split}$$

for parameters $\alpha, \beta, \gamma, \delta \in \mathbb{R}$. The additional symmetry $V_{1,2} = -V_{-1,2}$ that we employed is consistent with EAM type potentials.

With these parameters, and a lengthy computation following [5, 14], we obtain

$$\langle H_{\mathsf{F}}^{\mathrm{qnl}} u, u \rangle = A \sum_{\xi \in \mathbb{Z}} |D_1 u(\xi)|^2 + \sum_{\xi = -\infty}^{-0} B_{\xi} |D_1^2 u(\xi)|^2$$

$$+ \sum_{\xi = -\infty}^{-1} C_{\xi} |D_1^3 u(\xi)|^2 + D \sum_{\xi = -\infty}^{-2} |D_1^4 u(\xi)|^2,$$
(3.3)

where $A, B_{\xi}, C_{\xi}, D \in \mathbb{R}$ are coefficients that depend linearly on the parameters $\alpha, \beta, \gamma, \delta$. Choosing the parameter values $\alpha = -0.99, \beta = 0.1, \gamma = 0.15, \delta = -0.2$ yields

$$A=0.38;$$
 $B_{0}=0.91, \quad B_{-1}=3.26, \quad B_{-2}=3.56, \quad B_{\xi}=3.91 \text{ for } \xi \leq -3;$ $C_{-1}=-0.5, \quad C_{-2}=-1.3, \quad C_{\xi}=-1.6 \text{ for } \xi \leq -3;$ $D=0.15.$

By a numerical calculation, we obtain that

$$\gamma(H_{\rm F}^{
m qnl}) < -0.005.$$

Conversely, using straightforward Fourier analysis, we can show that

$$\gamma(H_{\rm F}^{\rm a}) = 0.02.$$

That is, $H_{\mathsf{F}}^{\mathsf{a}}$ is stable, while $H_{\mathsf{F}}^{\mathsf{qnl}}$ is unstable with this choice of parameters. The details of the calculation are given in \S A.1.

3.3. A numerical example. The counterexample from \S 3.2 is somewhat dissatisfying in that it is based purely on experimenting with coefficients, but there is no clear connection to a physical problem of interest where the predicted discrepancy in stability occurs. We therefore present a numerical example of a 1D chain with EAM type interaction and applied external forces, for which we can still observe this stability gap. We give a brief outline of the experiment setup; the details of the model and of the setup are given in \S A.2.

We reformulate the QNL model in a finite domain $\{-N, \ldots, N\}$ with atomistic region $\{-K, \ldots, K\}$. This is implemented by applying the boundary condition $y(\xi) = \mathsf{F}\xi$ for $|\xi| \geq N$. Moreover, we apply an external force, to be able to observe nonlinear deformation effects. Finally, we discretise the continuum region using P1 finite elements. Given N, the atomistic region size K and the FE mesh are chosen quasi-optimally.

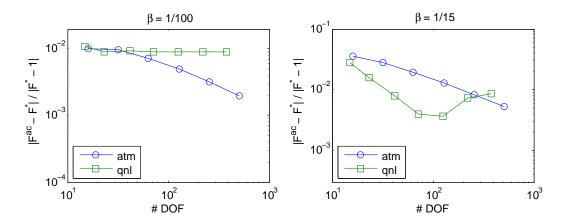


FIGURE 1. Relative errors of critical strains for QNL and the restricted atomistic simulation. The external forces are parameterised by $\alpha = 1.5, \beta \in \{0.01, 0.066\}$. See § A.2 for details of the model and the computation.

We define the critical strain, $\mathsf{F}^{\mathrm{qnl}}$, to be the smallest strain greater than one, for which the corresponding equilibrium y_{F} of the energy is unstable, i.e., $\gamma(\delta^2 \mathcal{E}^{\mathrm{qnl}}(y_{\mathsf{F}})) \leq 0$.

The exact critical strain F*, against which the error is measured, is defined to be the critical strain for the unrestricted atomistic model.

In Figure 1 we plot the relative errors in the critical strains, for increasing domain sizes and hence increasing computational cost (measured in terms of the number of degrees of freedom required for the computation) for the QNL method and for the restricted atomistic model. We observe that the critical strains in the restricted atomistic model display clear systematic convergence, whereas the critical strains of the QNL method appear to diverge or converge to a wrong limit.

4. A Universally Stable A/C Coupling in 1D

Motivated by the results of § 3 we seek a/c couplings with universally reliable stability properties.

Definition 1. An a/c coupling energy \mathcal{E}^{ac} is universally stable if, for all interaction potentials $V \in C^2(\mathbb{R}^{\mathcal{R}})$ and strains F > 0, $\gamma(H_{\mathsf{F}}^{ac}) > 0$ if and only if $\gamma(H_{\mathsf{F}}^a) > 0$.

The analysis in [17] indicates that the behaviour we observed in § 3.3 is not possible if the QNL method were universally stable, and indeed we saw in § 3.2 that counterexamples can be constructed.

We will now present the construction of a universally stable a/c coupling. For simplicity, we consider again the case where the atomistic region is given by $\mathbb{Z}_{-} = \{0, -1, -2, ...\}$. The reflection method, which we formulate in the following paragraphs can be understood as a special case of the QNL and geometric reconstruction ideas [7, 24, 27], but with a particularly simple reconstruction operator.

For any lattice function $z: \mathbb{Z} \to \mathbb{R}$ (both deformations and displacements) we denote its anti-symmetric reflection about the origin by

$$z^* := \left\{ \begin{array}{ll} z(\xi), & \xi \leq 0, \\ 2z(0) - z(-\xi), & \xi > 0. \end{array} \right.$$

With this notation we define, for $y = Fx + u, u \in \mathcal{W}_0$,

$$\begin{split} \mathcal{E}^{\mathrm{rfl}}(y) &:= \mathcal{E}^*(y) + \int_0^\infty W(\nabla y) \, \mathrm{d}x, \qquad \text{where} \\ \mathcal{E}^*(y) &:= \sum_{\xi = -\infty}^{-1} \left[V(Dy^*(\xi)) - V(\mathsf{F}\mathcal{R}) \right] + \frac{1}{2} \big[V(Dy^*(0)) - V(\mathsf{F}\mathcal{R}) \big]. \end{split}$$

One may readily check that \mathcal{E}^{rfl} is of the general form (2.5).

The key property, the reason for the name "reflection method", and in fact the motivation for the definition of \mathcal{E}^{rfl} , is the following.

Lemma 4.1. Let
$$y = Fx + u, u \in \mathcal{W}_0$$
, then $\mathcal{E}^*(y) = \frac{1}{2}\mathcal{E}^{a}(y^*)$.

Proof. By definition, y^* is anti-symmetric about the origin, and consequently,

$$D_{\rho}y^{*}(\xi) = y^{*}(\xi + \rho) - y^{*}(\xi)$$

$$= [2y^{*}(0) - y^{*}(-\xi - \rho)] - [2y^{*}(0) - y^{*}(-\xi)]$$

$$= -D_{-\rho}y^{*}(-\xi).$$

Due to the reflection symmetry (2.1) of V, we obtain $V(Dy^*(\xi)) = V(Dy^*(-\xi))$, which implies the stated result.

Theorem 4.2. The a/c coupling \mathcal{E}^{rfl} is force-consistent,

$$\langle \delta \mathcal{E}^{\text{rfl}}(\mathsf{F}x), v \rangle = 0,$$
 (4.1)

and universally stable,

$$\gamma(H_{\mathsf{F}}^{\mathsf{rfl}}) = \gamma(H_{\mathsf{F}}^{\mathsf{a}}). \tag{4.2}$$

Proof. Proof of (4.1): From Lemma 4.1 we obtain

$$\langle \delta \mathcal{E}^*(\mathsf{F}x), v \rangle = \frac{1}{2} \langle \delta \mathcal{E}^{\mathrm{a}}(\mathsf{F}x), v^* \rangle,$$

where we note that v^* does not necessarily belong to \mathcal{W}_0 , but ∇v^* has compact support and hence the right-hand side is well-defined. Lemma 12 in [21] implies that

$$\langle \delta \mathcal{E}^{\mathbf{a}}(\mathsf{F}x), v^* \rangle = W'(\mathsf{F}) \int_{\mathbb{R}} \nabla v^*(x) \, \mathrm{d}x.$$
 (4.3)

(Note that [21, Lemma 12] is in fact a 2D result, however, the 1D variant is proven verbatim using the 1D bond density formula [25, Proposition 3.3]. Alternatively, (4.3) can be proven directly from [25, Proposition 3.1].)

Since ∇v^* is symmetric about the origin, (4.3) implies that

$$\langle \delta \mathcal{E}^*(\mathsf{F}), v \rangle = \frac{1}{2} W'(\mathsf{F}) \int_{\mathbb{R}} \nabla v^*(x) \, \mathrm{d}x = W'(\mathsf{F}) \int_{-\infty}^0 \nabla v(x) \, \mathrm{d}x = W'(\mathsf{F}) v(0).$$

Inserting this into the definition of $\delta \mathcal{E}^{\text{rfl}}$, we obtain

$$\langle \delta \mathcal{E}^{\text{rfl}}(\mathsf{F}), v \rangle = W'(\mathsf{F})v(0) + \int_0^\infty W'(\mathsf{F})\nabla v(x) \, \mathrm{d}x = 0.$$

Proof of (4.2): Applying again Lemma 4.1, as well as the symmetry of ∇v^* , we obtain

$$\begin{split} \langle H_{\mathsf{F}}^{\mathrm{rfl}} v, v \rangle &= \langle \delta^2 \mathcal{E}^*(\mathsf{F}) v, v \rangle + W''(\mathsf{F}) \int_0^\infty |\nabla v|^2 \, \mathrm{d}x \\ &= \tfrac{1}{2} \langle \delta^2 \mathcal{E}^{\mathrm{a}}(\mathsf{F} x) v^*, v^* \rangle + W''(\mathsf{F}) \|\nabla v\|_{L^2(0,\infty)}^2 \\ &\geq \tfrac{1}{2} \gamma (H_{\mathsf{F}}^{\mathrm{a}}) \|\nabla v^*\|_{L^2(\mathbb{R})}^2 + \gamma (H_{\mathsf{F}}^{\mathrm{c}}) \|\nabla v\|_{L^2(0,\infty)}^2 \\ &= \gamma (H_{\mathsf{F}}^{\mathrm{a}}) \|\nabla v\|_{L^2(-\infty,0)}^2 + \gamma (H_{\mathsf{F}}^{\mathrm{c}}) \|\nabla v\|_{L^2(0,\infty)}^2 \geq \gamma (H_{\mathsf{F}}^{\mathrm{a}}) \|\nabla v\|_{L^2(\mathbb{R})}^2; \end{split}$$

that is, $\gamma(H_{\mathsf{F}}^{\mathsf{rfl}}) \geq \gamma(H_{\mathsf{F}}^{\mathsf{a}})$. Proposition 2.1 shows that this inequality is in fact an equality.

Remark 4.3. The reflection method \mathcal{E}^{rfl} is remarkably simple, both in its formulation and analysis. Unfortunately, the idea seems to be restricted to one dimension. Already for flat a/c interfaces in 2D/3D, we observe that an antisymmetric reflection of a displacement does not give a generalisation of Lemma 4.1, due to the fact that gradients do not become symmetric under this operation.

5. Stabilising the 1D QNL Method

5.1. The general strain gradient representation. A key component in previous sharp stability analyses of a/c methods was a decomposition of a/c hessians into the Cauchy–Born hessian and a strain gradient correction [5, 20, 15]. Here, we generalise these representations to general many-body finite range interactions.

Lemma 5.1. For $\xi \in \mathbb{Z}$, $\rho \in \mathcal{R}$, define the sets

$$A(\xi, \rho) := \begin{cases} \{\xi, \dots, \xi + \rho - 1\}, & \rho > 0, \\ \{\xi + \rho, \dots, \xi - 1\}, & \rho < 0. \end{cases}$$

Then, for $\xi \in \mathbb{Z}, \rho, \varsigma \in \mathcal{R}$,

$$D_{\rho}u(\xi)D_{\varsigma}u(\xi) = \frac{\rho\varsigma}{2|\rho||\varsigma|} \sum_{\eta \in A(\xi,\rho)} \sum_{\eta' \in A(\xi,\varsigma)} \left\{ |D_1u(\eta)|^2 + |D_1u(\eta')|^2 - |D_1u(\eta) - D_1u(\eta')|^2 \right\}.$$

Proof. It is clear from the definitions that

$$D_{\rho}u(\xi) = \frac{\rho}{|\rho|} \sum_{\eta \in A(\xi, \rho)} D_1 u(\eta),$$

and therefore,

$$D_{\rho}u(\xi)D_{\varsigma}u(\xi) = \frac{\rho\varsigma}{|\rho||\varsigma|} \sum_{\eta \in A(\xi,\rho)} \sum_{\eta' \in A(\xi,\varsigma)} D_1u(\eta)D_1u(\eta').$$

Applying the identity

$$D_1 u(\eta) D_1 u(\eta') = \frac{1}{2} |D_1 u(\eta)|^2 + \frac{1}{2} |D_1 u(\eta')|^2 - \frac{1}{2} |D_1 u(\eta) - D_1 u(\eta')|^2,$$

yields the stated result.

Lemma 5.2. Let $H_{\mathsf{F}}^{\mathrm{ac}}$ be of the general form (2.9), then

$$\langle H_{\mathsf{F}}^{\mathsf{ac}} u, u \rangle = \langle H_{\mathsf{F}}^{\mathsf{c}} u, u \rangle + \langle \Delta_{\mathsf{F}}^{\mathsf{ac}} u, u \rangle, \tag{5.1}$$

where

$$\langle \Delta_{\mathsf{F}}^{\mathrm{ac}} u, u \rangle = \sum_{j=1}^{2r_{\mathrm{cut}} - 1} \sum_{\xi = -\infty}^{0} c_{j}(\xi) |D_{1}u(\xi) - D_{1}u(\xi - j)|^{2} \quad \text{with}$$

$$c_{j}(\xi) = \sum_{\rho, \varsigma \in \mathcal{R}} \frac{\rho\varsigma}{2|\rho||\varsigma|} \sum_{\substack{\eta \in \mathbb{Z}_{-} \\ \xi \in A(\eta, \rho), \xi - j \in A(\eta, \varsigma)}} \tilde{V}_{\eta, \rho\varsigma}(\mathsf{F}\mathcal{R}).$$
(5.2)

Proof. Applying Lemma 5.1 to the representation (2.9) of the QNL hessian, we immediately obtain that

$$\langle H_{\mathsf{F}}^{\mathrm{ac}} u, u \rangle = \sum_{\xi \in \mathbb{Z}} c_0(\xi) |D_1 u(\xi)|^2 + \langle \Delta_{\mathsf{F}}^{\mathrm{ac}} u, u \rangle, \tag{5.3}$$

where $\Delta_{\mathsf{F}}^{\mathrm{ac}}$ is of the form (5.2), and $c_0(\xi) \in \mathbb{R}$ are some coefficients that still need to be determined. The stated identity for $c_j(\xi), j \geq 1$ in the definition of the strain gradient operator $\Delta_{\mathsf{F}}^{\mathrm{ac}}$, follows from a straightforward exchange of summation.

To determine $c_0(\xi)$, we first note that (2.6) implies $c_0(\xi) = W''(\mathsf{F})$ for $\xi \geq 1$.

To determine the remaining coefficients we apply the force-consistency condition (2.8). We know from (2.8) that

$$\langle \delta \mathcal{E}^{\mathrm{ac}}((\mathsf{F} + t\mathsf{G})x), v \rangle = 0 \qquad \forall v \in \mathscr{W}_0,$$

for all $\mathsf{F} > 0$, $\mathsf{G} \in \mathbb{R}$ and t sufficiently small. Taking the derivative with respect to t, evaluated at t = 0, yields

$$\langle \delta^2 \mathcal{E}^{\mathrm{ac}}(\mathsf{F} x) \mathsf{G} x, v \rangle = 0 \qquad \forall v \in \mathscr{W}_0,$$

or, written in terms of the representation (5.3),

$$\sum_{\xi \in \mathbb{Z}} c_0(\xi) (\mathsf{G} \cdot a_1) D_1 v(\xi) + \langle \Delta_{\mathsf{F}}^{\mathrm{ac}} \mathsf{G} x, v \rangle = 0,$$

where we extended the definition of $c_0(\xi)$ by $c_0(\xi) = W''(\mathsf{F})$ for $\xi > 0$. Since $\mathsf{G}x$ is an affine function, $\langle \Delta_\mathsf{F}^\mathsf{ac} \mathsf{G}x, v \rangle = 0$, and hence we obtain that

$$\sum_{\xi \in \mathbb{Z}} c_0(\xi) D_1 v(\xi) = 0 \qquad \forall v \in \mathcal{W}_0.$$

This implies that $\xi \mapsto c_0(\xi)$ must be a constant, and in particular, $c_0(\xi) \equiv W''(\mathsf{F})$.

5.2. The stabilised QNL method. We observed in Lemma 5.2 that the QNL hessian can be written as the Cauchy–Born hessian with a strain gradient correction in the atomistic and interface region. Moreover, due to the "bounded interface condition" (2.7), we know that the strain gradient correction is the same for the QNL and for the reflection hessians, except in a bounded neighbourhood of the interface. More precisely, we can write

$$\langle H_{\mathsf{F}}^{\mathrm{qnl}} u, u \rangle = \langle H_{\mathsf{F}}^{\mathrm{rfl}} u, u \rangle + \langle (\Delta_{\mathsf{F}}^{\mathrm{qnl}} - \Delta_{\mathsf{F}}^{\mathrm{rfl}}) u, u \rangle,$$
 (5.4)

where

$$\langle (\Delta_{\mathsf{F}}^{\mathrm{qnl}} - \Delta_{\mathsf{F}}^{\mathrm{rfl}})u, u \rangle = \sum_{j=1}^{2r_{\mathrm{cut}} - 1} \sum_{\xi = \xi_1}^{-1} c'_j(\xi) |D_1 u(\xi) - D_1 u(\xi - j)|^2,$$

for some $\xi_1 \leq 0$ that depends on ξ_0 and on r_{cut} , and for coefficients $c_j'(\xi) := c_j(\xi) - c_j^{\text{rfl}}(\xi)$. If $c_j'(\xi) \geq 0$ for all ξ , then we would obtain that $\langle H_{\mathsf{F}}^{\text{qnl}} u, u \rangle \geq \langle H_{\mathsf{F}}^{\text{rfl}} u, u \rangle$ and hence the QNL method is universally stable.

If $c'_{i}(\xi) < 0$ for some j, ξ , then we can redefine a stabilised QNL energy

$$\mathcal{E}^{\mathrm{stab}}(y) := \mathcal{E}^{\mathrm{qnl}}(y) + \kappa \langle Su, u \rangle, \quad \text{for } y = \mathsf{F}x + u, u \in \mathcal{W}_0,$$

where $\kappa > 0$ is a stabilisation constant and S is the stabilisation operator defined through

$$\langle Su, u \rangle := \sum_{\xi = \xi_1 - 2r_{\text{cut}} + 2}^{-1} |D_{-1}D_1u(\xi)|^2.$$
 (5.5)

Because the stabilisation involves only second derivatives, this modification does not affect the first-order consistency of the QNL method; see Remark 5.4.

Theorem 5.3. Fix a bounded set $\mathcal{F} \subset \mathbb{R}$ (a range of macroscopic strains F of interest). Then there exists a constant $\kappa_0 \geq 0$ such that, for all $\kappa \geq \kappa_0$ and for all $\mathsf{F} \in \mathcal{F}$, $\delta^2 \mathcal{E}^{\mathrm{stab}}(\mathsf{F}x)$ is stable if and only if H_F^a is stable.

An upper bound on κ_0 is given by

$$\kappa_0 \leq \sup_{\mathsf{F} \in \mathcal{F}} \sum_{\rho,\varsigma \in \mathcal{R}} (|\rho| + |\varsigma|)^2 |\rho| |\varsigma| \sup_{\xi \in \mathbb{Z}_-} |V_{\xi,\rho\varsigma}(\mathsf{F}\mathcal{R}) - V_{\xi,\rho\varsigma}^{\mathrm{rfl}}(\mathsf{F})|,$$

where V_{ξ}^{rfl} is the effective site potential of the reflection scheme.

Proof. We know from Proposition 2.1 that, if $H_{\mathsf{F}}^{\mathsf{a}}$ is unstable, then $H_{\mathsf{F}}^{\mathsf{stab}}$ is unstable, so we only need to prove the converse statement.

Since the reflection method is universally stable, it follows from (5.4) that it is sufficient to prove that

$$\langle (\Delta_{\mathsf{F}}^{\mathrm{qnl}} - \Delta_{\mathsf{F}}^{\mathrm{rfl}}) u, u \rangle + \kappa \langle Su, u \rangle \ge 0,$$

for κ sufficiently large. To prove that this is indeed the case, we simply compute an upper bound on $|\langle (\Delta_{\mathsf{F}}^{\mathsf{qnl}} - \Delta_{\mathsf{F}}^{\mathsf{rfl}})u, u \rangle|$:

$$\begin{split} \left| \langle (\Delta_{\mathsf{F}}^{\mathrm{qnl}} - \Delta_{\mathsf{F}}^{\mathrm{rfl}}) u, u \rangle \right| &\leq \sum_{j=1}^{2r_{\mathrm{cut}} - 1} \sum_{\xi = \xi_{1}}^{-1} |c'_{j}(\xi)| |D_{1} u(\xi) - D_{1} u(\xi - j)|^{2} \\ &\leq \sum_{j=1}^{2r_{\mathrm{cut}} - 1} \sum_{\xi = \xi_{1}}^{-1} |c'_{j}(\xi)| j \sum_{\eta = \xi - j + 1}^{\xi} \left| D_{-1} D_{1} u(\eta) \right|^{2}, \end{split}$$

where we used the Cauchy–Schwarz (or, Jensen's) inequality. Upon reordering the summation, we obtain

$$\begin{split} \left| \langle (\Delta_{\mathsf{F}}^{\mathrm{qnl}} - \Delta_{\mathsf{F}}^{\mathrm{rfl}}) u, u \rangle \right| &\leq \sum_{\eta = \xi_{1} - 2r_{\mathrm{cut}} + 2}^{-1} \left| D_{-1} D_{1} u(\eta) \right|^{2} \left\{ \sum_{j = \max(1, \xi_{1} - \eta + 1)}^{2r_{\mathrm{cut}} - 1} \sum_{\xi = \max(\eta, \xi_{1})}^{\min(\eta + j - 1, -1)} |c'_{j}(\xi)| j \right\} \\ &=: \sum_{\eta = \xi_{1} - 2r_{\mathrm{cut}} + 2}^{-1} \left| D_{-1} D_{1} u(\eta) \right|^{2} d'(\mathsf{F}, \eta). \end{split}$$

Letting $\kappa_0 := \max_{\eta, \mathsf{F} \in \mathcal{F}} d'(\mathsf{F}, \eta)$ yields the result.

To get an upper bound on this quantity, we next estimate $|c_i(\xi)|$. Let

$$m'(\rho,\varsigma) := \sup_{\xi \in \mathbb{Z}_{-}} \sup_{\mathsf{F} \in \mathcal{F}} |V_{\xi,\rho\varsigma} - V_{\xi,\rho\varsigma}^{\mathrm{rfl}}|,$$

then

$$|c'_{j}(\xi)| \leq \frac{1}{2} \sum_{\rho,\varsigma \in \mathcal{R}} \sum_{\substack{\eta \in \mathbb{Z}_{-} \\ \xi \in A(\eta,\rho), \xi - j \in A(\eta,\varsigma)}} m'(\rho,\varsigma),$$

and noting that the sum over η is taken over at most $\min(|\rho|, |\varsigma|)$ sites and moreover that only the sum over ρ, ς satisfying $|\rho| + |\varsigma| \ge j$ needs to be taken into account, we obtain

$$|c'_{j}(\xi)| \leq \frac{1}{2} \sum_{\substack{\rho,\varsigma \in \mathcal{R} \\ |\rho|+|\varsigma| > j}} \min(|\rho|,|\varsigma|) m'(\rho,\varsigma).$$

Inserting this estimate into the definition of $d'(\mathsf{F}, \eta)$ gives

$$d'(\mathsf{F}, \eta) \leq \sum_{j=\max(1, \xi_1 - \eta + 1)}^{2r_{\text{cut}} - 1} \sum_{\substack{\xi = \max(\eta, \xi_1) \\ |\rho| + |\varsigma| > j}} \frac{1}{2} \min(|\rho|, |\varsigma|) (|\rho| + |\varsigma|) m'(\rho, \varsigma),$$

where we estimated $j \leq (|\rho| + |\varsigma|)$. Next, using $\frac{1}{2}\min(|\rho|, |\varsigma|)(|\rho| + |\varsigma|) \leq |\rho||\varsigma|$, and noting that the sum over ξ ranges over at most j values, we further estimate

$$d'(\mathsf{F}, \eta) \leq \sum_{j=\max(1,\xi_1 - \eta + 1)}^{2r_{\text{cut}} - 1} j \sum_{|\rho| + |\varsigma| \geq j} |\rho| |\varsigma| m'(\rho, \varsigma)$$

$$\leq \sum_{\rho,\varsigma \in \mathcal{R}} |\rho| |\varsigma| m'(\rho, \varsigma) \sum_{j=1}^{\min(2r_{\text{cut}} - 1, |\rho| + |\varsigma|)} j \leq \sum_{\rho,\varsigma \in \mathcal{R}} |\rho| |\varsigma| (|\rho| + |\varsigma|)^2 m'(\rho, \varsigma).$$

This establishes the estimate for κ_0 .

Remark 5.4 (Consistency of the stabilised QNL method). If the cost of stabilising the QNL method is a loss in consistency, then little can be gained by the procedure proposed in the foregoing section. However, (ignoring finite element coarsening of the continuum region) it is easy to show that

$$\|\delta \mathcal{E}^{\mathrm{stab}}(u) - \delta \mathcal{E}^{\mathrm{a}}(u)\|_{\mathscr{W}^*} \le \|\delta \mathcal{E}^{\mathrm{qnl}}(u) - \delta \mathcal{E}^{\mathrm{a}}(u)\|_{\mathscr{W}^*} + 2\kappa_0 \|D_{-1}D_1 u\|_{\ell^2(\mathcal{I})},$$

where $\mathcal{I} := \{\xi_1 - 2r_{\text{cut}} + 1, \dots, -1\}$. That is, the additional consistency error committed by the stabilisation is of first-order, which is the same as the consistency error of the QNL method [20, 21, 24, 2].

Moreover, the prefactor κ_0 is bounded in terms of the partial derivatives $V_{\xi,\rho_{\zeta}}$. Having some uniform bound on these partial derivates $V_{\xi,\rho_{\zeta}}$ is a prerequisite to obtain a first-order error estimate [21, 24]. For example, for geometric reconstruction type method [27, 7, 24] one can show that these are bounded in terms of a norm on the reconstruction coefficients.

In summary, we can conclude that the stabilisation (5.4) will normally not affect the consistency of the QNL method.

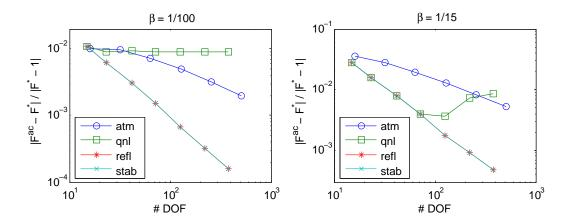


FIGURE 2. Relative errors of critical strains for the QNL, REFL and stabilized QNL methods, and external forces parameterised by $\alpha = 1.5, \beta \in \{0.01, 0.066\}$. The stabilisation parameter for the stabilised QNL method is $\kappa = 0.1$.

5.3. Numerical example. We may now revisit the numerical example from § 3.3, and add the universally stable reflection method and the stabilised QNL method to the graph. We choose the QNL stabilisation parameter $\kappa = 0.1$ by trial and error. The extension of the two methods to the finite domain used in this experiment is straightforward.

The result is displayed in Figure 2. We observe clear systematic convergence of the critical strains for both the reflection method and the stabilised QNL method, which is consistent with our analysis in the foregoing sections.

6. QNL FORMULATION OF A 2D NEAREST-NEIGHBOUR SCALAR MODEL

In the remainder of the paper we explore possible generalisations of our foregoing results to higher dimensions. We are unable, at present, to provide results of the same generality as in 1D, and we therefore restrict our presentation to the setting of nearest-neighbour many body interactions for scalar displacement fields (e.g., anti-plane displacements) in two dimensions, with a "flat" a/c interface. Already in this simple setting, we will encounter several difficult new issues that must be overcome before focusing on the even more challenging vectorial case, and general interface geometries. (Admitting a wider interaction range does not seem to cause major additional difficulties.)

6.1. **Notation for the 2D triangular lattice.** Our 2D analysis is most convenient to perform in the setting of the 2D triangular lattice, which we denote by

$$\Lambda := \mathsf{A}\mathbb{Z}^2, \quad \text{where} \quad \mathsf{A} = \begin{pmatrix} 1 & \cos(\pi/3) \\ 0 & \sin(\pi/3) \end{pmatrix}.$$

For future reference, we define the six nearest-neighbour lattice directions by $a_1 := (1,0)$, and $a_j := \mathbb{Q}_6^{j-1}a_1$, $j \in \mathbb{Z}$, where \mathbb{Q}_6 denotes the rotation through angle $2\pi/6$ and we note that $a_{j+3} = -a_j$. For a lattice function $w : \Lambda \to \mathbb{R}$, we define the nearest-neighbour differences

$$D_{i}w(\xi) := w(\xi + a_{i}) - w(\xi).$$

The interaction range is defined as $\mathcal{R} = \{a_1, \dots, a_6\}$ and the corresponding finite difference stencil by $Dw(\xi) = \{D_j w(\xi)\}_{j=1}^6$. Let $\|Dw\|_{\ell^2} := (\sum_{\xi \in \Lambda} \sum_{j=1}^3 |D_j w(\xi)|^2)^{1/2}$.

Let \mathcal{T} denote the canonical triangulation of \mathbb{R}^2 with nodes Λ , using *closed* triangles, then each lattice function v is identified with its continuous piecewise affine interpolant with respect to \mathcal{T} . In particular, we define ∇v_T to be the gradient of v in $T \in \mathcal{T}$ and we note that $\nabla v_T \cdot a_j = D_j v(\xi)$ if $\xi, \xi + a_j \in T$.

The space of admissible test functions is again the space of compactly supported lattice functions, defined by

$$W_0 := \{u : \Lambda \to \mathbb{R} \mid \text{supp}(u) \text{ is bounded}\}.$$

For an operator $H: \mathcal{W}_0 \to \mathcal{W}_0^*$ we define again $\gamma(H) := \inf_{u \in \mathcal{W}_0, \|\nabla u\|_{r^2} = 1} \langle Hu, u \rangle$.

6.2. **2D many-body nearest neighbour interactions.** We fix a nearest-neighbour many-body (i.e., 7-body) potential $V \in C^2(\mathbb{R}^6)$, with partial derivatives

$$V_i(\boldsymbol{g}) = \frac{\partial V(\boldsymbol{g})}{\partial g_i}$$
 and $V_{ij}(\boldsymbol{g}) = \frac{\partial^2 V(\boldsymbol{g})}{\partial g_i \partial g_j}$ for $\boldsymbol{g} = (g_i)_{i=1}^6 \in \mathbb{R}^6$.

For a deformed configuration $y = \mathsf{F} \cdot x + u$ (where $x(\xi) = \xi$ and $\mathsf{F} \in \mathbb{R}^2$) we define the energy difference by

$$\mathcal{E}^{\mathbf{a}}(y) = \sum_{\xi \in \Lambda} \left[V(Dy(\xi)) - V(\mathsf{F}\mathcal{R}) \right]. \tag{6.1}$$

Since the sum is effectively finite \mathcal{E}^{a} is well-defined and admits two variations in the sense of Gateaux derivatives, with the second variation given by

$$\langle \delta^2 \mathcal{E}^{\mathbf{a}}(y)v, v \rangle = \sum_{\xi \in \Lambda} \sum_{i,j=1}^6 V_{ij}(Dy(\xi)) \cdot D_i v(\xi) D_j v(\xi).$$

We are again particularly interested in homogeneous states y(x) = Fx and define

$$\langle H_{\mathsf{F}}^{\mathbf{a}} u, u \rangle = \sum_{\xi \in \Lambda} \sum_{i,j=1}^{6} V_{ij} \cdot D_i u(\xi) D_j u(\xi), \tag{6.2}$$

where, here and throughout we omit the argument FR in V_{ij} when it is clear from the context that we mean $V_{ij}(FR)$.

6.2.1. Symmetries. Inversion symmetry about each lattice point leads us to assume that $V((g_i)_{i=1}^6) = V((-g_{i'})_{i=1}^6)$, where $i' \in \{1, \ldots, 6\}$ such that $a_{i'} = -a_i$. This yields the point symmetry for the second derivatives $V_{i,j}(\mathsf{F}\mathcal{R}) = V_{i',j'}(\mathsf{F}\mathcal{R})$ for $i, j \in \{1, \ldots, 6\}$; see, e.g., [23]. Since the reference lattice Λ has full hexagonal symmetry, it is reasonable to make the stronger assumption that V has full hexagonal symmetry as well, i.e.,

$$V(\mathbf{g}) = V(g_6, g_1, \dots, g_5).$$
 (6.3)

In this case, but only for the deformation F = 0, one can readily deduce the identities

$$V_{1,1} = \dots = V_{6,6} =: \alpha_0,$$

$$V_{1,2} = \dots = V_{5,6} = V_{6,1} =: \alpha_1,$$

$$V_{1,3} = \dots = V_{4,6} = V_{5,1} = V_{6,2} =: \alpha_2, \quad \text{and}$$

$$V_{1,4} = V_{2,5} = V_{3,6} =: \alpha_3,$$

$$(6.4)$$

where $V_{i,j} = V_{i,j}(\mathbf{0})$ and $\alpha_i \in \mathbb{R}$.

Both symmetries can be derived, e.g., by reducing a 3D model to a scalar 2D anti-plane model.

6.3. **QNL-type methods.** We define the Cauchy–Born approximation in a discrete sense,

$$\mathcal{E}^{c}(y) := \frac{1}{2} \sum_{T \in \mathcal{T}} [W(\nabla y_T) - W(\mathsf{F})],$$

where $W(\mathsf{F}) := V(\mathsf{F}\mathcal{R})$. Unusually, we have not normalised W with respect to volume, which somewhat simplifies notation. (Since each site has associated volume 1, each element has associated volume 3/6 = 1/2.)

We define the atomistic and continuum lattice sites

$$\Lambda^a:=\{\xi\in\Lambda\,|\,\xi_2<0\},\quad \Lambda^c:=\{\xi\in\Lambda\,|\,\xi_2>0\},$$

and in addition the kth "row" of atoms

$$\Lambda^{(k)} := \left\{ \xi \in \Lambda \, \middle| \, \xi_2 = k\sqrt{3}/2 \right\},\,$$

so that $\Lambda^{(0)}$ is the set of interface lattice sites.

QNL methods are a/c coupling schemes with energy functional of the form

$$E^{\mathrm{qnl}}(y) := \sum_{\xi \in \Lambda^{\mathrm{a}}} \left[V(Dy(\xi)) - V(\mathsf{F}\mathcal{R}) \right] + \sum_{\xi \in \Lambda^{(0)}} \left[\tilde{V}(Dy(\xi)) - V(\mathsf{F}\mathcal{R}) \right] + \sum_{\xi \in \Lambda^{\mathrm{c}}} \frac{1}{3} \sum_{\substack{T \in \mathcal{T} \\ \xi \in T}} \left[W(\nabla y_T) - W(\mathsf{F}) \right],$$

(6.5)

where \tilde{V} is a modified interaction potential that is chosen to transition between the atomistic and Cauchy–Born description. For more detail we refer to [27, 7, 21] and in particular [24] which is closest in terms of analytical setting and notation to our present work.

We assume throughout that $\tilde{V} \in C^2(\mathbb{R}^6)$, then the QNL energy is well-defined for $y = \mathsf{F} \cdot x + u, u \in \mathcal{W}_0$, and has two variations in the sense of Gateaux derivatives.

We assume that \mathcal{E}^{qnl} does not exhibit ghost forces,

$$\langle \delta \mathcal{E}^{\text{qnl}}(\mathsf{F}x), v \rangle = 0 \qquad \forall v \in \mathcal{W}_0, \mathsf{F} \in \mathbb{R}^2,$$
 (6.6)

and is energy-consistent,

$$\tilde{V}(\mathsf{F}\mathcal{R}) = V(\mathsf{F}\mathcal{R}) \qquad \forall \mathsf{F} \in \mathbb{R}^2.$$
 (6.7)

Sometimes, to achieve a more compact notation, we write

$$\mathcal{E}^{\mathrm{qnl}}(y) = \sum_{\xi \in \Lambda^{\mathrm{a}} \cup \Lambda^{(0)}} \left[\tilde{V}_{\xi}(Dy(\xi)) - V(\mathsf{F}\mathcal{R}) \right] + \sum_{T \in \mathcal{T}} w_{T} \big[W(\nabla y_{T}) - W(\mathsf{F}) \big],$$

where $\tilde{V}_{\xi} = \tilde{V}$ for $\xi \in \Lambda^{(0)}$, $\tilde{V}_{\xi} = V$ for $\xi \in \Lambda^{a}$, and $w_{T} = \#(\Lambda^{c} \cap T)/6$. The second variation (hessian) at $y = \mathsf{F}x$, $H_\mathsf{F}^{ac} = \delta^{2}\mathcal{E}^{qnl}(\mathsf{F}x)$, is then given by

$$\langle H_{\mathsf{F}}^{\mathrm{ac}} u, u \rangle = \sum_{\xi \in \Lambda^{\mathrm{a}} \cup \Lambda^{(0)}} \sum_{i,j=1}^{6} \tilde{V}_{\xi,ij} \cdot D_{i} u(\xi) D_{j} u(\xi) + \sum_{T \in \mathcal{T}} w_{T} (\nabla u_{T})^{\top} W''(\mathsf{F}) \nabla u_{T}, \tag{6.8}$$

where $W''(\mathsf{F}) \in \mathbb{R}^{2 \times 2}$ is the hessian of W.

As in the foregoing 1D results we shall focus exclusively on stability at homogeneous states. We show in § A.6 how one may extend such results to stability of non-homogeneous states including defects.

We remark that the 2D variant of Lemma 2.3, $\gamma(H_{\mathsf{F}}^{\mathsf{a}}) \leq \gamma(H_{\mathsf{F}}^{\mathsf{c}})$, remains true [11].

To illustrate that we are not talking about abstract methods, but concrete practical formulations we now introduce three specific variants.

6.3.1. The QCE method. The simplest QNL variant is the QCE method [19, 3], which is defined by simply taking $\tilde{V} = V$. It is shown in [24] that in our present setting (nearest neighbour interaction, flat interface) it satisfies the force-consistency condition (6.6).

We denote the resulting energy functional by \mathcal{E}^{qce} .

6.3.2. The GRAC-2/3 method. The QCE method does not satisfy the force consistency condition (6.6) in domains with corners, nor for second neighbour interactions [26, 27, 7, 3, 24] and it is still an open problem to formulate a general scheme that does. A class of methods has been introduced in [24], extending ideas in [27, 7], which in our context can be defined through

$$\tilde{V}(Dy) := V(\tilde{D}y), \quad \text{where} \quad \tilde{D}_i y := \lambda_i D_{i-1} y + (1 - \lambda_i) D_i y + \lambda_i D_{i+1} y,$$

for $\lambda_i \in \mathbb{R}$. It is shown in [24] that, for flat interfaces, all of these schemes satisfy (6.6), and for the choice

$$\lambda_i = \begin{cases} 1/3, & i = 2, 3 \\ 0, & i = 1, 4, 5, 6 \end{cases},$$

(and only for this choice) the resulting method (GRAC-2/3) can be extended to domains with corners while still satisfying (6.6). We denote the resulting energy functional by \mathcal{E}^{g23} .

6.3.3. The local reflection method. Finally, we introduce a new a/c coupling scheme, inspired by our 1D reflection method.

The idea is to apply the reflection method on each site $\xi \in \Lambda^{(0)}$, which amounts to defining

$$\tilde{D}_i := \begin{cases} D_i, & i = 1, 4, 5, 6 \\ -D_{i+3}, & i = 2, 3, \end{cases} \quad \text{and} \quad \tilde{V}(Dy) := \frac{1}{2}V(\tilde{D}y) + \frac{1}{6}\sum_{\substack{T \in \mathcal{T}^c \\ \varepsilon \in T}} W(\nabla y_T),$$

where $\mathcal{T}^{c} := \{ T \in \mathcal{T} \mid x_2 \geq 0 \text{ for all } x \in T \}.$

The idea can be seen more clearly, if we write the resulting energy functional in the form

$$\mathcal{E}^{\mathrm{lrf}}(y) := \sum_{\xi \in \Lambda^{\mathrm{a}}} \left[V(Dy(\xi)) - V(\mathsf{F}\mathcal{R}) \right] + \frac{1}{2} \sum_{\xi \in \Lambda^{(0)}} \left[V(\tilde{D}y(\xi)) - V(\mathsf{F}\mathcal{R}) \right] + \frac{1}{2} \sum_{T \in \mathcal{T}^{\mathrm{c}}} \left[W(\nabla y_T) - W(\mathsf{F}) \right].$$

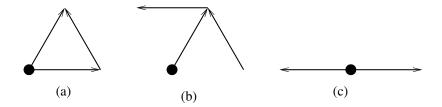


FIGURE 3. Visualisation of the identities (6.9)–(6.11). The bullets denote the sites ξ , while the arrows denote the terms $|D_i u(\eta)|^2$ occurring in these identities. (a) visualises (6.9); (b) visualises (6.10); (c) visualises (6.11).

It is straightforward to check that this method exhibits no ghost forces.

6.4. Atomistic and Cauchy–Born hessian representations. Our aim is to develop a generalisation of our 1D hessian representation, Lemma 5.2. Towards this end, we first establish representations for the atomistic and Cauchy–Born hessians. The result for the QNL hessian will be presented in § 7. We first state two auxiliary lemmas. The first provides a mechanism for establishing whether two symmetric bilinear forms are equal.

Lemma 6.1. Let H_1, H_2 be self-adjoint operators defined through

$$\langle H_i u, u \rangle = \sum_{\xi \in \Lambda} \sum_{j=1}^3 h_{i,j}(\xi) |D_j u(\xi)|^2,$$

then $H_1 = H_2$ if and only if $h_{1,j}(\xi) = h_{2,j}(\xi)$ for all $\xi \in \Lambda$, $j = 1, \ldots, 3$.

Proof. For some $\eta \in \Lambda$ and $j \in \{1,2,3\}$, we define $u(\xi) = \delta_{\xi,\eta}$ and $v(\xi) = \delta_{\xi,\eta+a_j}$, where δ is the Kronecker delta. Then the product $D_k u(\xi) D_k v(\xi)$ is non-zero if and only if $\xi = \eta$ and k = j. Hence,

$$0 = \langle (H_1 - H_2)u, v \rangle = -(h_{1,j}(\eta) - h_{2,j}(\eta)).$$

Hence we conclude that $h_{1,j}(\eta) = h_{2,j}(\eta)$ for all $\eta \in \Lambda$ and j = 1,2,3. The converse implication is trivial.

In the "canonical" hessian representations of \mathcal{E}^{a} , \mathcal{E}^{c} , \mathcal{E}^{qnl} products of finite differences $D_{i}u(\xi)D_{j}u(\xi)$ occur; see (6.2) and (6.8). In 1D, we converted these products into squares of strains and strain gradients. The next lemma provides an analogous representation for general mixed differences. In appendix A.5 we state the generalisation for general finite range interaction.

Lemma 6.2. Let $u \in \mathcal{W}_0$, $\xi \in \Lambda$ and $i \in \{1, ..., 6\}$, then

$$D_i u(\xi) D_{i+1} u(\xi) = \frac{1}{2} |D_i u(\xi)|^2 + \frac{1}{2} |D_{i+1} u(\xi)|^2 - \frac{1}{2} |D_{i+2} u(\xi + a_i)|^2, \tag{6.9}$$

$$D_i u(\xi) D_{i+2} u(\xi) = \frac{1}{2} |D_{i+1} u(\xi)|^2 - \frac{1}{2} |D_{i+2} u(\xi + a_i)|^2$$
(6.10)

$$-\frac{1}{2}|D_{i+3}u(\xi+a_{i+1})|^2+\frac{1}{2}|D_iD_{i+2}u(\xi)|^2,$$

$$D_i u(\xi) D_{i+3} u(\xi) = -\frac{1}{2} |D_i u(\xi)|^2 - \frac{1}{2} |D_{i+3} u(\xi)|^2 + \frac{1}{2} |D_{i+3} D_i u(\xi)|^2.$$
(6.11)

Proof. All three identities are straightforward to verify by direct calculations.

Proposition 6.3 (Cauchy–Born Hessian). There exist $c_i = c_i(\mathsf{F}), \ j = 1, 2, 3, \ such that$

$$\langle H_{\mathsf{F}}^{\mathsf{c}}u, u \rangle = \sum_{j=1}^{3} c_{j} \sum_{\xi \in \Lambda} |D_{j}u(\xi)|^{2},$$

where $W''(\mathsf{F}) = \frac{1}{2} \sum_{j=1}^{3} c_j a_j \otimes a_j$. In the hexagonally symmetric case (6.4), we have $c_1 = c_2 = c_3 =: c$.

Proof. The result can be checked by a straightforward calculation. The complete proof is given in Appendix A.3. Next, we establish the "strain-gradient" representation of the atomistic hessian. We define a sum of squares $p: \mathbb{R}^K \to \mathbb{R}$ to be a diagonal homogeneous quadratic, i.e., a function of the form $p(z) = \sum_{k=1}^K c_k z_k^2$.

Proposition 6.4. There exists a sum of squares $X = X_{\mathsf{F}} : \mathbb{R}^{36} \to \mathbb{R}$, such that

$$\langle H_{\mathsf{F}}^{\mathrm{a}} u, u \rangle = \langle H_{\mathsf{F}}^{\mathrm{c}} u, u \rangle + \sum_{\xi \in \Lambda} X(D^2 u),$$

where $D^2u(\xi) = (D_iD_ju(\xi))_{i,j=1}^6$.

Proof. Applying the identities (6.9)–(6.11) to the original form (6.2) of H_F^a , and noting the translation invariance of these operations, we obtain

$$\langle H_{\mathsf{F}}^{\mathsf{a}}u, u \rangle = \sum_{j=1}^{3} c_{j}^{\mathsf{a}} \sum_{\xi \in \Lambda} |D_{j}u(\xi)|^{2} + \sum_{\xi \in \Lambda} X(D^{2}u(\xi)),$$

where $X(D^2u) = \sum_{i,j} b_{ij} |D_i D_j u|^2$ for some coefficients $b_{i,j} \in \mathbb{R}$. It only remains to show that $c_j^a = c_j$ for j = 1, 2, 3.

To prove this, we use a scaling argument. Let $u \in C_0^{\infty}(\mathbb{R}^2)$, and let $u^{(\varepsilon)}(\xi) := \varepsilon u(\varepsilon \xi)$, then it is elementary to show that

$$\frac{2}{\sqrt{3}} \left\langle H_{\mathsf{F}}^{\mathsf{c}} u^{(\varepsilon)}, u^{(\varepsilon)} \right\rangle \to \int_{\mathbb{R}^2} \sum_{j=1}^3 c_j |\nabla u \cdot a_j|^2 \, \mathrm{d}x = \int_{\mathbb{R}^2} \nabla u^T \mathsf{C} \nabla u \, \mathrm{d}x, \quad \text{and}$$

$$\frac{2}{\sqrt{3}} \left\langle H_{\mathsf{F}}^{\mathsf{a}} u^{(\varepsilon)}, u^{(\varepsilon)} \right\rangle \to \int_{\mathbb{R}^2} \sum_{j=1}^3 c_j^{\mathsf{a}} |\nabla u \cdot a_j|^2 \, \mathrm{d}x = \int_{\mathbb{R}^2} \nabla u^T \mathsf{C}^{\mathsf{a}} \nabla u \, \mathrm{d}x,$$

where $\mathsf{C} = \sum_{j=1}^3 c_j a_j \otimes a_j$ and $\mathsf{C}^{\mathsf{a}} = \sum_{j=1}^3 c_j^{\mathsf{a}} a_j \otimes a_j$. (The factor $2/\sqrt{3}$ accounts for the density of lattice sites.) Moreover, since H_F^c is the hessian of the Cauchy–Born continuum model, restricted to a P1 finite element space, we know that the two limits must be identical, $\int \nabla u^T \mathsf{C} \nabla u \, \mathrm{d}x = \int \nabla u^T \mathsf{C}^{\mathsf{a}} \nabla u \, \mathrm{d}x$, which is only possible if $\mathsf{C} = \mathsf{C}^\mathsf{a}$. Since the three rank-1 matrices $a_j \otimes a_j, j = 1, 2, 3$, are linearly independent, we can conclude that $c_j = c_j^\mathsf{a}$ for j = 1, 2, 3.

- 6.5. Simple cases. 1. Suppose that the potential V is such that $V_{i,i+2} = V_{i,i+3} \equiv 0$ for all i = 1, ..., 6; that is, only the "neighbouring bonds" interact. (In the hexagonally symmetry case, this amounts to assuming that $\alpha_2 = \alpha_3 = 0$.) This could, for example, be understood as a simple case of bond-angle interaction. Then, in the proof of Proposition 6.4, only the identity (6.9) is employed but neither (6.10) nor (6.11). Therefore, $X \equiv 0$, and we obtain that $H_{\mathsf{F}}^{\mathsf{a}} = H_{\mathsf{F}}^{\mathsf{c}}$.
- 2. In the hexagonally symmetric case (6.4), without assuming $\alpha_2 = \alpha_3 = 0$, a straightforward explicit computation yields

$$c = 2(\alpha_0 + \alpha_1 - \alpha_2 - \alpha_3), \quad \text{and}$$

$$X(D^2 u) = \sum_{i=1}^{6} (\alpha_2 |D_{i+2} D_i u|^2 + \alpha_3 |D_{i+3} D_i u|^2).$$
(6.12)

7. Instability and Stabilization in 2D

In this section we will derive the "strain gradient" representation of the QNL hessian. We shall find that, in contrast to our one-dimensional result (Lemma 5.2), in 2D there is a source of instability that is different from an error in the strain gradient coefficients, and therefore more severe.

7.1. **QNL hessian representation.** Applying the rules (6.9)–(6.11) to the "canonical" QNL hessian representation (6.8) we obtain the following result.

Proposition 7.1. There exist coefficients $\tilde{c}_j(\xi) = \tilde{c}_j(\mathsf{F}, \xi)$, and sums of squares $\tilde{X}_{\xi} : \mathbb{R}^{36} \to \mathbb{R}$ such that

$$\langle H_{\mathsf{F}}^{\mathrm{ac}} u, u \rangle = \sum_{j=1}^{3} \sum_{\xi \in \Lambda} \tilde{c}_{j}(\xi) |D_{j} u(\xi)|^{2} + \sum_{\xi \in \Lambda} \tilde{X}_{\xi}(D^{2} u(\xi)). \tag{7.1}$$

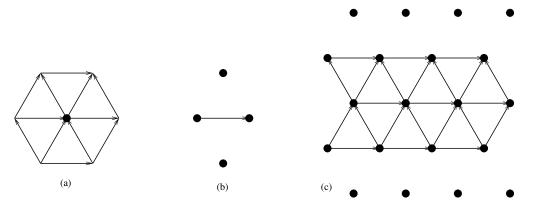


FIGURE 4. (a) Bonds (arrows) that are affected by the operations (6.9)–(6.11), from a single size ξ (black disk); (b) Sites (black disks) that affect a given bond (arrow) through the operations (6.9)–(6.11). (c) Bonds for which the coefficients $\tilde{c}_j(\xi)$ of the a/c hessian differ from the coefficients c_j of the Cauchy–Born hessian; cf. Proposition 7.1.

Moreover, the following identities hold:

$$\tilde{c}_j(\xi) = c_j \quad except \ if \ both \ \xi, \xi + a_j \in \Lambda^{(-1)} \cup \Lambda^{(0)} \cup \Lambda^{(1)},$$
 (7.2)

$$\tilde{X}_{\xi} = 0 \quad for \ \xi_2 > 0, \quad and \tag{7.3}$$

$$\tilde{X}_{\xi} = X \quad for \, \xi_2 < 0. \tag{7.4}$$

Proof. Applying the identities (6.9)–(6.11) to the hessian representation (6.8) we obtain (7.1), and it only remains to prove (7.2)–(7.4).

The identities (7.3) and (7.4) simply follow from the fact that the operations (6.9)–(6.11) only create strain gradient terms associated with the centre atom ξ .

The remaining property (7.2) can be obtained by understanding which bond coefficients $c_i(\eta)$ are "influenced" by the operations (6.9)–(6.11) applied with a given centre atom ξ . These are depicted in Figure 3 and after combining the graphs for the three identities and rotating them, we see that a lattice site ξ only influences the coefficients $c_i(\eta)$ corresponding to the twelve bonds $D_j u(\xi), j = 1, \ldots, 6$ and $D_{j+2}u(\xi+a_j), j = 1, \ldots, 6$; cf. Figure 4 (a). From this, it follows that a given coefficient $c_i(\eta)$ is influenced only by the four nodes of the two neighbouring triangles; cf. Figure 4 (b). Thus, only the bonds depicted in Figure 4 (c) are affected by the modified site potentials, which are precisely those bonds contained in the strip $\{x \in \mathbb{R}^2 \mid -\sqrt{3}/2 \le x_2 \le \sqrt{3}/2\}$.

Although we have always restricted our presentation to the flat interface situation, all results up to this point are *generic*. That is, they can be generalised to interfaces with corners and even to long range interactions.

In the next result, where we provide some characterisation of the coefficients $\tilde{c}_j(\xi)$ in the interface region, we exploit tangential translation invariance.

Lemma 7.2. Suppose that the modified site-energies are tangentially translation invariant, i.e., $\tilde{V}_{\xi} = \tilde{V}_{\xi+a}$, for all $\xi \in \Lambda^{(0)}$. Then the coefficients in the strain gradient representation (7.1) satisfy

$$\tilde{c}_j(\xi) = c_j \quad \text{for all } \xi \in \Lambda, \quad j = 2, 3.$$
 (7.5)

Moreover, for j=1 and $\xi\in\Lambda^{(m)}, m=-1,0,1,$ we have $\tilde{c}_1(\xi)=\tilde{c}_1^{(m)}$ (tangential translation invariance) and

$$\sum_{m=-1}^{1} \tilde{c}_1^{(m)} = 3c_1. \tag{7.6}$$

Proof. 1. Properties of \tilde{c}_2 , \tilde{c}_3 : By the same argument as in the 1D case (cf. Lemma 5.2) we can prove that

$$\langle H_{\mathsf{F}}^{\mathsf{ac}}\mathsf{G}x, u \rangle = 0 \qquad \forall u \in \mathscr{W}_0.$$
 (7.7)

We fix $\xi \in \Lambda$ and test (7.7) with $u(\eta) := \delta_{\xi,\eta}$ (i.e., a "hat-function") to obtain

$$\sum_{j=1}^{3} \tilde{c}_{j}(\xi)(-\mathsf{G} \cdot a_{j}) + \sum_{j=1}^{3} \tilde{c}_{j}(\xi - a_{j})(\mathsf{G} \cdot a_{j}) = 0.$$

If we define $c_{j+3}(\xi) := c_j(\xi - a_j)$ for j = 1, 2, 3, then this can equivalently be stated as

$$-\mathsf{G} \cdot \sum_{j=1}^{6} \tilde{c}_{j}(\xi) a_{j} = 0.$$

Since this must hold for all $G \in \mathbb{R}^2$, we deduce that

$$\sum_{j=1}^{6} \tilde{c}_j(\xi) a_j = 0 \qquad \forall \xi \in \Lambda. \tag{7.8}$$

Using that fact that $a_{j+3} = -a_j$ and $a_1 + a_3 + a_5 = 0$, we deduce that (7.8) is equivalent to

$$\tilde{c}_1(\xi) - \tilde{c}_4(\xi) = \tilde{c}_3(\xi) - \tilde{c}_6(\xi) = \tilde{c}_5(\xi) - \tilde{c}_2(\xi) \quad \forall \xi \in \Lambda.$$
 (7.9)

We now test (7.9) with $\xi \in \Lambda^{(1)}$. Due to the translation invariance of the modified site-energies it follows that $\tilde{c}_1(\xi) = \tilde{c}_4(\xi)$. Moreover, $\tilde{c}_3(\xi) = c_3$ and $\tilde{c}_2(\xi) = c_2$, which implies that

$$0 = c_3 - \tilde{c}_6(\xi) = \tilde{c}_5(\xi) - c_2.$$

This implies (7.5) for $\xi \in \Lambda^{(0)}$. Analogously, testing (7.9) with $\xi \in \Lambda^{(-1)}$ gives (7.5) for $\xi \in \Lambda^{(-1)}$.

Properties of \tilde{c}_1 : We are left to establish the statements concerning the coefficients \tilde{c}_1 . Due to translation invariance of the site potential it immediately follows that $\tilde{c}_j(\xi) = \tilde{c}_j(\xi + a_1)$, hence we can write $\tilde{c}_j(\xi) = \tilde{c}_j^{(m)}$ for $\xi \in \Lambda^{(m)}$, m = -1, 0, 1.

Finally, (7.6) is a consequence of the energy consistency (6.7). If we allowed noncompact test functions (as, e.g., in a periodic setting), then we could take the second variation of $\mathcal{E}^{a}(\mathsf{F}x) = \mathcal{E}^{qnl}(\mathsf{F}x)$ along the displacement $u = \mathsf{G}x$ and obtain $\langle H_{\mathsf{F}}^{a}\mathsf{G}x,\mathsf{G}x \rangle = \langle H_{\mathsf{F}}^{qnl}\mathsf{G}x,\mathsf{G}x \rangle$ which would imply (7.6). However, in our case $\mathsf{G}x \notin \mathscr{W}_{0}$, which makes the proof of (7.6) more involved.

We start with noticing that the energy consistency implies

$$\sum_{i,j=1}^{6} (\tilde{V}_{i,j} - V_{i,j}) D_i u(\xi) D_j u(\xi) = 0$$

for $u = \mathsf{G} x$ and some $\xi \in \Lambda^{(0)}$. We then rewrite this using the rules (6.9)–(6.11) as

$$\sum_{i=1}^{3} \sum_{\substack{\rho \in \Lambda \\ \rho, \rho + a_i \in \mathcal{R} \cup \{0\}}} (\tilde{c}_{i,\rho} - c_{i,\rho}) |D_i u(\xi + \rho)|^2 + \tilde{X}(D^2 u(\xi)) - X(D^2 u(\xi)) = 0$$

with some $\tilde{c}_{i,\rho}$ and $c_{i,\rho}$. Next, we substitute $u = \mathsf{G}x$ and use $D^2(\mathsf{G}x) = 0$:

$$\sum_{i=1}^{3} \sum_{\substack{\rho \in \Lambda \\ \rho, \rho + a_i \in \mathcal{R} \cup \{0\}}} (\tilde{c}_{i,\rho} - c_{i,\rho}) |\mathsf{G}a_i|^2 = 0.$$
 (7.10)

It remains to notice that, since $\tilde{c}_i^{(m)}$ and c_i were constructed using the same rules as $\tilde{c}_{i,\rho}$ and $c_{i,\rho}$, we have

$$\sum_{\substack{\rho \in \Lambda \\ \rho + a_i \in \mathcal{R} \cup \{0\}}} (\tilde{c}_{i,\rho} - c_{i,\rho}) = \sum_{m=-1}^{1} (\tilde{c}_i^{(m)} - c_i) \qquad (i = 1, 2, 3).$$

Substituting this into (7.10) and using that $\tilde{c}_i^{(m)} = c_i^{(m)}$ for i = 2, 3, we get

$$\sum_{m=-1}^{1} (\tilde{c}_1^{(m)} - c_1) |\mathsf{G}a_1|^2 = 0$$

for all G, which immediately implies (7.6).

We see that the key difference, between 1D and 2D, for the stability of homogeneous deformations is that the $|D_j u|^2$ coefficients in the 1D case are identical to those in the Cauchy–Born model for force-consistent a/c couplings, while this need not be the case in 2D. As a first step to showing that this can lead to an instability in 2D, we establish another representation of H_F^{qnl} .

Lemma 7.3. Under the conditions of Lemma 7.2, we have

$$\langle H_{\mathsf{F}}^{\mathrm{qnl}} u, u \rangle = \langle H_{\mathsf{F}}^{\mathrm{c}} u, u \rangle + 2 \left(\tilde{c}_{1}^{(1)} - \tilde{c}_{1}^{(-1)} \right) \langle K_{0} u, u \rangle + \sum_{\xi \in \Lambda} \hat{X}_{\xi}(D^{2} u(\xi)), \tag{7.11}$$

where \hat{X}_{ξ} are quadratic forms of D^2u (not necessarily sums of squares), with $\hat{X}_{\xi} = 0$ for $\xi \in \Lambda^c$, and

$$\langle K_0 u, u \rangle := \sum_{\xi \in \Lambda^{(0)}} D_2 D_1 u(\xi) D_1 u(\xi).$$

Proof. From Lemma 7.2 we have

$$\begin{split} \langle H_{\mathsf{F}}^{\mathrm{qnl}} u, u \rangle - \langle H_{\mathsf{F}}^{\mathsf{c}} u, u \rangle - \sum_{\xi \in \Lambda} \tilde{X}_{\xi}(D^{2}u(\xi)) \\ &= \left(\tilde{c}_{1}^{(1)} - c_{1} \right) \sum_{\xi \in \Lambda^{(0)}} \left(|D_{1}u(\xi + a_{2})|^{2} - |D_{1}u(\xi)|^{2} \right) \\ &+ \left(\tilde{c}_{1}^{(-1)} - c_{1} \right) \sum_{\xi \in \Lambda^{(0)}} \left(|D_{1}u(\xi + a_{5})|^{2} - |D_{1}u(\xi)|^{2} \right) \\ &= \left(\tilde{c}_{1}^{(1)} - c_{1} \right) \sum_{\xi \in \Lambda^{(0)}} \left(D_{1}u(\xi + a_{2}) - D_{1}u(\xi) \right) \left(D_{1}u(\xi + a_{2}) + D_{1}u(\xi) \right) \\ &+ \left(\tilde{c}_{1}^{(-1)} - c_{1} \right) \sum_{\xi \in \Lambda^{(0)}} \left(D_{1}u(\xi + a_{5}) - D_{1}u(\xi) \right) \left(D_{1}u(\xi + a_{5}) + D_{1}u(\xi) \right) \\ &= \left(\tilde{c}_{1}^{(1)} - c_{1} \right) \sum_{\xi \in \Lambda^{(0)}} D_{2}D_{1}u(\xi) \left(2D_{1}u(\xi) + D_{2}D_{1}u(\xi) \right) \\ &+ \left(\tilde{c}_{1}^{(-1)} - c_{1} \right) \sum_{\xi \in \Lambda^{(0)}} D_{5}D_{1}u(\xi) \left(2D_{1}u(\xi) + D_{5}D_{1}u(\xi) \right) \\ &= \left(\tilde{c}_{1}^{(1)} - \tilde{c}_{1}^{(-1)} \right) \sum_{\xi \in \Lambda^{(0)}} D_{2}D_{1}u(\xi) D_{1}u(\xi) \\ &- \left(\tilde{c}_{1}^{(-1)} - c_{1} \right) \sum_{\xi \in \Lambda^{(0)}} D_{5}D_{2}D_{1}u(\xi) D_{1}u(\xi) + \dots, \end{split}$$

where "..." stands for some sum of squares of $D^2u(\xi)$.

Summation by parts,

$$\sum_{\xi \in \Lambda^{(0)}} D_5 D_2 D_1 u(\xi) D_1 u(\xi) = -\sum_{\xi \in \Lambda^{(0)}} D_5 D_2 u(\xi) D_4 D_1 u(\xi)$$

completes the proof.

7.2. Non-existence of a universally stable method in 2D. Lemma 7.3 suggests that, unless $\tilde{c}_1^{(1)} - \tilde{c}_1^{(-1)} = 0$, there is a discrepancy between $H_{\mathsf{F}}^{\mathrm{qnl}}$ and $H_{\mathsf{F}}^{\mathrm{c}}$ that is not a quadratic in D^2u (and, as will be shown in §7.3, unavoidably leads to an instability). We next establish that in fact $\tilde{c}_1^{(1)} - \tilde{c}_1^{(-1)} \not\equiv 0$ for a large family of a/c schemes, which not only includes examples from §6.3 but also all geometric reconstruction type variants [7, 24]. We also present in §A.4 explicit calculations for the three methods from §6.3.

Proposition 7.4. Consider the following generalization of the geometric reconstruction a/c (GRAC) method [24]:

$$\tilde{V}(\boldsymbol{g}) = \sum_{\ell=1}^{L} w_{\ell} V(\mathsf{C}_{\ell} \boldsymbol{g}), \tag{7.12}$$

where $w_{\ell} \in \mathbb{R}$, $w_{\ell} \neq 0$, and $C_{\ell} \in \mathbb{R}^{6 \times 6}$ ($\ell = 1, ..., L$). Assume that it satisfies the force and energy consistency conditions (6.6), (6.7). Further, assume hexagonal symmetry (6.4) of V, with $\alpha_2 = \alpha_3 = 0$. Then, there exist $p_0, p_1 \in \mathbb{R}$ (depending on w_{ℓ}, C_{ℓ}) such that $p_0 - p_1 = 1$ and

$$\tilde{c}_1^{(1)} - \tilde{c}_1^{(-1)} = p_0 \alpha_0 + p_1 \alpha_1.$$

In particular, there exists no choice of method parameters w_{ℓ} , C_{ℓ} , such that $\tilde{c}_{1}^{(1)} - \tilde{c}_{1}^{(-1)} = 0$ for all parameters (α_{0}, α_{1}) .

Proof. Step 1 (reduction to a GRAC). Consider a method with interface site potential

$$\tilde{\tilde{V}}(\boldsymbol{g}) := V(\mathsf{B}\boldsymbol{g}),\tag{7.13}$$

where $\mathsf{B} := \sum_{\ell=1}^L w_\ell \mathsf{C}_\ell$. We show that it is energy and force consistent and moreover $\langle \delta^2 \tilde{V}(\mathsf{F}\mathcal{R}) u, u \rangle - \langle \delta^2 \tilde{\tilde{V}}(\mathsf{F}\mathcal{R}) u, u \rangle$ is a sum of squares of $D^2 u$ (and hence $\tilde{c}_1^{(1)} - \tilde{c}_1^{(-1)}$ is the same for both methods). Indeed, substituting $V(\boldsymbol{g}) = v_0 + \boldsymbol{f} \cdot \boldsymbol{g}$ into the energy consistency condition (6.7) yields

$$v_0\bigg(\sum_{\ell=1}^L w_\ell - 1\bigg) + \boldsymbol{f} \cdot (\mathsf{BF}\mathcal{R} - \mathsf{F}\mathcal{R}) = 0 \qquad \forall v_0 \in \mathbb{R}, \quad \forall \boldsymbol{f} \in \mathbb{R}^6 \quad \forall \mathsf{F} \in \mathbb{R}^2.$$

Hence we get $\sum_{\ell=1}^{L} w_{\ell} = 1$ and $\mathsf{BFR} = \mathsf{FR}$ for all F . These identities make it straightforward to verify the energy and force consistency of (7.13), given the energy and force consistency of (7.12).

Finally, to show that $\langle (\delta^2 \tilde{V}(\mathsf{F}\mathcal{R}) - \delta^2 \tilde{\tilde{V}}(\mathsf{F}\mathcal{R})) u, u \rangle$ is a sum of squares of $D^2 u$, compute

$$\delta^2 \tilde{V}(\mathsf{F}\mathcal{R}) = \sum_{\ell=1}^L w_\ell \mathsf{C}_\ell^\mathsf{T} \mathsf{H} \mathsf{C}_\ell, \tag{7.14}$$

where $\mathsf{H} := \delta^2 V(\mathsf{F}\mathcal{R}) \in \mathbb{R}^{6\times 6}$ is the hessian of V. We apply the identity

$$w_{\ell}\mathsf{C}_{\ell}^{\top}\mathsf{H}\mathsf{C}_{\ell} + w_{j}\mathsf{C}_{j}^{\top}\mathsf{H}\mathsf{C}_{j} = (w_{\ell} + w_{j})\left(\frac{w_{\ell}\mathsf{C}_{\ell} + w_{j}\mathsf{C}_{j}}{w_{\ell} + w_{j}}\right)^{\top}\mathsf{H}\left(\frac{w_{\ell}\mathsf{C}_{\ell} + w_{j}\mathsf{C}_{j}}{w_{\ell} + w_{j}}\right) + \frac{w_{j}w_{\ell}}{w_{\ell} + w_{j}}(\mathsf{C}_{\ell} - \mathsf{C}_{j})^{\top}\mathsf{H}(\mathsf{C}_{\ell} - \mathsf{C}_{j})$$

to (7.14) L-1 times, noticing that the finite difference operator $(C_{\ell}-C_{j})Du$ is zero on all affine functions and hence can be represented as a sum of second differences. As a result, we express $\delta^{2}\tilde{V}(F\mathcal{R})$ as $\delta^{2}\tilde{V}(F\mathcal{R})$ plus squares of second differences.

Step 2 (proof for a GRAC). It is now sufficient to establish this proposition for a simpler method (7.13). Using the rules (6.9)–(6.11), we can express

$$\tilde{c}_1^{(1)} - \tilde{c}_1^{(-1)} = -\frac{1}{3}(\alpha_0 + 4\alpha_1) + \tilde{\tilde{V}}_{1,3} + \tilde{\tilde{V}}_{2,3} + \tilde{\tilde{V}}_{2,4} - \tilde{\tilde{V}}_{4,6} - \tilde{\tilde{V}}_{5,6} - \tilde{\tilde{V}}_{5,1},$$

which implies linearity of $\tilde{c}_1^{(1)} - \tilde{c}_1^{(-1)}$ with respect to α_0 and α_1 , that is, $\tilde{c}_1^{(1)} - \tilde{c}_1^{(-1)} = p_0\alpha_0 + p_1\alpha_1$.

To see that $p_0 - p_1 = 1$, choose coefficients $\alpha_0 = 1$ and $\alpha_1 = -1$, i.e., so that $p_0 - p_1 = \tilde{c}_1^{(1)} - \tilde{c}_1^{(-1)}$). In this case the hessian of V is given by

$$\mathsf{H} = \delta^2 V(\mathsf{F}\mathcal{R}) = \begin{pmatrix} -1 & 1 & 0 & 0 & 0 & 1\\ 1 & -1 & 1 & 0 & 0 & 0\\ 0 & 1 & -1 & 1 & 0 & 0\\ 0 & 0 & 1 & -1 & 1 & 0\\ 0 & 0 & 0 & 1 & -1 \end{pmatrix}$$
(7.15)

and $\delta^2 \tilde{\tilde{V}} = \mathsf{B}^\mathsf{T} \mathsf{HB}$. Next, denote the column-vectors of B as $b_i \in \mathbb{R}^6$ and hence express

$$\tilde{c}_1^{(1)} - \tilde{c}_1^{(-1)} = 1 + b_1^{\top}\mathsf{H}b_3 + b_2^{\top}\mathsf{H}b_3 + b_2^{\top}\mathsf{H}b_4 - b_4^{\top}\mathsf{H}b_6 - b_5^{\top}\mathsf{H}b_6 - b_5^{\top}\mathsf{H}b_1$$

(here we used $\frac{1}{3}(\alpha_0 + 4\alpha_1) = -1$).

Energy consistency (6.7) implies $\sum_{i=1}^{6} (\mathsf{F}a_i)b_i = (\mathsf{F}a_j)_{j=1}^6$ (we refer to [24] for details). Using this identity with $\mathsf{F} = \frac{2}{3}(a_6 + a_1)^{\mathsf{T}}$ and with $\mathsf{F} = \frac{2}{3}(a_2 + a_3)^{\mathsf{T}}$ allows to express

$$b_1 = b_3 + b_4 - b_6 + (1, 0, -1, -1, 0, 1)^{\top}$$
 and $b_2 = b_5 + b_6 - b_3 + (0, 1, 1, 0, -1, -1)^{\top}$.

Substituting these expressions into $\tilde{c}_1^{(1)} - \tilde{c}_1^{(-1)}$ yields, after all cancellations,

$$\tilde{c}_1^{(1)} - \tilde{c}_1^{(-1)} = 1 + (1, 0, -1, -1, 0, 1) \,\mathsf{H}(b_3 - b_5) + (0, 1, 1, 0, -1, -1) \,\mathsf{H}(b_3 + b_4),$$

which equals identically 1 once (7.15) is used.

Remark 7.5. Suppose that (in some practical problem) $F = F_0$ is fixed and given a priori.

- 1. One can then consider energy consistent methods with ghost-force correction, such as [19] (i.e., methods that satisfy (6.6) only for $F = F_0$). Since we do not use explicitly force consistency (6.6) in the proof, Proposition 7.4 would also be valid for such methods.
- 2. Nevertheless, it is possible to precompute $\tilde{c}_1^{(1)} \tilde{c}_1^{(-1)}$ and subtract the term $\frac{1}{2}(\tilde{c}_1^{(1)} \tilde{c}_1^{(-1)})((g_2 g_3)^2 (g_5 g_6)^2)$ from $\tilde{V}(\boldsymbol{g})$, thus correcting the error in $\tilde{c}_i(\xi)$. We will, however, not pursue in this work the questions of applicability of such correction beyond the nearest-neighbour plane-interface scalar setting.
- 7.3. Instability. It is fairly staightforward to see that $\gamma(K_0) = \gamma(-K_0) < 0$ (cf. (7.11)). In this section we will show that the strain gradient correction (third group) in (7.11)) cannot improve this indefiniteness of K_0 , which will immediately imply the instability result (Corollary 7.7).

The strain gradient correction is clearly bounded by an operator of the form

$$\langle Su, u \rangle := \sum_{\xi \in \Lambda^{(0)}} |D^2 u(\xi)|^2, \tag{7.16}$$

that is, $|\hat{X}_{\varepsilon}(D^2u)| < C|D^2u(\xi)|^2$. We therefore consider generic operators of the form

$$\langle K_{\kappa}u, u \rangle := \langle K_0u, u \rangle + \kappa \langle Su, u \rangle. \tag{7.17}$$

We will show that K_{κ} is indefinite, independent of the choice of κ , and hence independent of the form the strain gradient correction \hat{X}_{ξ} takes. Note that this result is also a preparation for our analysis of the 2D analogue of the stabilisation (5.2).

Lemma 7.6. There exists a constant c > 0 such that

$$\inf_{\substack{u \in \mathscr{W}_0 \\ \|Du\|_{\ell^2} = 1}} \langle K_{\kappa} u, u \rangle =: \lambda_{\kappa} \le -\frac{c}{(\kappa + 1)^2}.$$
(7.18)

Proof. To obtain this bound, we make a separation of variables ansatz,

$$u(\xi) = u(ma_1 + na_2) = \alpha_m \beta_n$$

and we define $\alpha'_m := \alpha_{m+1} - \alpha_m$, $\alpha''_m := \alpha_{m+1} - 2\alpha_m + \alpha_{m-1}$, and analogous notation for β . Next, let $A, B \in C^{\infty}(\mathbb{R})$ be compactly supported with B(0) = 1, and B'(0) = 1, B''(0) = 0.

Let $N \in \mathbb{N}$ and define $\alpha_m := A(m/N)$ and $\beta_n := B(n/N)$, then simple scaling arguments show that, for $N \geq N_0$ (sufficiently large),

$$\begin{split} \beta_0' &\approx N^{-1}, \qquad |\beta_0''| \lesssim N^{-4}, \\ \|\alpha\|_{\ell^2}^2 &\approx N \|A\|_{L^2}^2, \quad \|\alpha'\|_{\ell^2}^2 \approx N^{-1} \|A'\|_{L^2}^2, \quad \|\alpha''\|_{\ell^2}^2 \approx N^{-3} \|A''\|_{L^2}^2, \end{split}$$

and analogous bounds for β in terms of B. Here and for the remainder of the proof, " \approx " indicates upper and lower bounds up to constants that are independent of κ , N.

With these definitions and derived properties we obtain (after some work) that

$$\langle K_0 u, u \rangle = -\beta_0' \|\alpha'\|_{\ell^2}^2 \approx -N^{-2},$$

$$\langle Su, u \rangle \approx |\beta_0|^2 \|\alpha''\|_{\ell^2}^2 + |\beta_0'|^2 \|\alpha'\|_{\ell^2}^2 \approx N^{-3}, \text{ and}$$

$$\|Du\|_{\ell^2(\Lambda)}^2 \approx \|\alpha'\|_{\ell^2}^2 \|\beta\|_{\ell^2}^2 + \|\alpha\|_{\ell^2}^2 \|\beta'\|_{\ell^2}^2 \approx 1,$$

that is,

$$\lambda_{\kappa} \le \frac{\langle K_{\kappa} u, u \rangle}{\|Du\|_{\ell^2}^2} \le -C_1 N^{-2} + C_2 \kappa N^{-3},$$

where $C_1, C_2 > 0$ depend on A, B but are independent of κ and of N (provided $N \geq N_0$).

If
$$\kappa = \frac{2C_1}{3C_2}N_0 =: \kappa_0$$
, choosing $N = N_0$, we obtain $\lambda(\kappa) \leq -\frac{C_1}{3}N_0^{-2}$.

For $\kappa > \kappa_0$, let $N = \frac{3C_2}{2C_1}\kappa$, then $N \ge N_0$ and this implies that $\lambda_{\kappa} \le -\frac{4}{27}C_1^3C_2^{-2}\kappa^{-2}$. This completes the proof.

We can deduce the following instability result. Ignoring the (non-trivial) technical conditions, the result can be read as follows: if the error in the coefficients $\tilde{c}_1^{(m)}$ does not cancel at a critical strain G (where H_G^a becomes unstable) then the QNL method will necessarily predict a reduced critical strain with an O(1) error. That is, the critical deformation G cannot be predicted with arbitrarily high accuracy by the QNL method. See § 2.3.1 for further discussion of this issue.

Corollary 7.7. Consider the hexagonally symmetric case (6.4) with $\alpha_2 = \alpha_3 = 0$. Suppose, moreover, that

- (i) $\gamma^{a}(0) = 0$, and that
- (ii) $\tilde{c}_1^{(1)}(0) \tilde{c}_1^{(-1)}(0) \neq 0$.

Then, $\gamma^{\text{qnl}}(0) < 0$.

In particular, $\gamma^{\rm qnl}(\mathsf{G}) < 0$ for sufficiently small $|\mathsf{G}|$.

Proof. The symmetry assumptions and (i) imply that $H_0^a = H_0^c = 0$. Therefore, applying (7.11) we obtain that

$$\langle H_0^{\mathrm{qnl}} u, u \rangle \le 2(\tilde{c}_1^{(1)} - \tilde{c}_1^{(-1)}) \langle K_0 u, u \rangle + \kappa \langle Su, u \rangle$$

for some $\kappa > 0$. Lemma 7.6 implies that $\gamma^{qnl}(\mathbf{0}) < 0$.

Remark 7.8. 1. In the above corollary, (i) is an assumptions on V, whereas (ii) is the assumption on an a/c scheme. We showed in §7.4 that (ii) is generically satisfied.

- 2. Our numerical investigations (§§8.1 and 8.2) indicate that similar results hold for more general V and G, i.e., not necessarily satisfying G = 0 and the simplifying condition $\alpha_2 = \alpha_3 = 0$. It does not, however, appear straightforward to extend our analysis.
- 7.4. Stabilising the 2D QNL Method. To conclude our analysis of the 2D case, we explore the issue of stabilisation. Let S be given by (7.16) then we define the stabilised QNL energy functional

$$\mathcal{E}^{\text{stab}}(y) := \mathcal{E}^{\text{qnl}}(u) + \kappa \langle Su, u \rangle, \tag{7.19}$$

for some $\kappa \geq 0$.

A consequence of Corollary 7.7 is that (under its technical conditions), for any fixed κ , if $\gamma(H_{\mathsf{G}}^{\mathrm{a}}) = 0$ then $\gamma(H_{\mathsf{G}}^{\mathrm{stab}}) < 0$, that is, the critical deformation G can still not predicted with arbitrarily high accuracy. However, there is some hope that the error can be controlled in terms of κ . To that end, we first show that Lemma 7.6 is in fact sharp.

Theorem 7.9. Let K_{κ} and λ_{κ} be defined by (7.17), then there exist constants $c_1, c_2 > 0$ such that

$$-\frac{c_1}{(\kappa+1)^2} \le \lambda_{\kappa} \le -\frac{c_2}{(\kappa+1)^2} \qquad \forall \kappa \ge 0.$$
 (7.20)

Proof. The upper bound has already been established in Lemma 7.6, hence we only have to show that it is sharp. For $\kappa \leq 1$, the lower bound is obvious, hence we assume that $\kappa > 1$.

We first (crudely) estimate

$$\langle K_{\kappa} u, u \rangle \ge \sum_{\xi \in \Lambda^{(0)}} \left(D_2 D_1 u(\xi) D_1 u(\xi) + \kappa \sum_{i=1}^6 |D_i D_1 u(\xi)|^2 \right)$$
$$\ge \sum_{\xi \in \Lambda^{(0)}} \left(-\frac{1}{4\kappa} |D_1 u(\xi)|^2 + \kappa |D_1^2 u(\xi)|^2 \right).$$

If we can prove the trace inequality

$$||D_1 u||_{\ell^2(\Lambda^{(0)})}^2 \le C_1 \left(\kappa^2 ||DD_1 u||_{\ell^2(\Lambda^{(0)})}^2 + \kappa^{-1} ||Du||_{\ell^2(\Lambda)}^2 \right), \tag{7.21}$$

for some constant C_1 , which can equivalently be rewritten as

$$-\frac{1}{4\kappa} \|D_1 u\|_{\ell^2(\Lambda^{(0)})}^2 + \kappa \|DD_1 u\|_{\ell^2(\Lambda^{(0)})}^2 \ge -\frac{c_1}{\kappa^2} \|D u\|_{\ell^2(\Lambda)}^2,$$

then the stated result follows.

Proof of (7.21): It turns out that (7.21) is a consequence of the embedding $\dot{H}^1(\mathbb{R}^2) \to \dot{H}^{1/2}(\mathbb{R})$. To make this precise we resort to Fourier analysis. Let

$$\hat{u}(k) := \sum_{\xi_1 \in \mathbb{Z}} u(\xi_1, 0) e^{ik\xi_1},$$

then \hat{u} is a periodic smooth function on $(-\pi,\pi)$ and the following bounds hold:

$$||D_{1}u||_{\ell^{2}(\Lambda^{(0)})}^{2} \approx \int_{-\pi}^{\pi} |k|^{2} |\hat{u}|^{2} dk,$$

$$||D_{1}^{2}u||_{\ell^{2}(\Lambda^{(0)})}^{2} \approx \int_{-\pi}^{\pi} |k|^{4} |\hat{u}|^{2} dk, \quad \text{and}$$

$$||Du||_{\ell^{2}(\Lambda)}^{2} \gtrsim \int_{-\pi}^{\pi} |k| |\hat{u}|^{2} dk. \quad (7.22)$$

The first two bounds are completely standard. The bound (7.22) is a discrete variant of a standard trace inequality, and is established below.

We thus deduce that, to prove (7.21) it is sufficient to show that there exists C'_1 such that

$$k^2 \le C_1'(\kappa^2 k^4 + \kappa^{-1}|k|) \quad \forall k \in [-\pi, \pi].$$

But, in fact, it is easy to see that $k^2 \leq \max(\kappa^2 k^4, \kappa^{-1}|k|)$, and hence (7.21) follows.

Proof of (7.22). It is sufficient to establish a similar bound for functions $u \in \mathcal{W}_0(\mathbb{Z}^2)$. Introduce the full Fourier transform $\hat{u}(k_1, k_2) = \hat{u}(k) := \sum_{\xi \in \mathbb{Z}^2} u(\xi) e^{ik \cdot \xi}$ and, using the Cauchy-Schwarz inequality, estimate

$$\int_{-\pi}^{\pi} |k_{1}| |\hat{u}(k_{1})|^{2} dk_{1} = \int_{-\pi}^{\pi} |k_{1}| \left(\frac{1}{2\pi} \int_{-\pi}^{\pi} \hat{u}(k_{1}, k_{2}) dk_{2}\right)^{2} dk_{1}$$

$$\lesssim \int_{-\pi}^{\pi} \left(\int_{-\pi}^{\pi} |k_{1}| (k_{1}^{2} + k_{2}^{2})^{-1} dk_{2}\right) \left(\int_{-\pi}^{\pi} (k_{1}^{2} + k_{2}^{2}) (\hat{u}(k_{1}, k_{2}))^{2} dk_{2}\right) dk_{1}$$

$$= \int_{-\pi}^{\pi} 2 \arctan\left(\frac{\pi}{|k_{1}|}\right) \left(\int_{-\pi}^{\pi} (k_{1}^{2} + k_{2}^{2}) (\hat{u}(k_{1}, k_{2}))^{2} dk_{2}\right) dk_{1}$$

$$\lesssim ||Du||_{\ell^{2}(\mathbb{Z}^{2})}^{2}. \qquad \square$$

We can now refine the discussion at the beginning of the section to obtain the following result.

Corollary 7.10. Let V have hexagonal symmetry (6.4), $V_{i,i+2} = V_{i,i+3} \equiv 0$, and $\tilde{c}_1^{(1)} - \tilde{c}_1^{(-1)} \neq 0$; then there exists constants $c_1, c_2 > 0$ such that

$$\gamma(H_0^{\mathrm{a}}) - \frac{c_1}{\kappa^2} \le \gamma(H_0^{\mathrm{qnl}} + \kappa S) \le \gamma(H_0^{\mathrm{a}}) - \frac{c_2}{\kappa^2}.$$

Proof. The result is an immediate consequence of Theorem 7.9.

To explain the relevance of Corollary 7.10 consider the setting of § 2.3.1 and suppose, for the sake of argument, that the result holds at the critical strain,

$$\gamma(H_{\mathsf{G}(t_*)}^{\mathrm{a}}) - \frac{c_1}{\kappa^2} \leq \gamma(H_{\mathsf{G}(t_*)}^{\mathrm{qnl}} + \kappa S) \leq \gamma(H_{\mathsf{G}(t_*)}^{\mathrm{a}}) - \frac{c_2}{\kappa^2}.$$

It is then easy to see that the error in the critical strain will be of the order

$$|t_*^{\kappa} - t_*| \approx \frac{1}{\kappa^2}.\tag{7.23}$$

Therefore, if we wish to admit at most an $O(\varepsilon)$ error in the critical strain, then we must accordingly choose $\kappa = O(\varepsilon^{-1/2})$. Unfortunately, this causes a larger consistency error of the stabilised QNL method, which may again cause a feedback to cause a larger error in the critical strain. This effect requires further investigation in future work that would also need to incorporate inhomogeneous deformations.

8. Numerical Tests

8.1. **Regions of stability.** We have analytically established the instability and stabilization results for the case when only nearest-neighbour bonds interact (i.e., assuming $\alpha_2 = \alpha_3 = 0$). In this subsection we will study these issues in the general hexagonally symmetric case (6.4), admitting $\alpha_2, \alpha_3 \neq 0$. The above analytic results cannot be readily extended to this case since $H_F^a \neq H_F^c$, hence will use a semi-numeric approach.

We start with a characterization of the stability of $H_{\mathsf{F}}^{\mathsf{a}}$.

Lemma 8.1. $H_{\mathsf{F}}^{\mathsf{a}}$ is stable if and only if

$$\beta_1 := \alpha_0 + \alpha_1 - \alpha_2 - \alpha_3 > 0,$$

$$\beta_2 := \alpha_0 + \alpha_1 + \alpha_2 + \alpha_3 > 0, \quad and$$

$$\beta_3 := 2\alpha_0 + 2\alpha_1 + 4\alpha_2 + \alpha_3 > 0.$$

Proof. We first notice that if $\beta_1 \leq 0$ then $\gamma(H_{\mathsf{F}}^{\mathsf{a}}) \leq \gamma(H_{\mathsf{F}}^{\mathsf{c}}) = \frac{4}{\sqrt{3}}\beta_1 \leq 0$ (cf. (6.12)). The necessity of the other two conditions follows from the identities

$$H_{\mathsf{F}}^{\mathsf{a}}u^{(2)} = 16\beta_2 u^{(2)}$$
 where $u^{(2)}(\xi_1, \xi_2) := \exp\left(\frac{2\pi \mathrm{i}}{\sqrt{3}}\xi_2\right)$, and $H_{\mathsf{F}}^{\mathsf{a}}u^{(3)} = 9\beta_3 u^{(3)}$ where $u^{(3)}(\xi_1, \xi_2) := \exp\left(\frac{4\pi \mathrm{i}}{3}\xi_1\right)$,

which can be verified by a direct calculation.

To prove sufficiency, we use the following representation:

$$H_{\mathsf{F}}^{a} = \beta_{1}B_{1} + \beta_{2}B_{2} + \beta_{3}B_{3}, \text{ where}$$

$$\langle B_{1}u, u \rangle = \sum_{\xi \in \Lambda} \sum_{i=1}^{6} \left(|D_{i}u(\xi)|^{2} - \frac{1}{6}|D_{i+2}D_{i}u(\xi)|^{2} - \frac{1}{6}|D_{i+3}D_{i}u(\xi)| \right)$$

$$= \frac{1}{12} \sum_{\xi \in \Lambda} \sum_{i=1}^{6} |(D_{i+1} - D_{i-1} + D_{i+2} - D_{i-2})u(\xi)|^{2}$$

$$\langle B_{2}u, u \rangle = \sum_{\xi \in \Lambda} \sum_{i=1}^{6} \left(\frac{1}{2}|D_{i+3}D_{i}u(\xi)|^{2} - \frac{1}{2}|D_{i+2}D_{i}u(\xi)|^{2} \right)$$

$$= \frac{1}{4} \sum_{\xi \in \Lambda} \sum_{i=1}^{6} |D_{i}(D_{i+2} - D_{i+4})u(\xi)|^{2}$$

$$\langle B_{3}u, u \rangle = \sum_{\xi \in \Lambda} \sum_{i=1}^{6} \left(\frac{2}{3}|D_{i+2}D_{i}u(\xi)|^{2} - \frac{1}{3}|D_{i+3}D_{i}u(\xi)|^{2} \right)$$

$$= \frac{2}{3} \sum_{\xi \in \Lambda} \left| \sum_{i=1}^{6} (-1)^{i}D_{i}u(\xi) \right|^{2},$$

which can also be verified by a direct calculation.

Assume that β_1 , β_2 , β_3 are all positive. Then for a sufficiently small $\varepsilon > 0$,

$$H_{\mathsf{F}}^{\mathsf{a}} = 2\varepsilon \|D \cdot \|_{\ell^2}^2 + (\beta_1 - \varepsilon)B_1 + (\beta_2 - \varepsilon)B_2 + (\beta_3 - \varepsilon)B_3$$

is a sum of four positive semidefinite operators with $\gamma(H_{\mathsf{F}}^{\mathrm{a}}) \geq \frac{4}{\sqrt{3}}\varepsilon > 0$.

The above lemma states that the region of stability of $H_{\mathsf{F}}^{\mathsf{a}}$ is the first octant of the three-dimensional space of parameters $(\beta_1, \beta_2, \beta_3)$. We will thus study the extent to which different a/c methods reproduce this exact stability region. For the ease of visualization, we restrict ourselves to a hyperplane $\beta_1 = \beta_3$ and map the stability region into a triangle

$$\{(x,y): x > 0, y > 0, x + 2y < 1\}$$

by letting $\beta_1 = \beta_3 = y/(1 - x - 2y)$ and $\beta_2 = x/(1 - x - 2y)$.

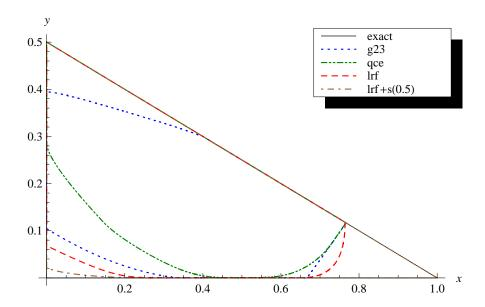


FIGURE 5. Stability regions the hexagonally symmetric case, as described in § 8.1. The exact (atomistic) stability region is the triangle and the stability regions of the a/c methods are proper subsets of it. The last method, lrf+s(0.5), is the stabilized coupling (8.1) with $\kappa = 0.5$.

We compute the boundary of the stability region semi-analytically in the following way. First, due to translational symmetry in ξ_1 , it is sufficient to (formally) consider the test functions of the form $u(\xi_1, \xi_2) = e^{\mathrm{i}\xi_1 k_1} \bar{u}(\xi_2)$ where $k_1 \in (-\pi, \pi)$ and $\bar{u} \in \mathcal{W}_0(\mathbb{Z})$. This reduces the problem to testing for positive definiteness of five-diagonal symmetric operators depending on $k_1 \in (-\pi, \pi)$. Because the operator coefficients on different diagonals for $\xi_2 < -1$ and for $\xi_2 > 1$ are constant, these operators can be inverted analytically. Hence, we used *Mathematica* to analytically check whether there are negative eigenvalues of these operators and used a numerical procedure of minimizing the smallest eigenvalue over $k_1 \in (-\pi, \pi)$.

The regions of stability of different a/c methods are plotted in Figure 5. We observe that none of the methods reproduce the exact stability region, which is consistent with the results in the case $\alpha_2 = \alpha_3 = 0$ (cf. Corollary 7.7). Also, we see that the stabilized local reflection method

$$\langle H_{\mathsf{F}}^{\mathrm{lrf+s}(\kappa)} u, u \rangle := \langle H_{\mathsf{F}}^{\mathrm{lrf}} u, u \rangle + \kappa (|\alpha_0| + |\alpha_1| + |\alpha_2| + |\alpha_3|) \frac{1}{6} \sum_{i=1}^{6} |D_i D_{i+2} u|^2$$
 (8.1)

with $\kappa = 0.5$ has an improved (but not exact) stability region.

- 8.2. **Critical eigenmodes.** We conclude our investigations with some further numerical tests, which aim to give a preliminary assessment of the effect of the stability error on practical computations. Our experiments can only be considered preliminary since we only consider a limited class of interactions and, due to the significant computational cost involved, we do not include extensive tests on domain size dependence.
- 8.2.1. Stability gap. In these experiments we admit vectorial deformations $y : \Lambda \to \mathbb{R}^2$, but otherwise use the same structure of atomistic and QNL models. The potential used in our numerical experiments is a modified EAM potential,

$$V(g) := \sum_{\rho \in \mathcal{R}} \phi(|g_{\rho}|) + G\left(\sum_{\rho \in \mathcal{R}} \psi(|g_{\rho}|)\right) + D\sum_{j=1}^{6} (r_j \cdot r_{j+1} - 1/2)^2, \text{ where}$$

$$\phi(s) := e^{-2A(s-1)} - 2e^{-A(s-1)}, \quad \psi(s) := e^{-Bs}, \text{ and } G(s) := C\left((s-s_0)^2 + (s-s_0)^4\right).$$

¹To rigorously justify this step, one would need to introduce a cut-off to these test functions to ensure that they belong to $\mathcal{W}_0(\Lambda)$.

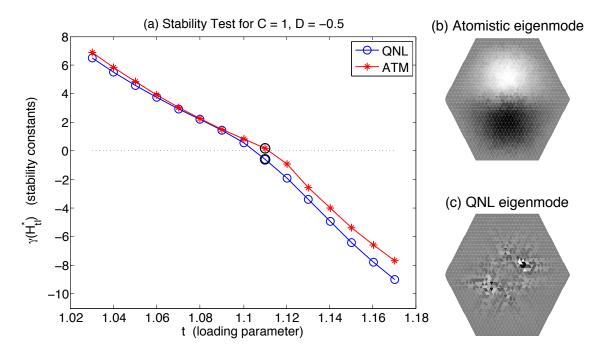


FIGURE 6. Stability test for C = 1, D = -0.5, as described in § 8.2. The black circles indicate which eigenmodes (u_1 -component) are plotted in (b, c).

Throughout, we fix the parameters A = 3, B = 3, $s_0 = 6e^{-0.95B}$, but vary C and D between experiments.

Instead of a half-space, we perform our calculations in a hexagonal domain with sidelength 18 atomic spacings and Dirichlet boundary conditions. The atomistic region is a concentric hexagon with sidelength 6 atomic spacings. We consider only the GRAC-2/3 method, which is the only force-consistent method that we know of for this setup.

Applying uniform expansion F(t) = tI as load, we obtained the results shown in Figure 6 for parameters C = 1, D = -0.5 and in Figure 7 for parameters C = 1, D = 0.

In Figure 6(a) we observe a small but clear gap in the stability constants where they cross zero. Realistically, given the smallness of the gap, we must question whether it is genuine or a numerical error such as a domain size effect. The plots in Figure 6(b, c) suggest that the gap is genuine since the unstable QNL eigenmode is concentrated on the interface, and therefore of a different "type" than the unstable eigenmode of the atomistic model.

Interestingly, in Figure 7, we still observe the same characteristic difference in the eigenmodes, but the stability gap is essentially absent. We can only conjecture that, analytically, a gap must be present, but numerically it is too small to detect reliably. And indeed, this means that it may be of little practical relevance.

The two examples we have shown are prototypical for the entire parameter range $C \in [-1,1]$ and $D \in [-1,1]$ that we tested. Given how small the stability errors seem to be in practice (at least in these experiments), this raises the question whether one can quantify them, instead of trying to eradicate them completely.

8.2.2. Stabilisation. For the parameters C=1, D=-0.5, where we observed a visible stability gap in Figure 6, we now consider the stabilised GRAC-2/3 scheme (7.19) with S given by (7.16) and $\kappa \geq 0$. Repeating the numerical experiment of the previous section we obtain the results shown in Figure 8 for $\kappa=0.1$ and in Figure 9 for $\kappa=1$.

In both experiments we observe a much smaller stability gap (for $\kappa = 1$ no gap is visible with the plain eye), and this is accompanied by a marked change in the qualitative behaviour of the critical eigenmode. In both cases, the stabilisation has changed the interface supported eigenmode into a bulk eigenmode, which one might consider "smooth". This indicates that the stability gap has closed.

For the stronger stabilisation $\kappa = 1$, the critical QNL eigenmode is now identical to the atomistic eigenmode, while for $\kappa = 0.1$ the QNL eigenmode has a shorter wave length. The existence of this "weaker" eigenmode explains the larger stability gap for $\kappa = 0.1$ compared with $\kappa = 1.0$.

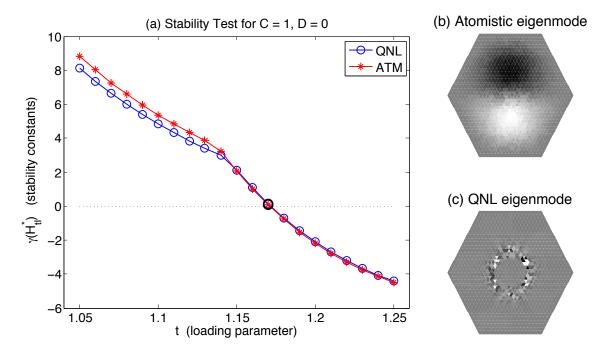


FIGURE 7. Stability test for C = 1, D = 0, as described in § 8.2. The black circles indicate which eigenmodes (u_1 -copmponent) are plotted in (b, c).

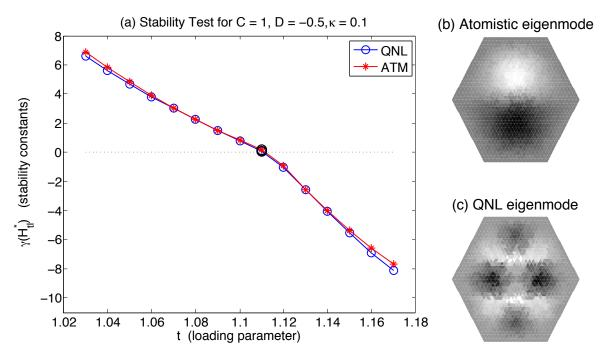


FIGURE 8. Stability test for $C = 1, D = -0.5, \kappa = 0.1$, as described in § 8.2. The black circles indicate which eigenmodes (u_1 -component) are plotted in (b, c).

9. Conclusion

The stability of QNL type a/c coupling mechanisms in dimension greater than one remains an interesting issue. Our results in the present work indicate that it is unlikely that there exists a *universally stable* coupling scheme (except in 1D), but that suitable stabilisation mechanisms must be employed.

We have proposed and analysed a specific stabilisation mechanism in a simplified setting. Our results indicate that this is a promising avenue to explore further, but that much additional work is required to establish this as a practical computational scheme.

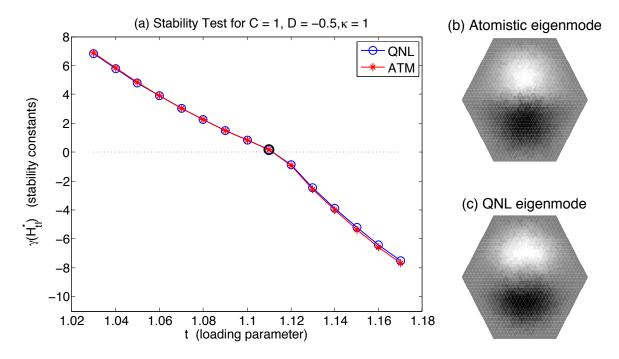


FIGURE 9. Stability test for $C = 1, D = -0.5, \kappa = 1$, as described in § 8.2. The black circles indicate which eigenmodes (u_1 -component) are plotted in (b, c).

We recall, however, that in § 8.2 we also raised the question whether stabilisation is at all required in practice since the stability errors, at least for the class of interactions we considered there, appear to be fairly small. However, it is unclear to us at this point how one might quantify such a statement.

APPENDIX A. APPENDICES

A.1. **Details of the instability example in § 3.2.** This section describes the detail of the calculation in § 3.2.

The second variation of the atomistic energy gives

$$\langle H^{a}u, u \rangle = (2 - 2\alpha + 8\beta - 8\gamma + 16\delta) \sum_{\xi \in \mathbb{Z}} |D_{1}u(\xi)|^{2} + (\alpha - 2\beta + 18\gamma - 12\delta) \sum_{\xi \in \mathbb{Z}} |D_{1}^{2}u(\xi)|^{2} + (-8\gamma + 2\delta) \sum_{\xi \in \mathbb{Z}} |D_{1}^{3}u(\xi)|^{2} + \gamma \sum_{\xi \in \mathbb{Z}} |D_{1}^{4}u(\xi)|^{2}$$

which can be written in short form as

$$\langle H^{\mathbf{a}}u,u\rangle = A_1 \sum_{\xi \in \mathbb{Z}} |D_1 u(\xi)|^2 + A_2 \sum_{\xi \in \mathbb{Z}} |D_1^2 u(\xi)|^2 + A_3 \sum_{\xi \in \mathbb{Z}} |D_1^3 u(\xi)|^2 + A_4 \sum_{\xi \in \mathbb{Z}} |D_1^4 u(\xi)|^2$$

By [11] (also Li & Luskin paper), we have

$$\gamma^{a}(\mathsf{F}) = \min_{0 \le s \le 4} A_1 + A_2 s + A_3 s^2 + A_4 s^3$$

With the parameters in § 3.2, $\alpha = -0.99, \beta = 0.1, \gamma = 0.15, \delta = -0.2$, we obtain that $\gamma^{a}(\mathsf{F}) = 0.02$. Similarly, the second variation of the QNL energy is

$$\begin{split} \langle H^{\mathrm{qnl}}u,u\rangle \\ =& (2-2\alpha+8\beta-8\gamma+16\delta)\sum_{\xi\in\mathbb{Z}}|D_1u(\xi)|^2+(\alpha-2\beta+18\gamma-12\delta)\sum_{\xi\leq -4}|D_1^2u(\xi)|^2\\ &+(\alpha-2\beta+17\gamma-12\delta)|D_1^2u(-3)|^2+(\alpha-2\beta+15\gamma-11\delta)|D_1^2u(-2)|^2\\ &+(\alpha+6\gamma-5\delta)|D_1^2u(-1)|^2+(-8\gamma+2\delta)\sum_{\xi\leq -4}|D_1^3u(\xi)|^2+(-6\gamma+2\delta)|D_1u(-3)|^2\\ &+(-2\gamma+\delta)|D_1u(-2)|^2+\gamma\sum_{\xi\leq -4}|D_1^4u(\xi)|^2 \end{split}$$

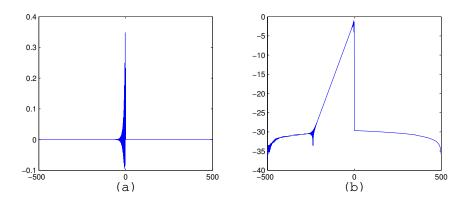


FIGURE 10. (a) unstable mode of u supported in [-500, 500]; (b) $\log(|u|)$.

which gives the explicit expression for the coefficients A, B_{ξ} , C_{ξ} and D in (3.3). $\gamma^{\rm qnl}$ can be estimated by numerical calculation. For u supported in [-500, 500], we have $\gamma^{\rm qnl} < -0.005$. The unstable mode is plotted in Figure 10.

A.2. **Details of the 1D QNL numerical test in § 3.3.** This section describes the details of the setup of the numerical test reported in § 3.3.

In these experiments we use $\mathcal{R} = \{\pm 1, \pm 2\}$, and the EAM type interaction potential

$$V(g) := \sum_{\rho \in \mathcal{R}} \phi(|g_{\rho}|) + G\left(\sum_{\rho \in \mathcal{R}} \psi(|g_{\rho}|)\right), \text{ where}$$

$$\phi(s) := e^{-2A(s-1)} - 2e^{-A(s-1)},$$

$$\psi(s) := e^{-Bs}, \text{ and}$$

$$G(s) := C\left((s - s_0)^2 + (s - s_0)^4\right).$$

Throughout, we use the parameters A = 3, B = 3, C = 5 and $s_0 = 2e^{-0.95B} + 2e^{-1.9B}$.

Next, we redefine \mathcal{E}^{qnl} with finite atomistic and continuum regions. Fix $K, N \in \mathbb{N}$ and a macroscopic strain $\mathsf{F} > 0$. Admissible deformations $y : \mathbb{Z} \to \mathbb{R}$ are those for which $D_1 y(\xi) > 0$ for all ξ and $y(\xi) = \mathsf{F} \xi$ for $|\xi| \geq N$. Let $\mathscr{W}_N := \{u \in \mathscr{W} \mid u(\xi) = 0 \text{ for } |\xi| \geq N\}$, then the admissible deformation space is $\mathsf{F} x + \mathscr{W}_N$.

For any admissible deformation, we then define

$$\begin{split} \mathcal{E}^{\mathrm{qnl}}(y) &:= \sum_{\xi = -K+2}^{K-2} \left[V(Dy(\xi)) - V(\mathsf{F}\mathcal{R}) \right] \\ &+ \sum_{\xi = -K}^{-K+1} \left[V(\tilde{D}^- y(\xi)) - V(\mathsf{F}\mathcal{R}) \right] + \sum_{\xi = K-1}^{K} \left[V(\tilde{D}^+ y(\xi)) - V(\mathsf{F}\mathcal{R}) \right] \\ &+ \int_{-N}^{-K-1/2} \left[W(\nabla y) - W(\mathsf{F}) \right] + \int_{K+1/2}^{N} \left[W(\nabla y) - W(\mathsf{F}) \right], \end{split}$$

where $\tilde{D}^+ = (D_{-2}, D_{-1}, D_1, 2D_2)$ and $\tilde{D}^- = (2D_{-1}, D_{-1}, D_1D_2)$.

We will also compare the results against an atomistic model restricted to a finite domain (by simply restricting the admissible deformations as above), and against the reflection method defined in § 4, which can be analogously formulated on the finite domain.

Moreover, given parameters $\alpha, \beta \in \mathbb{R}$, define an external force

$$f(\xi) := \beta (1 + \xi^2)^{-(\alpha+1)/2}.$$

Finally, we discretise the continuum region using P1 finite elements. Motivated by the analysis in [17], we choose a scaling for the atomistic region size and a scaling for the mesh size, according to the decay of the external force: $K = \lceil N^{(\alpha-1/2)/(\alpha+1/2)} \rceil$ and $h(x) \approx (|x|/K)^{\frac{2}{3}(\alpha+1)}$. We create the FE mesh using the algorithm described in [17]. Let \mathcal{W}_h denote the FE displacement space, of piecewise affine functions extended by zero outside [-N, N].

Using Newton's method, we compute a continuous path of equilibria of the energy

$$\mathcal{E}^{\mathrm{qnl}}(y_{\mathsf{F}}) - \sum_{\xi \in \mathbb{Z}} f(\xi) \cdot y_{\mathsf{F}}(\xi), \quad y_{\mathsf{F}} \in \mathsf{F}x + \mathscr{W}_h,$$

starting with F = 1 and incrementing F in small steps, using the previous step as starting guess. Using a bisection type approach, we can define the critical strain $F^{\rm qnl}$ to be the smallest value of F for which $\delta^2 \mathcal{E}^{\rm qnl}(y_{\rm F})$ ceases to be positive definite on \mathcal{W}_h . Analogously, we define the critical strains for the reflection method, $F^{\rm rfl}$, and for the atomistic model restricted to \mathcal{W}_N , $F^{\rm a}$.

The exact critical strain, F^* , is defined to be the critical strain for the unrestricted atomistic model. Since we have shown that the reflection method is universally stable, which is extended to a nonlinear deformation in [17], we compute F^* by extrapolating the computed critical $\mathsf{F}^{\mathrm{rfl}}$ for increasing domain sizes. The results for increasing domain sizes N, with corresponding choices of K and the FE mesh, are displayed in § 3.3.

A.3. **Proof of Proposition 6.3.** Recall that $W(\mathsf{G}) = V(\mathsf{G}\mathcal{R}) = V(\mathsf{G}a_1, \dots, \mathsf{G}a_6)$. Therefore,

$$\mathsf{G}^{\top}W''(\mathsf{F})\mathsf{G} = \sum_{i,j=1}^{6} V_{i,j}(\mathsf{F}\mathcal{R})(\mathsf{G} \cdot a_i)(\mathsf{G} \cdot a_j).$$

Fix an element T and let $\xi_j \in \Lambda \cap T$ such that $\xi_j + a_j \in T$, then

$$\nabla y_T^\top W'' \nabla y_T = \sum_{i,j=1}^6 V_{i,j} (\nabla y_T \cdot a_i) (\nabla y_T \cdot a_j)$$

$$= \sum_{i,j=1}^6 V_{i,j} D_i y(\xi_i) D_j y(\xi_j). \tag{A.1}$$

We now observe that all products $D_i y(\xi_i) D_j y(\xi_j)$ can be rewritten in the form $\pm D_i y(\xi_i) D_{i+1} y(\xi_i)$ or $\pm D_i y(\xi_i) D_{i-1} y(\xi_i)$, and hence as a sum of squares

$$D_i y(\xi_i) D_j y(\xi_j) = \sum_{k=1}^3 b_{T,i,j,k} |D_k y(\xi_k)|^2.$$

Inserting this back into (A.1), and then summing over $T \in \mathcal{T}$, we conclude that there exist coefficients $c_i(\xi, \mathsf{F}), i = 1, 2, 3$ such that

$$\langle H_{\mathsf{F}}^{\mathsf{c}} u, u \rangle = \sum_{\xi \in \Lambda} \sum_{i=1}^{3} c_{i}(\xi, \mathsf{F}) |D_{i} u(\xi)|^{2}.$$

Now define $v(\xi) := u(\xi + a_k)$, then clearly $\mathcal{E}^{c}(v) = \mathcal{E}^{c}(u)$ and hence $\langle H^{c}u, u \rangle = \langle H^{c}v, v \rangle$, which can equivalently written as

$$\sum_{\xi \in \Lambda} \sum_{i=1}^3 c_i(\xi, \mathsf{F}) |D_i u(\xi)|^2 = \sum_{\xi \in \Lambda} \sum_{i=1}^3 c_i(\xi - a_k, \mathsf{F}) |D_i u(\xi)|^2.$$

Lemma 6.1 implies that $c_i(\xi - a_k, \mathsf{F}) = c_i(\xi, \mathsf{F})$, that is, the coefficients are independent of ξ .

If we have the full hexagonal symmetry (6.4) then an analogous argument, employing again Lemma 6.1, implies that c_j does not depend on the directions j either.

The stated formula for W'' follows from $\nabla y_T^\top W''(\mathsf{F}) \nabla y_T = \frac{1}{2} \sum_{j=1}^3 c_j |D_j u(\xi_j)|^2$.

This completes the proof of Proposition 6.3.

A.4. **Explicit examples.** Here we explicitly compute the QNL hessian representation that we established in Proposition 7.1 and in Lemma 7.2, for the three QNL methods introduced in § 6.3. We will consider the case of full hexagonal symmetry with $V_{i,i+2} = V_{i,i+3} = 0$ since the atomistic hessian has no strain gradient terms in this case; (6.12) then becomes

$$\langle H_{\mathsf{F}}^{\mathsf{a}}u, u \rangle = \langle H_{\mathsf{F}}^{\mathsf{c}}u, u \rangle = 2(\alpha_0 + \alpha_1) \|Du\|_{\ell^2}^2. \tag{A.2}$$

Proposition A.1. Suppose that we have hexagonal symmetry (6.4) and that $\alpha_j = 0$ for j = 2, 3, then there exist sums of squares X^{lrf} , X^{g23} such that

$$\langle H^{\text{qce}}u, u \rangle = \langle H^{\text{a}}u, u \rangle + \frac{\alpha_0 + 4\alpha_1}{3} \sum_{\xi \in \Lambda^{(0)}} \left(|D_1 u(\xi)|^2 - |D_1 u(\xi + a_2)|^2 \right), \tag{A.3}$$

$$\langle H^{\text{lrf}}u, u \rangle = \langle H^{\text{a}}u, u \rangle - \alpha_1 \sum_{\xi \in \Lambda^{(0)}} \left(|D_1 u(\xi)|^2 - |D_1 u(\xi + a_5)|^2 \right)$$
(A.4)

$$+\sum_{\xi\in\Lambda^{(0)}}X^{\mathrm{lrf}}(D^2u(\xi)),\qquad and$$

$$\langle H^{g23}u, u \rangle = \langle H^{a}u, u \rangle + (\alpha_0 + 2\alpha_1) \sum_{\xi \in \Lambda^{(0)}} \left(|D_1 u(\xi)|^2 - |D_1 u(\xi + a_2)|^2 \right)$$

$$+ \sum_{\xi \in \Lambda^{(0)}} X^{g23}(D^2 u(\xi)).$$
(A.5)

Proof. The proofs of these three identities are purely algebraic, but fairly tedious. One simply applies the three "rules" (6.9)–(6.11) and then collects coefficients. We will give an outline of the proof of (A.3) and then briefly remark on how to obtain (A.4) and (A.5).

Since \mathcal{E}^{qce} is force consistent (6.6) Lemma 7.2 implies that $\tilde{c}_j(\xi) = c_j$ except possibly for $\xi \in \Lambda^{(m)}, m = -1, 0, 1$ and for j = 1. That is, we only have to compute $\tilde{c}_1^{(m)}, m = -1, 0, 1$. Since the bonds $(\xi, \xi + a_1), \xi \in \Lambda^{(-1)}$ experience a purely atomistic environment, it follows that $\tilde{c}_1^{(-1)} = c_1$.

Next, we compute $\tilde{c}_1^{(0)}$. Consider the representative bond $(0, a_1)$. The coefficient for this bond receives contributions from $\xi \in \{0, a_1, a_6\}$ and from the element $T = \text{conv}\{0, a_1, a_2\}$ weighted with a factor 1/3. Computing all of these contributions, we obtain that $\tilde{c}_1^{(0)} = c_1 + (\alpha_0 + 4\alpha_1)/3$.

The coefficient $\tilde{c}_1^{(1)}$ is obtained from the identity (7.6), which implies $\tilde{c}_1^{(1)} = c_1 - (\alpha_0 + 4\alpha_1)/3$. Finally, the QCE hessian has no strain gradient correction at the interface due to the fact that

Finally, the QCE hessian has no strain gradient correction at the interface due to the fact that writing either $\nabla u^{\top}W''(\mathsf{F})\nabla u$ or $D_i u D_{i+1} u$ as sums of squares does not produce any such terms. This establishes (A.3).

To obtain (A.5) it is easiest to write out $\langle (H^{g23} - H^{qce})u, u \rangle$ and covert it into strain gradient form, by applying the "rules" (6.9)–(6.11). Note that, since for the GRAC-2/3 method,

$$\tilde{V}(Dy) = V(D_1y, \frac{1}{2}D_1y + \frac{2}{3}D_2y + \frac{1}{3}D_3y, \dots),$$

computing its hessian we obtain mixed terms of the form

$$V_{1,2}D_1u(\frac{1}{2}D_1u+\frac{2}{3}D_2u+\frac{1}{3}D_3u),$$

and therefore products D_1uD_3u , and similarly also D_2uD_4u and D_1uD_4u occur. These give rise to strain gradient terms at the interface.

To obtain (A.4) one can first shift the interface by a_5 (or a_6), again write the difference $\langle (H^{\text{lrf}} - H^{\text{qce}})u, u \rangle$, and then proceed analogously as above. Again, due to the reorganisation of the bond directions, strain gradient terms occur.

A.5. Generalisation of the 2D strain gradient representation. The strain gradient representation in section 5 and 7 can be generalized to 2D general many-body potentials, in particular, the a/c Hessian $H_{\mathsf{F}}^{\mathrm{ac}}$ of a QNL-type method can be represented as a sum of squares of the higher order derivatives of strains. $H_{\mathsf{F}}^{\mathrm{ac}}$ is defined as,

$$\langle H_{\mathsf{F}}^{\mathrm{ac}} u, u \rangle = \sum_{\xi \in \Lambda^{\mathrm{a}} \cup \Lambda^{\mathrm{i}}} \sum_{\rho, \varsigma \in \mathcal{R}} \tilde{V}_{\xi, \rho\varsigma} \cdot D_{\rho} u(\xi) D_{\varsigma} u(\xi) + \sum_{T \in \mathcal{T}^{\mathrm{c}}} w_{T} (\nabla u_{T})^{\top} W''(\mathsf{F}) \nabla u_{T}, \tag{A.6}$$

where $\Lambda^{\rm a}$ is the set of atomistic nodes, $\Lambda^{\rm i}$ is the set of interface nodes. \tilde{V} is energy-consistent and force-consistent, $\tilde{V} = V$ for $\xi \in \Lambda^{\rm a}$.

For 2D lattice Λ with 6 nearest neighbor directions a_i , $i=1,\ldots,6$, suppose that $\xi,\eta\in\Lambda$, a path Γ connecting ξ and η is a sequence of lattice nodes μ^i , $j=0,\ldots,N$, such that $\mu^0=\xi$, $\mu^N=\eta$, and $\mu^{j+1}-\mu^j=e^j$ with $e^j\in\{a_i\}_{i=1}^6$. N is the length of the path Γ . The shortest path between ξ and η is the path connecting ξ and η which attains the hopping distance between ξ and η , such path exists and may not be unique.

Define $R := \max_{\rho \in \mathcal{R}} |\rho|_h$, where $|\cdot|_h$ is the hopping distance. The following lemma is a genalization of Lemma 5.1 in 2D.

Lemma A.2. For $\xi \in \Lambda$, $\rho, \varsigma \in \mathcal{R}$, we have

$$D_{\rho}u(\xi)D_{\varsigma}u(\xi) = \sum_{e_1 \in \mathcal{E} \cap S(\xi, \rho, \varsigma), e_1 = (\eta, \eta + \mathbf{a}_1)} c(e_1)|D_{\mathbf{a}_1}u(\eta)|^2 + \sum_{2 \le r \le R, \eta \in S(\xi, \rho, \varsigma)} X(D^ru(\eta)).$$

where $S(\xi, \rho, \varsigma)$ is a union of some $T \in \mathcal{T}$, $\xi, \xi + \rho, \xi + \varsigma \in S(\xi, \rho, \varsigma)$, such that $S(\xi, \rho, \varsigma)$ is convex and attains minimum area. X is a sum of squares, and the coefficient is nonzero only when the support of higher order strain gradient $D^r u(\eta)$ in the above sum is contained in $S(\xi, \rho, \varsigma)$.

Proof. Let Γ_{ρ} be a shortest path between ξ and $\xi + \rho$ with nodes μ_{ρ}^{j} , $j = 0, \ldots, N_{\rho}$, and directions e_{ρ}^{j} , $j = 0, \ldots, N_{\rho} - 1$. It is clear from the definitions that

$$D_{\rho}u(\xi) = \sum_{j=0}^{N_{\rho}-1} D_{e_{\rho}^{j}}u(\mu_{j}^{\rho}),$$

and therefore,

$$D_{\rho}u(\xi)D_{\varsigma}u(\xi) = \sum_{j=0}^{N_{\rho}-1} \sum_{j'=0}^{N_{\varsigma}-1} D_{e_{\rho}^{j}}u(\mu_{j}^{\rho})D_{e_{\varsigma}^{j'}}u(\mu_{j'}^{\varsigma}).$$

To finish the proof, we just need the following Lemma A.3.

Let \mathcal{E} denote all the edges in the triangulation \mathcal{T} . If $e \in \mathcal{E}$, then there exist $\xi \in \Lambda$ and $\mathbf{a} \in \{a_i\}_{i=1}^6$, such that $e = (\xi, \xi + \mathbf{a})$. Define $S_1(e)$ as the union of two triangles in \mathcal{T} which share e as a common edge, $S_1(e) := \bigcup_{e \in T} T$, $T_1(e) = S_1(e)$, for n > 1, $S_n(e) := \bigcup_{T \in \mathcal{T}, T \cap S_{n-1}(\mathbf{e}) \neq \emptyset} T$, and $T_n(e) := \overline{S_n(e) \setminus S_{n-1}(e)}$. For $e, e' \in \mathcal{E}$, let S(e, e') be a union of some $T \in \mathcal{T}$, $e, e' \in S(e, e')$, such that S(e, e') is convex and attains minimum area. If $e' \in T_n(e)$, since $S_n(e)$ is convex, we have $S(e, e') \subset S_n(e)$.

Lemma A.3. For
$$e, e' \in \mathcal{E}$$
, $e = (\xi, \xi + \mathbf{a})$, $e' = (\xi', \xi' + \mathbf{a}')$. If $e' \in T_n(e)$, then
$$D_{\mathbf{a}}u(\xi)D_{\mathbf{a}'}u(\xi') = \sum_{e_1 \in \mathcal{E} \cap S(e, e'), e_1 = (\eta, \eta + \mathbf{a}_1)} c(e_1)|D_{\mathbf{a}_1}u(\eta)|^2 + \sum_{2 \le r \le n, \eta \in S(e, e')} X(D^r u(\eta)).$$

where X is a sum of squares, and the coefficients of the sum is nonzero only when the support of higher order strain gradient $D^ru(\eta)$ is contained in S(e, e').

Proof. Notice that Lemma 6.2 gives special case for $e' \in T_1(e)$ and $e' \in T_2(e)$. The general situation can be proved by induction.

Now we have the following generalization of Proposition 7.1

Proposition A.4. Let $H_{\mathsf{F}}^{\mathrm{ac}}$ be of the general form (A.6), then

$$\langle H_{\mathsf{F}}^{\mathrm{ac}} u, u \rangle = \sum_{\rho \in \mathcal{R}} \sum_{\xi \in \Lambda} \tilde{c}_{\rho}(\xi) |D_{\rho} u(\xi)|^2 + \sum_{\xi \in \Lambda, 2 \le r \le R} \tilde{X}_{\xi}(D^r u(\xi)), \tag{A.7}$$

Furthermore, let H^a be the atomistic hessian, we obtain that

$$\langle H_{\mathsf{F}}^{\mathsf{a}} u, u \rangle = \sum_{\rho \in \mathcal{R}} \sum_{\xi \in \Lambda} c_{\rho} |D_{\rho} u(\xi)|^2 + \sum_{\xi \in \Lambda, 2 \le r \le R} X(D^r u(\xi)), \tag{A.8}$$

Let H^c be the Cauchy-Born hessian, we obtain that

$$\langle H_{\mathsf{F}}^{c} u, u \rangle = \sum_{\rho \in \mathcal{R}} \sum_{\xi \in \Lambda} c_{\rho} |D_{\rho} u(\xi)|^{2},$$
 (A.9)

Here we use consistent paths to compute all the hessians, namely, for each pair ρ, ς in (A.6), the shortest paths for different ξ are invariant with respect to translation. Furthermore, we have

$$\tilde{c}_{\rho}(\xi) = c_{\rho} \quad except \ if \ both \ \xi, \xi + \rho \in \Lambda^{i} + \mathcal{R},$$
(A.10)

$$\tilde{X}_{\xi} = 0 \quad for \ (\xi + \mathcal{R}) \cap (\Lambda^{a} \cup \Lambda^{i}) = \emptyset, \quad and$$
 (A.11)

$$\tilde{X}_{\xi} = X \quad for \ (\xi + \mathcal{R}) \cap (\Lambda^{i} \cup \mathcal{T}^{c}) = \emptyset.$$
 (A.12)

Proof. Applying Lemma A.2 to the hessian representation (A.6) we obtain (A.7). Other conclusions can be proved similarly as in Proposition 6.3, 6.4 and 7.1

A.6. Stability of inhomogeneous configurations. Throughout this paper we only considered the stability of the QNL method at homogeneous crystalline states. Here, we present a simple argument, that can be used to extend stability results to inhomogeneous states. We consider a point defect and show that, if the a/c interface is sufficiently far from the defect core, then stability of the defect in the atomistic model and stability of the a/c method in the reference state imply stability of the defect in the a/c model. The following is a 2D, scalar, flat interface variant of the 1D result [17, Theorem 7.8]. It is weaker in that it is not quantitative, but has the advantage that it is readily extended to a variety of situations, including 3D and vectorial problems.

We employ the notation and definitions of § 6. In addition, let $\delta^2 \mathcal{E}^{a}(y)$, $\delta^2 \mathcal{E}^{qnl}(y)$ denote, respectively, the hessians of the atomistic and QNL methods at a configuration $y: \Lambda \to \mathbb{R}$. That is, for $v \in \mathcal{W}_0$,

$$\langle \delta^2 \mathcal{E}^{\mathbf{a}}(y) v, v \rangle = \sum_{\xi \in \Lambda} \sum_{i,j=1}^6 V_{i,j}(Dy(\xi)) D_i v(\xi) D_j v(\xi), \quad \text{and}$$

$$\langle \delta^2 \mathcal{E}^{\mathbf{qnl}}(y) v, v \rangle = \sum_{\xi \in \Lambda^{\mathbf{a}} \cup \Lambda^{(0)}} \sum_{i,j=1}^6 \tilde{V}_{\xi,ij}(Dy(\xi)) D_i v(\xi) D_j v(\xi) + \sum_{T \in \mathcal{T}} w_T (\nabla v_T)^\top W''(\nabla y_T) \nabla v_T;$$

cf. (6.2) and (6.8).

We model a point defect by adding a perturbation $P(y) = P(\{y(\xi); |\xi| \leq R^{\text{def}}\})$, for some $R^{\text{def}} > 0$. We assume that P is twice Gateux differentiable. See [9, §2.3.2] for a justification that this model includes essentially all point defects.

Finally, we define the shifted deformation $y_N(\xi) := y(\xi + Na_2)$, which effectively moves the interface away from the defect. The shifted defect potential is defined by $P_N(y) := P(y_{-N})$, so that $P_N(y_N) = P(y)$.

Proposition A.5. Let $F \in \mathbb{R}^d$, $u : \Lambda \to \mathbb{R}$ such that $\nabla u \in L^2$. Assume that the configuration y := Fx + u is stable in the atomistic model: there exists $\gamma^{\text{def}} > 0$ such that

$$\langle [\delta^2 \mathcal{E}^{\mathbf{a}}(y) + \delta^2 P(y)] v, v \rangle \ge \gamma^{\text{def}} \|\nabla v\|_{L^2}^2 \qquad \forall v \in \mathscr{W}_0;$$
(A.13)

and that the QNL energy is stable "at infinity": $\gamma^{\rm qnl} := \gamma(\delta^2 \mathcal{E}^{\rm qnl}(\mathsf{F} x)) > 0$.

Finally, suppose that $V_{i,j}$ and $\tilde{V}_{i,j}$ are locally Liptschitz continuous at FR: there exist $L, \epsilon > 0$ such that

$$|\hat{V}_{i,j}(\mathsf{F}\mathcal{R} + \boldsymbol{g}) - \hat{V}_{i,j}(\mathsf{F}\mathcal{R})| \le L|\boldsymbol{g}| \quad \text{for } |\boldsymbol{g}| \le \epsilon, \quad \hat{V} \in \{V, \tilde{V}\}.$$
(A.14)

Then,

$$\lim_{N \to \infty} \inf_{\substack{v \in \mathcal{W}_0 \\ \|\nabla v\|_{L^2} = 1}} \left\langle \left[\delta^2 \mathcal{E}^{\text{qnl}}(y_N) + P_N(y_N) \right] v, v \right\rangle = \min\{\gamma^{\text{def}}, \gamma^{\text{qnl}}\}.$$
(A.15)

Proof. The proof employs a concentration compactness argument, and is similar to the proof of [9, Theorem 4.8].

Let $H_N := \delta^2 \mathcal{E}^{\text{qnl}}(y_N) + \delta^2 P_N(y_N)$ and $\gamma_N := \inf_{\|\nabla v\|_{L^2} = 1} \langle H_N v, v \rangle$. Let $v^{(N)} \in \mathcal{W}_0$ such that $\|\nabla v^{(N)}\|_{L^2} = 1$ and $\langle H_N v^{(N)}, v^{(N)} \rangle \leq \gamma_N + 1/N$.

1. Decomposition: We shift $v^{(N)}$ to recentre the defect. Since $\|\nabla v_{-N}^{(N)}\|_{L^2} = \|\nabla v^{(N)}\|_{L^2} = 1$, there exists $v: \Lambda \to \mathbb{R}, \nabla v \in L^2$ such that $\nabla v_{-N_j}^{(N_j)} \to \nabla v$, weakly in L^2 , for some subsequence $N_j \uparrow \infty$. For the sake of simplicity of notation we drop the subscript of N_j .

Lemma 4.9 in [9] asserts that we may decompose $v^{(N)} = w^{(N)} + z^{(N)}$ such that the following properties hold:

$$\nabla w_{-N}^{(N)} \to \nabla v$$
 strongly in L^2 and $\nabla z_{-N}^{(N)} \to 0$ weakly in L^2 ; (A.16)

$$Dw_{-N}^{(N)}(\xi) = \begin{cases} Dv_{-N}^{(N)}(\xi), & |\xi| \le R_N, \\ 0, & |\xi| \ge 2R_N, \end{cases}$$
(A.17)

where $R_N \uparrow \infty$, and the speed of convergence of $R_N \uparrow \infty$ may be chosen arbitrarily slowly. Note also that (A.16), (A.17) imply that $\nabla w^{(N)}$ and $\nabla z^{(N)}$ are bounded in L^2 .

Thus, we have

$$\gamma_N + 1/N \ge \langle H_N v^{(N)}, v^{(N)} \rangle = \langle H_N w^{(N)}, w^{(N)} \rangle + 2 \langle H_N w^{(N)}, z^{(N)} \rangle + \langle H_N z^{(N)}, z^{(N)} \rangle =: a_N + b_N + c_N.$$

2. Estimate of a_N : Choosing $R_N \ll N$, property (A.17) implies that

$$a_N = \langle H_N w^{(N)}, w^{(N)} \rangle = \langle [\delta^2 \mathcal{E}^{a}(y_N) + \delta^2 P_N(y_N)] w^{(N)}, w^{(N)} \rangle \geq \gamma^{\text{def}} \|\nabla w^{(N)}\|_{L^2}^2,$$

where we have also applied (A.13) in the last inequality.

3. Estimate of c_N : Using the fact that $Dz_{-N}^{(N)}(\xi) = 0$ for $|\xi| \leq R_N$, and the Lipschitz condition (A.14), a straightforward calculation yields

$$\begin{split} c_N &= \langle \delta^2 \mathcal{E}^{\text{qnl}}(\mathsf{F} x) z^{(N)}, z^{(N)} \rangle + \langle [\delta^2 \mathcal{E}^{\text{qnl}}(y_N) - \delta^2 \mathcal{E}^{\text{qnl}}(\mathsf{F} x)] z^{(N)}, z^{(N)} \rangle \\ &\geq \gamma^{\text{qnl}} \|\nabla z^{(N)}\|_{L^2}^2 - CL \|Dy - \mathsf{F} \mathcal{R}\|_{\ell^{\infty}(\Lambda \backslash B_{R_N})} \|Dz^{(N)}\|_{\ell^2}^2 \\ &\geq \gamma^{\text{qnl}} \|\nabla z^{(N)}\|_{L^2}^2 - s_N, \end{split}$$

where $s_N \to 0$ as $N \to \infty$ due to the fact that $Dy - F\mathcal{R} \in \ell^2(\Lambda)$.

4. Estimate of b_N : Recall that we chose $R_N \ll N$; hence, the support overlap of $Dw^{(N)}$ and $Dz^{(N)}$ is fully contained in the atomistic region. Since the coefficients $V_{ij}(Dy(\xi))$ are bounded, it follows that

$$b_N = \sum_{i,j=1}^{6} \sum_{\xi \in \Lambda} V_{i,j}(Dy_{-N}(\xi)) D_i w_{-N}^{(N)}(\xi) D_j z_{-N}^{(N)}(\xi) \to 0 \quad \text{as } N \to \infty,$$

due to the strong convergence of $D_i w_{-N}^{(N)}$ and hence of $V_{i,j}(Dy) D_i w_{-N}^{(N)}$ in ℓ^2 and the weak convergence of $z_{-N}^{(N)}$ to zero.

5. Conclusion of proof: Combining steps 1–4 we obtain that

$$\liminf_{N \to \infty} \gamma_N \ge \min(\gamma^{\text{def}}, \gamma^{\text{qnl}}) \liminf_{N \to \infty} \left(\|\nabla w^{(N)}\|_{L^2}^2 + \|\nabla z^{(N)}\|_{L^2}^2 \right).$$

Arguing as in step 4, we obtain $\int \nabla w^{(N)} \nabla z^{(N)} dx \to 0$ as $N \to \infty$, from which we conclude that

$$\lim_{N \to \infty} \inf \gamma_{N} \ge \min(\gamma^{\text{def}}, \gamma^{\text{qnl}}) \lim_{N \to \infty} \inf \left(\|\nabla w^{(N)}\|_{L^{2}}^{2} + 2 \int \nabla w^{(N)} \nabla z^{(N)} \, \mathrm{d}x + \|\nabla z^{(N)}\|_{L^{2}}^{2} \right) \\
= \min(\gamma^{\text{def}}, \gamma^{\text{qnl}}) \lim_{N \to \infty} \inf \|\nabla w^{(N)} + \nabla z^{(N)}\|_{L^{2}}^{2} \\
= \min(\gamma^{\text{def}}, \gamma^{\text{qnl}}).$$

References

- [1] X. Blanc, C. Le Bris, and P.-L. Lions. From molecular models to continuum mechanics. *Arch. Ration. Mech. Anal.*, 164(4):341–381, 2002.
- [2] M. Dobson. There is no pointwise consistent quasicontinuum energy. ArXiv e-prints, 1109.1897, 2011.
- [3] M. Dobson and M. Luskin. An analysis of the effect of ghost force oscillation on quasicontinuum error. M2AN Math. Model. Numer. Anal., 43(3):591-604, 2009.
- [4] M. Dobson and M. Luskin. An optimal order error analysis of the one-dimensional quasicontinuum approximation. SIAM Journal on Numerical Analysis, 47(4):2455–2475, 2009.
- [5] M. Dobson, M. Luskin, and C. Ortner. Accuracy of quasicontinuum approximations near instabilities. J. Mech. Phys. Solids, 58(10):1741–1757, 2010.
- [6] M. Dobson, M. Luskin, and C. Ortner. Sharp stability estimates for the force-based quasicontinuum approximation of homogeneous tensile deformation. *Multiscale Model. Simul.*, 8(3):782–802, 2010.
- [7] W. E, J. Lu, and J. Z. Yang. Uniform accuracy of the quasicontinuum method. Phys. Rev. B, 74(21):214115, 2006.
- [8] W. E and P. Ming. Cauchy-Born rule and the stability of crystalline solids: static problems. *Arch. Ration. Mech. Anal.*, 183(2):241–297, 2007.
- [9] V. Ehrlacher, C. Ortner, and A. V. Shapeev. Analysis of boundary conditions for crystal defect atomistic simulations. ArXiv e-prints, 1306.5334, 2013.
- [10] H. Fischmeister, H. Exner, M.-H. Poech, S. Kohlhoff, P. Gumbsch, S. Schmauder, L. S. Sigi, and R. Spiegler. Modelling fracture processes in metals and composite materials. Z. Metallkde, 80:839–846, 1989.
- [11] T. Hudson and C. Ortner. On the stability of Bravais lattices and their Cauchy–Born approximations. *ESAIM:M2AN*, 46:81–110, 2012.

- [12] X. Li, M. Luskin, and C. Ortner. Positive-definiteness of the blended force-based quasicontinuum method. Multiscale Model. Simul., 10, 2012.
- [13] X. Li, M. Luskin, C. Ortner, and A. V. Shapeev. Theory-based benchmarking of the blended force-based quasicontinuum method. *ArXiv eprints*, 1304.1368, 2013.
- [14] X. H. Li and M. Luskin. Analysis of the quasi-nonlocal quasicontinuum approximation of the embedded atom model. *International Journal for Multiscale Computational Engineering*, 10(1):33–49, 2012.
- [15] X. H. Li and M. Luskin. A generalized quasi-nonlocal atomistic-to-continuum coupling method with finite range interaction. IMA Journal of Numerical Analysis, 32:373–393, 2012.
- [16] J. Lu and P. Ming. Stability of a force-based hybrid method in three dimensions with sharp interface. arxiv:1212.3643.
- [17] M. Luskin and C. Ortner. Atomstic-to-continuum coupling. Acta Numerica, 22:397 508, 2013.
- [18] M. Mullins and M. Dokainish. Simulation of the $(0\,0\,1)$ plane crack in α -iron employing a new boundary scheme. *Phil. Map. A*, 46:771–787, 1982.
- [19] M. Ortiz, R. Phillips, and E. B. Tadmor. Quasicontinuum analysis of defects in solids. *Philosophical Magazine A*, 73(6):1529–1563, 1996.
- [20] C Ortner. A priori and a posteriori analysis of the quasinonlocal quasicontinuum method in 1D. Math. Comp., 80(275):1265–1285, 2011.
- [21] C. Ortner. The role of the patch test in 2D atomistic-to-continuum coupling methods. ESAIM Math. Model. Numer. Anal., 46, 2012.
- [22] C. Ortner and A. V. Shapeev. Analysis of an energy-based atomistic/continuum approximation of a vacancy in the 2D triangular lattice. *Math. Comp.*, 82:2191–2236, 2013.
- [23] C. Ortner and F. Theil. Justification of the cauchy–born approximation of elastodynamics. Arch. Ration. Mech. Anal., 207, 2013.
- [24] C. Ortner and L. Zhang. Construction and sharp consistency estimates for atomistic/continuum coupling methods with general interfaces: a 2D model problem. SIAM J. Numer. Anal., 50, 2012.
- [25] A. V. Shapeev. Consistent energy-based atomistic/continuum coupling for two-body potentials in one and two dimensions. *Multiscale Model. Simul.*, 9(3):905–932, 2011.
- [26] V. B. Shenoy, R. Miller, E. B. Tadmor, D. Rodney, R. Phillips, and M. Ortiz. An adaptive finite element approach to atomic-scale mechanics—the quasicontinuum method. J. Mech. Phys. Solids, 47(3):611–642, 1999.
- [27] T. Shimokawa, J. J. Mortensen, J. Schiotz, and K. W. Jacobsen. Matching conditions in the quasicontinuum method: Removal of the error introduced at the interface between the coarse-grained and fully atomistic region. *Phys. Rev.* B, 69(21):214104, 2004.
- [28] D. Wallace. Thermodynamics of Crystals. Dover Publications, New York, 1998.
 - C. Ortner, Mathematics Institute, Zeeman Building, University of Warwick, Coventry CV4 7AL, UK $E\text{-}mail\ address$: christoph.ortner@warwick.ac.uk
- A. V. Shapeev, School of Mathematics, University of Minnesota, 206 Church St SE, Minneapolis, MN 55455. USA

E-mail address: ashapeev@math.umn.edu

L. Zhang, Department of Mathematics, Institute of Natural Sciences, and Ministry of Education Key Laboratory of Scientific and Engineering Computing (MOE-LSC), Shanghai Jiao Tong University, 800 Dongchuan Road, Shanghai 200240, China

E-mail address: lzhang2012@sjtu.edu.cn