On the Detection of Passive Eavesdroppers in the MIMO Wiretap Channel

Amitav Mukherjee, Member, IEEE, and A. Lee Swindlehurst, Fellow, IEEE

Abstract—The classic MIMO wiretap channel comprises a passive eavesdropper that attempts to intercept communications between an authorized transmitter-receiver pair, each node being equipped with multiple antennas. In a dynamic network, it is imperative that the presence of an eavesdropper be determined before the transmitter can deploy robust secrecyencoding schemes as a countermeasure. This is a difficult task in general, since by definition the eavesdropper is passive and never transmits. In this work we adopt a method that allows the legitimate nodes to detect the passive eavesdropper from the local oscillator power that is inadvertently leaked from its RF front end. We examine the performance of non-coherent energy detection and optimal coherent detection, followed by composite GLRT detection methods that account for unknown parameters. Numerical experiments demonstrate that the proposed detectors allow the legitimate nodes to increase the secrecy rate of the MIMO wiretap channel.

Index Terms—MIMO wiretap channel, passive eavesdropper, energy detection, GLRT.

I. INTRODUCTION

The broadcast characteristic of the wireless propagation medium makes it difficult to shield transmitted signals from unintended recipients. This is especially true in multiple-input multiple-output (MIMO) systems with multi-antenna nodes, where the increase in communication rate to the legitimate receiver is offset by the enhanced interception capability of eavesdroppers. A three-terminal network consisting of a legitimate transmitter-receiver pair and a passive eavesdropper where each node is equipped with multiple antennas is commonly referred to as the MIMO wiretap or MIMOME channel. The extent of information leakage in such systems is captured by the notion of secrecy capacity at the physical layer, which quantifies the maximal rate at which a transmitter can reliably send a secret message to the receiver, with the eavesdropper being completely unable to decode it. Maximizing the achievable secrecy rate at the physical layer can therefore complement encryption performed at higher layers [1]. The secrecy capacity of the MIMO wiretap channel has been studied in [2]-[4], for example.

In the burgeoning literature on the MIMO wiretap channel, a number of transmit precoding techniques have been proposed to improve the channel secrecy rate by exploiting knowledge of either the instantaneous realizations or statistics of the channel to the eavesdropper [2]-[3]. However, the question of how the legitimate transmitter acquires a passive eavesdropper's CSI has yet to be answered satisfactorily. The authors have previously proposed precoding schemes for the MIMO wiretap channel when the eavesdropper's CSI is completely unknown in [5], [6]. More importantly, it is imperative that the presence of a passive eavesdropper be determined *before* the transmitter can deploy robust secrecy-encoding schemes as a countermeasure. This is a difficult task in a dynamic wireless network, since by definition the eavesdropper is passive and never transmits. To our best knowledge, the problem of determining the potential presence of passive eavesdroppers in the wiretap channel has not been addressed previously.

In this work we propose a scheme that allows the legitimate nodes to detect the passive eavesdropper from the local oscillator power that is inadvertently leaked from its RF front-end even when in reception mode. This technique was recently proposed in [7]-[9] for spectrum sensing in single-antenna cognitive radios (CR) to avoid interfering with primary receivers under AWGN channels. We generalize this technique to MIMO channels in a wiretap scenario for a variety of detectors based on energy detection, matched filtering, and composite tests. We then investigate how the proposed detection algorithms allow the legitimate nodes to increase the MIMO secrecy rate of the channel. The eavesdropper detection problem is essentially analogous to very low-SNR multiantenna spectrum sensing in cognitive radio networks. While the majority of prior work on multi-antenna CR spectrum sensing aim to detect a single-antenna primary transmitter in zero-mean white Gaussian noise, in this work we explicitly consider the detection of a full-rank signal of interest in nonzero-mean Gaussian noise.

The remainder of this work is organized as follows. The MIMO wiretap channel with a passive eavesdropper is introduced in Sec. II. Coherent and noncoherent methods of detecting Eve's presence are characterized in Sec. II-C. Composite tests accounting for unknown noise and leakage parameters are examined in Sec. IV. The optimization of Eve's parameters given knowledge of the tests to detect her presence are briefly discussed in Sec. V, followed by numerical results and conclusions in Sec. VI and Sec. VII, respectively.

Notation: We will use $\mathcal{CN}(\mathbf{c}, \mathbf{Z})$ to denote a circularly symmetric complex Gaussian distribution with mean \mathbf{c} and covariance matrix \mathbf{Z} , and $\mathcal{N}(\mathbf{c}, \mathbf{Z})$ for the real-valued counterpart. Furthermore, we let $\mathbb{E}\{\cdot\}$ denote expectation, $(\cdot)^T$ is the transpose, $(\cdot)^H$ is the Hermitian transpose, \Re represents the real part, $\operatorname{Tr}\{\cdot\}$ is the trace operator, $\operatorname{rank}(\cdot)$ is the matrix rank,

A. Mukherjee is with the Wireless Systems Research Lab of Hitachi America, Ltd., Santa Clara, CA 95050-2639, USA (e-mail: amitav.mukherjee@hal.hitachi.com).

A. L. Swindlehurst is with the Center for Pervasive Communications and Computing, University of California, Irvine, CA 92697-2625, USA (e-mail: swindle@uci.edu).

This work was presented in part at IEEE ICASSP 2012, and was supported by the National Science Foundation under grant CCF-0916073.

diag{a} is a diagonal matrix with a on the main diagonal, $\lambda_i(\mathbf{A})$ is the i^{th} ordered eigenvalue of \mathbf{A} in descending order, $_2F_1(\cdot, \cdot; \cdot; \cdot)$ is the hypergeometric function, and \mathbf{I} is an identity matrix of appropriate dimension.

II. SYSTEM MODEL

A. Network Model

We consider a multi-user network with an N_a -antenna transmitter (Alice), an N_b -antenna receiver (Bob), and an unauthorized eavesdropper (Eve) with N_e antennas. When Alice is transmitting to Bob and Eve is listening in the vicinity, the received signals at Bob and Eve at time instant t are given by

$$\mathbf{y}_{b}(t) = \sqrt{d_{ab}^{-\alpha}} \mathbf{H}_{ba} \mathbf{x}(t) + \mathbf{n}_{b}(t)$$
(1)

$$\mathbf{y}_{e}(t) = \sqrt{d_{ae}^{-\alpha}} \mathbf{H}_{ea} \mathbf{x}(t) + \mathbf{n}_{e}(t), \qquad (2)$$

where $\mathbf{x}(t) \in \mathbb{C}^{N_a \times 1}$ is the confidential information signal, $\mathbf{H}_{ba} \in \mathbb{C}^{N_b \times N_a}, \mathbf{H}_{ea} \in \mathbb{C}^{N_e \times N_a}$ are the deterministic and invariant complex MIMO channels from Alice, the distances from Alice to Bob and Eve are $d_{ab} > 0$ and $d_{ae} > 0$, respectively, and α is the path-loss exponent. The additive complex Gaussian noise vectors are assumed to be independent, spatially uncorrelated, and distributed as $\mathbf{n}_b(t) \sim \mathcal{CN}(\mathbf{0}, \sigma_b^2 \mathbf{I}), \mathbf{n}_e(t) \sim \mathcal{CN}(\mathbf{0}, \sigma_e^2 \mathbf{I})$. An average power constraint is imposed on Alice's transmit covariance matrix $\mathbf{Q} = \mathbb{E}\left\{\mathbf{x}(t)\mathbf{x}(t)^H\right\}$ in the form of $\operatorname{Tr}(\mathbf{Q}) \leq P_a$. Irrespective of the potential presence of Eve, both Alice and Bob are assumed to have perfect knowledge of the main channel \mathbf{H}_{ba} , which can be attained by the use of conventional training methods. If the input signal \mathbf{x} is drawn from a Gaussian distribution, the instantaneous MIMO secrecy rate [3] for fixed channels when Eve is present is given by

$$R_{s,i} = \log_2 \left| \mathbf{I} + d_{ab}^{-\alpha} \sigma_b^{-2} \mathbf{H}_{ba} \mathbf{Q} \mathbf{H}_{ba}^H \right| - \log_2 \left| \mathbf{I} + d_{ae}^{-\alpha} \sigma_e^{-2} \mathbf{H}_{ea} \mathbf{Q} \mathbf{H}_{ea}^H \right|.$$
(3)

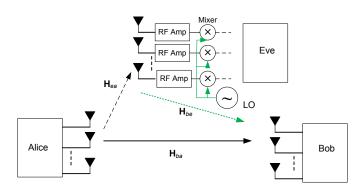


Fig. 1. MIMO wiretap channel with RF front end of Eve highlighted.

The wiretap channel is depicted in Fig. 1. The fundamental procedure of detecting the passive node Eve is as follows. We assume all three nodes possess either heterodyne or direct-conversion transceivers. A general impairment in such receivers is that a small portion of the local oscillator (LO) signal back-propagates to the antenna ports and leaks out, even

when in passive reception mode [10]. While the LO leakage signal power is on the order of -50 to -90 dBm from a single antenna port, the LO leakage signal is boosted when multiple RF chains are present as in the MIMO wiretap setting, and is consequently easier to detect.

Therefore, we assume that Alice periodically ceases data transmission in order to allow *both* herself and Bob to independently sense the radio environment, followed by a joint fusion of their individual decisions. Since the sensing algorithm and process is assumed to be identical at both Alice and Bob, to avoid repetition we focus on the local detection process at Bob in the sequel. The binary hypothesis test at Bob during these 'silent' periods is

$$H_{0}:\mathbf{y}_{b}(t) = \sqrt{d_{ab}^{-\alpha}} \mathbf{H}_{ba} \mathbf{w}_{l}(t) + \mathbf{n}_{b}(t)$$
(4)
$$H_{1}:\mathbf{y}_{b}(t) = \sqrt{d_{be}^{-\alpha}} \mathbf{H}_{be} \mathbf{s}_{l}(t) + \sqrt{d_{ab}^{-\alpha}} \mathbf{H}_{ba} \mathbf{w}_{l}(t) + \mathbf{n}_{b}(t)$$

where $\mathbf{H}_{be} \in \mathbb{C}^{N_b \times N_a}$ is the complex MIMO leakage channel from Eve to Bob who are separated by distance d_{be} . The LO leakage signals from Alice and Eve are represented by $\mathbf{w}_l(t)$ and $\mathbf{s}_l(t)$, respectively. Eq. (4) can also be used to model a distributed network of single-antenna sensors that report their observations over orthogonal channels to a fusion center in order to detect the presence of Eve.

The aggregate LO leakage signal from Eve is

$$\mathbf{s}_{l}(t) = \begin{bmatrix} s_{1}(t) & \dots & s_{N_{e}}(t) \end{bmatrix}^{T}.$$
 (5)

We model the LO leakage signal from Eve's i^{th} antenna port as an unmodulated frequency tone [9]:

$$s_i(t) = A_i \cos\left(\omega t + \theta_i(t)\right),\tag{6}$$

where A_i is the amplitude, ω is the LO frequency, and θ_i is an arbitrary time-varying phase. Similarly, the LO leakage signal from Alice is $\mathbf{w}_l(t) = \begin{bmatrix} w_1(t) & \dots & w_{N_a}(t) \end{bmatrix}^T$, where

$$w_i(t) = B_i \cos\left(\tilde{\omega}t + \xi_i(t)\right),\tag{7}$$

where B_i is the amplitude, $\tilde{\omega}$ is Alice's LO frequency, and ξ_i is an arbitrary phase coefficient.

B. Secrecy Rate Performance

We consider the following signal transmission model. The overall data transmission period is split into blocks of T channel uses. At the beginning of each block, Alice and Bob independently sense the radio environment for the presence of Eve. If the consensus is that Eve is absent, then for the remaining T - 1 channel uses in that block Alice designs her input covariance \mathbf{Q} to maximize the conventional MIMO rate to Bob via waterfilling [11]. If Eve is determined to be present, Alice acquires the statistics of her channel \mathbf{H}_{ea} and optimizes \mathbf{Q} by splitting her transmit resources between data and an artificial jamming signal such that the expected value of the MIMO secrecy rate for that block is maximized [2]. The block duration T is assumed to be long enough in order to invoke information-theoretic random coding arguments.

Define P_{dc} and P_{fc} as the overall consensus detection and false alarm probabilities derived via an arbitrary fusion rule

from the local decisions at Alice and Bob. For the commonly used AND and OR decision fusion rules, P_{dc} can be defined as

$$P_{dc} = \begin{cases} P_D^1 P_D^2 & \text{AND rule} \\ 1 - \prod_{i=1}^2 \left(1 - P_D^i\right) & \text{OR rule} \end{cases}$$
(8)

where P_D^i , i = 1, 2, are the local detection probabilities at Alice and Bob that are derived in subsequent sections. If Eve is modeled as being present in a particular transmission block with a prior probability β that is unknown to Alice/Bob, the expected value of the MIMO secrecy rate for an arbitrary block is written as

$$\bar{R}_{s} = R_{b}P_{dc}(1-\beta) + R_{s}P_{dc}\beta + (R_{b}-R_{e})(1-P_{dc})\beta + \tilde{R}_{b}P_{fc}(1-\beta), \qquad (9)$$

where R_s is the ergodic MIMO secrecy rate, R_e is the information rate leaked to Eve upon missed detection, and \tilde{R}_b is the sub-optimal rate to Bob when some resources are mistakenly allocated for secrecy encoding by Alice.

C. Eavesdropper Detection

The authors in [7] mainly focus on the use of a coherent matched filter detector [12] for determining the presence of the primary receiver at a single-antenna cognitive radio. However, the matched filter approach requires phase synchronization at Bob as well as estimation of \mathbf{H}_{be} , which is exceedingly difficult given the very low LO leakage power. Park et al. propose noncoherent envelope detection in the *frequency* domain by applying a discrete Fourier transform (DFT) to the down-converted and sampled received signal [8], [9], also in a single-antenna setting. In this work we focus on multiantenna detection in the time domain, and assume that Eve's LO frequency $\tilde{\omega}$ (or a good estimate of it) is known *a priori* to both legitimate terminals during downconversion to baseband. If Eve employs a direct-conversion receiver, then as a worstcase scenario her LO frequency can be assumed to be known exactly since it is optimal for her to set $\tilde{\omega} = \omega$. The same is true if all terminals have an identical heterodyne architecture.

After downconverting and sampling, the hypothesis test at Bob based on M discrete-time vector observations is

$$H_{0}: \mathbf{y}_{b}[n] = \mathbf{m}_{A}[n] + \mathbf{n}_{b}[n],$$

$$H_{1}: \mathbf{y}_{b}[n] = \mathbf{m}_{E}[n] + \mathbf{m}_{A}[n] + \mathbf{n}_{b}[n],$$
(10)

for n = 0, ..., M - 1, where

$$\mathbf{m}_{A}[n] = \sqrt{d_{ab}^{-\alpha}} \mathbf{H}_{ba} \mathbf{w}_{d}[n]$$

$$\mathbf{m}_{E}[n] = \sqrt{d_{be}^{-\alpha}} \mathbf{H}_{be} \mathbf{s}_{d}[n]$$

$$\mathbf{w}_{d}[n] = \begin{bmatrix} B_{1}e^{(j\tilde{\omega}n+\xi_{1}[n])} & \dots & B_{N_{a}}e^{(j\tilde{\omega}n+\xi_{N_{a}}[n])} \end{bmatrix}^{T}$$

$$\mathbf{s}_{d}[n] = \begin{bmatrix} A_{1}e^{(j\omega n+\theta_{1}[n])} & \dots & A_{N_{e}}e^{(j\omega n+\theta_{N_{a}}[n])} \end{bmatrix}^{T}$$

The deterministic MIMO channels \mathbf{H}_{ba} and \mathbf{H}_{be} are assumed to be constant during the detection process. It is assumed that Bob's own leakage signal is removed and does not contaminate the detection process [9]. The received signal has the following multivariate normal distributions:

$$\mathbf{y}_{b}[n] \sim \mathcal{CN} \left(\mathbf{m}_{A}[n], \sigma_{b}^{2} \mathbf{I} \right) \qquad \text{under } H_{0} \\ \mathbf{y}_{b}[n] \sim \mathcal{CN} \left(\mathbf{m}_{E}[n] + \mathbf{m}_{A}[n], \sigma_{b}^{2} \mathbf{I} \right) \quad \text{under } H_{1}$$
(11)

For convenience we aggregate the samples into a $(N_b \times M)$ observation matrix

$$\mathbf{Y}_{b} = \begin{bmatrix} \mathbf{y}_{b} \begin{bmatrix} 0 \end{bmatrix} & \dots & \mathbf{y}_{b} \begin{bmatrix} M-1 \end{bmatrix} \end{bmatrix}$$
(12)

which follows a matrix-variate normal distribution [14] under both hypotheses:

$$\mathbf{Y}_{b} \sim \mathcal{CN} \left(\mathbf{M}_{A}, \sigma_{b}^{2} \mathbf{I} \right) \quad \text{under } H_{0} \\ \mathbf{Y}_{b} \sim \mathcal{CN} \left(\mathbf{M}_{E} + \mathbf{M}_{A}, \sigma_{b}^{2} \mathbf{I} \right) \quad \text{under } H_{1}$$
 (13)

where we define

$$\mathbf{M}_{A} = [\mathbf{m}_{A} [0], \dots, \mathbf{m}_{A} [M-1]]$$
(14)

$$\mathbf{M}_{E} = \left[\mathbf{m}_{E}\left[0\right], \dots, \mathbf{m}_{E}\left[M-1\right]\right].$$
(15)

III. NONCOHERENT AND COHERENT DETECTION

A. Energy Detection

Energy detection (ED) is a low-complexity noncoherent technique that obviates the need to estimate the leakage signal parameters and channels, and only requires an accurate estimate of the background noise variance σ_b^2 [12]. The ED test statistic is given by

$$T_{ED}\left(\mathbf{Y}_{b}\right) = \operatorname{Tr}\left(\mathbf{Y}_{b}^{H}\mathbf{Y}_{b}\right) = \sum_{n=0}^{M-1} \|\mathbf{y}_{b}[n]\|^{2}.$$
 (16)

The ED hypothesis test compares the test statistic to a threshold η to determine the presence of Eve:

$$T_{ED}\left(\mathbf{Y}_{b}\right) \underset{H_{0}}{\overset{H_{1}}{\gtrless}} \eta , \qquad (17)$$

where η is determined by a pre-specified probability of false alarm constraint P_{FA} .

From (11), under both hypotheses T_{ED} (\mathbf{Y}_b) has a noncentral chi-square distribution, since it is the sum of the squares of $2MN_b$ real and independent nonzero-mean Gaussian random variables:

$$H_{0}: \quad T_{ED}(\mathbf{Y}_{b}) \sim \frac{\sigma_{b}^{2}}{2} \chi_{2MN_{b}}^{'2}(\lambda_{0}) \\ H_{1}: \quad T_{ED}(\mathbf{Y}_{b}) \sim \frac{\sigma_{b}^{2}}{2} \chi_{2MN_{b}}^{'2}(\lambda_{1})$$
(18)

with associated noncentrality parameters

$$\begin{aligned} \lambda_0 &= \left(2/\sigma_b^2\right) \operatorname{Tr} \left(\Re \left\{ \mathbf{M}_A^T \mathbf{M}_A \right\} \right) \\ \lambda_1 &= \left(2/\sigma_b^2\right) \operatorname{Tr} \left(\Re \left\{ \left(\mathbf{M}_E + \mathbf{M}_A \right)^T \left(\mathbf{M}_E + \mathbf{M}_A \right) \right\} \right), \end{aligned}$$

respectively. Under the null hypothesis, $T_{ED}\left(\mathbf{Y}_{b}\right)$ has the density function

$$f_T(t; H_0) = \frac{e^{-\left(\frac{\lambda_0 + 2t/\sigma_b^2}{2}\right)}}{\sigma_b^2} \left(\frac{2t}{\sigma_b^2 \lambda_0}\right)^{\frac{MN_b - 1}{2}} I_{MN_b - 1}\left(\sqrt{\frac{2t\lambda_0}{\sigma_b^2}}\right)^{\frac{MN_b - 1}{2}}$$

and the probability of false alarm is calculated as

$$P_{FA} = Q_{MN_b} \left(\sqrt{\lambda_0}, \sqrt{\frac{2\eta}{\sigma_b^2}} \right), \tag{19}$$

where $Q_k(a,b) = a^{1-k} \int_b^\infty t^k e^{-\frac{t^2+a^2}{2}} I_{k-1}(at) dt$ is the generalized Marcum Q-function, and I_k is the modified Bessel

function of the first kind of order k [12], [15]. Similarly, the probability of detection is

$$P_D = Q_{MN_b} \left(\sqrt{\lambda_1}, \sqrt{\frac{2\eta}{\sigma_b^2}} \right).$$
 (20)

The value of the threshold η that corresponds to a particular P_{FA} can be computed by empirically evaluating the Marcum Q-function, or from the approximate inversion of the Marcum Q-function [15].

B. Optimal Detector

As an alternative to energy detection, we now consider the optimal Neyman-Pearson detector when all parameters of the leakage signals are assumed to be known to Bob. While unrealizable in practice, the optimal coherent detector provides an upper bound on the detection performance of any possible test. From (11)-(13), the likelihood function under the null hypothesis is

$$f(\mathbf{Y}_{b}; H_{0}) = \prod_{n=0}^{M-1} f(\mathbf{y}_{b}[n]; H_{0})$$

$$= \prod_{n=0}^{M-1} \frac{1}{(\pi \sigma_{b}^{2})^{N_{b}}} \exp\left[-\frac{(\mathbf{y}_{b}[n] - \mathbf{m}_{A}[n])^{H}(\mathbf{y}_{b}[n] - \mathbf{m}_{A}[n])}{\sigma_{b}^{2}}\right]$$

$$= \frac{1}{(\pi \sigma_{b}^{2})^{MN_{b}}} \exp\left[-\frac{\operatorname{Tr}\left\{(\mathbf{Y}_{b} - \mathbf{M}_{A})^{H}(\mathbf{Y}_{b} - \mathbf{M}_{A})\right\}}{\sigma_{b}^{2}}\right]$$

with the corresponding log-likelihood function

$$\mathcal{L}_{0}\left(\mathbf{Y}_{b}\right) = -MN_{b}\ln\left(\pi\sigma_{b}^{2}\right) \\ -\frac{1}{\sigma_{b}^{2}}\operatorname{Tr}\left\{\left(\mathbf{Y}_{b}-\mathbf{M}_{A}\right)^{H}\left(\mathbf{Y}_{b}-\mathbf{M}_{A}\right)\right\}.$$
(21)

Define $\mathbf{M}_1 \triangleq \mathbf{M}_E + \mathbf{M}_A$. Under the alternative hypothesis H_1 , a similar analysis yields

$$f(\mathbf{Y}_{b}; H_{1}) = \frac{1}{\left(\pi \sigma_{b}^{2}\right)^{MN_{b}}} \times \exp\left[-\frac{\operatorname{Tr}\left\{\left(\mathbf{Y}_{b} - \mathbf{M}_{1}\right)^{H}\left(\mathbf{Y}_{b} - \mathbf{M}_{1}\right)\right\}}{\sigma_{b}^{2}}\right]$$

$$\mathcal{L}_{1}(\mathbf{Y}_{b}) = -MN_{b}\ln\left(\pi\sigma_{b}^{2}\right) \\ -\frac{1}{\sigma_{b}^{2}}\operatorname{Tr}\left\{\left(\mathbf{Y}_{b}-\mathbf{M}_{1}\right)^{H}\left(\mathbf{Y}_{b}-\mathbf{M}_{1}\right)\right\}.(22)$$

The optimal Neyman-Pearson test compares the loglikelihood ratio to a threshold that corresponds to a particular P_{FA} :

$$\mathcal{L}_{1}(\mathbf{Y}_{b}) - \mathcal{L}_{0}(\mathbf{Y}_{b}) \underset{H_{0}}{\overset{H_{1}}{\gtrless}} \varepsilon'.$$
(23)

Simple manipulations lead to the following test statistic:

$$T_{op}\left(\mathbf{Y}_{b}\right) = \operatorname{Tr}\left\{\Re\left(\mathbf{M}_{E}^{H}\mathbf{Y}_{b}\right)\right\} \underset{H_{0}}{\overset{H_{1}}{\gtrless}} \varepsilon,$$
(24)

where $\varepsilon = \frac{1}{2}\sigma_b^2 \varepsilon' + 0.5 \operatorname{Tr} \{ \mathbf{M}_E^H (\mathbf{M}_E + \mathbf{M}_A) + \mathbf{M}_A^H \mathbf{M}_E \}.$ Therefore, the optimal detection rule is observed to be a replica-correlator or equivalently a matched filter, which is the expected outcome for detecting a known complex deterministic signal in Gaussian noise [12].

Next, we note that the test statistic is distributed as

$$H_{0}: T_{op}\left(\mathbf{Y}_{b}\right) \sim \mathcal{N}\left(\Re\left(\operatorname{Tr}\left\{\mathbf{M}_{E}^{H}\mathbf{M}_{A}\right\}\right), \frac{\sigma_{b}^{2}}{2}\operatorname{Tr}\left\{\mathbf{M}_{E}^{H}\mathbf{M}_{E}\right\}\right)$$
$$H_{1}: T_{op}\left(\mathbf{Y}_{b}\right) \sim \mathcal{N}\left(\Re\left(\operatorname{Tr}\left\{\mathbf{M}_{E}^{H}\mathbf{M}_{1}\right\}\right), \frac{\sigma_{b}^{2}}{2}\operatorname{Tr}\left\{\mathbf{M}_{E}^{H}\mathbf{M}_{E}\right\}\right)$$

from which we can derive the probabilities of detection and false alarm as

$$P_{FA} = Q\left(\frac{\varepsilon - \Re\left(\operatorname{Tr}\left\{\mathbf{M}_{E}^{H}\mathbf{M}_{A}\right\}\right)}{\sqrt{\frac{\sigma_{b}^{2}}{2}}\operatorname{Tr}\left\{\mathbf{M}_{E}^{H}\mathbf{M}_{E}\right\}}\right)$$
(25)

$$P_D = Q\left(\frac{\varepsilon - \Re\left(\operatorname{Tr}\left\{\mathbf{M}_E^H\mathbf{M}_1\right\}\right)}{\sqrt{\frac{\sigma_E^2}{2}}\operatorname{Tr}\left\{\mathbf{M}_E^H\mathbf{M}_E\right\}}\right).$$
 (26)

It is evident that the threshold value ε that corresponds to a target false-alarm probability can be computed from (25) as $\varepsilon = \sqrt{\frac{\sigma_b^2}{2}} \operatorname{Tr} \left\{ \mathbf{M}_E^H \mathbf{M}_E \right\} Q^{-1}(P_{FA}) + \Re \left(\operatorname{Tr} \left\{ \mathbf{M}_E^H \mathbf{M}_A \right\} \right).$

IV. DETECTION UNDER UNKNOWN PARAMETERS

Thus far we have studied the energy detector, which does not require any information of the leakage parameters, and the optimal replica-correlator which assumes all parameters are known. To do better than ED, we can treat the leakage signal and channel parameters of Eve as unknown deterministic parameters to be estimated at Bob, and pose generalized likelihood ratio tests (GLRT) for these cases. The GLRT is a constant false-alarm rate detector which has featured prominently in the spectrum sensing literature [16]-[23], with various assumptions about the signal model. [16]-[19] consider the detection of rank-1 signals, [21] considers a test statistic based on the DFT of the received signal, and no performance analysis of the GLRT is given in [20], [22]. Alternatives to GLRTs with unknown parameters are the blind test in [24] based on non-parametric empirical characteristic functions, and a heuristic test statistic based on the cross-correlation among signals at all antenna pairs [25]. However, the test in [24] cannot be characterized analytically, and [25] assumes a particular channel autocorrelation model such as Clarke's or Jake's, which is not applicable when the signal of interest is a very low power sinewave as in our case. In the sequel, we continue to assume that the leakage channel H_{ba} and related signal parameters from Alice are completely known at Bob [11], and possibly to Eve as well.

A. Unknown noise variance

We begin with the case where both the effective leakage channels are changing slowly enough to have been determined in previous epochs, but the background noise variance in the current test epoch σ_b^2 is unknown, possibly due to time-varying interference. Following the standard derivation of the GLRT [12], we first compute the maximum likelihood estimates

(MLEs) of σ_b^2 under the two competing hypotheses from the have derivatives of (21)-(22):

$$\hat{\sigma}_{b|H_0}^2 = \frac{\operatorname{Tr}\left\{ \left(\mathbf{Y}_b - \mathbf{M}_A\right)^H \left(\mathbf{Y}_b - \mathbf{M}_A\right) \right\}}{MN_b}$$
(27)

$$\hat{\sigma}_{b|H_1}^2 = \frac{\operatorname{Tr}\left\{ \left(\mathbf{Y}_b - \mathbf{M}_1\right)^H \left(\mathbf{Y}_b - \mathbf{M}_1\right) \right\}}{MN_b}.$$
 (28)

These MLEs are also applicable to the energy detector in III-A for the case where the noise power is unknown *a priori*, since the ED test threshold is a function of σ_b^2 .

The log-GLRT is then obtained by substituting (27)–(28) into (21)–(22):

$$T_{G_1}\left(\mathbf{Y}_b\right) = \mathcal{L}_1\left(\mathbf{Y}_b; \hat{\sigma}_{b|H_1}^2\right) - \mathcal{L}_0\left(\mathbf{Y}_b; \hat{\sigma}_{b|H_0}^2\right) \overset{H_1}{\underset{H_0}{\gtrless}} \eta_1 \quad (29)$$

$$=\frac{\operatorname{Tr}\left\{\left(\mathbf{Y}_{b}-\mathbf{M}_{A}\right)^{H}\left(\mathbf{Y}_{b}-\mathbf{M}_{A}\right)\right\}}{\operatorname{Tr}\left\{\left(\mathbf{Y}_{b}-\mathbf{M}_{1}\right)^{H}\left(\mathbf{Y}_{b}-\mathbf{M}_{1}\right)\right\}}\overset{H_{1}}{\underset{H_{0}}{\gtrless}}e^{\eta_{1}/MN_{b}}.$$
(30)

Determining the appropriate threshold $\eta \triangleq e^{\eta_1/MN_b}$ to meet a target P_{FA} requires the pdf of the GLRT test statistic under the null hypothesis H_0 . Let

$$\mathbf{X} \triangleq \mathbf{Y}_b - \mathbf{M}_A \tag{31}$$

$$\mathbf{W} \triangleq \mathbf{X}\mathbf{X}^{H}; \quad \mathbf{W}_{1} \triangleq (\mathbf{X} - \mathbf{M}_{E}) (\mathbf{X} - \mathbf{M}_{E})^{H}$$
(32)

based on which we can rewrite

$$T_{G_1}\left(\mathbf{Y}_b\right) = \frac{\operatorname{Tr}\left\{\mathbf{W}\right\}}{\operatorname{Tr}\left\{\mathbf{W}_1\right\}}.$$

Under the null hypothesis, we have $\mathbf{X} \sim \mathcal{CN}(\mathbf{0}, \sigma_b^2 \mathbf{I})$ and thus \mathbf{W} is a central Wishart matrix. Clearly, the matrix $(\mathbf{X} - \mathbf{M}_E)$ is distributed as $(\mathbf{X} - \mathbf{M}_E) \sim \mathcal{CN}(-\mathbf{M}_E, \sigma_b^2 \mathbf{I})$ under H_0 , thus \mathbf{W}_1 in the denominator of $T_{G_1}(\mathbf{Y}_b)$ has a noncentral Wishart distribution.

Therefore, under hypothesis $H_0 T_{G_1}$ is the ratio of two dependent random variables: the trace of the central Wishart matrix \mathbf{W} and trace of the noncentral Wishart matrix \mathbf{W}_1 . Since this does not correspond to a known distribution and no straightforward method¹ exists to derive the exact pdf, we approximate the distribution of T_{G_1} as follows. For tractability, we first approximate \mathbf{W}_1 with a spatially-correlated central Wishart matrix \mathbf{CC}^H , where $\mathbf{C} = \Psi^{1/2}\mathbf{X}$, which has approximately the same first- and second-order moments as \mathbf{W}_1 [26], [27]. This yields $\Psi = \mathbf{I} + M^{-1}\mathbf{M}_E\mathbf{M}_E^H$ as the effective correlation matrix. Since the detection of a weak LO leakage signal requires that the number of samples M be many orders of magnitude larger than N_b , it is sufficient to consider the case of rank(\mathbf{Y}_b) = rank(\mathbf{X}) = N_b . Furthermore,

$$\operatorname{Tr} \left\{ \mathbf{W}_{1} \right\} \simeq \operatorname{Tr} \left\{ \Psi \mathbf{X} \mathbf{X}^{H} \right\} \leq \sum_{i=1}^{N_{b}} \lambda_{i} \left(\Psi \right) \lambda_{i} \left(\mathbf{W} \right) \quad (33)$$

where the eigenvalue inequality is due to [30, Thm. 2]. Defining the ordered eigenvalues $\gamma_i = \lambda_i$ (**W**) and $\psi_i = \lambda_i$ (**Ψ**), we

$$\Pr\left\{T_{G_1}\left(\mathbf{Y}_b\right) \ge \eta\right\} \approx \Pr\left\{\frac{\sum_{i=1}^{N_b} \gamma_i}{\sum_{i=1}^{N_b} \psi_i \gamma_i} \ge \eta\right\}$$
(34)

$$\leq \Pr\left\{\frac{N_b \gamma_1}{\sum_{i=1}^{N_b} \psi_i \gamma_i} \ge \eta\right\}$$
(35)

$$\leq \Pr\left\{\frac{N_b\gamma_1}{\psi_{N_b}\sum_{i=1}^{N_b}\gamma_i} \geq \eta\right\}$$
(36)

where (34) follows from (33). Let $T_0 \triangleq N_b \gamma_1 / \sum_i \gamma_i$ represent the scaled largest eigenvalue of **W** divided by its trace. A number of different results are available in the literature for exact and approximate probability distributions of T_0 . We adopt the approximate CDF in [28, eq. 27] due to its accuracy and relatively simple closed-form expression, which has the form

$$F_{T_0}(y) = c(B(y) - B(1)), \quad y \in [1, \infty]$$
 (37)

where $c = \frac{\Gamma(m/2)(N_b \varpi)^{-k}}{k\Gamma(m/2-k)\Gamma(k)}$, $m = 2MN_b$, k and ϖ are constants that are functions of the matrix dimensions M and N_b [28, eqs. 12,13], and $B(x) = {}_2F_1\left(k, 1+k-0.5m; k+1; \frac{x}{N_b \varpi}\right)x^k$. The desired upper bound on P_{FA} in (36) then simplifies to

$$\Pr\left\{\frac{N_b\gamma_1}{\psi_{N_b}\sum_{i=1}^{N_b}\gamma_i} \ge \eta\right\} = 1 - F_{T_0}\left(\psi_{N_b}\eta\right).$$
(38)

To compute the probability of detection for the GLRT with unknown noise variance, we must determine the distribution of T_0 under the alternative hypothesis H_1 . Returning to (30), we now define

$$\mathbf{X} \triangleq \mathbf{Y}_b - \mathbf{M}_{1_2}$$

such that

$$T_{G_1}\left(\mathbf{Y}_b\right) = \frac{\operatorname{Tr}\left\{\mathbf{W}_1\right\}}{\operatorname{Tr}\left\{\mathbf{W}\right\}}.$$

Next, we observe $\mathbf{X} \sim \mathcal{CN}(\mathbf{0}, \sigma_b^2 \mathbf{I})$, which implies that $\mathbf{W} = \mathbf{X}\mathbf{X}^H$ in the denominator of $T_{G_1}(\mathbf{Y}_b)$ is a central Wishart matrix. Now, the matrix $\mathbf{X} + \mathbf{M}_E$ is distributed as $(\mathbf{X} + \mathbf{M}_E) \sim \mathcal{CN}(\mathbf{M}_E, \sigma_b^2 \mathbf{I})$, such that $\mathbf{W}_1 = (\mathbf{X} + \mathbf{M}_E)(\mathbf{X} + \mathbf{M}_E)^H$ in the numerator of $T_{G_1}(\mathbf{Y}_b)$ is a non-central Wishart matrix. Therefore, under hypothesis H_1 , T_{G_1} is the ratio of two dependent random variables: the trace of the noncentral Wishart matrix \mathbf{W}_1 and trace of the central Wishart matrix \mathbf{W} . Similar to (33) we set $\operatorname{Tr} {\mathbf{W}} \simeq \operatorname{Tr} {\mathbf{W}} \mathbf{X}^H$, where $\mathbf{\Psi} = \mathbf{I} + M^{-1}\mathbf{M}_E\mathbf{M}_E^H$ is the effective correlation matrix. We can then repeat the preceding steps involved in the computation of P_{FA} with minor modifications, to obtain the following lower bound on the detection probability:

$$\Pr\left\{T_{G_1}\left(\mathbf{Y}_b\right) \ge \eta \mid H_1\right\} \ge F_{T_0}\left(\frac{\varsigma_{N_b}}{\eta}\right) ,\qquad(39)$$

where ς_{N_b} is the smallest eigenvalue of Ψ , and $F_{T_0}(\cdot)$ is defined in (37).

¹The trace of a non-central Wishart matrix has a distribution characterized by zonal polynomials or infinite series.

B. Unknown noise variance and leakage channel of Eve

We now consider the most general case where the unknown parameters are the noise variance and Eve's leakage amplitude and phase, i.e., $\left(\sigma_b^2, \mathbf{H}_{be}, \{A_i\}_{i=1}^{N_e}, \{\theta_i[n]\}_{i,n}\right)$. Recall that Alice and Bob are cooperative nodes and can exchange estimates of Alice's leakage parameters, which we continue to assume are known at Bob. Since frequency ω is known, we can rewrite (15) as $\mathbf{M}_E = \mathbf{M}'_E \mathbf{D}$, where \mathbf{M}'_E is unknown and $\mathbf{D} = \text{diag} \{1, e^{j\omega}, \dots, e^{j\omega(M-1)}\}$ is a known full-rank matrix. Direct differentiation of (30) yields the MLE (cf. [31])

$$\hat{\mathbf{M}}'_E = (\mathbf{Y}_b - \mathbf{M}_A) \mathbf{D}^H.$$
(40)

The log-GLRT is then given by $T_{G_2}(\mathbf{Y}_b) \underset{H_0}{\overset{H_1}{\gtrless}} e^{\eta_2/MN_b}$, where

$$T_{G_2}\left(\mathbf{Y}_b\right) = \frac{\operatorname{Tr}\left\{\left(\mathbf{Y}_b - \mathbf{M}_A\right)^H \left(\mathbf{Y}_b - \mathbf{M}_A\right)\right\}}{\operatorname{Tr}\left\{\left(\mathbf{Y}_b - \hat{\mathbf{M}}'_E \mathbf{D} - \mathbf{M}_A\right)^H \left(\mathbf{Y}_b - \mathbf{M}'_E \mathbf{D} - \mathbf{M}_A\right)^H \left(\mathbf{Y}_b - \mathbf{M}'_E \mathbf{D} - \mathbf{M}_A\right)^H \left(\mathbf{Y}_b - \mathbf{M}'_E \mathbf{D} \right)^H \left(\mathbf{Y}_b - \mathbf{M}'_E \mathbf{D} - \mathbf{M}'_E \mathbf{D} - \mathbf{M}'_E \mathbf{D} \right)^H \left(\mathbf{M}'_E \mathbf{D} - \mathbf{M}'_E \mathbf{D} - \mathbf{M}'_E \mathbf{D} \right)^H \left(\mathbf{M}'_E \mathbf{D} - \mathbf{M}'_E \mathbf{D} - \mathbf{M}'_E \mathbf{D} \right)^H \left(\mathbf{M}'_E \mathbf$$

Substituting (40) into (41), we have

$$T_{G_2}(\mathbf{Y}_b) = \frac{\operatorname{Tr}\left\{ \left(\mathbf{Y}_b - \mathbf{M}_A\right)^H \left(\mathbf{Y}_b - \mathbf{M}_A\right) \right\}}{\operatorname{Tr}\left\{\mathbf{M}_A^H \mathbf{M}_A\right\}}.$$
 (42)

Therefore, we can utilize existing expressions for the distribution of the trace of a central and non-central Wishart matrix to compute the exact P_{FA} and P_D of the above test, respectively. The trace of a central Wishart matrix follows a (scaled) chisquared distribution, thus

$$P_{FA} = 1 - \mathcal{P}\left(MN_b, \sigma_b^{-2} \operatorname{Tr}\left\{\mathbf{M}_A^H \mathbf{M}_A\right\} e^{\eta_2/MN_b}\right) \quad (43)$$

where $\mathcal{P}(\cdot, \cdot)$ is the regularized Gamma function. Under H_1 , (42) is the scaled trace of a non-central Wishart matrix (equivalent to a weighted sum of independent non-central chi-squared variables), the exact distribution of which is given in [32]. Thus,

$$P_D = 1 - \sum_{k=0}^{\infty} c_k \mathcal{P}\left(MN_b + k, \frac{1}{2\lambda\sigma_b^2} \operatorname{Tr}\left\{\mathbf{M}_A^H \mathbf{M}_A\right\} e^{\eta_2/MN_b}\right)$$
(44)

where coefficients c_k are computed recursively based on [32, eqs. 2.6,2.9], and $0 < \lambda < \infty$ is arbitrary. A simpler expression can be obtained if desired by approximating the above trace with a single non-central chi-squared variate of the same first moment [33].

V. EAVESDROPPING STRATEGIES

We have thus far proposed and characterized various statistical tests to determine the presence of a passive MIMO eavesdropper. In the event that the eavesdropper is a malevolent adversary, she may take evasive measures to avoid detection while at the same time attempting to intercept as much information as possible. This implies that Eve is omniscient in the sense that she is able to estimate the relative locations of Alice/Bob and the leakage detection scheme in place. The key parameters under Eve's control are her location relative to Alice/Bob and the number of antennas N_e : decreasing d_{ae} or increasing N_e enhances both her interception rate as well as the likelihood of being detected.

First consider the impact of Eve's distance from Alice and Bob for a given N_e . Let us define the instantaneous leakage rate from Alice to Eve as

$$R_e = \log_2 \left| \mathbf{I} + \mathbf{H}_{ea} \mathbf{Q} \mathbf{H}_{ea}^H \mathbf{Z}_e^{-1} \right|, \qquad (45)$$

which is the second term of the MIMO secrecy rate expression in (3). It is assumed that Eve is interested in maintaining a threshold \bar{R}_e for the instantaneous or average leakage rate. For Rayleigh fading channels, a Gaussian approximation for the MIMO mutual information in the large-antenna regime [34, Thm. 3] results in the following average leakage rate:

$$\mathcal{E}_{\mathbf{H}_{ea}}\left\{R_e\right\} \simeq d_{ae}^{-\alpha} N_e \frac{P_a}{N_a} \log_2 e.$$

As an example, the eavesdropper can seek to minimize the probability of being detected, subject to a minimum average leakage rate constraint:

P1):
$$\min_{d_{ae}, d_{be}} P_{dc}$$

s.t. $\mathcal{E}\{R_e\} \ge \bar{R}_e$ (46)

This problem has a straightforward solution. An average leakage rate constraint of \bar{R}_e requires

$$d_{ae} \le \left(\frac{\bar{R}_e N_a P_a}{N_e \log_2 e}\right)^{-1/\alpha}$$

Since the leakage rate constraint is independent of d_{be} , and since P_{dc} is decreasing with respect to d_{ae} , the optimal value of d_{ae} is attained when the leakage rate constraint is met with equality. The optimal value of d_{be} is then the furthest possible distance from Bob for this optimal d_{ae}^* . Geometrically, Eve's optimal location is the point of intersection of the circle of radius d_{ae}^* centered at Alice and the line joining Alice and Bob.

The LO leakage phenomenon essentially precludes the use of fast antenna switching at Eve, therefore she must decide on how many antennas are to be deployed at the initiation of the eavesdropping attack. A rough assessment of her riskreward tradeoff can be obtained by simply enumerating \bar{R}_s for the various possible values of N_e . Further insight can be obtained by analyzing the behavior of P_{dc} , R_e , and \bar{R}_s as N_e varies: does the rate at which P_{dc} increases outweigh the rate of gain in R_e or vice versa? This exercise is carried out via simulations in Sec. VI.

VI. NUMERICAL RESULTS

We present simulation results obtained by averaging over 1000 i.i.d. Rayleigh channel fading instances for several network scenarios. In each instance the eavesdropper is present with probability $\beta = 0.5$. Unless stated otherwise, we set the number of antennas as $N_a = N_b = N_e = 4$, the distance between Alice and Bob is assumed to be $d_{ab} = 10$ m, and $d_{ae} = d_{be}$. The leakage amplitude is set to -50 dBm/antenna with an IF frequency of 200 kHZ and unit noise power for all users, and the number of samples is fixed at $M = 10^5$.

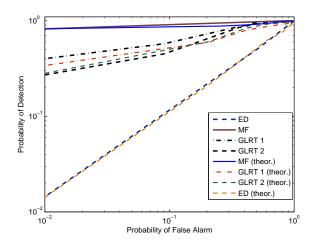


Fig. 2. ROC performance of various eavesdropper detectors.

The empirical and theoretical receiver operating characteristic (ROC) curves of the detection schemes described in Sec. III and Sec. IV are displayed in Fig. 2. GLRT 1 and GLRT 2 denote the composite tests described in Sec. IV-A and Sec. IV-B, respectively. The detection probabilities shown here are the local metrics at Bob, and the theoretical results are generally in good agreement with simulations. The energy detector fails to distinguish between the null and alternative hypotheses and is virtually unusable, even under the assumption of a perfectly known noise variance σ_b^2 . The GLRTs are both more robust and perform much closer to optimal MF detection as compared to ED. The joint detection probability P_{dc} in (8) will by definition exhibit similar trends.

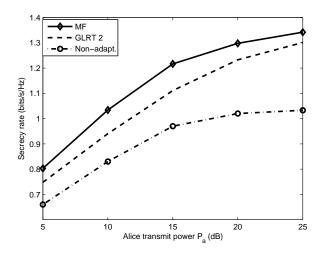


Fig. 3. Ergodic secrecy rate versus transmit power P_a .

Fig. 3 depicts \overline{R}_s versus Alice's total power constraint P_a for ED and GLRT 2 detectors, as well as a non-adaptive scheme which pessimistically assumes that Eve is always present and always has Alice allocate a fraction of power for artificial noise [2]. Eve is located 10m away from both legitimate terminals. The local eavesdropper detection decisions at Alice and Bob are combined using an OR fusion rule. It is ev-

ident that the eavesdropper detection schemes outperform the non-adaptive strategy by reducing the unnecessary allocation of resources for secure transmission when the eavesdropper is absent.

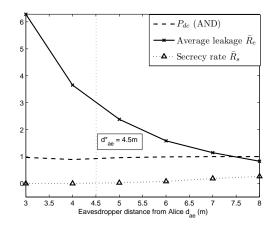


Fig. 4. Rates and joint detection probability as a function of distance d_{ae} .

In Fig. 4, the eavesdropper is moved along a line parallel to the line between Alice and Bob, with $d_{ab} = 9m$ being fixed. It is assumed Eve has a desired leakage rate target of $\bar{R}_e = 3$, which translates into an optimal distance of roughly $d_{ae} = 4.5m$ according to (46). This predicted distance is quite close to the observed value of d_{ae} corresponding to the empirical rate $R_e = 3$. Furthermore, the joint detection probability using MF is at its lowest value around this spatial location, which is intuitive since increasing d_{ae} brings Eve closer to Bob, thus \bar{R}_s is seen to increase with d_{ae} due to the combined factors of improved P_{dc} and diminishing leakage R_e . From the perspective of the legitimate nodes, increasing the number of observation samples M to further improve P_{dc} detracts from the time available for data transmission, while increasing N_a or N_b will improve the interception capability of Eve. On the other hand the interception capability of Eve is degraded as d_{ae} grows; the interplay of these factors has interesting implications for the eavesdropper when she can choose where to position herself.

Fig. 5 highlights the joint detection probability based on MF, along with leakage rate R_e and average secrecy rate \bar{R}_s , as N_e varies for fixed $N_a = N_b = 2$. In a conventional MIMO system the received mutual information is always nondecreasing in the number of receiver antennas, and this is borne out by the behavior of R_e . On the other hand, in our wiretap setting an increase in N_e also boosts the ability of the legitimate nodes to detect the eavesdropper, as exemplified by P_{dc} . As a result, the average secrecy rate actually increases as N_e grows from two to five, while ultimately approaching zero in the regime where Eve has four times as many antennas as Alice and Bob. Thus, an interesting tradeoff exists for Eve when choosing how many antennas to activate for wiretapping.

VII. CONCLUSIONS

In the MIMO wiretap channel, it is critical that the presence of a passive eavesdropper be determined so as to enable robust

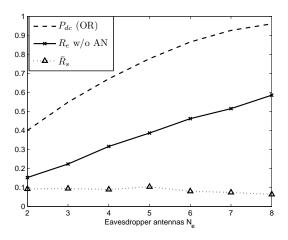


Fig. 5. Joint detection probability and leakage/secrecy rates versus number of eavesdropper antennas.

secrecy-encoding schemes as a countermeasure. In this work we studied the performance of methods in which the legitimate nodes attempt to detect the eavesdropper from the local oscillator power that is inadvertently leaked from its RF front end. We analyzed the performance of non-coherent energy detection as well as optimal coherent detection to obtain lower and upper limits on the achievable detection probability. Subsequently, two robust detectors based on GLRTs were derived to account for cases with unknown leakage and noise parameters. We then showed how the proposed detectors allow the legitimate nodes to increase the MIMO secrecy rate of the channel. Issues of interest for further study include the design of sequential detectors for optimizing the sensing duration used to detect potential eavesdroppers.

REFERENCES

- A. Mukherjee, S. A. A. Fakoorian, J. Huang and A. L. Swindlehurst, "Principles of physical-layer security in multiuser wireless networks: A survey," 2013 [Online]. Available at http://arxiv.org/pdf/1011.3754v2.
- [2] S. Goel and R. Negi, "Guaranteeing secrecy using artificial noise," *IEEE Trans. Wireless Commun.*, vol. 7, no. 6, pp. 2180-2189, Jun. 2008.
- [3] A. Khisti and G. Wornell, "Secure transmission with multiple antennas II: The MIMOME wiretap channel", *IEEE Trans. Inf. Theory*, vol. 56, no. 11, pp. 5515-5532, Nov. 2010.
- [4] F. Oggier and B. Hassibi, "The secrecy capacity of the MIMO wiretap channel," *IEEE Trans. Inf. Theory*, vol. 57, no. 8, pp. 4961-4972, Aug. 2011.
- [5] A. Mukherjee and A. L. Swindlehurst, "Fixed-rate power allocation strategies for enhanced secrecy in MIMO wiretap channels," in *Proc. IEEE SPAWC*, pp. 344-348, Jun. 2009.
- [6] A. Mukherjee and A. L. Swindlehurst, "Robust beamforming for secrecy in MIMO wiretap channels with imperfect CSI," *IEEE Trans. Signal Process.*, vol. 59, no. 1, pp. 351-361, Jan. 2011.
- [7] B. Wild and K. Ramchandran, "Detecting primary receivers for cognitive radio applications," in *Proc. IEEE Int. Symp. DySPAN*, pp. 124-130, Nov. 2005.
- [8] S. Park, L. E. Larson, and L. B. Milstein, "Hidden mobile terminal device discovery in a UWB environment," in *Proc. IEEE Int. Conf. Ultra-Wideband*, pp. 417-421, Sep. 2006.
- [9] S. Park, L. E. Larson, and L. B. Milstein, "An RF receiver detection technique for cognitive radio coexistence," *IEEE Trans. Circuits & Syst.-II*, vol. 57, no. 8, pp. 652-656, Aug. 2010.
- [10] N. Hamilton, "Aspects of direct conversion receiver design," in Proc. Int. Conf. HF Radio Syst. Techn., pp. 299-303, July 1991.
- [11] A. Mukherjee and A. L. Swindlehurst, "Detecting passive eavesdroppers in the MIMO wiretap channel," in *Proc. of IEEE ICASSP*, Kyoto, Japan, Mar. 2012.

- [12] S. M. Kay, Fundamentals of Statistical Signal Processing vol. II-Detection Theory. Prentice Hall, 1998.
- [13] A. Singh, M. R. Bhatnagar, and R. K. Mallik, "Cooperative spectrum sensing in multiple antenna based cognitive radio network using an improved energy detector," *IEEE Commun. Lett.*, vol. 16, no. 1, pp. 64-67, Jan. 2012.
- [14] A. T. James, "Distributions of matrix variates and latent roots derived from normal samples," Ann. Math. Statist., vol. 35, pp. 475-501, June 1964.
- [15] C. Helstrom, "Approximate inversion of Marcum's Q-function," IEEE Trans. Aero. Sys., vol. 34, pp. 317-319, Jan. 1998.
- [16] A. Taherpour, M. Nasiri-Kenari, and S. Gazor, "Multiple antenna spectrum sensing in cognitive radios," *IEEE Trans. Wireless Commun.*, vol. 9, pp. 814-823, Feb. 2010.
- [17] O. Besson, S. Kraut, and L. L. Scharf, "Detection of an unknown rankone component in white noise," *IEEE Trans. Signal Process.*, vol. 54, no. 7, pp. 2835-2839, July 2006.
- [18] J. Sala-Alvarez, G. Vazquez-Vilar, and R. López-Valcarce, "Multiantenna GLR detection of rank-one signals with known power spectrum in white noise with unknown spatial correlation," *IEEE Trans. Signal Process.*, vol. 60, no. 6, pp. 3065-3078, July 2012.
- [19] P. Wang, J. Fang, N. Han, and H. Li, "Multiantenna-assisted spectrum sensing for cognitive radio," *IEEE Trans. Veh. Technol.*, vol. 59, no. 4, pp. 1791-1800, May 2010.
- [20] R. Zhang, T. J. Lim, Y.-C. Liang, and Y. Zeng, "Multi-antenna based spectrum sensing for cognitive radios: A GLRT approach," *IEEE Trans. Commun.*, vol. 58, no. 1, pp. 84-88, Jan. 2010.
- [21] J. K. Tugnait, "On multiple antenna spectrum sensing under noise variance uncertainty and flat fading," *IEEE Trans. Signal Process.*, vol. 60, no. 4, pp. 1823-1832, Apr. 2012.
- [22] D. Ramrez, G. V.-Vilar, R. L.-Valcarce, J. Va, and I. Santamara, "Detection of rank-P signals in cognitive radio networks with uncalibrated multiple antennas," *IEEE Trans. Signal Process.*, vol. 59, no. 8, pp. 3764-3774, Aug. 2011.
- [23] E. Soltanmohammadi, M. Orooji, and M. Naraghi-Pour, "Spectrum sensing over MIMO Channels using generalized likelihood ratio tests," *IEEE Signal Process. Lett.*, vol. 20, no. 5, pp. 439-442, May 2013.
- [24] L. Shen, H. Wang, W. Zhang, and Z. Zhao, "Multiple antennas assisted blind spectrum sensing in cognitive radio channels," *IEEE Commun. Lett.*, vol. 16, no. 1, pp. 92-94, Jan. 2012.
- [25] M. Orooji, R. Soosahabi, and M. Naraghi-Pour, "Blind spectrum sensing using antenna arrays and path correlation," *IEEE Trans. Veh. Technol.*, vol. 60, no. 8, pp. 3758-3767, Oct. 2011.
- [26] W. Y. Tan and R. P. Gupta, "On approximating the non-central Wishart distribution by central Wishart distribution. a Monte Carlo study," *Communications in Statistics - Simulation and Computation*, vol. 11, no. 1, pp. 47-64, 1982.
- [27] M. Matthaiou, M. McKay, P. Smith, and J. Nossek, "On the condition number distribution of complex Wishart matrices," *IEEE Trans. Commun.*, vol. 58, no. 6, pp. 1705-1717, June 2010.
- [28] L. Wei and O. Tirkkonen, "Analysis of scaled largest eigenvalue based detection for spectrum sensing," in *Proc. IEEE ICC*, Kyoto, Japan, 2011.
- [29] A. Kortun, M. Sellathurai, T. Ratnarajah, and C. Zhong, "Distribution of the ratio of the largest eigenvalue to the trace of complex Wishart matrices," *IEEE Trans. Signal Process.*, vol. 60, no. 10, pp. 5527-5532, Oct. 2012.
- [30] F. Zhang and Q. Zhang, "Eigenvalue inequalities for matrix product," *IEEE Trans. Autom. Control*, vol. 51, no. 9, pp. 1506-1509, Sep. 2006.
- [31] O. Besson, L. L. Scharf, and F. Vincent, "Matched direction detectors and estimators for array processing with subspace steering vector uncertainties," *IEEE Trans. Signal Process.*, vol. 53, no. 12, pp. 4453-4463, Dec. 2005.
- [32] S. Kourouklis and P. G. Moschopoulos, "On the distribution of the trace of a noncentral Wishart matrix," *Metron*, vol. 43, no. 2, pp. 85-92, 1985.
- [33] K. E. Muller and C. N. Barton, "Approximate power for repeatedmeasures ANOVA lacking sphericity," *Journ. American Statistical Assoc.*, vol. 84, no. 406, pp. 549-555, June 1989.
- [34] B. M. Hochwald, T. L. Marzetta, and V. Tarokh. "Multi-antenna channel hardening and its implication for rate feedback and scheduling," *IEEE Trans. Inf. Theory*, vol. 50, no. 9, pp. 1893-1909, Sep. 2004.