Ab initio investigation of the exchange interactions in Bi₂Fe₄O₉: The Cairo pentagonal lattice compound

Z.V. Pchelkina^{1,2,*} and S.V. Streltsov^{1,2,†}

¹ Institute of Metal Physics, S.Kovalevskoy St. 18, 620990 Ekaterinburg, Russia ² Ural Federal University, Mira St. 19, 620002 Ekaterinburg, Russia (Dated: September 13, 2018)

We present the *ab initio* calculation of the electronic structure and magnetic properties of Bi₂Fe₄O₉. This compound crystallizes in the orthorhombic crystal structure with the Fe³⁺ ions forming the Cairo pentagonal lattice implying strong geometric frustration. The neutron diffraction measurements reveal nearly orthogonal magnetic configuration, which at first sight is rather unexpected since it does not minimize the total energy of the pair of magnetic ions coupled by the Heisenberg exchange interaction. Here we calculate the electronic structure and exchange integrals of Bi₂Fe₄O₉ within the LSDA+U method. We obtain three different in-plane (J_3 =36 K, J_4 =73 K, J_5 =23 K) and two interplane (J_1 =10 K, J_2 =12 K) exchange parameters. The derived set of exchange integrals shows that the realistic description of Bi₂Fe₄O₉ needs a more complicated model than the ideal Cairo pentagonal lattice with only two exchange parameters in the plane. However, if one takes into account only two largest exchange integrals, then according to the ratio $x \equiv J_3/J_4$ =0.49< $\sqrt{2}$ (a critical parameter for the ideal Cairo pentagonal lattice, see. Ref. 1) the ground state should be the orthogonal magnetic configuration in agreement with experiment. The microscopic origin of different exchange interactions is also discussed.

PACS numbers: 75.25.-j, 71.20.-b, 75.30.Et

I. INTRODUCTION

Until D. Shechtman discover quasicrystals (the Nobel Prize in Chemistry in 2011) it was thought that it is impossible to pack atoms into a regular lattice and obey a pentagonal symmetry. [2] This type of the symmetry is not rare in the nature. It can be found in wildflowers and many sea dwellers as well as in scale of a fir cone and a pineapple. The only known naturally occurring quasicrystal phase is the icosahedrite (Al₆₃Cu₂₄Fe₁₃) found in the Koryak Mountains in Russia. The quasicrystals reveal a new class of the organization of the matter with regular but non-periodic lattice. Such patterns have been known in the mathematics since antiquity, and medieval Islamic artists made decorative, non-repeating tessellation (the Cairo pentagonal mosaic).

Such an exotic and rare structure is the subject of a keen interest from both experimental and theoretical point of view. As the number of bonds per elemental "brick" in the pentagonal lattice is odd the nearest neighbor antiferromagnetic (AFM) interactions would lead to the geometrical frustration. At present the most studied 2D magnetic frustrated lattice is the triangular one consisting of regular polygons with equal nearest neighbor exchange interactions. Contrary to the triangles it is impossible to fill the plane with regular pentagons, the "bricks" of another shape are needed like in the Penrose lattice. Such a tessellation however, can be constructed using non-regular pentagons as in the case of the Cairo

*Electronic address: pzv@ifmlrs.uran.ru

pentagonal lattice.

The comprehensive analytical and numerical investigation of the antiferromagnetic Heisenberg model on the Cairo pentagonal lattice have been recently presented. [1] A simple pentagonal lattice studied in Ref. 1 consists of two inequivalent sites with three and four nearest neighbors (see Fig. 2 and Fig. 1 in Ref. 1). It has two types of the nonequivalent bonds, which connect threefold sites with each other (J_{33} exchange constant) and threefold sites with fourfold ones (J_{43} exchange path). Such a Cairo pentagonal lattice has a square Bravais lattice and the unit cell containing four fourfold- and two threefold-coordinated sites. The phase diagram of the AFM Heisenberg model was obtained as a function of the ratio $x \equiv J_{43}/J_{33}$ and spin S. In the classical limit (large S) three magnetic phases have been found: 1) the phase, where the spins on the neighboring sites are orthogonal to each other $(x < \sqrt{2})$, 2) a collinear 1/3-ferrimagnetic phase (x > 2) and 3) an intermediate mixed phase $(\sqrt{2} < x < 2)$ which is a combination of 1) and 2).[1]

At present there are known only two complex iron oxides which represent the physical realization of magnetic Cairo pentagonal lattice, namely $\mathrm{Bi}_2\mathrm{Fe}_4\mathrm{O}_6$ [1] and $\mathrm{Bi}_4\mathrm{Fe}_5\mathrm{O}_{13}\mathrm{F}$. [3] $\mathrm{Bi}_2\mathrm{Fe}_4\mathrm{O}_6$ can be obtained as a byproduct in the synthesis of the multiferroic BiFeO_3 and seems to reveal multiferroic properties by itself. [4] It is also regarded as a perspective material for the semiconductor gas sensors. [5]

 ${\rm Bi_2Fe_4O_6}$ crystallizes in a complex orthorhombic structure [6, 7] with the space group Pbam (No. 55). It has two formula units in the unit cell and two nonequivalent iron atoms ${\rm Fe}_t$ and ${\rm Fe}_o$ occupying the tetrahedral and octahedral positions, correspondingly (see Fig. 1). The

[†]Electronic address: streltsov.s@gmail.com

edge-sharing $\mathrm{Fe}_o\mathrm{O}_6$ octahedra form chains along the c direction and these chains are bind by the corner-sharing $\mathrm{Fe}_t\mathrm{O}_4$ tetrahedra and Bi atoms. Fe_t occupies aforementioned threefold-coordinated sites, while Fe_o - fourfold.

The magnetic measurements on the single crystals were performed in Ref. 7. At high temperature a Curie-Weiss fitting of the magnetic susceptibility gives the paramagnetic temperature $\theta_p \approx -1670~\mathrm{K}$ and the effective magnetic moment $\mu_{eff} = 6.3(3) \mu_B$ per iron atom in agreement with value $5.9 \mu_B$ corresponding to S = 5/2 of the Fe³⁺ ions. The long range magnetic order with $T_N = 238~\mathrm{K}$ sets in at much lower temperature indicating the presence of magnetic frustrations in the systems. In the unusual nearly orthogonal magnetic structure at low temperatures the moments on all the iron atoms lying in the (a,b) plane. The Fe_o spins form four orthogonal sublattices while the Fe_t spins align antiferromagnetically with each other (see Fig. 2).

In contrast to the perfect Cairo lattice model stud-

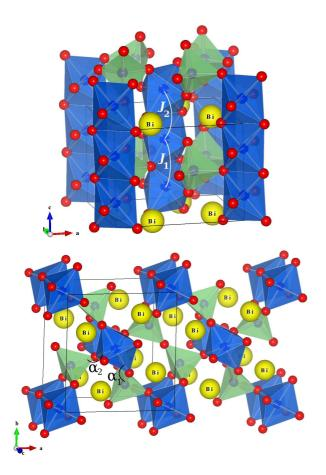


FIG. 1: (color online). The crystal structure of $\rm Bi_2Fe_4O_9$ along the c axis (upper panel) and in the ab plane (lower panel). There are two types of the Fe ions: $\rm Fe_o$ is placed in the oxygen octahedra (blue), while $\rm Fe_t$ is in the ligand tetrahedra (green). O and Bi are shown as red and yellow balls respectively. J_1 and J_2 are the interplane exchange interactions. We use VESTA software [8] for visualization.

ied in Ref. 1 the real orthorhombic crystal structure of $\mathrm{Bi}_2\mathrm{Fe}_4\mathrm{O}_6$ has few distinct features. Namely, each pentagonal unit cell contains seven sites because there are two Fe_o ions in the center of the unit cell (Fig. 1) with different coordinate along the c axis, while the ideal structure has only one. Hence, for the realistic treatment of the magnetic interactions one needs to calculate at least five different exchange constants, which can hardly be done reliably by fitting the model solutions of the Heisenberg Hamiltonian to the magnetic susceptibility or other experimental observables. Such a fitting allows however to estimate the ratio between some of the exchange integrals. [7]

In this paper we present the *ab initio* calculation of the exchange constants in $\mathrm{Bi_2Fe_4O_6}$, compare the result obtained with available theoretical and experimental data, show that this system cannot be considered as a realization of the perfect Cairo pentagonal lattice, and discuss the microscopic mechanisms, which define the strength of different magnetic interactions.

II. CALCULATION DETAILS

We used the linearized muffin-tin orbitals method (LMTO) [9] with the von Barth-Hedin version of the exchange correlation potential [10] to calculate the electronic and magnetic properties of $\mathrm{Bi}_2\mathrm{Fe}_4\mathrm{O}_9$. In order to take into account strong electronic correlations on the Fe sites the LSDA+U approximation was applied [11] with the on-site Coulomb repulsion parameter U=4.5 eV and the intra-atomic Hund's rule exchange $\mathrm{J}_H=1$ eV. [12, 13]

The Liechtenstein's exchange interaction parameter (LEIP) calculation procedure [14] was used to find the inter-site exchange constants for the Heisenberg model written as

$$H = \sum_{ij} J \vec{S}_i \vec{S}_j, \tag{1}$$

where each site in the summation is counted twice. According to this method, exchange constants J can be calculated as the second derivative of the total energy variation at small spin rotation. This allows to (1) calculate all J in one magnetic configuration and (2) check whether a given spin structure corresponds to the ground state or spins on some of the sites must be reversed. The later is seen from the sign of J, calculated in the LEIP method: if J is negative (i.e. the second derivative of the total energy is negative) then the total energy has a minimum for a given magnetic order, but if J is positive then one should recalculate the exchange constant for a given bond in another spin structure, since the curvature of the total energy surface and hence the value of J in general can be different for minima and maxima.

For the calculation of the exchange constants between the tetrahedral and octahedral Fe (J_3 and J_5 in Fig. 2) we used the magnetic configuration, where the spins on these bonds are antiferromagnetically coupled, but then

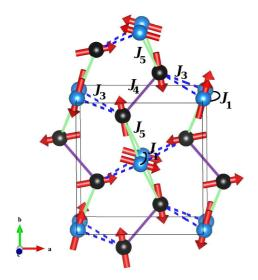


FIG. 2: (color online). The pentagonal magnetic lattice of $\text{Bi}_2\text{Fe}_4\text{O}_9$ (ab projection) together with exchange interactions notations. The spins on each site are the same (S=5/2), but the sites have different surrounding: the octahedral Fe_o ions are shown in blue, the tetrahedral Fe_t ions - in black. The bonds between tetrahedral Fe_t are violet (J_4), while between octahedral Fe_o and tetrahedral Fe_t are green (J_5) and blue (J_3 , dotted line). The spin orientation represents the experimentally detected magnetic structure from Ref. [7]. In the case of ideal Cairo pentagonal lattice Fe_t ions correspond to the threefold-coordinated sites, while Fe_o correspond to the fourfold-coordinated sites. Hence, in the notation of Ref. 1: $J_4 \rightarrow J_{33}$ and $J_3 = J_5 \rightarrow J_{43}$.

the pairs of two tetrahedral Fe_t (J_4) turn out to be ferromagnetically ordered. The calculation using the LEIP method shows that the signs for J_3 and J_5 are correct (negative) for this order, but the direction of one of the spins forming J_4 path must be reversed. By checking few other magnetic configurations where spins on the Fe_t - Fe_t bond were antiferromagnetically ordered we found that in this case the LEIP method gives negative J_4 and its value is the same in these calculations. The same procedure was repeated for the interplane exchange coupling J_1 and J_2 . Since the signs provided by the LEIP procedure does not correspond to the usual conventions, in the following the positive (negative) exchange constants will mean antiferromagnetic (ferromagnetic) J according to the Heisenberg model presented in Eq. (1).

The crystal structure was taken from Ref. 6 and is shown in Fig. 1. The mesh of 144 k-points was used in the course of the self consistency.

III. RESULTS

The total and partial density of states (DOS) obtained in the LSDA+U calculation for the magnetic configuration, where all pairs of Fe_t-Fe_o are antiferromagnetically ordered are presented in Fig. 3. The DOS obtained for

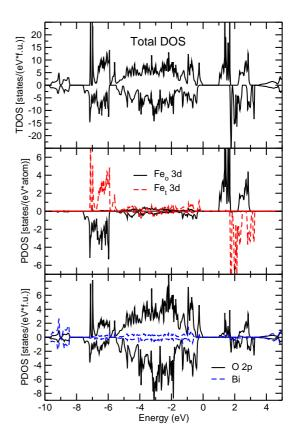


FIG. 3: (color online). The total and partial density of states plot obtained in the LSDA+U calculation for the magnetic configuration, where all Fe_t and Fe_o are antiferromagnetically ordered. The positive (negative) values correspond to the spin up (down). The Fermi energy is in zero.

other magnetic structures is quite similar. The top of the valence band is mostly defined by the O 2p states, while the bottom of the conduction band is formed by the Fe 3d (spin minority) states. So that Bi₂Fe₄O₉ must be classified as a charge transfer insulator. [15] The band gap varies from 0.97 eV to 1.28 eV depending on the magnetic configuration under consideration. The values of the spin moments are slightly reduced from 5 μ_B expected for the Fe³⁺ ions with S = 5/2 due to the hybridization effects and equal 3.9-4.0 μ_B .

There are three different types of the exchange coupling in the ab plane according to our calculations (see Fig. 2). The largest is $J_4=73$ K for the pair of the tetrahedral Fe_t. There are also two $J_5=23$ K and two $J_3=36$ K both between the octahedral and tetrahedral Fe ions. The main mechanism for all of them is the superexchange via oxygen ion shared by two FeO₆₍₄₎ polyhedra. The values of these three exchange constants are different because of the quite different geometry of

the Fe-O-Fe bonds and the ligand polyhedra surrounding each Fe ion.

The exchange constant between two tetrahedral Fe $_t$ ions is the largest, because of the strong t_{2g}/t_{2g} exchange coupling. The t_{2g} orbitals are directed as much as possible to the oxygens in the tetrahedral case and three t_{2g} orbitals on each Fe $_t$ site take part in a strong superexchange with the 2p orbitals of a common O, via the 180° Fe-O-Fe bond. The direct calculation shows that $J_4^{t_{2g}/t_{2g}}=50$ K, whereas $J_4^{t_{2g}/e_g}=16$ K and $J_4^{e_g/e_g}=7$ K.

If the coordinate system is chosen in a way shown in Fig. 4, it's convenient to work not with the conventional p_x , p_y , and p_z orbitals, but with $p_\sigma = (p_x + p_y + p_z)/\sqrt{3}$, $p_1 = (p_x - p_y)/\sqrt{2}$, and $p_2 = (p_x + p_y - 2p_z)/\sqrt{6}$. Then the largest p-d hopping in the tetrahedra will be between p_σ and any of the t_{2g} orbitals (different $p-t_{2g}$ hopping matrix elements in the case of a regular tetrahedron are calculated in Tab. I with the use of the Slater-Koster parametrization [16]). Hence the largest contribution to the total exchange interaction between two tetrahedral Fe_t will be the superexchange via the p_σ orbital:

$$J_{tt}^{t_{2g}/p_{\sigma}/t_{2g}} \sim 9 \frac{(t_{p_{\sigma}t_{2g}}^{tet})^{2} (t_{p_{\sigma}t_{2g}}^{tet})^{2}}{U\Delta_{CT}^{2}}, \tag{2}$$

where Δ_{CT} is the charge transfer energy (energy of the excitation from the O 2p orbitals to the 3d shell of a transition metal ion, in our case, $\mathrm{Fe^{3+}}(d^5)\mathrm{O^{2-}}(2p^6) \rightarrow \mathrm{Fe^{2+}}(d^6)~\mathrm{O^{-}}(2p^5))$, [15] and $t_{p_\sigma t_{2g}}^{tet}$ is the hopping matrix element between p_σ and one of the t_{2g} orbitals in the FeO₄ tetrahedron. Factor 9 comes from the number of the different t_{2g} orbitals on each site. In the case of the t_{2g}/e_g exchange interaction this prefactor will be smaller, so are the hoppings integrals (there will be mostly $t_{pd\pi}$ hoppings, which are approximately two times smaller than $t_{pd\sigma}$ [17]).

It is interesting that Eq. (2) can be rewritten in a more useful form if one will use a basis of the trigonal-like [18] orbitals also for the 3d states, i.e. $a_{1g} = (d_{xy} + d_{yz} + d_{zx})/\sqrt{3}$, $t_1 = (d_{yz} - d_{zx})/\sqrt{2}$, and $t_2 = (d_{yz} + d_{zx} - 2d_{xy})/\sqrt{6}$. Then all t_{pd} hopping parameters will be zero except $t_{p_{\sigma}a_{1g}} = t_{pd\sigma}$, $t_{p_1t_1} = t_{p_2t_2} = -t_{pd\pi}/\sqrt{3}$ and there will be only two contributions to the exchange between the t_{2g} orbitals coming from the a_{1g} orbitals:

$$J_{tt}^{a_{1g}/p_{\sigma}/a_{1g}} \sim \frac{(t_{pd\sigma}^{tet})^4}{U\Delta_{CT}^2},\tag{3}$$

and from the t_1 and t_2 orbitals

$$J_{tt}^{t_1/p_\sigma/t_1} \sim \frac{2(t_{pd\pi}^{tet})^4}{9U\Delta_{CT}^2}.$$
 (4)

Using the estimation of the interatomic matrix elements [17] it's easy to find that the ratio

$$\frac{J_{tt}^{a_{1g}/p_{\sigma}/a_{1g}}}{J_{tt}^{t_1/p_{\sigma}/t_2}} \sim 100, \tag{5}$$

TABLE I: The values of the p-d hopping matrix elements (t_{pd}) between the d and p orbitals $(p_{\sigma} = (p_x + p_y + p_z)/\sqrt{3}, p_1 = (p_x - p_y)/\sqrt{2},$ and $p_2 = (p_x + p_y - 2p_z)/\sqrt{6})$ in the case of the regular MeO₄ tetrahedron using the Slater-Koster parametrization [16], if the coordinate system is chosen as shown in Fig. 4.

	p_{σ}	p_1	p_2
d_{xy}	$\frac{1}{\sqrt{3}}t_{pd\sigma}$	0	$\frac{\sqrt{2}}{3}t_{pd\pi}$
d_{yz}	$\frac{1}{\sqrt{3}}t_{pd\sigma}$	$\frac{-1}{\sqrt{6}}t_{pd\pi}$	$\frac{-1}{3\sqrt{2}}t_{pd\pi}$
d_{zx}	$\frac{1}{\sqrt{3}}t_{pd\sigma}$	$\frac{1}{\sqrt{6}}t_{pd\pi}$	$\frac{-1}{3\sqrt{2}}t_{pd\pi}$

so that one may think that in the case of the regular tetrahedra the t_{2g}/t_{2g} exchange with a good precision can be described solely by the superexchange between the a_{1g} orbitals via the p_{σ} orbital.

Since J_4 is considerably larger than other in-plane exchange couplings it fixes the directions of the spin moments on two out of three tetrahedral Fe sites, i.e. makes spins of these Fe ions antiparallel. The exchange constants J_3 and J_5 describing coupling between the octahedral Fe_o and tetrahedral Fe_t ions are noticeably smaller than J_4 for the pair of the tetrahedral Fe_t. There are two reasons for that.

First of all the angle of the Fe_t -O-Fe_o bond is far from 180° (the Fe_t-O-Fe_t bond angle is exactly 180°). If it was $\sim 180^{\circ}$ then the superexchange between the Fe_t t_{2g} and Fe_o e_g states via the O p_σ orbital would be of order of the t_{2g}/t_{2g} superexchange in the pair of the tetrahedral Fe_t ions (the number of active orbitals (two e_q orbitals) of the octahedral Fe_o will be smaller then in the tetrahedral case (three t_{2g} orbitals), but they will be directed exactly to the oxygens). However this is not the case. There are two types of the tetrahedron-octahedron bonds in Bi₂Fe₄O₉ structure: one with the Fe_t-O-Fe_o angle $\alpha_1 \sim 120^{\circ}$ and another with $\alpha_2 \sim 130^{\circ}$ (see Fig. 1). The first one provides exchange coupling J_5 , while the second – J_3 . Since $\alpha_{1,2}$ are far from both 180° and 90°, the t_{2g}/t_{2g} and t_{2g}/e_g superexchanges should be comparable. The direct calculation shows that for the 120° bond: $J_5^{t_{2g}/t_{2g}}$ =8 K and $J_5^{t_{2g}/e_g}$ =8 K, while for the 130° bond $J_3^{t_{2g}/t_{2g}}$ =13 K and $J_3^{t_{2g}/e_g}$ =15 K. Note, that the contribution coming from the e_g orbitals is surprisingly almost the same for these two exchange pairs: $J_5^{e_g/e_g} = 7 \text{ K}$ and $J_3^{e_g/e_g} = 8 \text{ K}$.

The second important difference between exchanges in the Fe_t–Fe_t and Fe_t–Fe_o pairs is in the Fe-O bond distance. In the case of two tetrahedral Fe_t ions both Fe_t-O bond distances are $d(Fe_t-O)=1.81$ Å. While for the Fe_t–Fe_o pair in the case of the bond angle $\alpha_1=120^\circ$ (J_5): $d(Fe_t-O)=1.91$ Å and $d(Fe_o-O)=2.03$ Å, while for $\alpha_2=130^\circ$ (J_3): $d(Fe_t-O)=1.85$ Å and $d(Fe_o-O)=1.97$ Å. The Fe_o-O bond distances are larger than Fe_t-O since the ionic radius of the Fe³⁺ is larger in the octahedral coordination than in tetrahedral ($R_{HS}^{IV}(Fe^{3+})=0.49$ Å while $R_{HS}^{VI}(Fe^{3+})=0.645$ Å). [19]

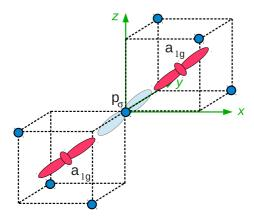


FIG. 4: (color online). The sketch illustrating the strongest exchange coupling between a_{1g} orbitals on two tetrahedral Fe_t ions via the p_{σ} (light blue color) orbital, directed to the centers of tetrahedra. Oxygen ions are blue balls.

It is rather complicated to find analytically the bond and angle dependence of all exchange constants due to the strongly distorted crystal structure and many active (magnetically) orbitals in ${\rm Bi}_2{\rm Fe}_4{\rm O}_9$. We performed such calculations for the t_{2g}/e_g contribution to the exchange coupling between the octahedral and tetrahedral Fe ions with the 130° and 120° Fe_t-O-Fe_o bonds angles. Within the 4th order of the perturbation theory and using approximations that as it was shown above the Fe_t-O hoppings occur only via the p_σ orbital and that they depend only on the Fe_t-O bond distance one may find that

$$J_{to}^{t_{2g}-e_g} \sim \sum_{i} \frac{(t_{p_{\sigma}a_{1g}}^{tet})^2 (t_{p_{\sigma}e_g^i}^{oct})^2}{U\Delta_{CT}^2} \sim \sum_{i} C(t_{p_{\sigma}e_g^i}^{oct})^2, \quad (6)$$

where i numerates the e_g orbitals of the octahedral Fe $_o$. The $t_{p_\sigma e_g^i}$ can be estimated using the Slater-Koster coefficients and atomic positions of the Fe and O ions. Then if one takes into account only the angle dependence of the hopping matrix elements $J_{to}^{t_{2g}/e_g}(130^\circ)/J_{to}^{t_{2g}/e_g}(120^\circ)=1.45$. The bond length dependence can be found using the Harrison parametrization of the pd hopping integrals $(t_{pd}\sim\frac{1}{r^{3.5}})$, [17] which gives $J_{to}^{t_{2g}/e_g}(130^\circ)/J_{to}^{t_{2g}/e_g}(120^\circ)=1.22$. Taking into account both mechanisms (the angle and bond length dependence) one finds that this ratio is ~ 1.8 , which agrees reasonably with the same ratio, obtained in the LSDA+U calculation, which equals 1.9.

Calculated exchange constants are in qualitative agreement with the estimations made in Ref. 7. All exchange constants in the ab plane are antiferromagnetic and the ratio of two tetrahedral-octahedral exchange constants $J_3/J_5 \approx 1.6$ (2.15 in Ref. 7). Because of the difference between J_3 and J_5 Bi₂Fe₄O₉ cannot be considered as a perfect realization of the Cairo pentagonal lattice, [7] but still the deviations are not so strong, and it makes sense to compare our situation with that of the ideal lattice.

There are only two exchange constants in the perfect version of this lattice J_4 and $J_3 = J_5$. The model study of the magnetic properties of the ideal Cairo pentagonal lattice shows that its ground state corresponds to the orthogonal spin order, if $J_3/J_4 < \sqrt{2}$. [1] According to our calculations both $J_5/J_4 \approx 0.32$ and $J_3/J_4 \approx 0.49$ are less than $\sqrt{2}$, and hence the ground state is also expected to be described by the orthogonal spin order, exactly as it was observed experimentally. [7]

There are two types of the exchange constants, which couple the octahedral Fe_o ions along the c axis. The first one, J_1 (Fe_o-Fe_o bond distance 2.90 Å), actually has to be considered as a part of the pentagonal lattice (see Fig. 2). This constant is antiferromagnetic and equals J_1 =10 K, almost a half of one of the in-plane exchanges (J_5). It brings additional (to pentagonal) frustration in the spin system, since there are four antiferromagnetic triangles linked with each pentagon, see Fig. 2. The second interplane exchange, J_2 =12 K (Fe_o-Fe_o bond distance 3.10 Å), is antiferromagnetic as well and couples different pentagonal planes with each other.

IV. CONCLUSIONS

In the present paper we carried out the band structure calculations of Bi₂Fe₄O₉ and found that it must be classified as a charge transfer insulator. The investigation of the exchange constants shows that this compound cannot be considered as a perfect realization of the Cairo pentagonal lattice. First of all there are two different exchange parameters between the tetrahedral and octahedral Fe ions. Second the interplanar exchange coupling additionally frustrates the system. The exchange constants along the c axis are not negligibly small and exceed 50% of one of the intraplanar exchange (J_5) . However, in spite of these findings Bi₂Fe₄O₉ still demonstrates nearly orthogonal spin order below T_N [7] in accordance with the results obtained in Ref. 1, where the study of the perfect Cairo pentagonal model was performed. This is due to the fact that both exchange parameters between the tetrahedral and octahedral Fe ions $(J_3 \text{ and } J_5)$ are much smaller than the magnetic coupling between the tetrahedral Fe sites (J_4) . Strong J_4 makes the spins on two out of three tetrahedral sites antiparallel, while the ratio between J_3 and J_5 define the angles between spin moments on the rest one tetrahedral and two octahedral Fe sites. The microscopic analysis shows that the largest contribution, ~ 70 %, to J_4 comes from the coupling between the t_{2q} orbitals on different sites. The deviations from the perfect Cairo pentagonal model are expected for more subtle characteristics such as e.g., low energy excitation spectra.

V. ACKNOWLEDGMENTS

The authors thank Prof. P. Radaelli, who drew our attention on this system. This work is supported by the Russian Foundation for Basic Research via RFFI-

13-02-00374, RFFI-13-02-00050, RFFI-12-02-31331, the Ministry of education and science of Russia (grants 12.740.11.0026, MK-3443.2013.2, 14.A18.21.0889). The part of the calculations were performed on the "Uran" cluster of the IMM UB RAS.

- I. Rousochatzakis, A. Läuchli, and R. Moessner, Physical Review B 85, 104415 (2012), ISSN 1098-0121, URL http://link.aps.org/doi/10.1103/PhysRevB.85.104415.
- [2] D. Shechtman. I. Blech. D. Gratias. Cahn. Physical Review Letters and J. 1951 ISSN 0031-9007, (1984),URL http://link.aps.org/doi/10.1103/PhysRevLett.53.1951.
- [3] A. M. Abakumov, D. Batuk, A. a. Tsirlin, C. Prescher, L. Dubrovinsky, D. V. Sheptyakov, W. Schnelle, J. Hadermann, and G. Van Tendeloo, Physical Review B 87, 024423 (2013), ISSN 1098-0121, URL http://link.aps.org/doi/10.1103/PhysRevB.87.024423.
- [4] a. K. Singh, S. D. Kaushik, B. Kumar, P. K. Mishra, Radaelli, Phys. Rev. A. Venimadhav, V. Siruguri, and S. Patnaik, Applied [14] A. Liechtenstein, V. Physics Letters 92, 132910 (2008), ISSN 00036951, URL V. Anisimov, Journa http://link.aip.org/link/APPLAB/v92/i13/p132910/s1&Agg=doials 36, 125 (1983).
- [5] A. Poghossian, H. Abovian, P. Avakian, S. Mkrtchian, and V. Haroutunian, Sensors and Actuators B: Chemical 4, 545 (1991), ISSN 09254005, URL http://dx.doi.org/10.1016/0925-4005(91)80167-I.
- [6] A. G. Tutov, I. E. Mylnikova, N. N. Parfenova, V. A. Bokov, and S. A. Kizhaev, Sov. Phys. Solid State 6, 963 (1964).
- [7] E. Ressouche, V. Simonet, B. Canals, M. Gospodinov, and V. Skumryev, Physical Review Letters 103, 267204 (2009), ISSN 0031-9007, URL http://link.aps.org/doi/10.1103/PhysRevLett.103.267204.
- [8] K. Momma and F. Izumi, J. Appl. Crystallogr. 44, 1272 (2011).
- [9] O. K. Andersen and O. Jepsen, Phys. Rev. Lett. 53, 2571 (1984), URL

- http://link.aps.org/doi/10.1103/PhysRevLett.53.2571.
- [10] U. von Barth and L. Hedin, Journal of Physics
 C: Solid State Physics 5, 1629 (1972), URL http://iopscience.iop.org/0022-3719/5/13/012.
- [11] V. Anisimov, F. Aryasetiawan, and A. Lichtenstein, J. Phys.: Condens. Matter 9, 767 (1997), URL http://iopscience.iop.org/0953-8984/9/4/002.
- [12] S. V. Streltsov and N. A. Skorikov, Phys. Rev. B 83, 214407 (2011), ISSN 1098-0121, URL http://link.aps.org/doi/10.1103/PhysRevB.83.214407.
- [13] A. J. Hearmon, F. Fabrizi, L. C. Chapon, R. D. Johnson, D. Prabhakaran, S. V. Streltsov, P. J. Brown, and P. G. Radaelli, Phys. Rev. Lett. 108, 237201 (2012).
- [14] A. Liechtenstein, V. Gubanov, M. Katsnelson, and V. Anisimov, Journal of Magnetism and Magnetic Mateagg=doials 36, 125 (1983).
- [15] J. Zaanen, G. Sawatzky, and J. Allen, Physical Review Letters 55, 418 (1985), ISSN 0031-9007, URL http://link.aps.org/doi/10.1103/PhysRevLett.55.418.
- [16] J. C. Slater and G. F. Koster, Phys. Rev. 94, 1498 (1954), URL http://prola.aps.org/abstract/PR/v94/i6/p1498_1.
- [17] W. Harrison, Elementary Electronic Structure (World Scientific, Singapore, 1999).
- [18] These are not true trigonal orbitals, which are defined in the chosen coordinate system as $\phi = \frac{1}{\sqrt{3}}(xy + e^{i\frac{2\pi}{3}n}xz + e^{-i\frac{2\pi}{3}n}yz)$, with n = 0 corresponding to a_{1g} and n = 1, -1 to e_q^{π} .
- [19] R. D. Shannon, Acta Crystallographica Section A 32, 751 (1976).