EUROPEAN ORGANIZATION FOR NUCLEAR RESEARCH (CERN)



CERN-PH-EP-2013-125 LHCb-PAPER-2013-031 July, 23 2013

Studies of the decays $B^+ \to p \overline{p} h^+$ and observation of $B^+ \to \overline{\Lambda}(1520) p$

The LHCb collaboration

Abstract

Dynamics and direct CP violation in three-body charmless decays of charged B mesons to a proton, an antiproton and a light meson (pion or kaon) are studied using data, corresponding to an integrated luminosity of 1.0 fb^{-1} , collected by the LHCb experiment in pp collisions at a center-of-mass energy of 7 TeV. Production spectra are determined as a function of Dalitz-plot and helicity variables. The forward-backward asymmetry of the light meson in the $p\bar{p}$ rest frame is measured. No significant CP asymmetry in $B^+ \to p\bar{p}K^+$ decay is found in any region of the Dalitz plane. We present the first observation of the decay $B^+ \to \bar{A}(1520)(\to K^+\bar{p})p$ near the $K^+\bar{p}$ threshold and measure $\mathcal{B}(B^+ \to \bar{A}(1520)p) =$ $(3.9^{+1.0}_{-0.9} \text{ (stat)} \pm 0.1 \text{ (syst)} \pm 0.3 \text{ (BF)}) \times 10^{-7}$, where BF denotes the uncertainty on secondary branching fractions.

Submitted to Phys. Rev. D

© CERN on behalf of the LHCb collaboration, license CC-BY-3.0.

LHCb collaboration

R. Aaij⁴⁰, B. Adeva³⁶, M. Adinolfi⁴⁵, C. Adrover⁶, A. Affolder⁵¹, Z. Ajaltouni⁵, J. Albrecht⁹, F. Alessio³⁷, M. Alexander⁵⁰, S. Ali⁴⁰, G. Alkhazov²⁹, P. Alvarez Cartelle³⁶, A.A. Alves Jr^{24,37}, S. Amato², S. Amerio²¹, Y. Amhis⁷, L. Anderlini^{17, f}, J. Anderson³⁹, R. Andreassen⁵⁶, J.E. Andrews⁵⁷, R.B. Appleby⁵³, O. Aquines Gutierrez¹⁰, F. Archilli¹⁸, A. Artamonov³⁴, M. Artuso⁵⁸, E. Aslanides⁶, G. Auriemma^{24,m}, M. Baalouch⁵, S. Bachmann¹¹, J.J. Back⁴⁷, C. Baesso⁵⁹, V. Balagura³⁰, W. Baldini¹⁶, R.J. Barlow⁵³, C. Barschel³⁷, S. Barsuk⁷, W. Barter⁴⁶, Th. Bauer⁴⁰, A. Bay³⁸, J. Beddow⁵⁰, F. Bedeschi²², I. Bediaga¹, S. Belogurov³⁰, K. Belous³⁴, I. Belyaev³⁰, E. Ben-Haim⁸, G. Bencivenni¹⁸, S. Benson⁴⁹, J. Benton⁴⁵, A. Berezhnoy³¹, R. Bernet³⁹, M.-O. Bettler⁴⁶, M. van Beuzekom⁴⁰, A. Bien¹¹, S. Bifani⁴⁴, T. Bird⁵³, A. Bizzeti^{17,h}, P.M. Bjørnstad⁵³, T. Blake³⁷, F. Blanc³⁸, J. Blouw¹¹, S. Blusk⁵⁸, V. Bocci²⁴, A. Bondar³³, N. Bondar²⁹, W. Bonivento¹⁵, S. Borghi⁵³, A. Borgia⁵⁸, T.J.V. Bowcock⁵¹, E. Bowen³⁹, C. Bozzi¹⁶, T. Brambach⁹, J. van den Brand⁴¹, J. Bressieux³⁸, D. Brett⁵³, M. Britsch¹⁰, T. Britton⁵⁸, N.H. Brook⁴⁵, H. Brown⁵¹, I. Burducea²⁸, A. Bursche³⁹, G. Busetto^{21,q}, J. Buytaert³⁷, S. Cadeddu¹⁵, O. Callot⁷, M. Calvi^{20,j}, M. Calvo Gomez^{35,n}, A. Camboni³⁵, P. Campana^{18,37}, D. Campora Perez³⁷, A. Carbone^{14,c}, G. Carboni^{23,k}, R. Cardinale^{19,i}, A. Cardini¹⁵, H. Carranza-Mejia⁴⁹, L. Carson⁵², K. Carvalho Akiba², G. Casse⁵¹, L. Castillo Garcia³⁷, M. Cattaneo³⁷, Ch. Cauet⁹, R. Cenci⁵⁷, M. Charles⁵⁴, Ph. Charpentier³⁷, P. Chen^{3,38}, N. Chiapolini³⁹, M. Chrzaszcz²⁵, K. Ciba³⁷, X. Cid Vidal³⁷, G. Ciezarek⁵², P.E.L. Clarke⁴⁹, M. Clemencic³⁷, H.V. Cliff⁴⁶, J. Closier³⁷, C. Coca²⁸, V. Coco⁴⁰, J. Cogan⁶, E. Cogneras⁵, P. Collins³⁷, A. Comerma-Montells³⁵, A. Contu^{15,37}, A. Cook⁴⁵, M. Coombes⁴⁵, S. Coquereau⁸, G. Corti³⁷, B. Couturier³⁷, G.A. Cowan⁴⁹, D.C. Craik⁴⁷, S. Cunliffe⁵², R. Currie⁴⁹, C. D'Ambrosio³⁷, P. David⁸, P.N.Y. David⁴⁰, A. Davis⁵⁶, I. De Bonis⁴, K. De Bruyn⁴⁰, S. De Capua⁵³, M. De Cian¹¹, J.M. De Miranda¹, L. De Paula², W. De Silva⁵⁶, P. De Simone¹⁸, D. Decamp⁴, M. Deckenhoff⁹, L. Del Buono⁸, N. Déléage⁴, D. Derkach⁵⁴, O. Deschamps⁵, F. Dettori⁴¹, A. Di Canto¹¹, H. Dijkstra³⁷, M. Dogaru²⁸, S. Donleavy⁵¹, F. Dordei¹¹, A. Dosil Suárez³⁶, D. Dossett⁴⁷, A. Dovbnya⁴², F. Dupertuis³⁸, P. Durante³⁷, R. Dzhelyadin³⁴, A. Dziurda²⁵, A. Dzyuba²⁹, S. Easo⁴⁸, U. Egede⁵², V. Egorychev³⁰, S. Eidelman³³, D. van Eijk⁴⁰, S. Eisenhardt⁴⁹, U. Eitschberger⁹, R. Ekelhof⁹ L. Eklund^{50,37}, I. El Rifai⁵, Ch. Elsasser³⁹, A. Falabella^{14,e}, C. Färber¹¹, G. Fardell⁴⁹, C. Farinelli⁴⁰, S. Farry⁵¹, D. Ferguson⁴⁹, V. Fernandez Albor³⁶, F. Ferreira Rodrigues¹, M. Ferro-Luzzi³⁷, S. Filippov³², M. Fiore¹⁶, C. Fitzpatrick³⁷, M. Fontana¹⁰, F. Fontanelli^{19,i}, R. Forty³⁷, O. Francisco², M. Frank³⁷, C. Frei³⁷, M. Frosini^{17, f}, S. Furcas²⁰, E. Furfaro^{23, k}, A. Gallas Torreira³⁶, D. Galli^{14, c}, M. Gandelman², P. Gandini⁵⁸, Y. Gao³, J. Garofoli⁵⁸, P. Garosi⁵³, J. Garra Tico⁴⁶, L. Garrido³⁵, C. Gaspar³⁷, R. Gauld⁵⁴, E. Gersabeck¹¹, M. Gersabeck⁵³, T. Gershon^{47,37}, Ph. Ghez⁴, V. Gibson⁴⁶, L. Giubega²⁸, V.V. Gligorov³⁷, C. Göbel⁵⁹, D. Golubkov³⁰, A. Golutvin^{52,30,37}, A. Gomes², P. Gorbounov^{30,37}, H. Gordon³⁷, C. Gotti²⁰, M. Grabalosa Gándara⁵, R. Graciani Diaz³⁵, L.A. Granado Cardoso³⁷, E. Graugés³⁵, G. Graziani¹⁷, A. Grecu²⁸, E. Greening⁵⁴, S. Gregson⁴⁶, P. Griffith⁴⁴, O. Grünberg⁶⁰, B. Gui⁵⁸, E. Gushchin³², Yu. Guz^{34,37}, T. Gys³⁷, C. Hadjivasiliou⁵⁸, G. Haefeli³⁸, C. Haen³⁷, S.C. Haines⁴⁶, S. Hall⁵², B. Hamilton⁵⁷, T. Hampson⁴⁵, S. Hansmann-Menzemer¹¹, N. Harnew⁵⁴, S.C. Haines⁴⁵, S. Hall⁴⁷, B. Hamilton⁴⁷, T. Hainpson⁴, S. Halsmann-Menzemer⁴⁵, N. Harnew⁴⁵, J. Harrison⁵³, T. Hartmann⁶⁰, J. He³⁷, T. Head³⁷, V. Heijne⁴⁰, K. Hennessy⁵¹, P. Henrard⁵, J.A. Hernando Morata³⁶, E. van Herwijnen³⁷, A. Hicheur¹, E. Hicks⁵¹, D. Hill⁵⁴, ⁴⁰, P. Henrard⁵, J.A. Hernando Morata⁴⁰, E. van Herwijnen³⁷, A. Hicheur¹, E. Hicks⁵¹, D. Hill⁵⁴, ⁴⁰, ⁴⁰, ⁴⁰, ⁴⁰, ⁵¹, ⁴⁰, ⁵¹, ⁵¹ M. Hoballah⁵, C. Hombach⁵³, P. Hopchev⁴, W. Hulsbergen⁴⁰, P. Hunt⁵⁴, T. Huse⁵¹, N. Hussain⁵⁴, D. Hutchcroft⁵¹, D. Hynds⁵⁰, V. Iakovenko⁴³, M. Idzik²⁶, P. Ilten¹², R. Jacobsson³⁷, A. Jaeger¹¹, E. Jans⁴⁰, P. Jaton³⁸, A. Jawahery⁵⁷, F. Jing³, M. John⁵⁴, D. Johnson⁵⁴, C.R. Jones⁴⁶, C. Joram³⁷, B. Jost³⁷, M. Kaballo⁹, S. Kandybei⁴², W. Kanso⁶, M. Karacson³⁷, T.M. Karbach³⁷, I.R. Kenyon⁴⁴, T. Ketel⁴¹, A. Keune³⁸, B. Khanji²⁰, O. Kochebina⁷, I. Komarov³⁸, R.F. Koopman⁴¹, P. Koppenburg⁴⁰, M. Korolev³¹, A. Kozlinskiy⁴⁰, L. Kravchuk³², K. Kreplin¹¹, M. Kreps⁴⁷, G. Krocker¹¹, P. Krokovny³³, F. Kruse⁹, M. Kucharczyk^{20,25,j}, V. Kudryavtsev³³, T. Kvaratskheliya^{30,37}, V.N. La Thi³⁸, D. Lacarrere³⁷, G. Lafferty⁵³, A. Lai¹⁵, D. Lambert⁴⁹, R.W. Lambert⁴¹, E. Lanciotti³⁷, G. Lanfranchi¹⁸, C. Langenbruch³⁷, T. Latham⁴⁷, C. Lazzeroni⁴⁴, R. Le Gac⁶, J. van Leerdam⁴⁰, J.-P. Lees⁴, R. Lefèvre⁵, A. Leflat³¹, J. Lefrançois⁷, S. Leo²², O. Leroy⁶, T. Lesiak²⁵, B. Leverington¹¹, Y. Li³, L. Li Gioi⁵, M. Liles⁵¹, R. Lindner³⁷, C. Linn¹¹, B. Liu³, G. Liu³⁷, S. Lohn³⁷, I. Longstaff⁵⁰, J.H. Lopes², N. Lopez-March³⁸, H. Lu³, D. Lucchesi^{21,q}, J. Luisier³⁸, H. Luo⁴⁹, F. Machefert⁷, I.V. Machikhiliyan^{4,30}, F. Maciuc²⁸, O. Maev^{29,37}, S. Malde⁵⁴, G. Manca^{15,d}, G. Mancinelli⁶, J. Maratas⁵, U. Marconi¹⁴,
P. Marino^{22,s}, R. Märki³⁸, J. Marks¹¹, G. Martellotti²⁴, A. Martens⁸, A. Martín Sánchez⁷,
M. Martinelli⁴⁰, D. Martinez Santos⁴¹, D. Martins Tostes², A. Martynov³¹, A. Massafferri¹, R. Matev³⁷,
Z. Mathe³⁷, C. Matteuzzi²⁰, E. Maurice⁶, A. Mazurov^{16,32,37,e}, J. McCarthy⁴⁴, A. McNab⁵³, R. McNulty¹², B. McSkelly⁵¹, B. Meadows^{56,54}, F. Meier⁹, M. Meissner¹¹, M. Merk⁴⁰, D.A. Milanes⁸, M.-N. Minard⁴, J. Molina Rodriguez⁵⁹, S. Monteil⁵, D. Moran⁵³, P. Morawski²⁵, A. Mordà⁶, M.J. Morello^{22,s}, R. Mountain⁵⁸, I. Mous⁴⁰, F. Muheim⁴⁹, K. Müller³⁹, R. Muresan²⁸, B. Muryn²⁶, B. Muster³⁸, P. Naik⁴⁵, T. Nakada³⁸, R. Nandakumar⁴⁸, I. Nasteva¹, M. Needham⁴⁹, S. Neubert³⁷, N. Neufeld³⁷, A.D. Nguyen³⁸, T.D. Nguyen³⁸, C. Nguyen-Mau^{38,o}, M. Nicol⁷, V. Niess⁵, R. Niet⁹, N. Nikitin³¹, T. Nikodem¹¹, A. Nomerotski⁵⁴, A. Novoselov³⁴, A. Oblakowska-Mucha²⁶, V. Obraztsov³⁴, S. Oggero⁴⁰, S. Ogilvy⁵⁰, O. Okhrimenko⁴³, R. Oldeman^{15,d}, M. Orlandea²⁸, J.M. Otalora Goicochea², P. Owen⁵², A. Oyanguren³⁵, B.K. Pal⁵⁸, A. Palano^{13,b}, M. Palutan¹⁸, J. Panman³⁷, A. Papanestis⁴⁸, M. Pappagallo⁵⁰, C. Parkes⁵³, C.J. Parkinson⁵², G. Passaleva¹⁷, G.D. Patel⁵¹, M. Patel⁵², G.N. Patrick⁴⁸, C. Patrignani^{19,i}, C. Pavel-Nicorescu²⁸, A. Pazos Alvarez³⁶, A. Pellegrino⁴⁰, G. Penso^{24,l}, M. Pepe Altarelli³⁷, S. Perazzini^{14,c}, E. Perez Trigo³⁶, A. Pérez-Calero Yzquierdo³⁵, P. Perret⁵, M. Perrin-Terrin⁶, L. Pescatore⁴⁴, E. Pesen⁶¹, K. Petridis⁵², A. Petrolini^{19,i}, A. Phan⁵⁸, E. Picatoste Olloqui³⁵, B. Pietrzyk⁴, T. Pilař⁴⁷, D. Pinci²⁴, S. Playfer⁴⁹, M. Plo Casasus³⁶, F. Polci⁸, G. Polok²⁵, A. Poluektov^{47,33}, E. Polycarpo², A. Popov³⁴, D. Popov¹⁰, B. Popovici²⁸, C. Potterat³⁵, A. Powell⁵⁴, J. Prisciandaro³⁸, A. Pritchard⁵¹, C. Prouve⁷, V. Pugatch⁴³, A. Puig Navarro³⁸, G. Punzi^{22, r}, W. Qian⁴, J.H. Rademacker⁴⁵, B. Rakotomiaramanana³⁸, M.S. Rangel², I. Raniuk⁴², N. Rauschmayr³⁷, G. Raven⁴¹, S. Redford⁵⁴, M.M. Reid⁴⁷, A.C. dos Reis¹, S. Ricciardi⁴⁸, A. Richards⁵², K. Rinnert⁵¹, V. Rives Molina³⁵, D.A. Roa Romero⁵, P. Robbe⁷, D.A. Roberts⁵⁷, E. Rodrigues⁵³, P. Rodriguez Perez³⁶, S. Roiser³⁷, V. Romanovsky³⁴, A. Romero Vidal³⁶, J. Rouvinet³⁸, T. Ruf³⁷, F. Ruffini²², H. Ruiz³⁵, P. Ruiz Valls³⁵, G. Sabatino^{24,k}, J.J. Saborido Silva³⁶, N. Sagidova²⁹, P. Sail⁵⁰, B. Saitta^{15,d}, V. Salustino Guimaraes², B. Sanmartin Sedes³⁶, M. Sannino^{19,i}, R. Santacesaria²⁴, C. Santamarina Rios³⁶, E. Santovetti^{23,k}, M. Sapunov⁶, A. Sarti^{18,l}, C. Satriano^{24,m}, A. Satta²³, M. Savrie^{16,e}, D. Savrina^{30,31}, P. Schaack⁵², M. Schiller⁴¹, H. Schindler³⁷, M. Schlupp⁹, M. Schmelling¹⁰, B. Schmidt³⁷, O. Schneider³⁸, A. Schopper³⁷, M.-H. Schune⁷, R. Schwemmer³⁷, B. Sciascia¹⁸, A. Sciubba²⁴, M. Seco³⁶, A. Semennikov³⁰, K. Senderowska²⁶, I. Sepp⁵², N. Serra³⁹, J. Serrano⁶, P. Seyfert¹¹, M. Shapkin³⁴, I. Shapoval^{16,42}, P. Shatalov³⁰, Y. Shcheglov²⁹, T. Shears^{51,37}, L. Shekhtman³³, O. Shevchenko⁴², V. Shevchenko³⁰, A. Shires⁹, R. Silva Coutinho⁴⁷, M. Sirendi⁴⁶, N. Skidmore⁴⁵, T. Skwarnicki⁵⁸, N.A. Smith⁵¹, E. Smith^{54,48}, J. Smith⁴⁶, M. Smith⁵³, M.D. Sokoloff⁵⁶, F.J.P. Soler⁵⁰, F. Soomro¹⁸, D. Souza⁴⁵, B. Souza De Paula², B. Spaan⁹, A. Sparkes⁴⁹, P. Spradlin⁵⁰, F. Stagni³⁷, S. Stahl¹¹, O. Steinkamp³⁹, S. Stevenson⁵⁴, S. Stoica²⁸, S. Stone⁵⁸, B. Storaci³⁹, M. Straticiuc²⁸, U. Straumann³⁹, V.K. Subbiah³⁷, L. Sun⁵⁶, S. Swientek⁹, V. Syropoulos⁴¹, M. Szczekowski²⁷, P. Szczypka^{38,37}, T. Szumlak²⁶, S. T'Jampens⁴, M. Teklishyn⁷, E. Teodorescu²⁸, F. Teubert³⁷, C. Thomas⁵⁴, E. Thomas³⁷, J. van Tilburg¹¹, V. Tisserand⁴, M. Tobin³⁸, S. Tolk⁴¹, D. Tonelli³⁷, S. Topp-Joergensen⁵⁴, N. Torr⁵⁴, E. Tournefier^{4,52}, S. Tourneur³⁸, M.T. Tran³⁸, M. Tresch³⁹, A. Tsaregorodtsev⁶, P. Tsopelas⁴⁰, N. Tuning⁴⁰, M. Ubeda Garcia³⁷, A. Ukleja²⁷,
D. Urner⁵³, A. Ustyuzhanin^{52,p}, U. Uwer¹¹, V. Vagnoni¹⁴, G. Valenti¹⁴, A. Vallier⁷, M. Van Dijk⁴⁵,
R. Vazquez Gomez¹⁸, P. Vazquez Regueiro³⁶, C. Vázquez Sierra³⁶, S. Vecchi¹⁶, J.J. Velthuis⁴⁵, M. Veltri^{17,g}, G. Veneziano³⁸, M. Vesterinen³⁷, B. Viaud⁷, D. Vieira², X. Vilasis-Cardona^{35,n}, A. Vollhardt³⁹, D. Volyanskyy¹⁰, D. Voong⁴⁵, A. Vorobyev²⁹, V. Vorobyev³³, C. Voß⁶⁰, H. Voss¹⁰, R. Waldi⁶⁰, C. Wallace⁴⁷, R. Wallace¹², S. Wandernoth¹¹, J. Wang⁵⁸, D.R. Ward⁴⁶, N.K. Watson⁴⁴, A.D. Webber⁵³, D. Websdale⁵², M. Whitehead⁴⁷, J. Wicht³⁷, J. Wiechczynski²⁵, D. Wiedner¹¹, L. Wiggers⁴⁰, G. Wilkinson⁵⁴, M.P. Williams^{47,48}, M. Williams⁵⁵, F.F. Wilson⁴⁸, J. Wimberley⁵⁷ J. Wishahi⁹, M. Witek²⁵, S.A. Wotton⁴⁶, S. Wright⁴⁶, S. Wu³, K. Wyllie³⁷, Y. Xie^{49,37}, Z. Xing⁵⁸, Z. Yang³, R. Young⁴⁹, X. Yuan³, O. Yushchenko³⁴, M. Zangoli¹⁴, M. Zavertyaev^{10,a}, F. Zhang³, L. Zhang⁵⁸, W.C. Zhang¹², Y. Zhang³, A. Zhelezov¹¹, A. Zhokhov³⁰, L. Zhong³, A. Zvyagin³⁷.

¹Centro Brasileiro de Pesquisas Físicas (CBPF), Rio de Janeiro, Brazil

² Universidade Federal do Rio de Janeiro (UFRJ), Rio de Janeiro, Brazil

³Center for High Energy Physics, Tsinghua University, Beijing, China

⁴LAPP, Université de Savoie, CNRS/IN2P3, Annecy-Le-Vieux, France

⁵Clermont Université, Université Blaise Pascal, CNRS/IN2P3, LPC, Clermont-Ferrand, France

⁶CPPM, Aix-Marseille Université, CNRS/IN2P3, Marseille, France

⁷LAL, Université Paris-Sud, CNRS/IN2P3, Orsay, France

⁸LPNHE, Université Pierre et Marie Curie, Université Paris Diderot, CNRS/IN2P3, Paris, France

⁹Fakultät Physik, Technische Universität Dortmund, Dortmund, Germany

¹⁰ Max-Planck-Institut für Kernphysik (MPIK), Heidelberg, Germany

¹¹Physikalisches Institut, Ruprecht-Karls-Universität Heidelberg, Heidelberg, Germany

¹²School of Physics, University College Dublin, Dublin, Ireland

¹³Sezione INFN di Bari, Bari, Italy

¹⁴Sezione INFN di Bologna, Bologna, Italy

¹⁵Sezione INFN di Cagliari, Cagliari, Italy

¹⁶Sezione INFN di Ferrara, Ferrara, Italy

¹⁷Sezione INFN di Firenze, Firenze, Italy

¹⁸Laboratori Nazionali dell'INFN di Frascati, Frascati, Italy

¹⁹Sezione INFN di Genova, Genova, Italy

²⁰Sezione INFN di Milano Bicocca, Milano, Italy

²¹Sezione INFN di Padova, Padova, Italy

²²Sezione INFN di Pisa, Pisa, Italy

²³Sezione INFN di Roma Tor Vergata, Roma, Italy

²⁴Sezione INFN di Roma La Sapienza, Roma, Italy

²⁵Henryk Niewodniczanski Institute of Nuclear Physics Polish Academy of Sciences, Kraków, Poland

²⁶ AGH - University of Science and Technology, Faculty of Physics and Applied Computer Science, Kraków, Poland
 ²⁷ National Center for Nuclear Research (NCBJ), Warsaw, Poland

²⁸Horia Hulubei National Institute of Physics and Nuclear Engineering, Bucharest-Magurele, Romania

²⁹ Petersburg Nuclear Physics Institute (PNPI), Gatchina, Russia

³⁰Institute of Theoretical and Experimental Physics (ITEP), Moscow, Russia

³¹Institute of Nuclear Physics, Moscow State University (SINP MSU), Moscow, Russia

³²Institute for Nuclear Research of the Russian Academy of Sciences (INR RAN), Moscow, Russia

³³Budker Institute of Nuclear Physics (SB RAS) and Novosibirsk State University, Novosibirsk, Russia

³⁴Institute for High Energy Physics (IHEP), Protvino, Russia

³⁵ Universitat de Barcelona, Barcelona, Spain

³⁶ Universidad de Santiago de Compostela, Santiago de Compostela, Spain

³⁷European Organization for Nuclear Research (CERN), Geneva, Switzerland

³⁸ Ecole Polytechnique Fédérale de Lausanne (EPFL), Lausanne, Switzerland

³⁹ Physik-Institut, Universität Zürich, Zürich, Switzerland

⁴⁰Nikhef National Institute for Subatomic Physics, Amsterdam, The Netherlands

⁴¹Nikhef National Institute for Subatomic Physics and VU University Amsterdam, Amsterdam, The Netherlands

⁴²NSC Kharkiv Institute of Physics and Technology (NSC KIPT), Kharkiv, Ukraine

⁴³Institute for Nuclear Research of the National Academy of Sciences (KINR), Kyiv, Ukraine

⁴⁴ University of Birmingham, Birmingham, United Kingdom

⁴⁵H.H. Wills Physics Laboratory, University of Bristol, Bristol, United Kingdom

⁴⁶ Cavendish Laboratory, University of Cambridge, Cambridge, United Kingdom

⁴⁷ Department of Physics, University of Warwick, Coventry, United Kingdom

⁴⁸STFC Rutherford Appleton Laboratory, Didcot, United Kingdom

⁴⁹School of Physics and Astronomy, University of Edinburgh, Edinburgh, United Kingdom

⁵⁰ School of Physics and Astronomy, University of Glasgow, Glasgow, United Kingdom

⁵¹Oliver Lodge Laboratory, University of Liverpool, Liverpool, United Kingdom

⁵² Imperial College London, London, United Kingdom

⁵³School of Physics and Astronomy, University of Manchester, Manchester, United Kingdom

⁵⁴Department of Physics, University of Oxford, Oxford, United Kingdom

⁵⁵ Massachusetts Institute of Technology, Cambridge, MA, United States

⁵⁶ University of Cincinnati, Cincinnati, OH, United States

⁵⁷ University of Maryland, College Park, MD, United States

⁵⁸Syracuse University, Syracuse, NY, United States

⁵⁹ Pontifícia Universidade Católica do Rio de Janeiro (PUC-Rio), Rio de Janeiro, Brazil, associated to ²
 ⁶⁰ Institut für Physik, Universität Rostock, Rostock, Germany, associated to ¹¹
 ⁶¹ Celal Bayar University, Manisa, Turkey, associated to ³⁷

^aP.N. Lebedev Physical Institute, Russian Academy of Science (LPI RAS), Moscow, Russia

^b Università di Bari, Bari, Italy

^c Università di Bologna, Bologna, Italy

^d Università di Cagliari, Cagliari, Italy

^e Università di Ferrara, Ferrara, Italy

^f Università di Firenze, Firenze, Italy

^g Università di Urbino, Urbino, Italy

^h Università di Modena e Reggio Emilia, Modena, Italy

ⁱ Università di Genova, Genova, Italy

^j Università di Milano Bicocca, Milano, Italy

^k Università di Roma Tor Vergata, Roma, Italy

¹Università di Roma La Sapienza, Roma, Italy

^m Università della Basilicata, Potenza, Italy

ⁿLIFAELS, La Salle, Universitat Ramon Llull, Barcelona, Spain

^oHanoi University of Science, Hanoi, Viet Nam

^pInstitute of Physics and Technology, Moscow, Russia

^q Università di Padova, Padova, Italy

^r Università di Pisa, Pisa, Italy

^sScuola Normale Superiore, Pisa, Italy

1 Introduction

Evidence of inclusive direct CP violation in three-body charmless decays of B^+ mesons¹ has recently been found in the modes $B^+ \to K^+\pi^+\pi^-$, $B^+ \to K^+K^+K^-$, $B^+ \to \pi^+\pi^+\pi^-$, and $B^+ \to K^+K^-\pi^+$ [1, 2]. In addition, very large CP asymmetries were observed in the low K^+K^- and $\pi^+\pi^-$ mass regions, without clear connection to a resonance. The localization of the asymmetries and the correlation of the CP violation between the decays suggest that $\pi^+\pi^- \leftrightarrow K^+K^-$ rescattering may play an important role in the generation of the strong phase difference needed for such a violation to occur [3, 4]. Conservation of CPT symmetry imposes a constraint on the sum of the rates of final states with the same flavour quantum numbers, providing the possibility of entangled long-range effects contributing to the CP violating mechanism [5]. In contrast, $h^+h^- \leftrightarrow p\overline{p}$ ($h = \pi$ or K throughout the paper) rescattering is expected to be suppressed compared to $\pi^+\pi^- \leftrightarrow K^+K^-$, and thus is not expected to play an important role.

The leading quark-level diagrams for the modes $B^+ \to p\bar{p}h^+$ are shown in Fig. 1. The $B^+ \to p\bar{p}K^+$ mode is expected to be dominated by the $b \to s$ loop (penguin) transition while the mode $B^+ \to p\bar{p}\pi^+$ is likely to be dominated by the $b \to u$ tree decay, which is CKM suppressed compared to the former. Since the short distance dynamics are similar to that of the $B^+ \to h^+h^+h^-$ modes, a *CP* analysis of $B^+ \to p\bar{p}h^+$ decays could help to clarify the role of long-range scatterings in the *CP* asymmetries of $B^+ \to h^+h^+h^-$ decays.

First studies were performed at the *B* factories on the production and dynamics of $B^+ \to p\bar{p}h^+$ decays [6–8]. The results have shown a puzzling opposite behaviour of $B^+ \to p\bar{p}K^+$ and $B^+ \to p\bar{p}\pi^+$ decays in the asymmetric occupation of the Dalitz plane. Charmonium contributions to the $B^+ \to p\bar{p}K^+$ decay have been studied by LHCb [9]. This paper reports a detailed study of the dynamics of the $B^+ \to p\bar{p}h^+$ decays and a systematic search for *CP* violation, both inclusively and in regions of the Dalitz plane. The charmless region, defined for the invariant mass $m_{p\bar{p}} < 2.85 \text{ GeV}/c^2$, is of particular interest. The relevant observables are the differential production spectra of Dalitz-plot variables and the global charge asymmetry A_{CP} , defined as

$$A_{CP} = \frac{N(B^- \to f^-) - N(B^+ \to f^+)}{N(B^- \to f^-) + N(B^+ \to f^+)},$$
(1)

where $f^{\pm} = p\overline{p}h^{\pm}$. The mode $B^+ \to J/\psi (\to p\overline{p})K^+$ serves as a control channel. The first

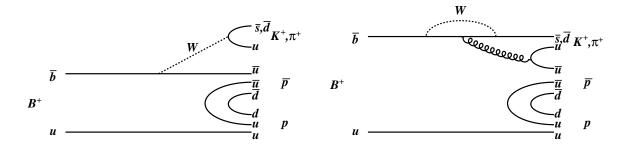


Figure 1: Leading tree and penguin diagrams for $B^+ \to p\overline{p}h^+$ decays.

¹Throughout the paper, the inclusion of charge conjugate processes is implied, except in the definition of CP asymmetries.

observation of the decay $B^+ \to \overline{\Lambda}(1520)p$ is presented. Its branching fraction is derived through the ratio of its yield to the measured yield of the $B^+ \to J/\psi (\to p\overline{p})K^+$ decay.

2 Detector and software

The LHCb detector [10] is a single-arm forward spectrometer covering the pseudorapidity range $2 < \eta < 5$, designed for the study of particles containing <u>or</u> quarks. The detector includes a high precision tracking system consisting of a silicon-strip vertex detector surrounding the *pp* interaction region, a large-area silicon-strip detector located upstream of a dipole magnet with a bending power of about 4 Tm, and three stations of silicon-strip detectors and straw drift tubes placed downstream. The combined tracking system has momentum resolution $\Delta p/p$ that varies from 0.4% at 5 GeV/*c* to 0.6% at 100 GeV/*c*, and impact parameter (IP) resolution of 20 µm for tracks with high transverse momentum. Charged hadrons are identified using two ring-imaging Cherenkov detectors (RICH) [11]. Photon, electron and hadron candidates are identified by a calorimeter system consisting of scintillating-pad and preshower detectors, an electromagnetic calorimeter. Muons are identified by a system composed of alternating layers of iron and multiwire proportional chambers.

The trigger [12] consists of a hardware stage, based on information from the calorimeter and muon systems, followed by a software stage which applies a full event reconstruction. Events triggered both on objects independent of the signal, and associated with the signal, are used. In the latter case, the transverse energy of the hadronic cluster is required to be at least 3.5 GeV. The software trigger requires a two-, three- or four-track secondary vertex with a large sum of the transverse momentum, $p_{\rm T}$, of the tracks and a significant displacement from all primary ppinteraction vertices. At least one track must have $p_{\rm T} > 1.7 \,\text{GeV}/c$, track fit χ^2 per degree of freedom less than 2, and an impact parameter χ^2 ($\chi^2_{\rm IP}$) with respect to any primary interaction greater than 16. The $\chi^2_{\rm IP}$ is defined as the difference between the χ^2 of the primary vertex reconstructed with and without the considered track. A multivariate algorithm is used to identify secondary vertices [13].

The simulated pp collisions are generated using PYTHIA 6.4 [14] with a specific LHCb configuration [15]. Decays of hadronic particles are described by EVTGEN [16] in which final state radiation is generated using PHOTOS [17]. The interaction of the generated particles with the detector and its response are implemented using the GEANT4 toolkit [18] as described in Ref. [19]. Non-resonant $B^+ \to p\bar{p}h^+$ events are simulated, uniformly distributed in phase space, to study the variation of efficiencies across the Dalitz plane, as well as resonant samples such as $B^+ \to J/\psi (\to p\bar{p})K^+, B^+ \to \eta_c (\to p\bar{p})K^+, B^+ \to \psi(2S)(\to p\bar{p})K^+, B^+ \to \bar{A}(1520)(\to K^+\bar{p})p$, and $B^+ \to J/\psi (\to p\bar{p})\pi^+$.

3 Signal reconstruction and determination

Candidate $B^+ \to p\bar{p}h^+$ decays are formed by combining three charged tracks, with appropriate mass assignments. The tracks are required to satisfy track fit quality criteria and a set of loose selection requirements on their momenta, transverse momenta, $\chi^2_{\rm IP}$, and distance of closest approach between any pair of tracks. The requirement on the momentum of the proton candidates, $p > 3 \,{\rm GeV}/c$, is larger than for the kaon and pion candidates, $p > 1.5 \,{\rm GeV}/c$. The B^+ candidates formed by the combinations are required to have $p_{\rm T} > 1.7 \,{\rm GeV}/c$ and $\chi^2_{\rm IP} < 10$. The distance

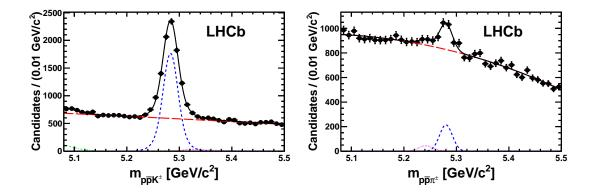


Figure 2: Invariant mass distributions of (left) $p\overline{p}K^+$ and (right) $p\overline{p}\pi^+$ candidates. The points with error bars represent data. The solid black line represents the total fit function. Blue dashed, purple dotted, red long-dashed and green dashed-dotted curves represent the signal, cross-feed, combinatorial background and partially reconstructed background, respectively.

between the decay vertex and the primary vertex is required to be greater than 3 mm, and the vector formed by the primary and decay vertices must align with the B^+ candidate momentum. Particle identification (PID) is applied to the proton, kaon and pion candidates, using combined subdetector information, the main separation power being provided by the RICH system. The PID efficiencies are derived from data calibration samples of kinematically identified pions, kaons and protons originating from the decays $D^{*+} \to D^0 (\to K^- \pi^+) \pi^+$ and $\Lambda \to p \pi^-$.

Signal and background are extracted using unbinned extended maximum likelihood fits to the mass of the $p\bar{p}h^+$ combinations. The $B^+ \to p\bar{p}K^+$ signal is modelled by a double Gaussian function. The combinatorial background is represented by a second-order polynomial function. A Gaussian function accounting for a partially reconstructed component from $B \to p\bar{p}K^*$ decays is used. A possible $p\bar{p}\pi^+$ cross-feed contribution is included in the fit and is found to be small. An asymmetric Gaussian function with power law tails is used to estimate the uncertainties related to the variation of the signal yield.

In the case of the $B^+ \to p\bar{p}\pi^+$ decay, the signal yield is smaller and the background is larger. The ranges of the signal and cross-feed parameters are constrained to the values obtained in the simulation within their uncertainties. The signal and the $p\bar{p}K^+$ cross-feed contribution are modelled with Gaussian functions. The combinatorial background is represented by a third-order polynomial function.

The $B^+ \to p\bar{p}h^+$ invariant mass spectra are shown in Fig. 2. The signal yields obtained from the fits are $N(p\bar{p}K^{\pm}) = 7029 \pm 139$ and $N(p\bar{p}\pi^{\pm}) = 656 \pm 70$, where the uncertainties are statistical only.

4 Dynamics of $B^+ \to p\overline{p}h^+$ decays

To probe the dynamics of the $B^+ \to p\bar{p}h^+$ decays, differential production spectra are derived as a function of $m_{p\bar{p}}$ and $\cos\theta_p$, where θ_p is the angle between the charged meson h and the opposite-sign baryon in the rest frame of the $p\bar{p}$ system. The $p\bar{p}h^+$ invariant mass is fitted in bins of the aforementioned variables and the signal yields are corrected for trigger, reconstruction and

Table 1: Fitted $B^+ \to p\overline{p}K^+$ signal yield, including the charmonium modes, efficiency and relative systematic uncertainty, in bins of $p\overline{p}$ invariant mass. The error on the efficiency includes all the sources of uncertainty.

$m_{p\overline{p}} [\text{GeV}/c^2]$	$B^+ \to p\overline{p}K^+$ yield	Efficiency (%)	Syst. (%)
< 2.85	3315 ± 83	$1.74{\pm}0.04$	2.9
< 2	446 ± 32	$1.80{\pm}0.08$	8.1
[2, 2.2]	1001 ± 42	$1.77 {\pm} 0.05$	4.4
[2.2, 2.4]	732 ± 39	$1.77 {\pm} 0.03$	4.0
[2.4, 2.6]	550 ± 35	$1.67 {\pm} 0.03$	3.4
[2.6, 2.85]	580 ± 34	$1.67 {\pm} 0.02$	2.9
[2.85, 3.15]	2768 ± 58	$1.61 {\pm} 0.02$	2.6
$\left[3.15, 3.3\right]$	125 ± 18	$1.57 {\pm} 0.03$	3.8
[3.3, 4]	585 ± 37	$1.47 {\pm} 0.01$	2.2
> 4	233 ± 32	$1.22{\pm}0.01$	2.3

Table 2: Fitted $B^+ \to p\bar{p}\pi^+$ signal yield, including the J/ψ mode, $B^+ \to p\bar{p}K^+$ cross-feed yield, signal efficiency, and relative systematic uncertainty in bins of $p\bar{p}$ invariant mass.

$m_{p\overline{p}} [\text{GeV}/c^2]$	$B^+ \to p \overline{p} \pi^+$ yield	$B^+ \to p \overline{p} K^+$ cross-feed	Efficiency (%)	Syst. (%)
< 2.85	564 ± 61	114 ± 62	$1.31 {\pm} 0.10$	7.6
< 2	140 ± 26	$64{\pm}26$	$1.34{\pm}0.15$	11
[2, 2.2]	261 ± 31	$10{\pm}29$	$1.30 {\pm} 0.10$	7.9
[2.2, 2.4]	95 ± 30	$0{\pm}39$	$1.33 {\pm} 0.09$	7.1
[2.4, 2.6]	48 ± 28	$14{\pm}30$	$1.35{\pm}0.09$	6.4
[2.6, 2.85]	21 ± 20	$35{\pm}23$	$1.26{\pm}0.07$	5.9
[2.85, 3.15]	72 ± 19	12 ± 18	$1.28 {\pm} 0.07$	5.5
[3.15, 3.3]	$19{\pm}11$	$0{\pm}3$	$1.24{\pm}0.08$	6.7
[3.3, 4]	0 ± 7	0 ± 23	$1.24{\pm}0.06$	4.7
> 4	23 ± 21	57 ± 23	$0.94{\pm}0.05$	4.9

selection efficiencies. They are estimated with simulated samples and corrected to account for discrepancies between data and simulation. The signal yields are determined with the fit models described in the previous section, but allowing the combinatorial background parameters to vary. The systematic uncertainties are determined for each bin and include uncertainties related to the PID correction, fit model, trigger efficiency, and the size of the simulated samples. The latter is evaluated from the differences between data and simulation as a function of the Dalitz-plot variables. No trigger-induced distortions are found.

Table 3: Yields, efficiencies and relative systematic uncertainties of the charmonium modes from the combined $(m_{p\bar{p}h^+}, m_{p\bar{p}})$ fits for the regions $m_{p\bar{p}} \in [2.85, 3.15]$ GeV/ c^2 (for both $B^+ \to p\bar{p}K^+$ and $B^+ \to p\bar{p}\pi^+$) and [3.60, 3.75] GeV/ c^2 (for $B^+ \to p\bar{p}K^+$).

Mode	Yield	Efficiency (%)	Syst. (%)
$B^+ \to J/\psi (\to p\overline{p}) K^+$	$1413 {\pm} 40$	$1.624{\pm}0.005$	1.8
$B^+ \to \eta_c (\to p\overline{p}) K^+$	722 ± 36	$1.660{\pm}0.005$	2.0
$B^+ \to \psi(2S) (\to p\overline{p}) K^+$	$132{\pm}16$	$1.475 {\pm} 0.011$	1.5
$B^+ \to J/\psi (\to p\overline{p})\pi^+$	59 ± 11	$1.328 {\pm} 0.011$	4.2

4.1 Invariant mass of the $p\overline{p}$ system

The yields and total efficiency for $B^+ \to p\bar{p}h^+$ in $m_{p\bar{p}}$ bins are shown in Tables 1 and 2. The charmonium contributions originate from the decays $B^+ \to J/\psi (\to p\bar{p})K^+$, $B^+ \to \eta_c (\to p\bar{p})K^+$ and $B^+ \to \psi(2S)(\to p\bar{p})K^+$ for the $B^+ \to p\bar{p}K^+$ mode, and $B^+ \to J/\psi (\to p\bar{p})\pi^+$ for the $B^+ \to p\bar{p}\pi^+$ mode. Before deriving the distributions, the charmonium contributions are unfolded by performing two dimensional extended unbinned maximum likelihood fits to the $p\bar{p}h^+$ and $p\bar{p}$ invariant masses. The J/ψ and $\psi(2S)$ resonances are modelled by Gaussian functions and the η_c resonance is modelled by a convolution of Breit-Wigner and Gaussian functions. The non-resonant $p\bar{p}$ component and the combinatorial background are modelled by polynomial shapes. Table 3 shows the yields of contributing charmonium modes. The results are consistent with those reported in Ref. [9].

After unfolding, the efficiency-corrected differential distributions are shown in Fig. 3. An enhancement is observed at low $p\bar{p}$ mass both for $B^+ \to p\bar{p}K^+$ and $B^+ \to p\bar{p}\pi^+$, with a more sharply peaked distribution for $B^+ \to p\bar{p}\pi^+$. This accumulation of events at low $m_{p\bar{p}}$ is a well known feature that has also been observed in different contexts such as $\Upsilon(1S) \to \gamma p\bar{p}$ [20], $J/\psi \to \gamma p\bar{p}$ [21] and $B^0 \to D^{(*)0}p\bar{p}$ [22] decays. It appears to be caused by proton-antiproton rescattering and is modulated by the particular kinematics of the decay from which the $p\bar{p}$ pair originates [23].

4.2 Invariant mass squared of the Kp system

The $B^+ \to p\bar{p}K^+$ signal yield as a function of the Dalitz-plot variable m_{Kp}^2 is considered, where Kp denotes the neutral combinations K^-p or $K^+\bar{p}$. Table 4 shows the yields and efficiencies, after the charmonium bands have been vetoed in the ranges $m_{p\bar{p}} \in [2.85, 3.15]$ GeV/ c^2 and [3.60, 3.75] GeV/ c^2 . The differential spectrum derived after efficiency correction is shown in Fig. 4. Contrary to the situation for $m_{p\bar{p}}$, the data distribution is in reasonable agreement with the uniform phase space distribution, with some discrepancies in the region $m_{Kp}^2 \in [4, 12]$ (GeV/ c^2)².

4.3 Helicity angle of the $p\overline{p}$ system

The $B^+ \to p\bar{p}h^+$ signal yields are considered as a function of $\cos \theta_p$. Tables 5 and 6 show the corresponding yields and efficiencies. The differential distributions are shown in Fig. 5.

The forward-backward asymmetries are derived by comparing the yields for $\cos \theta_p > 0$ and

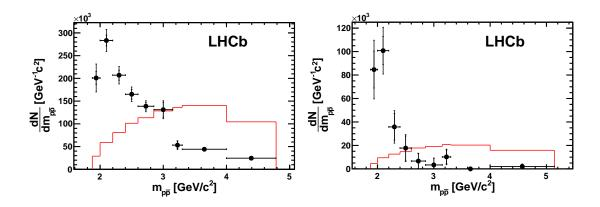


Figure 3: Efficiency-corrected differential yield as a function of $m_{p\bar{p}}$ for (left) $B^+ \to p\bar{p}K^+$ and (right) $B^+ \to p\bar{p}\pi^+$. The data points are shown with their statistical and total uncertainties. For comparison, the solid lines represent the expectations for a uniform phase space production, normalized to the efficiency-corrected area.

Table 4: Fitted $B^+ \to p\bar{p}K^+$ yields after subtracting the charmonium bands, efficiencies and relative systematic uncertainties in bins of Kp invariant mass squared.

$m_{Kp}^2 \left[({\rm GeV}/c^2)^2 \right]$	$B^+ \to p\overline{p}K^+$ yield	Efficiency (%)	Syst. (%)
< 4	454 ± 37	$1.40{\pm}0.02$	3.3
[4, 6]	522 ± 36	$1.43 {\pm} 0.02$	2.5
[6,8]	797 ± 37	$1.45 {\pm} 0.01$	2.6
[8, 10]	702 ± 42	$1.51{\pm}0.01$	2.6
[10, 12]	445 ± 32	$1.53 {\pm} 0.01$	2.8
[12, 14]	526 ± 34	$1.66 {\pm} 0.01$	2.8
[14, 16]	$338{\pm}29$	$1.67{\pm}0.02$	3.4
> 16	$305{\pm}28$	$1.66{\pm}0.02$	3.5

 $\cos \theta_p < 0$, accounting for the averaged efficiencies in each region

$$A_{\rm FB} = \frac{\frac{N_{\rm pos}}{\epsilon_{\rm pos}} - \frac{N_{\rm neg}}{\epsilon_{\rm neg}}}{\frac{N_{\rm pos}}{\epsilon_{\rm pos}} + \frac{N_{\rm neg}}{\epsilon_{\rm neg}}} = \frac{N_{\rm pos} - f N_{\rm neg}}{N_{\rm pos} + f N_{\rm neg}},\tag{2}$$

where $\epsilon_{\rm pos} = \epsilon(\cos\theta_p > 0)$ and $\epsilon_{\rm neg} = \epsilon(\cos\theta_p < 0)$ are the averaged efficiencies, $f = \epsilon_{\rm pos}/\epsilon_{\rm neg}$ and $N_{\rm pos} = N(\cos\theta_p > 0)$, $N_{\rm neg} = N(\cos\theta_p < 0)$. The values obtained are: $A_{\rm FB}(p\bar{p}K^+) = 0.370 \pm 0.018 \text{ (stat)} \pm 0.016 \text{ (syst)}$ and $A_{\rm FB}(p\bar{p}\pi^+) = -0.392 \pm 0.117 \text{ (stat)} \pm 0.015 \text{ (syst)}$.

A clear opposite angular correlation between $B^+ \to p\overline{p}K^+$ and $B^+ \to p\overline{p}\pi^+$ decays is observed; the light meson h tends to align with the opposite-sign baryon for $B^{\pm} \to p\overline{p}K^{\pm}$ while it aligns with the same-sign baryon for the $B^{\pm} \to p\overline{p}\pi^{\pm}$ mode. A quark level analysis suggests that the meson should align with the same-sign baryon, since the opposite-sign baryon has larger momentum, being formed by products from the decaying quark [24]. This is in agreement with the angular spectrum of $B^+ \to p\overline{p}\pi^+$ but not for $B^+ \to p\overline{p}K^+$ decays.

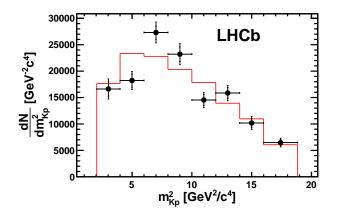


Figure 4: Efficiency-corrected differential yield as a function of m_{Kp}^2 for $B^+ \to p\overline{p}K^+$. The data points are shown with their statistical and total uncertainties. The solid line represents the expectation for a uniform phase space production, normalized to the efficiency-corrected area, for comparison.

Table 5: Fitted $B^+ \to p\bar{p}K^+$ yields, efficiencies and relative systematic uncertainties in bins of $\cos \theta_p$.

$\cos \theta_p$ range	$B^+ \to p\overline{p}K^+$ yield	Efficiency (%)	Syst. (%)
[-1, -0.75]	508 ± 34	$1.54{\pm}0.01$	2.7
[-0.75, -0.5]	497 ± 31	$1.51 {\pm} 0.02$	3.0
[-0.5, -0.25]	309 ± 27	$1.48 {\pm} 0.01$	2.9
[-0.25, 0]	381 ± 28	$1.49 {\pm} 0.01$	2.6
[0, 0.25]	$640 {\pm} 46$	$1.51{\pm}0.01$	2.9
[0.25, 0.5]	$799 {\pm} 42$	$1.52 {\pm} 0.01$	2.2
[0.5, 0.75]	$976 {\pm} 41$	$1.56{\pm}0.01$	2.8
[0.75, 1]	1346 ± 51	$1.55{\pm}0.01$	2.7

4.4 Dalitz plot

From the fits to the *B*-candidate invariant mass, shown in Fig. 2, signal weights are calculated with the *sPlot* technique [25] and are used to produce the signal Dalitz-plot distributions shown in Fig. 6. To ease the comparison, the $\cos \theta_p$ curves corresponding to the boundaries of the eight bins used to make the angular distributions in Fig. 5 are superimposed.

With the exception of the charmonium bands $(\eta_c, J/\psi, \psi(2S) \text{ for } B^+ \to p\overline{p}K^+, \text{ and } J/\psi$ for $B^+ \to p\overline{p}\pi^+$), the structure of the low $p\overline{p}$ mass enhancement is very different between $B^+ \to p\overline{p}K^+$ and $B^+ \to p\overline{p}\pi^+$. The $B^+ \to p\overline{p}K^+$ events are distributed in the middle and lower m_{Kp}^2 half, exhibiting a possible $p\overline{p}$ band structure near 4 GeV²/c⁴. An enhancement at low m_{Kp} is also observed and is caused to a large extent by a $\Lambda(1520)$ signal, as will be shown in the next section. The $B^+ \to p\overline{p}\pi^+$ events are mainly clustered in the upper $m_{\pi p}^2$ half, with also a

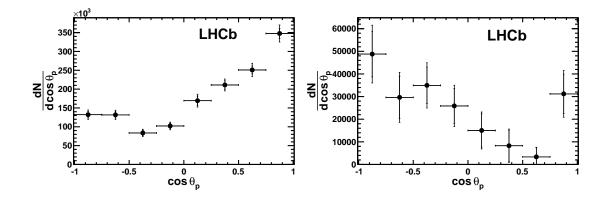


Figure 5: Efficiency-corrected differential yields as functions of $\cos \theta_p$ for (left) $B^+ \to p\overline{p}K^+$ and (right) $B^+ \to p\overline{p}\pi^+$ modes, after subtraction of the charmonium contributions. The data points are shown with their statistical and total uncertainties.

few events on the doubly-charged top diagonal $(p\pi)^{++}$ (near the $\cos \theta_p = -1$ boundary). These distributions of events are consistent with the angular distributions and asymmetries reported earlier.

5 Measurement of A_{CP} for $B^+ \to p\overline{p}K^+$ decays

The raw charge asymmetry is obtained by performing a simultaneous extended unbinned maximum likelihood fit to the B^- and B^+ samples. The B^{\pm} yields are defined as a function of the total yield N and the raw asymmetry, A_{raw} , by $N^{\mp} = N(1 \pm A_{\text{raw}})/2$.

The *CP* asymmetry is then derived after correcting for the B^{\pm} production asymmetry $A_{\rm P}(B^{\pm})$ and the kaon detection asymmetry $A_{\rm D}(K^{\pm})$

$$A_{CP} = A_{\rm raw} - A_{\rm P}(B^{\pm}) - A_{\rm D}(K^{\pm}).$$
(3)

Table 6: Fitted $B^+ \to p\bar{p}\pi^+$ signal yields, efficiencies and relative systematic uncertainties in bins of $\cos \theta_p$.

$\cos \theta_p$ range	$B^+ \to p \overline{p} \pi^+$ yield	Efficiency(%)	Syst. (%)
[-1, -0.75]	$150{\pm}31$	$1.23 {\pm} 0.02$	5.5
[-0.75, -0.5]	85 ± 27	$1.15 {\pm} 0.02$	5.5
[-0.5, -0.25]	104 ± 24	$1.19{\pm}0.02$	5.5
[-0.25, 0]	77 ± 23	$1.19{\pm}0.02$	5.5
[0, 0.25]	43 ± 21	$1.14{\pm}0.02$	5.5
[0.25, 0.5]	$24{\pm}20$	$1.16 {\pm} 0.02$	5.5
[0.5, 0.75]	$10{\pm}12$	$1.19{\pm}0.02$	5.5
[0.75, 1]	$93{\pm}26$	$1.19{\pm}0.02$	5.2

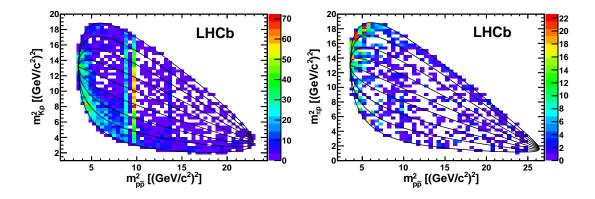


Figure 6: Signal weighted Dalitz-plot distributions for (left) $B^+ \to p\bar{p}K^+$ and (right) $B^+ \to p\bar{p}\pi^+$. Also shown are the iso-cos θ_p lines corresponding to the cos θ_p bin boundaries; cos $\theta_p = -1$ (+1) is the uppermost (lowermost) line. The distributions are not corrected for efficiency.

The correction $A_{\Delta} = A_{\rm P}(B^{\pm}) + A_{\rm D}(K^{\pm})$ is measured from data with the decay $B^{\pm} \to J/\psi (\to p\bar{p})K^{\pm}$ which is part of the data sample

$$A_{\Delta} = A_{\text{raw}}(J/\psi (\to p\overline{p})K^{\pm}) - A_{CP}(J/\psi K^{\pm}), \qquad (4)$$

where $A_{CP}(J/\psi K^{\pm}) = (1 \pm 7) \times 10^{-3}$ [26].

Another correction has been applied to account for the proton antiproton asymmetry, which exactly cancels for $J/\psi (\to p\bar{p})K^{\pm}$ but not necessarily in the full phase space of $p\bar{p}K^{\pm}$ events. This effect has been estimated in simulation studying the difference in the interactions of protons and antiprotons with the detector material between $J/\psi (\to p\bar{p})K^{\pm}$ and $p\bar{p}K^{\pm}$ events generated uniformly over phase space. We obtained a m_{Kp}^2 -dependent bias, up to 3% for the highest bin, for $A_{\rm raw}$.

To measure $A_{\rm raw}$ for charmonium modes, and in particular $J/\psi (\rightarrow p\bar{p})K^{\pm}$, a two dimensional $(m_B, m_{p\bar{p}})$ simultaneous fit to the B^+ and B^- samples is performed. The systematic uncertainties are estimated by varying the fit functions and splitting the data sample according to trigger requirements or magnet polarities, and recombining the results from the sub-samples. The procedure is applied to obtain a global value of A_{CP} as well as the variation of the asymmetry as a function of the Dalitz-plot variables. The results are: $A_{CP} = -0.022 \pm 0.031 \text{ (stat)} \pm 0.007 \text{ (syst)}$ for the full $p\bar{p}K^{\pm}$ spectrum, and $A_{CP} = -0.047 \pm 0.036 \text{ (stat)} \pm 0.007 \text{ (syst)}$ for the region $m_{p\bar{p}} < 2.85 \text{ GeV}/c^2$. Figure 7 shows the variation of A_{CP} as a function of the Dalitz-plot variables.

For the charmonium resonances, the values are: $A_{CP}(\eta_c K^{\pm}) = 0.046 \pm 0.057 \text{ (stat)} \pm 0.007 \text{ (syst)}$ and $A_{CP}(\psi(2S)K^{\pm}) = -0.002 \pm 0.123 \text{ (stat)} \pm 0.012 \text{ (syst)}$. All results indicate no significant CP asymmetries.

6 Observation of the $B^+ \to \overline{\Lambda}(1520)p$ decay

In the $p\overline{p}K^+$ spectrum, near the threshold of the neutral Kp combination, a peak in invariant mass at $1.52 \text{ GeV}/c^2$ is observed, as shown in Fig. 8, corresponding to the $\overline{u}\overline{ds}$ resonance $\overline{\Lambda}(1520)$.

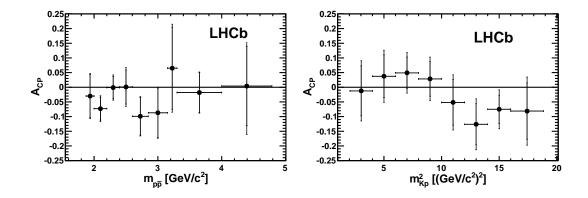


Figure 7: Distribution of A_{CP} for the Dalitz-plot projections on $m_{p\bar{p}}$ and m_{Kp}^2 for $B^{\pm} \to p\bar{p}K^{\pm}$ events. In the $m_{p\bar{p}}$ projection (left), the bin [2.85, 3.15] GeV/ c^2 contains only the value of the charmless $p\bar{p}K^{\pm}$ after subtraction of the η_c - J/ψ contribution. The m_{Kp}^2 projection (right) has been obtained after removing the charmonia bands.

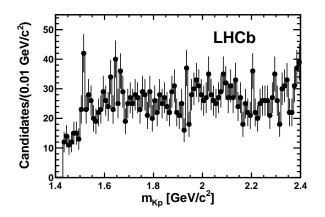


Figure 8: Invariant mass m_{Kp} for the $B^+ \to p\bar{p}K^+$ candidates near threshold.

The possible presence of higher $\overline{\Lambda}$ and $\overline{\Sigma}$ resonances may explain the enhancement in the range of [1.6, 1.7] GeV/ c^2 .

To identify the $\overline{\Lambda}(1520)$ signal, the B^+ signal is analyzed in the region $m_{Kp} \in [1.44, 1.585]$ GeV/ c^2 . Figure 9 shows the *B* signal weighted Kp invariant mass, and the expected $\overline{\Lambda}(1520)$ shape obtained from a model based on an asymmetric Breit-Wigner function derived from an EVTGEN [16] simulation of the decay $B^+ \to \overline{\Lambda}(1520)p$, convolved with a Gaussian resolution function, and a second-order polynomial function representing the tail of the non- $\overline{\Lambda}(1520) B^+ \to p\overline{p}K^+$ decays.

These shapes are then used in a two dimensional $(m_{p\bar{p}K^+}, m_{Kp})$ extended unbinned maximum likelihood fit to obtain the $B^+ \to \overline{\Lambda}(1520)p$ yield. The fit results in $N(B^+ \to \overline{\Lambda}(1520)p) = 47^{+12}_{-11}$ with a statistical significance of 5.3 standard deviations, obtained by comparing the likelihood at its maximum for the nominal fit and for the background-only hypothesis. Figure 10 shows the

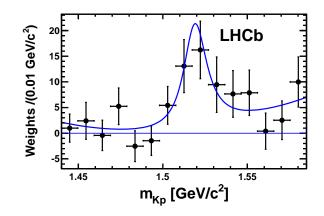


Figure 9: Fit to the B signal weighted m_{Kp} distribution.

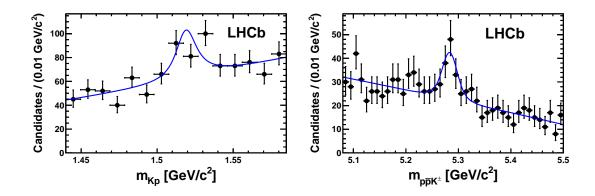


Figure 10: Projections of (left) m_{Kp} and (right) $m_{p\bar{p}K^+}$ of the two dimensional fit used to obtain the $B^+ \to \overline{A}(1520)p$ signal yield.

projections of the fit for the Kp and $p\overline{p}K^+$ invariant masses.

To test the robustness of the observation, different representations of the Kp background have been used, combining first or second order polynomials and a contribution modelled by a Breit-Wigner function, for which the mean (μ) and width (Γ) are allowed to vary within the known values of the $\Lambda(1600)$ baryon ($\mu \in [1.56, 1.7]$ GeV/ c^2 , $\Gamma \in [0.05, 0.25]$ GeV/ c^2). Fits in a wider m_{Kp} range were also considered. In all cases the yield was stable with a statistical significance similar to the nominal fit case.

The branching fraction for the decay $B^+ \to \overline{\Lambda}(1520)p$ is derived from the ratio

$$\frac{\mathcal{B}(B^+ \to \overline{\Lambda}(1520)(\to K^+\overline{p})p)}{\mathcal{B}(B^+ \to J/\psi \,(\to p\overline{p})K^+)} = \frac{N_{\Lambda(1520)\to Kp}}{N_{J/\psi\to p\overline{p}}} \times \frac{\epsilon_{J/\psi\to p\overline{p}}^{\text{gen}}}{\epsilon_{\Lambda(1520)\to Kp}^{\text{gen}}} \times \frac{\epsilon_{J/\psi\to p\overline{p}}^{\text{sel}}}{\epsilon_{\Lambda(1520)\to Kp}^{\text{sel}}},\tag{5}$$

where N_i is the yield of the decay chain i, ϵ^{gen} denotes the efficiency after geometrical acceptance and simulation requirements. The global selection efficiency ϵ^{sel} includes the reconstruction, the trigger, the offline selection, and the particle identification requirements. The ratio of branching

Table 7: Systematic uncertainties for the $\mathcal{B}(B^+ \to \overline{\Lambda}(1520)(\to K^+\overline{p})p)/\mathcal{B}(B^+ \to J/\psi (\to p\overline{p})K^+)$ branching fraction ratio. The total uncertainty is the sum in quadrature of the individual sources.

Source	Uncertainty (%)
Kp background	2.1
PID	1.7
Simulation sample size	0.5
Trigger	1.0
Total	2.9

fractions obtained is

$$\frac{\mathcal{B}(B^+ \to \Lambda(1520)(\to K^+\overline{p})p)}{\mathcal{B}(B^+ \to J/\psi \,(\to p\overline{p})K^+)} = 0.041^{+0.011}_{-0.010} \,(\text{stat}) \pm 0.001 \,(\text{syst}).$$

The systematic uncertainties include effects of the Kp background model, the particle identification, the limited simulation sample size, the uncertainties on the relative trigger efficiencies, and are summarized in Table 7. Convolving the systematic uncertainty with the statistical likelihood profile, the global significance is 5.1 standard deviations.

Using $\mathcal{B}(B^+ \to J/\psi K^+) = (1.016 \pm 0.033) \times 10^{-3}$, $\mathcal{B}(J/\psi \to p\overline{p}) = (2.17 \pm 0.07) \times 10^{-3}$ [26], and $\mathcal{B}(\Lambda(1520) \to K^-p) = 0.234 \pm 0.016$ [27], the branching fraction is

$$\mathcal{B}(B^+ \to \overline{\Lambda}(1520)p) = (3.9^{+1.0}_{-0.9} \text{ (stat)} \pm 0.1 \text{ (syst)} \pm 0.3 \text{ (BF)}) \times 10^{-7}.$$

The last error corresponds to the uncertainty on the secondary branching fractions. This result is in agreement with the upper limit set in Ref. [6], $\mathcal{B}(B^+ \to \overline{A}(1520)p) < 1.5 \times 10^{-6}$. Considering the separate B^{\pm} signals in the range $m_{Kp} \in [1.44, 1.585]$ GeV/ c^2 , the yields are

 $N(B^{-}) = 50 \pm 12$ and $N(B^{+}) = 27 \pm 11$.

7 Summary

Based on a data sample, corresponding to an integrated luminosity of 1.0 fb⁻¹, collected in 2011 by the LHCb experiment, an analysis of the three body $B^+ \to p\bar{p}h^+$ decays $(h = K \text{ or } \pi)$ has been performed. The dynamics of the decays has been probed using differential spectra of Dalitz-plot variables and signal-weighted Dalitz plots. The charmless $B^+ \to p\bar{p}K^+$ decay populates mainly the low $m_{p\bar{p}}^2$ and lower $m_{K^+\bar{p}}^2$ -half regions whereas the $B^+ \to p\bar{p}\pi^+$ decay has a similar enhancement at low $m_{p\bar{p}}^2$ but with an upper $m_{\pi^+\bar{p}}^2$ -half occupancy. From the occupation pattern of the Dalitz plots, it is likely that the $B^+ \to p\bar{p}K^+$ decay is primarily driven by $p\bar{p}$ rescattering with a secondary contribution from neutral Kp rescattering while the $B^+ \to p\bar{p}\pi^+$ decay is also dominated by $p\bar{p}$ rescattering but with a secondary contribution from doubly-charged $(p\pi)^{++}$ rescattering, along the lines of the rescattering amplitude analysis performed in Ref. [28]. This difference of behaviour is reflected in the values of the forward-backward asymmetry of the light meson in the $p\bar{p}$ rest frame

$$A_{\rm FB}(p\overline{p}K^+) = 0.370 \pm 0.018 \text{ (stat)} \pm 0.016 \text{ (syst)}, A_{\rm FB}(p\overline{p}\pi^+) = -0.392 \pm 0.117 \text{ (stat)} \pm 0.015 \text{ (syst)}.$$

CP asymmetries for the $B^+ \to p\overline{p}K^+$ decay have been measured and no significant deviation from zero observed: $A_{CP} = -0.047 \pm 0.036$ (stat) ± 0.007 (syst) for the charmless region $m_{p\overline{p}} < 2.85$ GeV/ c^2 , $A_{CP}(\eta_c K^{\pm}) = 0.046 \pm 0.057$ (stat) ± 0.007 (syst) and $A_{CP}(\psi(2S)K^{\pm}) =$ -0.002 ± 0.123 (stat) ± 0.012 (syst). These measurements are consistent with the current known values, $A_{CP}(B^{\pm} \to p\overline{p}K^{\pm}, m_{p\overline{p}} < 2.85$ GeV/ c^2) = -0.16 ± 0.07 [26], $A_{CP}(\eta_c K^{\pm}) =$ -0.16 ± 0.08 (stat) ± 0.02 (syst) [8], and $A_{CP}(\psi(2S)K^{\pm}) = -0.025 \pm 0.024$ [26]. The absence of any significant charge asymmetry, contrary to the situation for $B^+ \to h^+h^+h^-$ decays [1, 2], may be due to different long range behaviour. Final state interactions in the $B^+ \to p\overline{p}h^+$ case do not change the nature of the particles, such as $p\overline{p} \to p\overline{p}$ or $ph \to ph$, while $B^+ \to h^+h^+h^$ modes can be affected by $\pi^+\pi^- \leftrightarrow K^+K^-$ scattering.

Finally, the observation of the decay $B^+ \to \overline{\Lambda}(1520)p$ is reported, with the branching fraction

$$\mathcal{B}(B^+ \to \overline{\Lambda}(1520)p) = (3.9^{+1.0}_{-0.9} \text{ (stat)} \pm 0.1 \text{ (syst)} \pm 0.3 \text{ (BF)}) \times 10^{-7},$$

in agreement with the current existing upper limit [6].

Acknowledgements

We express our gratitude to our colleagues in the CERN accelerator departments for the excellent performance of the LHC. We thank the technical and administrative staff at the LHCb institutes. We acknowledge support from CERN and from the national agencies: CAPES, CNPq, FAPERJ and FINEP (Brazil); NSFC (China); CNRS/IN2P3 and Region Auvergne (France); BMBF, DFG, HGF and MPG (Germany); SFI (Ireland); INFN (Italy); FOM and NWO (The Netherlands); SCSR (Poland); MEN/IFA (Romania); MinES, Rosatom, RFBR and NRC "Kurchatov Institute" (Russia); MinECo, XuntaGal and GENCAT (Spain); SNSF and SER (Switzerland); NAS Ukraine (Ukraine); STFC (United Kingdom); NSF (USA). We also acknowledge the support received from the ERC under FP7. The Tier1 computing centres are supported by IN2P3 (France), KIT and BMBF (Germany), INFN (Italy), NWO and SURF (The Netherlands), PIC (Spain), GridPP (United Kingdom). We are thankful for the computing resources put at our disposal by Yandex LLC (Russia), as well as to the communities behind the multiple open source software packages that we depend on.

References

- [1] LHCb collaboration, Evidence for CP violation in $B \to KK\pi$ and $B \to \pi\pi\pi$ decays, LHCb-CONF-2012-028.
- [2] LHCb collaboration, R. Aaij *et al.*, *CP violation in the phase space of* $B^{\pm} \to K^{\pm}\pi^{+}\pi^{-}$ and $B^{\pm} \to K^{\pm}K^{+}K^{-}$, arXiv:1306.1246, submitted to Phys. Rev. Lett.
- [3] R. Marshak, Riazuddin, and C. Ryan, *Theory of weak interactions in particle physics*, Wiley-Interscience, New York, NY, USA, 1969.
- [4] L. Wolfenstein, Final state interactions and CP violation in weak decays, Phys. Rev. D43 (1991) 151.
- H. Y. Cheng, C. K. Chua, and A. Soni, Final state interactions in hadronic B decays, Phys. Rev. D71 (2005) 014030, arXiv:hep-ph/0409317.

- [6] BaBar collaboration, B. Aubert *et al.*, Measurement of the $B^+ \to p\bar{p}K^+$ branching fraction and study of the decay dynamics, Phys. Rev. **D72** (2005) 051101, arXiv:hep-ex/0507012.
- [7] BaBar collaboration, B. Aubert et al., Evidence for the B⁰ → pp̄K^{*0} and B⁺ → η_cK^{*+} decays and study of the decay dynamics of B meson decays into pp̄h final states, Phys. Rev. D76 (2007) 092004, arXiv:0707.1648.
- [8] Belle collaboration, J.-T. Wei *et al.*, Study of the decay mechanism for $B^+ \to p\bar{p}K^+$ and $B^+ \to p\bar{p}\pi^+$, Phys. Lett. B **659** (2008) 80, arXiv:0706.4167.
- [9] LHCb collaboration, R. Aaij et al., Measurements of the branching fractions of $B^+ \to p\bar{p}K^+$ decays, Eur. Phys. J. C73 (2013) 2462, arXiv:1303.7133.
- [10] LHCb collaboration, A. A. Alves Jr. et al., The LHCb detector at the LHC, JINST 3 (2008) S08005.
- [11] M. Adinolfi et al., Performance of the LHCb RICH detector at the LHC, Eur. Phys. J. C73 (2013) 2431, arXiv:1211.6759.
- [12] R. Aaij et al., The LHCb trigger and its performance, JINST 8 (2013) P04022, arXiv:1211.3055.
- [13] V. V. Gligorov and M. Williams, Efficient, reliable and fast high-level triggering using a bonsai boosted decision tree, JINST 8 (2013) P02013, arXiv:1210.6861.
- [14] T. Sjöstrand, S. Mrenna, and P. Skands, PYTHIA 6.4 physics and manual, JHEP 05 (2006) 026, arXiv:hep-ph/0603175.
- [15] I. Belyaev et al., Handling of the generation of primary events in GAUSS, the LHCb simulation framework, Nuclear Science Symposium Conference Record (NSS/MIC) IEEE (2010) 1155.
- [16] D. J. Lange, The EvtGen particle decay simulation package, Nucl. Instrum. Meth. A462 (2001) 152.
- [17] P. Golonka and Z. Was, PHOTOS Monte Carlo: a precision tool for QED corrections in Z and W decays, Eur. Phys. J. C45 (2006) 97, arXiv:hep-ph/0506026.
- [18] Geant4 collaboration, J. Allison et al., Geant4 developments and applications, IEEE Trans. Nucl. Sci. 53 (2006) 270; Geant4 collaboration, S. Agostinelli et al., Geant4: a simulation toolkit, Nucl. Instrum. Meth. A506 (2003) 250.
- [19] M. Clemencic et al., The LHCb simulation application, GAUSS: design, evolution and experience, J. Phys.: Conf. Ser. 331 (2011) 032023.
- [20] CLEO collaboration, S. B. Athar et al., Radiative decays of the Υ(1S) to a pair of charged hadrons, Phys. Rev. D73 (2006) 032001, arXiv:hep-ex/0510015.
- [21] BES collaboration, J. Z. Bai *et al.*, Observation of a near-threshold enhancement in the $p\bar{p}$ mass spectrum from radiative $J/\psi \rightarrow \gamma p\bar{p}$, Phys. Rev. Lett **91** (2003) 022001, arXiv:hep-ex/0303006.

- [22] BaBar collaboration, B. Aubert *et al.*, Measurements of the decays $B^0 \rightarrow \bar{D}^0 p\bar{p}$, $B^0 \rightarrow \bar{D}^{*0} p\bar{p}$, $B^0 \rightarrow D^- p\bar{p}\pi^+$ and $B^0 \rightarrow D^{*-} p\bar{p}\pi^+$, Phys. Rev. **D74** (2006) 051101, arXiv:hep-ex/0607039.
- [23] J. Haidenbauer et al., Near threshold $p\bar{p}$ enhancement in B and J/ψ decays, Phys. Rev. D74 (2006) 017501, arXiv:hep-ph/0605127.
- [24] H. Y. Cheng, Exclusive baryonic B decays circa 2005, Int. J. Mod. Phys. A21 (2006) 4209, arXiv:hep-ph/0603003.
- [25] M. Pivk and F. R. Le Diberder, sPlot: A statistical tool to unfold data distributions, Nucl. Instrum. Meth. A555 (2005) 356, arXiv:physics/0402083.
- [26] Particle Data Group, J. Beringer et al., Review of particle physics, Phys. Rev. D86 (2012) 010001.
- [27] F. W. Wieland *et al.*, Study of the reaction $\gamma p \rightarrow K^+ \Lambda(1520)$ at photon energies up to 2.65 GeV, Eur. Phys. J. A47 (2011) 47, erratum ibid: A47 (2011) 133, arXiv:1011.0822.
- [28] V. Laporta, Final state interaction enhancement effect on the near threshold $p\bar{p}$ system in the $B^{\pm} \rightarrow p\bar{p}\pi^{\pm}$ decay, Int. J. Mod. Phys. A22 (2007) 5401, arXiv:0707.2751.