

DIPOLE-LOADED MONOPOLE OPTIMIZED USING VSO, v.3

R. A. Formato

Consulting Engineer & Registered Patent Attorney
P.O. Box 1714
Harwich, MA 02645 USA
rf2@ieee.org

Abstract — A dipole-loaded monopole antenna is optimized for uniform hemispherical coverage using VSO, a new global search design and optimization algorithm. The antenna's performance is compared to genetic algorithm and hill-climber optimized loaded monopoles, and VSO is tested against two suites of benchmark functions and several other algorithms.

Keywords — Wire antenna, monopole, dipole, Very Simple Optimization, VSO, numerical optimization, optimization algorithm.

1. INTRODUCTION

This paper describes the design optimization of a dipole-loaded monopole using a new design and optimization (D&O) methodology, Very Simple Optimization (VSO). The prototype antenna was introduced by Altshuler [1], and its design subsequently refined using Genetic Algorithm (GA) optimization [2]. VSO is introduced as a new deterministic, elitist D&O methodology and tested against the dipole-loaded monopole problem and against two benchmark suites using several other algorithms. GA is fundamentally stochastic, and consequently produces a different antenna design every time it is run. Such uncertainty can be a significant impediment because there is no good way of knowing why any particular antenna design is different from others. It could be the result of changing the fitness function, or, what is more likely, due to GA's inherent randomness. The effects of different objective functions are best investigated using deterministic D&O algorithms like VSO because every run with the same setup returns the same results.

2. THE DIPOLE-LOADED MONOPOLE

The VSO-optimized loaded monopole is shown schematically in Figure 1. It comprises eight straight wire segments (the long wire parallel to the X-

axis consists of two separate wires along the $\pm X$ axes). Additional geometry details may be found in [2], Figure 1. All wires are perfectly electrically conducting (PEC), and the antenna is fed at its base against an infinite PEC ground in the plane $Z=0$ (X-Y plane).

VSO is reminiscent of stochastic Hill Climbing (private communication, Dr. Robert C. Green II, EE/CS, Univ. of Toledo) and consequently merits comparison to that algorithm as well as to GA. Therefore the loaded monopole also was optimized using SAHC, a hill climbing variant described in §4. Perspective views of the VSO, GA, and SAHC-optimized antennas appear in Figures 2(a-c), respectively (axis length 0.2 meter, frequency 299.8 MHz). While the VSO antenna is quite different from the GA and SAHC designs, whose geometries are similar, the radiation patterns of all three monopoles are quite similar as discussed below.

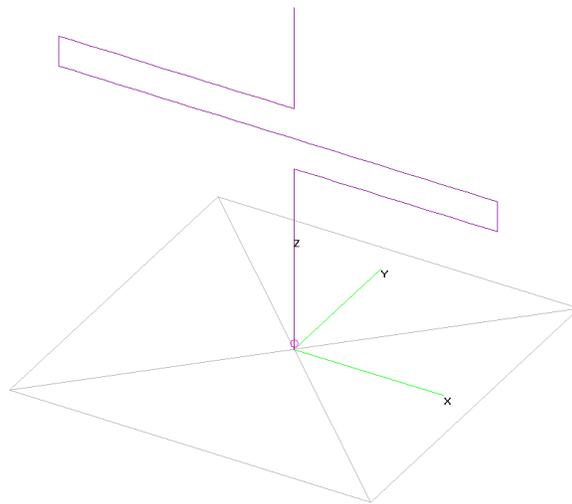


Figure 1. Geometry of VSO Dipole-Loaded Monopole.

The VSO/SAHC-optimized monopoles' performance was computed using the Numerical Electromagnetics Code version 4.2 double precision (NEC-4.2D) [3] as the optimizer's modeling engine. An earlier version of NEC was used in [2], and details of the GA setup can be found there. The design objective was a uniform hemispherical radiation pattern without regard to input impedance. The resulting NEC input files for the three optimized monopoles appear in Figures 3(a-c). The VSO/SAHC fitness

function (to be maximized) was $f(G) = \frac{1}{\sum (G(\theta, \phi) - G_{avg})}$ where $G(\theta, \phi)$ is the power gain as a function of the angles (θ, ϕ) in NEC's standard right-handed spherical polar coordinates. G_{avg} is the average gain over all calculation angles. Gain was computed at 5° increments in θ and 45° in ϕ . This fitness function minimizes the difference between the actual and average gains at each calculation point, which has the effect of smoothing the pattern.

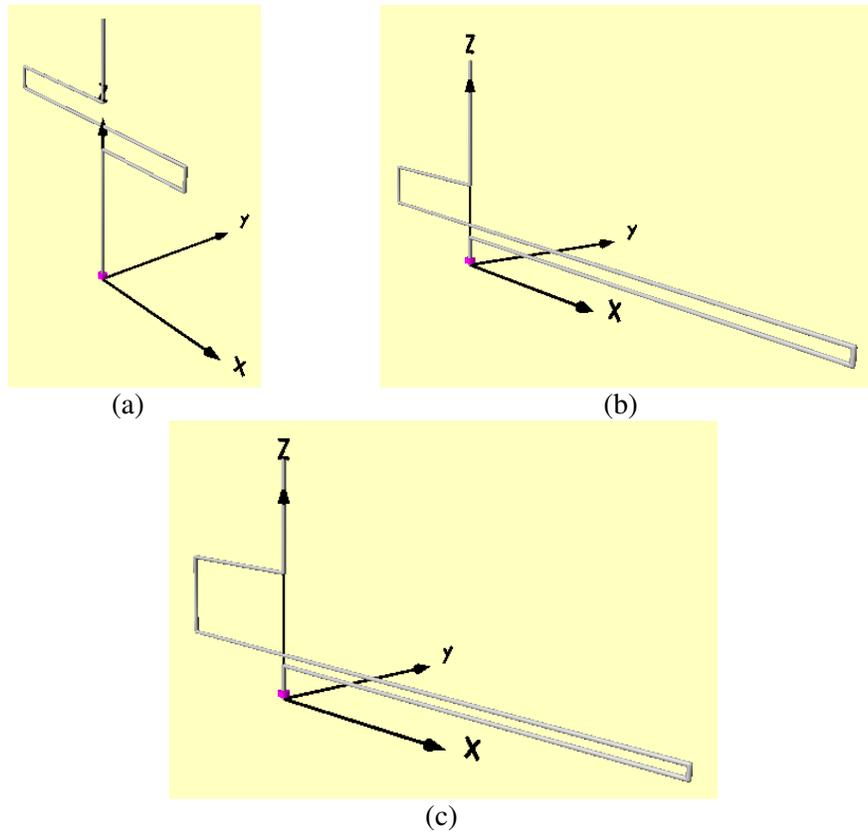


Figure 2. VSO, GA, and SAHC Optimized Dipole-Loaded Monopoles.

The antenna designer must specify a suitable objective (fitness) function, but doing so can be problematic [4]. What appears to be a perfectly reasonable function for achieving a desired balance between

various antenna performance measures may, in fact, be quite poor. Because stochastic D&O algorithms return different results on every run, there is no good way to test the effects of changing the fitness function, for example, by changing coefficient values or by combining parameters differently. In addition, unlike benchmark testing that uses purely analytical formulations, antenna design usually requires a stand-alone numerical modeling engine, in this case NEC, that often imposes long computation times thus making it even more difficult to evaluate the quality of a specific objective function. VSO addresses these issues.

The VSO/SAHC loaded monopole designs are compared to the GA-optimized monopole by using NEC-4.2D to compute the GA antenna's performance with the geometry data in Figure 3(b) (taken from Table 1 in [2]). Figures 4(a-c), respectively, show the VSO, GA, and SAHC-optimized radiation patterns (total power gain) in an azimuth plane containing the maximum gain, while Figure 5 provides three-dimensional (3-D) perspective views. All three antennas meet the performance objective of providing very uniform coverage of the upper hemisphere. The VSO's gain ranges from a minimum of 2.22 dBi to a maximum of 3.58 dBi (1.36 dB spread), while GA's is between 2.12 and 4.89 dBi (2.77 dB spread), and the corresponding SAHC values are 2.73 to 3.46 dBi (0.73 dB spread). The VSO monopole's gain is 1.41 dB more uniform than the GA's, but less uniform than the SAHC's by 0.68 dB. VSO required far fewer function evaluations than SAHC (8,600 vs. 183,120) because it is deterministic. Even though it was not included as a design objective, NEC outputs antenna input impedance, the VSO, GA and SAHC values, respectively, being $38.4 + j159.4 \Omega$, $298.4 + j755.3 \Omega$, and $70.2 + j215 \Omega$.

3. VERY SIMPLE OPTIMIZATION (VSO)

VSO is a new deterministic, iterative, elitist D&O algorithm based on a very simple idea, and it appears to work well for a wide range of functions. This section describes VSO and some benchmark test results. Many global search and optimization metaheuristics are drawn from Nature, prime examples being GA, Particle Swarm Optimization (PSO), Ant Colony Optimization (ACO), Synthetic Annealing (SA), and Biogeography Based Optimization (BBO) as representative metaheuristics. These algorithms are inherently stochastic because they "explore" a decision space in a random manner, just as "survival of the fittest" randomly improves a species, or just as bees or ants randomly search for

food, or as other natural processes seek minima, for example, energy level, or maxima, for example, a friendlier habitat. These approaches necessarily return different results on successive runs because some variables must be computed from a probability distribution and cannot be known in advance (true randomness is quite different from pseudo or quasirandomness; see, for example, [5]). VSO by contrast is entirely deterministic because it is purely geometrical in nature (although some measure of randomness can be included if the algorithm designer wishes).

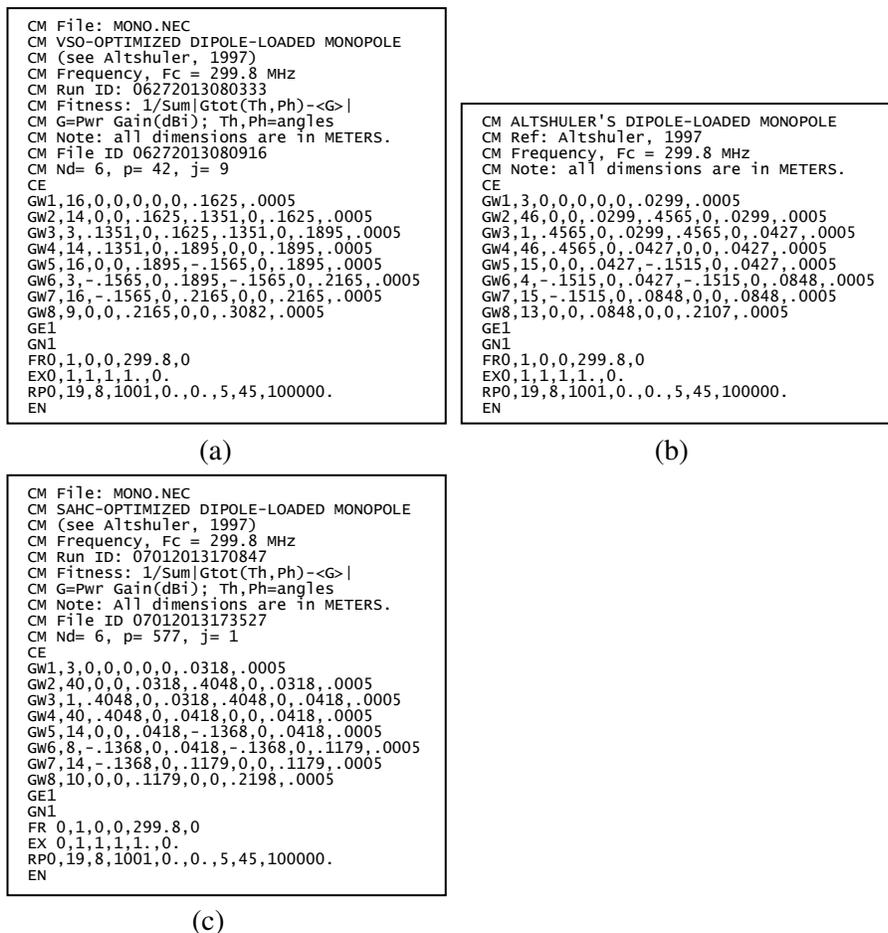


Figure 3. Optimized Monopole VSO, GA and SAHC NEC Input Files.

The basic idea underlying VSO is that at every iteration each sample point in the decision space (DS) is moved along a straight line towards the

point with the overall best fitness up to the previous iteration (which remains fixed). The best fitness can be a maximum or minimum (many algorithms perform minimization), but here VSO is used to maximize an objective function. The VSO algorithm is shown diagrammatically in Figure 6 (O is the coordinate system origin).

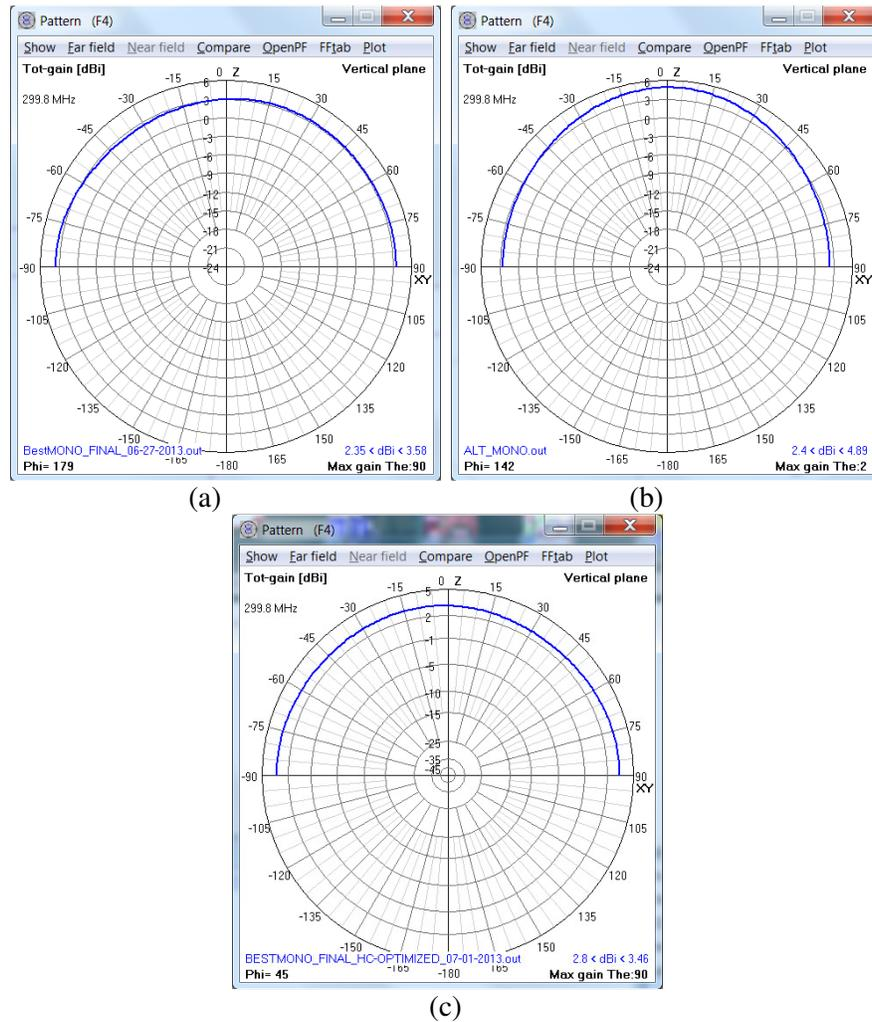


Figure 4. Patterns for VSO, GA, and SAHC-optimized Monopoles.

DS is defined by $x_i^{\min} \leq x_i \leq x_i^{\max}$, $1 \leq i \leq N_d$, where i is the coordinate number and N_d DS's dimensionality. At VSO's j^{th} iteration the location of each point where the objective function $f(\vec{R})$ is evaluated is specified by a position vector $\vec{R}_j^p = \sum_{k=1}^{N_d} x_k^{p,j} \hat{e}_k$, where p is the sample point number, $x_k^{p,j}$ its coordinates, and \hat{e}_k the unit vector along the x_k axis. The best overall best fitness is $F^* = f(\vec{R}^*)$ at the point $\vec{R}^* = \sum_{k=1}^{N_d} x_k^* \hat{e}_k$, where $f(\cdot)$ is the objective function being maximized. Sample point p 's position is updated according to $\vec{R}_j^p = \vec{R}_{j-1}^p + \rho(\vec{R}^* - \vec{R}_{j-1}^p)$ in which the parameter $0 \leq \rho \leq 1$ determines where along the line joining \vec{R}_{j-1}^p and \vec{R}^* the sample point is relocated.

When $\rho=0$ the sample point remains in its original position (no movement), whereas when $\rho=1$ it is moved to the location of the overall best fitness. When $\rho=0.5$ the sample point is moved to the midpoint of the line joining \vec{R}_{j-1}^p and \vec{R}^* . While this value was used for all VSO runs reported here, other fixed values may work better, or perhaps a variable value would. The question of exactly how ρ should be specified has not been investigated further because $\rho=0.5$ provides good results by bisecting at each step the distance between the sample point's starting location and the location of the best fitness.

Figure 7 shows VSO pseudocode. It is evident that VSO is quite simple; hence its name. Initialization begins with the specification of an Initial Sample Point Distribution (ISPD) against which the initial fitnesses are calculated to determine the best starting fitness. This distribution subsequently is updated at each step by moving each sample point towards the point with the best overall fitness. VSO thus is an elitist algorithm because the overall best fitness always is retained as the point towards which all other sample points are moved.

The ISPD can be deterministic, as it is here, or stochastic or hybrid in nature. As a general proposition, randomness increases an algorithm's ability to explore DS, which is why Nature-based stochastic metaheuristics

are so popular. By comparison, VSO offers the "best of both worlds" because at any iteration full or partial randomness can be added if doing so improves performance. For the runs reported here a variant of the deterministic "probe line" distribution described in [6,7] was employed to create ISPD.

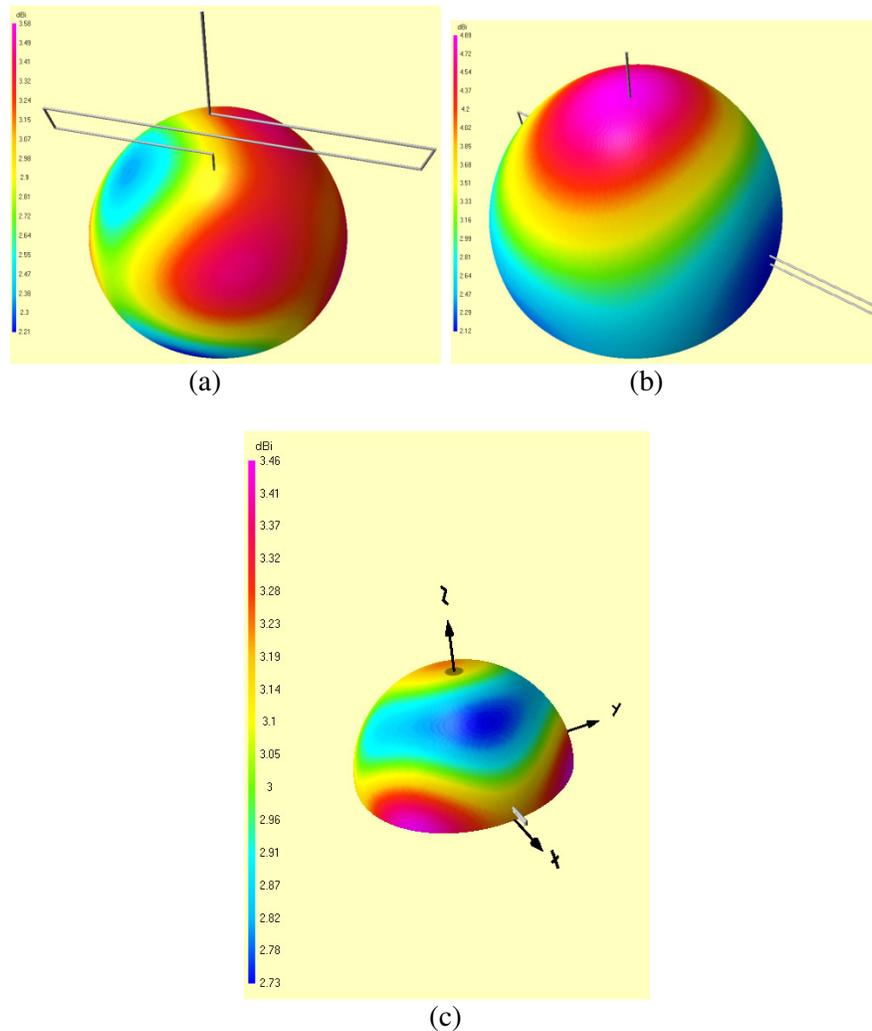


Figure 5. 3-D Patterns for VSO, GA, and SAHC-optimized Monopoles.

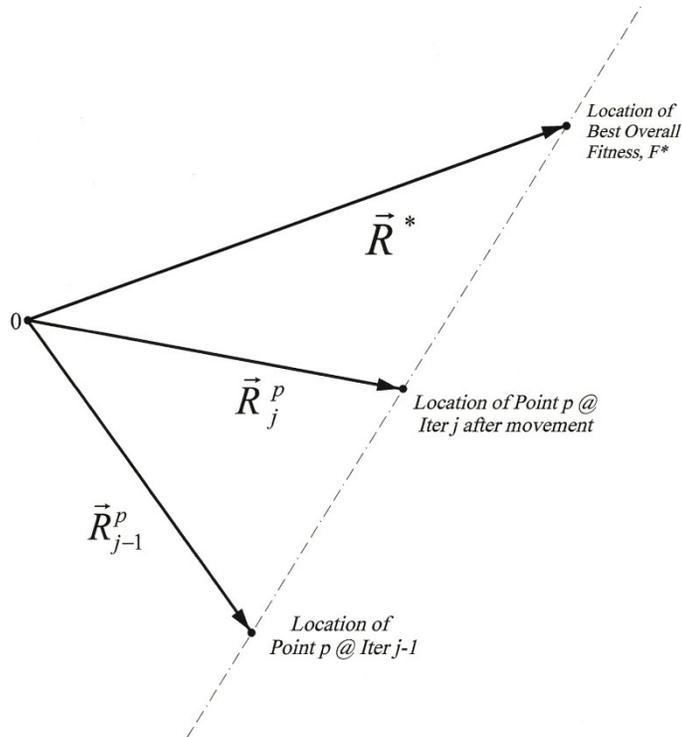


Figure 6. VSO's Simple Sample Point Relocation Scheme.

Algorithm VSO

I - Initialization:

- $j \leftarrow 0$
- (a) ISPD
- (b) Compute initial fitnesses
- (c) Best fitness: $F^* = f(\vec{R}^*)$

II - Do Until (Termination Criterion)

- $j \leftarrow j+1$
- (a) Reposition sample points:

$$\vec{R}_j^p = \vec{R}_{j-1}^p + \rho(\vec{R}^* - \vec{R}_{j-1}^p)$$
- (b) Compute fitnesses using current sample point distribution.
- (c) Update best fitness:
 If $f(\vec{R}^*) \geq F^* \therefore F^* = f(\vec{R}^*)$

Figure 7. VSO Pseudocode.

VSO's ISPD is generated by placing sample points uniformly along lines parallel to the coordinate system axes that intersect at a point along the decision space principal diagonal. The intersection point is $\vec{D} = \vec{X}_{\min} + \gamma(\vec{X}_{\max} - \vec{X}_{\min})$ where $\vec{X}_{\min} = \sum_{i=1}^{N_d} x_i^{\min} \hat{e}_i$ and $\vec{X}_{\max} = \sum_{i=1}^{N_d} x_i^{\max} \hat{e}_i$ are the diagonal's endpoint vectors. Parameter $0 \leq \gamma \leq 1$ determines where along the diagonal the orthogonal sample point array is placed. For the runs reported here, ten γ values were used uniformly spaced in the intervals $0.05 \leq \gamma < 0.49$ and $0.51 \leq \gamma < 0.95$. To avoid the possibility of a biased ISPD, $\gamma = 0.5$ is excluded intentionally so that no sample points are placed at the origin in a symmetrical DS, and an even number of sample points, in this case 14 per line, was used for the same reason. A typical three-dimensional ISPD using these parameter values is shown in Figure 8 (the oblique line is the principal diagonal). VSO then evolves ISPD iteration-by-iteration according to the simple repositioning scheme described above.

A VSO run ends when a user-specified termination criterion is met, often a predetermined number of iterations or saturation of the best returned fitness. The runs reported here terminated on the earlier of 15 iterations or fitness saturation within 0.001 over 4 iterations tested every third step, that is, when $j \text{ MOD } 3 = 0$. In almost every case this early termination criterion was met in fewer than 15 iterations.

4. BECHMARK FUNCTIONS

Global search and optimization algorithms typically are tested against standard suites of benchmark functions. Two sets of benchmarks were used to test VSO. The six-function suite in [8] was selected because it provides a direct comparison to vibrational PSO (v-PSO), which is a new state-of-the-art D&O methodology. Table I shows the form of the test functions, DS, and the location and value of the known maximum (same notation as [8]). Note that the signs have been changed because VSO performs maximization whereas v-PSO performs minimization, and that the form of f_i in [8] is missing the last two terms and DS is slightly smaller (see f_{10} in [9]).

Because v-PSO is stochastic, in [8] it was tested statistically by making 100 runs and averaging the results. The algorithm was applied to

each benchmark in 10, 20 and 30 dimensions using a total of 200,000 function evaluations per run (10,000 generations, 20 particle swarm), thus resulting in a total of 20,000,000 evaluations for each of the six benchmarks. Results for v-PSO are reported in Table IV in [8] and reproduced here in Table II, along with VSO's results for the same cases.

VSO out-performed v-PSO in every case, both in terms of the quality of its solution and by far in the number of function evaluations, N_{eval} . Compared to 20,000,000 evaluations per function for v-PSO, VSO required a worst case maximum of only 67,200 for the 30-dimensional Schwefel and returned much better results. VSO's determinism greatly reduces the number of function evaluations, but at the same time VSO may not explore DS as well as a stochastic algorithm. It is evident that how VSO's ISPD is configured is an important consideration, perhaps the most important single factor in setting up effective VSO runs, an issue that requires further investigation.

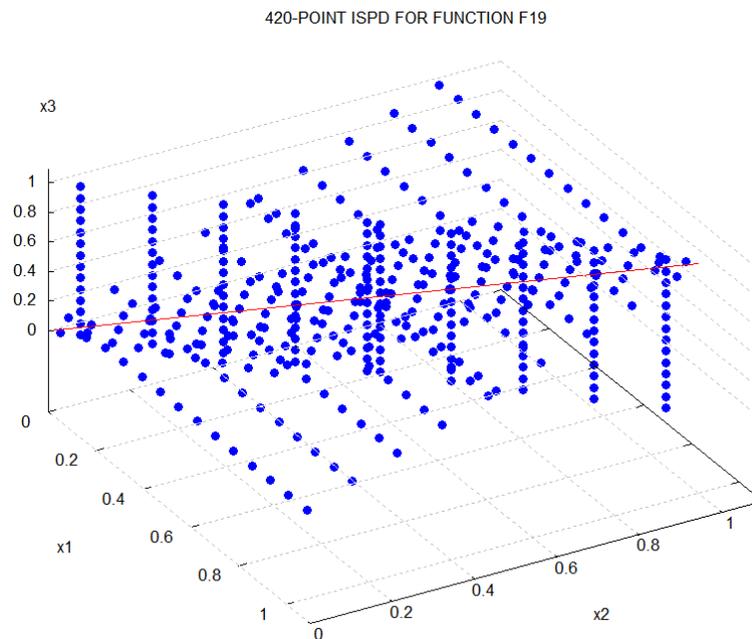


Figure 8. VSO Three Dimensional ISPD

In addition to testing against the v-PSO benchmarks, VSO also was tested against a recognized suite of twenty three benchmarks. The results

are summarized in Table III. This suite's description appears in detail in [6,9,10] and consequently is not repeated here (note that there is some overlap with the v-PSO suite). In Table III, VSO is compared directly to Central Force Optimization (CFO) and to Group Search Optimizer (GSO), which is based on a metaphor of animal foraging [10], and indirectly to two other GA and PSO variants. CFO was selected because, like VSO, it is deterministic. GSO was selected because it has been extensively tested and was itself compared to two other algorithms, GA and PSO, as described in [10].

The test functions in Table III are numbered as they are in the GSO paper. f_{\max} is the known global maximum (note that the negative of each function is used because, unlike the other algorithms, CFO, like VSO, searches for maxima instead of minima). The $\langle \cdot \rangle$ brackets denote mean value because all the algorithms discussed in [10] are stochastic, thus requiring a statistical assessment. The data in Table III for the other algorithms are reproduced from [10]. As noted, the high dimensionality results are averages over 1,000 runs, whereas the lower dimensionality data are 50 run averages. The GSO experimental setup is described in detail in [10]. By contrast, because both CFO and VSO are deterministic, their results are repeatable over runs with the same parameters so that only a single run is required. The same VSO setup described above was used for the 23-benchmark suite.

The results in Table III speak for themselves. VSO returned the best or equal fitness on 12 of the benchmarks, a very robust performance in view of the relatively small number of function evaluations (maximum of 67,200 in only two cases). In every other case, VSO's best fitness was close to the actual maximum, except for benchmark f_{14} where its returned fitness was poor compared to the known maximum. It is likely that VSO would perform considerably better against f_{14} using a different ISPD, which again highlights ISPD's importance.

A version of Steepest Ascent Hill Climbing with Replacement (SAHC) [11] was implemented using essentially the same setup parameters as VSO. The number of sample points was equalized by increasing the number per dimension from 14 to 140 because VSO utilized 10 gamma values in its ISPD, while gamma is not a parameter in SAHC.

Its ISPD was computed as $\bar{R}_0^p = \sum_{k=1}^{N_d} [x_k^{\min} + r_0 (x_k^{\max} - x_k^{\min})] \hat{e}_k$, $p = 1, \dots, N_p$,

where $0.05 \leq r_0 < 0.95$ is a uniformly distributed random variable (RV). At each step the sample points' locations were tweaked according to $\bar{R}_j^p = \sum_{k=1}^{N_d} (x_k^{p,j-1} + r_j L_{diag}) \hat{e}_k$ where $-0.1 \leq r_j < 0.1$ is a uniformly distributed

RV and $L_{diag} = \sqrt{\sum_{k=1}^{N_d} (x_j^{\max} - x_j^{\min})^2}$ the length of DS's principal diagonal.

The same VSO early termination criterion was applied. A total of 1,000 independent SAHC runs was made, each with a new random ISPD, and the best fitness over all runs returned.

Results comparing VSO and SAHC using the GSO benchmark suite appear in Table IV. VSO returned the best fitness against all but five benchmarks, and those were all low-dimensionality functions. Perhaps the most important data in Table IV are the number of function evaluations. VSO never required more than 67,200 calculations, whereas SAHC required no fewer than 1,120,840, which is a staggering difference. On the 30-D functions the difference is even greater, with SAHC requiring at least 16,850,400 function evaluations yielding solutions that generally were quite poor compared to VSO. It is evident that VSO markedly outperforms SAHC for real-world problems like antenna design where the number of modeling engine runs can be a significant impediment in formulating an effective objective function.

5. CONCLUSION

This paper applies VSO to the optimization of a dipole-loaded monopole antenna with very good results. It describes VSO as a new, easily implemented deterministic, iterative D&O algorithm, and reports test data using two benchmark suites that compare it to other stochastic algorithms, again with very good results. VSO holds promise as an effective D&O methodology, especially for problems requiring the formulation of a suitable objective function. VSO merits further study, in particular with respect to how ISPD should be specified. The Appendix contains a complete source code listing for the VSO implementation used here, and an electronic listing is available upon request to the author (rf2@ieee.org).

*Revised 06 July 2013
Brewster, Massachusetts*

*© 2013 Richard A. Formato
All rights reserved worldwide.*

TABLE I. v-PSO Benchmark Functions

f	Function	$f(x)$	DS	x^*	$f(x^*)$
f_1	Ackley	$20 \exp\left(-0.2\sqrt{\frac{1}{N_d} \sum_{i=1}^{N_d} x_i^2}\right) + \exp\left(\frac{1}{N_d} \sum_{i=1}^{N_d} \cos(2\pi x_i)\right) - 20 - e$	$[-30,30]^{N_d}$	$\{0\}^{N_d}$	0
f_2	Cosine Mixture	$-\sum_{i=1}^{N_d} x_i^2 + 0.1 \sum_{i=1}^{N_d} \cos(5\pi x_i)$	$[-1,1]^{N_d}$	$\{0\}^{N_d}$	$0.1N_d$
f_3	Exponential	$\exp(-0.5 \sum_{i=1}^{N_d} x_i^2)$	$[-1,1]^{N_d}$	$\{0\}^{N_d}$	1
f_4	Griewank	$-\frac{1}{4000} \sum_{i=1}^{N_d} (x_i - 100)^2 + \prod_{i=1}^{N_d} \cos\left(\frac{x_i - 100}{\sqrt{i}}\right) - 1$	$[-600,600]^{N_d}$	$\{0\}^{N_d}$	0
f_5	Rastrigin	$-\sum_{i=1}^{N_d} [x_i^2 - 10 \cos(2\pi x_i) + 10]$	$[-5.12, 5.12]^{N_d}$	$\{0\}^{N_d}$	0
f_6	Schwefel	$-418.9829 N_d + \sum_{i=1}^{N_d} [x_i \sin(\sqrt{ x_i })]$	$[-500,500]^{N_d}$	$\{420.9687\}^{N_d}$	0

TABLE II. VSO Results for v-PSO Benchmarks

f	N_d	v-PSO*	VSO	Neval
f_1	10	$-1.84e-15 \pm 2.9e-16$	$4.77e-18$	9,800
	20	$-2.84e-15 \pm 1.5e-16$	$4.77e-18$	19,600
	30	$-4.93e-15 \pm 3.4e-16$	$4.77e-18$	29,400
f_2	10	1 ± 0	1	9,800
	20	2 ± 0	2	19,600
	30	3 ± 0	3	29,400
f_3	10	1 ± 0	1	9,800
	20	$1 \pm 3e-18$	1	19,600
	30	$1 \pm 1e-17$	1	29,400
f_4	10	-0.020 ± 0.006	0	9,800
	20	-0.0026 ± 0.002	0	19,600
	30	$-8.8568e-4 \pm 0.001$	0	29,400
f_5	10	0 ± 0	0	9,800
	20	0 ± 0	0	19,600
	30	$-5.6843e-16 \pm 1e-15$	0	29,400
f_6	10	-620.8131 ± 50.4	$-1.305e-4$	18,200
	20	$-1.3384e+3 \pm 68.5$	$-2.551e-4$	44,800
	30	$-2.1395e+3 \pm 103.3$	$-3.827e-4$	67,200

* average best fitness; data reproduced from Table IV in [8]

TABLE III
Comparative Results for GSO 23-Function Benchmark Suite

f	N_d	$f_{\max}^{(1)}$	<Best Fitness>/ Other Algorithm	CFO		VSO	
				Best Fitness	N_{eval}	Best Fitness	N_{eval}
Unimodal Functions (<i>other algorithms</i> : average of 1000 runs)							
f_1	30	0	-3.6927x10⁻³⁷ / PSO	-2.6592x10 ⁻²	108,660	-1.2037x10 ⁻³⁵	29,400
f_2	30	0	-2.9168x10⁻²⁴ / PSO	-4x10 ⁻⁸	161,640	-4.3368x10 ⁻¹⁹	29,400
f_3	30	0	-1.1979x10 ⁻³ / PSO	-6x10 ⁻⁸	239,340	0	29,400
f_4	30	0	-0.1078 / GSO	-4.2x10 ⁻⁷	59,160	-3.4694x10⁻¹⁸	29,400
f_5	30	0	-37.3582 / PSO	-2.17187x10⁻²	164,160	-1.3154x10⁻⁵	54,600
f_6	30	0	-1.6000x10 ⁻² / GSO	0	73,620	0	29,600
f_7	30	0	-9.9024x10 ⁻³ / PSO	-3.55996x10 ⁻³	66,660	-7.7487x10⁻⁴	29,400
Multimodal Functions, Many Local Maxima (<i>other algorithms</i> : average of 1000 runs)							
f_8	30	12,569.5	12,569.4882 / GSO	12,569.4852	69,720	12,569.4866	67,200
f_9	30	0	-0.6509 / GA	-3.52x10 ⁻⁶	117,120	0	29,400
f_{10}	30	0	-2.6548x10 ⁻³ / GSO	-1.5x10 ⁻⁷	111,660	4.7705x10⁻¹⁸	29,400
f_{11}	30	0	-3.0792x10⁻² / GSO	-2.00124	160,680	-8.2269x10 ⁻²	67,200
f_{12}	30	0	-2.7648x10⁻¹¹ / GSO	-0.105859	68,220	-5.0111x10 ⁻⁶	29,400
f_{13}	30	0	-4.6948x10 ⁻³ / GSO	-6.5966x10 ⁻²	103,320	-3.2007x10⁻⁶	42,000
Multimodal Functions, Few Local Maxima (<i>other algorithms</i> : average of 50 runs)							
f_{14}	2	-1	-0.9980 / GSO	-1.005284	12,824	-6.9034	2,800
f_{15}	4	-0.0003075	-3.7713x10⁻⁴ / GSO	-2.41631x10 ⁻³	19,920	-1.6333x10 ⁻³	3,920
f_{16}	2	1.0316285	1.031628 / GSO	1.031607	9,256	1.0316239	2,800
f_{17}	2	-0.398	-0.3979 / GSO	-0.398	8,824	-0.3979	2,800
f_{18}	2	-3	-3 / GSO	-3	15,784	-3	2,800
f_{19}	3	3.86	3.8628 / GSO	3.86157	12,612	3.774	4,200
f_{20}	6	3.32	3.2697 / GSO	3.31976	52,128	3.0333	10,920
f_{21}	4	10	7.5439 / PSO	10.1466	25,376	10.1532	7,280
f_{22}	4	10	8.3553 / PSO	10.4028	29,168	10.4029	7,280
f_{23}	4	10	8.9439 / PSO	10.5362	24,784	10.5364	7,280

⁽¹⁾ Negative of the functions in [10] computed by CFO/VSO because they search for maxima instead of minima.

REFERENCES

- [1] Altshuler, E. E., "A Monopole Antenna Loaded with a Modified Folded Dipole," IEEE Transactions on Antennas & Propagation, Vol. 41, No. 7, July 1993, p. 871.
- [2] Altshuler, E. E. and Linden, D. S., "Wire-Antenna Designs Using Genetic Algorithms," IEEE Antennas & Propagation Magazine, Vol. 39, No. 2, April 1997, p. 33.
- [3] Burke, G. J., "Numerical Electromagnetics Code - NEC-4.2 Method of Moments Part I: User's Manual," U.S. Dept. of Energy Lawrence Livermore National Laboratory, LLNL-SM-490875, July 15, 2011.
- [4] Formato, R. A., "Issues in Antenna Optimization - A Monopole Case Study," arXiv:1103.5629v2 (www.arXiv.org).
- [5] Hayes, B., "Quasirandom Ramblings," American Scientist, vol. 99, July-August 2011, p. 282. (www.americanscientist.org).

[6] Formato, R. A., "Central Force Optimization with Variable Initial Probes and Adaptive Decision Space," *Applied Mathematics and Computation*, Vol. 217, 2011, p. 8866.

[7] Formato, R. A., "Improved CFO Algorithm for Antenna Optimization," *Progress In Electromagnetics Research B*, Vol. 19, 2010, p. 405.

[8] Pehlivanoglu, Y. V., "A New Particle Swarm Optimization Method Enhanced with a Periodic Mutation Strategy and Neural Networks," *IEEE Trans. Evolutionary Computation*, Vol. 17, No. 3, June 2013, p. 436.

[9] Yao, X., Liu, Y., Lin, G., "Evolutionary Programming Made Faster," *IEEE Trans. Evol. Computation*, vol. 3, no. 2, Jul. 1999, p. 82.

[10] He, S., Wu, Q. H., Saunders, J. R., "Group Search Optimizer: An Optimization Algorithm Inspired by Animal Searching Behavior," *IEEE Trans. Evol. Computation*, vol. 13, no. 5, Oct. 2009, p. 973.

[11] Luke, S., **Essentials of Metaheuristics**, 2nd ed., Lulu, June 2013, Algorithm 6. (free online) <http://cs.gmu.edu/~sean/book/metaheuristics/>.

TABLE IV
Comparative Results SAHC & VSO

f	N_d	$f_{\max}^{(1)}$	SAHC		VSO	
			Best Fitness (over 1,000 runs)	N_{eval}	Best Fitness	N_{eval}
Unimodal Functions						
f_1	30	0	-3.1296x10 ⁴	16,850,400	-1.2037x10⁻³⁵	29,400
f_2	30	0	-118.1927	16,863,000	-4.3368x10⁻¹⁹	29,400
f_3	30	0	-2.9379x10 ⁴	16,900,800	0	29,400
f_4	30	0	-56.9567	16,888,200	-3.4694x10⁻¹⁸	29,400
f_5	30	0	-1.9033x10 ¹⁴	16,938,600	-1.3154x10⁻⁵	54,600
f_6	30	0	-2.6567x10 ⁴	16,888,200	0	29,600
f_7	30	0	-23.7855	16,900,800	-7.7487x10⁻⁴	29,400
Multimodal Functions, Many Local Maxima						
f_8	30	12,569.5	5,462.47	16,913,400	12,569.4866	67,200
f_9	30	0	-4,340.43	16,850,400	0	29,400
f_{10}	30	0	-18.8522	16,850,400	4.7705x10⁻¹⁸	29,400
f_{11}	30	0	-263.789	16,913,400	-8.2269x10⁻²	67,200
f_{12}	30	0	-5.0287x10 ⁷	16,913,400	-5.0111x10⁻⁶	29,400
f_{13}	30	0	-1.2672x10 ⁸	16,888,200	-3.2007x10⁻⁶	42,000
Multimodal Functions, Few Local Maxima						
f_{14}	2	-1	-0.998	1,126,720	-6.9034	2,800
f_{15}	4	-0.0003075	-9.3807x10⁻⁴	2,246,720	-1.6333x10 ⁻³	3,920
f_{16}	2	1.0316285	1.0316071	1,125,880	1.0316239	2,800
f_{17}	2	-0.398	-0.397986	1,120,840	-0.3979	2,800
f_{18}	2	-3	-3.00144	1,125,880	-3	2,800
f_{19}	3	3.86	3.8625	1,690,080	3.774	4,200
f_{20}	6	3.32	3.2756	3,372,600	3.0333	10,920
f_{21}	4	10	8.9088	2,248,400	10.1532	7,280
f_{22}	4	10	9.2653	2,250,080	10.4029	7,280
f_{23}	4	10	9.5548	2,245,040	10.5364	7,280

APPENDIX - VSO SOURCE CODE LISTING

```
'Program 'vso_07-02-2013.bas' compiled with
Power Basic Windows Compiler ID.04.0108.
www.PowerBasic.com

'VERY SIMPLE OPTIMIZATION (vso)
=====
'(c) Richard A. Formato 2013
'All rights reserved worldwide.

'This software is FREEMWARE that may be freely copied and
'distributed as long as NO FEE or CHARGE of any kind is
'requested or paid and as long as this copyright notice
'is included.

'PROGRAM USED TO GENERATE DATA FOR PAPER
'"A DIPOLE-LOADED MONOPOLE OPTIMIZED USING VSO," VERSION 2, 02 July 2013.

'IMPORTANT NOTE
=====
'THIS IS A MODIFIED VERSION OF 'CFO_04-07-2010(MiniBenchmarks)_VER2.bas.'
'-----
'IT CONTAINS SOME CFO-SPECIFIC ROUTINES THAT ARE NOT USED BUT HAVE NOT
'BEEN REMOVED. VARIABLE NAMES ARE TAKEN FROM THE CFO CODE AND ADAPTED
'TO VSO AS MUCH AS POSSIBLE.

'LAST MOD 07-02-2013 -0620 HRS EDT
=====

#COMPILE EXE

#DIM ALL

%USEMACROS = 1

#INCLUDE "win32API.inc"

DEFEXT A-Z

'----- EQUATES -----
%IDC_FRAME1 = 101
%IDC_FRAME2 = 102
%IDC_Function_Number1 = 121
%IDC_Function_Number2 = 122
%IDC_Function_Number3 = 123
%IDC_Function_Number4 = 124
%IDC_Function_Number5 = 125
%IDC_Function_Number6 = 126
%IDC_Function_Number7 = 127
%IDC_Function_Number8 = 128
%IDC_Function_Number9 = 129
%IDC_Function_Number10 = 130
%IDC_Function_Number11 = 131
%IDC_Function_Number12 = 132
%IDC_Function_Number13 = 133
%IDC_Function_Number14 = 134
%IDC_Function_Number15 = 135
%IDC_Function_Number16 = 136
%IDC_Function_Number17 = 137
%IDC_Function_Number18 = 138
%IDC_Function_Number19 = 139
%IDC_Function_Number20 = 140
%IDC_Function_Number21 = 141
%IDC_Function_Number22 = 142
%IDC_Function_Number23 = 143
%IDC_Function_Number24 = 144
%IDC_Function_Number25 = 145
%IDC_Function_Number26 = 146
%IDC_Function_Number27 = 147
%IDC_Function_Number28 = 148
%IDC_Function_Number29 = 149
%IDC_Function_Number30 = 150
%IDC_Function_Number31 = 151
%IDC_Function_Number32 = 152
%IDC_Function_Number33 = 153
%IDC_Function_Number34 = 154
%IDC_Function_Number35 = 155
%IDC_Function_Number36 = 156
%IDC_Function_Number37 = 157
%IDC_Function_Number38 = 158
%IDC_Function_Number39 = 159
%IDC_Function_Number40 = 160
%IDC_Function_Number41 = 161
%IDC_Function_Number42 = 162
%IDC_Function_Number43 = 163
%IDC_Function_Number44 = 164
%IDC_Function_Number45 = 165
%IDC_Function_Number46 = 166
%IDC_Function_Number47 = 167
%IDC_Function_Number48 = 168
%IDC_Function_Number49 = 169
%IDC_Function_Number50 = 170

'----- GLOBAL CONSTANTS & SYMBOLS -----
GLOBAL xIOffset() AS EXT 'offset array for Rosenbrock F6 function
GLOBAL xIMin(), xIMax(), diagLength, StartingxIMin(), StartingxIMax() AS EXT 'decision space boundaries, length of diagonal
GLOBAL Aij() AS EXT 'array for Shekel's Foxholes function
GLOBAL EulerConst, Pi, Pi2, Pi4, TwoPi, FourPi, e, Root2, FivePi AS EXT 'mathematical constants
GLOBAL Alphabet$, Digits$, RunID$, 'upper/lower case alphabet, digits 0-9 & run ID
GLOBAL Quote$, SpecialCharacters$ 'quotation mark & special symbols
GLOBAL Mu0, Eps0, c, eta0 AS EXT 'EM constants
GLOBAL Rad2Deg, Deg2Rad, Feet2Meters, Meters2Feet, Inches2Meters, Meters2Inches AS EXT 'conversion factors
GLOBAL Miles2Meters, Meters2Miles, NautM12Meters, Meters2NautM1 AS EXT 'conversion factors
GLOBAL ScreenWidth$, ScreenHeight$ 'screen width & height
GLOBAL xOffset$, yOffset$ 'offsets for probe plot windows
GLOBAL FunctionNumber$,
GLOBAL AddnoiseTOPBM2$

GLOBAL vSOversion$, ISPDtype$ 'VSO Initial Sample Point Distribution (Deterministic or Random)

'----- TEST FUNCTION DECLARATIONS -----
DECLARE FUNCTION F1(R(),Nd$,p$,j$,k$) 'F1 (n-d)
DECLARE FUNCTION F2(R(),Nd$,p$,j$,k$) 'F2(n-d)
DECLARE FUNCTION F3(R(),Nd$,p$,j$,k$) 'F3 (n-d)
DECLARE FUNCTION F4(R(),Nd$,p$,j$,k$) 'F4 (n-d)
DECLARE FUNCTION F5(R(),Nd$,p$,j$,k$) 'F5 (n-d)
DECLARE FUNCTION F6(R(),Nd$,p$,j$,k$) 'F6 (n-d)
DECLARE FUNCTION F7(R(),Nd$,p$,j$,k$) 'F7 (n-d)
DECLARE FUNCTION F8(R(),Nd$,p$,j$,k$) 'F8 (n-d)
```

```

DECLARE FUNCTION F9(R(),Nd&,p&,j&) 'F9 (n-D)
DECLARE FUNCTION F10(R(),Nd&,p&,j&) 'F10 (n-D)
DECLARE FUNCTION F11(R(),Nd&,p&,j&) 'F11 (n-D)
DECLARE FUNCTION F12(R(),Nd&,p&,j&) 'F12 (n-D)
DECLARE FUNCTION u(x1,a,k,m) 'Auxiliary function for F12 & F13
DECLARE FUNCTION F13(R(),Nd&,p&,j&) 'F13 (n-D)
DECLARE FUNCTION F14(R(),Nd&,p&,j&) 'F14 (n-D)
DECLARE FUNCTION F15(R(),Nd&,p&,j&) 'F15 (n-D)
DECLARE FUNCTION F16(R(),Nd&,p&,j&) 'F16 (n-D)
DECLARE FUNCTION F17(R(),Nd&,p&,j&) 'F17 (n-D)
DECLARE FUNCTION F18(R(),Nd&,p&,j&) 'F18 (n-D)
DECLARE FUNCTION F19(R(),Nd&,p&,j&) 'F19 (n-D)
DECLARE FUNCTION F20(R(),Nd&,p&,j&) 'F20 (n-D)
DECLARE FUNCTION F21(R(),Nd&,p&,j&) 'F21 (n-D)
DECLARE FUNCTION F22(R(),Nd&,p&,j&) 'F22 (n-D)
DECLARE FUNCTION F23(R(),Nd&,p&,j&) 'F23 (n-D)
DECLARE FUNCTION F24(R(),Nd&,p&,j&) 'F24 (n-D)
DECLARE FUNCTION F25(R(),Nd&,p&,j&) 'F25 (n-D)
DECLARE FUNCTION F26(R(),Nd&,p&,j&) 'F26 (n-D)
DECLARE FUNCTION F27(R(),Nd&,p&,j&) 'F27 (n-D)
DECLARE FUNCTION COSINEMIX(R(),Nd&,p&,j&) 'Cosine Mixture (n-D)
DECLARE FUNCTION EXPONENTIAL(R(),Nd&,p&,j&) 'Exponential (n-D)
DECLARE FUNCTION RASTRIGIN(R(),Nd&,p&,j&) 'Rastrigin (n-D)
DECLARE FUNCTION ACKLEY(R(),Nd&,p&,j&) 'Ackley (n-D)
DECLARE FUNCTION ParrottF4(R(),Nd&,p&,j&) 'Parrott F4 (2-D)
DECLARE FUNCTION SGO(R(),Nd&,p&,j&) 'SGO Function (2-D)
DECLARE FUNCTION GoldsteinPrice(R(),Nd&,p&,j&) 'Goldstein-Price Function (2-D)
DECLARE FUNCTION StepFunction(R(),Nd&,p&,j&) 'Step Function (n-D)
DECLARE FUNCTION Schwefel226(R(),Nd&,p&,j&) 'Schwefel Prob. 2.26 (n-D)
DECLARE FUNCTION Colville(R(),Nd&,p&,j&) 'Colville Function (4-D)
DECLARE FUNCTION Griewank(R(),Nd&,p&,j&) 'Griewank (n-D)
DECLARE FUNCTION Himmelblau(R(),Nd&,p&,j&) 'Himmelblau (2-D)
DECLARE FUNCTION Rosenbrock(R(),Nd&,p&,j&) 'Rosenbrock (n-D)
DECLARE FUNCTION Sphere(R(),Nd&,p&,j&) 'Sphere (n-D)
DECLARE FUNCTION HimmelblauNLO(R(),Nd&,p&,j&) 'Himmelblau NLO (5-D)
DECLARE FUNCTION Tripod(R(),Nd&,p&,j&) 'Tripod (2-D)
DECLARE FUNCTION Sign(X) 'Auxiliary function for Tripod
DECLARE FUNCTION RosenbrockF6(R(),Nd&,p&,j&) 'Rosenbrock F6 (10-D)
DECLARE FUNCTION CompressionSpring(R(),Nd&,p&,j&) 'Compression Spring (3-D)
DECLARE FUNCTION GearTrain(R(),Nd&,p&,j&) 'Gear Train (4-D)
DECLARE FUNCTION PBM_1(R(),Nd&,p&,j&) 'PBM Benchmark #1
DECLARE FUNCTION PBM_2(R(),Nd&,p&,j&) 'PBM Benchmark #2
DECLARE FUNCTION PBM_3(R(),Nd&,p&,j&) 'PBM Benchmark #3
DECLARE FUNCTION PBM_4(R(),Nd&,p&,j&) 'PBM Benchmark #4
DECLARE FUNCTION PBM_5(R(),Nd&,p&,j&) 'PBM Benchmark #5
DECLARE FUNCTION LD_MONO(R(),Nd&,p&,j&) 'DIPOLE-LOADED MONOPOLE (Altshuler, 1997)
'----- SUB DECLARATIONS -----
DECLARE SUB CheckCosineMix(Nd&)
DECLARE SUB V50runStats(FunctionName$,Neval&,j&,Fstar,Nd&,Rstar(),StopTime,StartTime)
DECLARE SUB SAHCrnStats(FunctionName$,Neval&,BestFstar,BestRstar(),NumIndependentsSAHCrns&,Nd&,StopTime,StartTime)
DECLARE SUB PrintGuard(Nd&,WireNum&,xEnd1,yEnd1,zEnd1,xEnd2,yEnd2,zEnd2,a_wvln)
DECLARE SUB ShrinkDecisionSpace(ShrinkFactor,Nd&,BestFitnessCoords())
DECLARE SUB CopyBestNECinputFile(NECFiles)
DECLARE SUB GetNECdata(NECOutputFiles,NumFreqs&,NumRadPattAngles&,Zo,FrequencyMHz(),RadEfficiencyPCT(),MaxGainDBI(),
MinGainDBI(),RinOhms(),XinOhms(),Vswr(),ForwardGainDBI(),RearGainDBI(),FileStatus$,FileID$)
DECLARE SUB SampleObjectiveSpace(FunctionName$,Nd&,Neval&,Lumpiness)
DECLARE SUB CopyBestMatrices(Np&,Nd&,Niter&,R(),M(),Rbest(),Mbest())
DECLARE SUB CheckNECFiles(NECFileErrors)
DECLARE SUB GetTestFunctionNumber(FunctionName$)
DECLARE SUB FillArrayAij
DECLARE SUB Plot30bestProbePaths(NumPaths&,M(),R(),Np&,Nd&,LastIteration&,FunctionName$)
DECLARE SUB Plot20bestProbePaths(NumPaths&,M(),R(),Np&,Nd&,LastIteration&,FunctionName$)
DECLARE SUB Plot20individualProbePaths(NumPaths&,M(),R(),Np&,Nd&,LastIteration&,FunctionName$)
DECLARE SUB Show20samplePoints(R(),Np&,Nd&,Niter&,j&,FunctionName$)
DECLARE SUB Show30samplePoints(R(),Np&,Nd&,Niter&,j&,FunctionName$)
DECLARE SUB StatusWindow(FunctionName$,StatusWindowHandle???)
DECLARE SUB PlotResults(FunctionName$,Nd&,BestFitnessOverall,BestNpNd&,BestGamma,Neval&,Rbest(),Mbest(),BestSamplePointNumberOverall&,...
BestIterationOverall&,Alpha,beta)
DECLARE SUB DisplayParameters(FunctionName$,Nd&,Np&,Niter&,G,DeltaT,Alpha,Beta,Frep,R(),A(),M(),PlaceInitialPoints$,InitialAcceleration$,RepositionFactor$,RunV50$,
ShrinkDS$,CheckForEarlyTermination$)
DECLARE SUB GetBestFitness(M(),Np&,StepNumber&,BestFitness,BestProbeNumber&,BestIteration&)
DECLARE SUB TabulateIDProbeCoordinates(MaxIbsamplePointsPlotted&,Nd&,Np&,LastIteration&,G,DeltaT,Alpha,Beta,Frep,R(),A(),M(),PlaceInitialPoints$,InitialAcceleration$,Rep
ositionFactor$,FunctionName$,Gamma)
DECLARE SUB GetPlotAnnotation(PlotAnnotation$,Nd&,Np&,Niter&,G,DeltaT,Alpha,Beta,Frep,M(),PlaceInitialPoints$,InitialAcceleration$,RepositionFactor$,FunctionName$,Gam
ma)

```

```

DECLARE SUB
ChangeRunParameters(NumPointsPerDimension&&,Np&&,Nd&&,Niter&&,G,Alpha,Beta,Delta,Frep,PlaceInitialPoints$,InitialAcceleration$,RepositionFactor$,FunctionName$)
DECLARE SUB CLEANUP
DECLARE SUB
PlotIDprobePositions(MaxIDsamplePointsPlotted&&,Nd&&,Np&&,LastIteration&&,G,Delta,Alpha,Beta,Frep,RC),M(C),PlaceInitialPoints$,InitialAcceleration$,RepositionFactor$,FunctionName$,Gamma)
DECLARE SUB DisplayMatrix(Np&&,Niter&&,M(C))
DECLARE SUB DisplayBestMatrix(Np&&,Niter&&,Mbest(C))
DECLARE SUB DisplayMatrixThisIteration(Np&&,j&&,M(C))
DECLARE SUB DisplayMatrix(Np&&,Nd&&,Niter&&,A(C))
DECLARE SUB DisplayMatrixThisIteration(Np&&,Nd&&,j&&,A(C))
DECLARE SUB DisplayMatrix(Np&&,Nd&&,Niter&&,R(C))
DECLARE SUB DisplayMatrixThisIteration(Np&&,Nd&&,j&&,R(C),Gamma)
DECLARE SUB DisplayMinMax(Nd&&,xImin(C),xIMax(C))
DECLARE SUB DisplayRunParameters2(FunctionName$,Nd&&,Np&&,Niter&&,G,Delta,Alpha,Beta,Frep,PlaceInitialPoints$,InitialAcceleration$,RepositionFactor$)
DECLARE SUB
PlotBestProbeIteration(Nd&&,Np&&,LastIteration&&,G,Delta,Alpha,Beta,Frep,RC),M(C),PlaceInitialPoints$,InitialAcceleration$,RepositionFactor$,FunctionName$,Gamma)
DECLARE SUB
PlotBestFitnessEvolution(Nd&&,Np&&,LastIteration&&,G,Delta,Alpha,Beta,Frep,RC),M(C),PlaceInitialPoints$,InitialAcceleration$,RepositionFactor$,FunctionName$,Gamma)
DECLARE SUB
PlotAveragedDistance(Nd&&,Np&&,LastIteration&&,G,Delta,Alpha,Beta,Frep,RC),M(C),PlaceInitialPoints$,InitialAcceleration$,RepositionFactor$,FunctionName$,R(C),Diaglength,Gamma)
DECLARE SUB Plot2DFunction(FunctionName$)
DECLARE SUB PlotIDFunction(FunctionName$)
DECLARE SUB GetFunctionRunParameters(FunctionName$,Nd&&,Diaglength)
DECLARE SUB InitialProbeDistribution(Np&&,Nd&&,Niter&&,R(C),PlaceInitialPoints$,Gamma)
DECLARE SUB RetrieveErrantPoints(Np&&,Nd&&,j&&,R(C),Frep)
DECLARE SUB RetrieveerrantsamplePoints2(Np&&,Nd&&,j&&,R(C),A(C),Frep)
DECLARE SUB IPD(Np&&,Nd&&,Niter&&,R(C),Gamma)
DECLARE SUB ISPD(NumPointsPerDimension&&,NumGamma&&,Np&&,Nd&&,R(C),j&&)
DECLARE SUB ResetDecisionspaceBoundaries(Nd&&)
DECLARE SUB ThreeDplot(PlotFileName$,PlotTitle$,Annotations$,xCoords$,yCoords$,zCoords$,_
xaxisLabels$,yaxisLabels$,zaxisLabels$,zMin$,zMax$,GnuPlotEXE$,AS)
DECLARE SUB ThreeDplot2(PlotFileName$,PlotTitle$,Annotations$,xCoords$,yCoords$,zCoords$,xaxisLabels$,_
yaxisLabels$,zaxisLabels$,zMin$,zMax$,GnuPlotEXE$,AS,xStart$,xStop$,yStart$,yStop$)
DECLARE SUB ThreeDplot3(PlotFileName$,PlotTitle$,Annotations$,xCoords$,yCoords$,zCoords$,_
xaxisLabels$,yaxisLabels$,zaxisLabels$,zMin$,zMax$,GnuPlotEXE$,xStart$,xStop$,yStart$,yStop$)
DECLARE SUB TwoDplot(PlotFileName$,PlotTitle$,Annotations$,xCoords$,yCoords$,xaxisLabels$,yaxisLabels$,_
LogXaxis$,LogYaxis$,xMin$,xMax$,yMin$,yMax$,XTics$,YTics$,GnuPlotEXE$,LineType$,Annotation$)
DECLARE SUB TwoDplot2Curves(PlotFileName$,PlotTitle$,Annotations$,xCoords$,yCoords$,xaxisLabels$,yaxisLabels$,_
LogXaxis$,LogYaxis$,xMin$,xMax$,yMin$,yMax$,XTics$,YTics$,GnuPlotEXE$,LineStyle)
DECLARE SUB TwoDplot3Curves(NumCurves&&,PlotFileName$,PlotTitle$,Annotations$,xCoords$,yCoords$,xaxisLabels$,yaxisLabels$,_
xaxisLabels$,yaxisLabels$,LogXaxis$,LogYaxis$,xMin$,xMax$,yMin$,yMax$,XTics$,YTics$,GnuPlotEXE$)
DECLARE SUB CreateGnuPlotINIFile(PlotWindowULC_x&&,PlotWindowULC_y&&,PlotWindowwidth&&,PlotWindowheight&&)
DECLARE SUB Delay(NumSecs)
DECLARE SUB MathematicalConstants
DECLARE SUB AlphabetAndDigits
DECLARE SUB SpecialSymbols
DECLARE SUB EMconstants
DECLARE SUB ConversionFactors
DECLARE SUB ShowConstants
DECLARE SUB ComplexMultiply(ReA,ImA,ReB,ImB,ReC,ImC)
DECLARE SUB ComplexDivide(ReA,ImA,ReB,ImB,ReC,ImC)
DECLARE SUB VSO(FunctionName$,Nd&&)
DECLARE SUB SAHC(FunctionName$,Nd&&)
'----- FUNCTION DECLARATIONS -----
DECLARE FUNCTION StandInWaveRatio(Zo,Re2,Im2)
DECLARE FUNCTION Int2STR$(m&)
DECLARE FUNCTION FP2STR$(x)
DECLARE FUNCTION FP2STR2$(x!)
DECLARE FUNCTION Probweight2(Nd&&,Np&&,R(C),M(C),p&&,j&&)
DECLARE FUNCTION Probweight(Nd&&,R(C),p&&,j&&) 'computes a "weighting factor" based on probe's position (greater weight if closer to decision space boundary)
DECLARE FUNCTION SlopeRatio(M(C),Np&&,StepNumber&&)
DECLARE CALLBACK FUNCTION DlgProc
DECLARE FUNCTION HasFITNESSsaturated$(NavgSteps&,j&&,Np&&,Nd&&,M(C),R(C),Diaglength)
DECLARE FUNCTION HasDAVGsaturated$(NavgSteps&,j&&,Np&&,Nd&&,M(C),R(C),Diaglength)
DECLARE FUNCTION OscillationIndavg$(j&&,Np&&,Nd&&,M(C),R(C),Diaglength)
DECLARE FUNCTION DavgThisStep(j&&,Np&&,Nd&&,M(C),R(C),Diaglength)
DECLARE FUNCTION Nospaces$(X,NumDigits&&)
DECLARE FUNCTION FormatFP$(X,ndigits&&)
DECLARE FUNCTION FormatInteger$(m&)
DECLARE FUNCTION TerminateNowForSaturation$(j&&,Nd&&,Np&&,Niter&&,G,Delta,Alpha,Beta,RC),A(C),M(C))
DECLARE FUNCTION MagVector(V(C),N&&)
DECLARE FUNCTION UniformDeviate(u&&)
DECLARE FUNCTION RandomNum(a,b)
DECLARE FUNCTION GaussIandeviate(mu,sigma)
DECLARE FUNCTION UnitStep(X)
DECLARE FUNCTION Fibonacci$(N&&)
DECLARE FUNCTION ObjectiveFunction(R(C),Nd&&,p&&,j&&,FunctionName$)

```

```

DECLARE FUNCTION UnitStep(X)
'=====
'----- MAIN PROGRAM -----
FUNCTION PBMMAIN () AS LONG
LOCAL Nd&&, Np&&, Niter&&
LOCAL FunctionName$ 'name of objective function
LOCAL N&&, i&&, YN&
LOCAL AS, RunVSO$, NECFileErrors$, ALG$
'----- Global Constants -----
REDIM Atj(1 TO 2, 1 TO 25) 'GLOBAL array for Shekel's Foxholes function
CALL FillArrayAtj
CALL MathematicalConstants 'NOTE: Calling order is important!!
CALL AlphabetAndDigits
CALL SpecialSymbols
CALL EMconstants
CALL ConversionFactors ' : CALL ShowConstants 'to verify constants have been set
'----- General Setup -----
RunID$ = REMOVE$(DATE$-TIME$, ANY Alphabet$) "-"
VSOversion$ = "vso ver. 07-02-2013"
RANDOMIZE TIMER 'seed random number generator with program start time
DESKTOP GET SIZE TO Screenwidth&, Screenheight& 'get screen size (global variables)
IF DIR$( "wgnuplot.exe" ) = "" THEN
MSGBOX("WARNING! wgnuplot.exe not found. Run terminated.") : EXIT FUNCTION
END IF
'----- VSO RUN PARAMETERS -----
CALL GetTestFunctionNumber(FunctionName$)
CALL GetFunctionRunParameters(FunctionName$, Nd&&, DiaglLength)
MSGBOX("Function is " & REMOVE$(STR$(Nd&&), ANY " ") & "-dim " & FunctionName$ & $CRLF & "Diag = " & STR$(DiaglLength))
'----- PLOT ID AND 2D FUNCTIONS ON-SCREEN FOR VISUALIZATION -----
IF Nd&& = 2 AND INSTR(FunctionName$, "PBM_") > 0 THEN
CALL CheckNECFiles(NECFileErrors$)
IF NECFileErrors$ = "YES" THEN
EXIT FUNCTION
ELSE
MSGBOX("Begin computing plot of function " & FunctionName$ & "? May take a while - be patient...")
END IF
END IF
SELECT CASE Nd&&
CASE 1 : CALL PlotIDFunction(FunctionName$)
CASE 2 : CALL Plot2DFunction(FunctionName$)
END SELECT
'----- RUN VSO -----
ALG$ = ""
DO UNTIL ALG$ = "V" OR ALG$ = "H"
ALG$ = UCASE$(INPUTBOX("VSO ('V') or " & $CRLF & "Hill Climber ('H')?", "SELECT ALGORITHM", "V"))
LOOP
IF ALG$ = "V" THEN ALG$ = "VSO"
IF ALG$ = "H" THEN ALG$ = "Hill Climber"
YN& = MSGBOX("RUN " & ALG$ & " ON FUNCTION " & FunctionName$ & "? " & CHR$(13) & CHR$(13) & "Get some coffee & sit back...", %MB_YESNO, "CONFIRM RUN")
IF YN& = %IDYES AND ALG$ = "VSO" THEN CALL VSO(FunctionName$, Nd&&)
IF YN& = %IDYES AND ALG$ = "Hill Climber" THEN CALL SAHC(FunctionName$, Nd&&)
END FUNCTION 'PBMMAIN()
'===== VSO SUBROUTINE =====
SUB VSO(FunctionName$, Nd&&)
LOCAL p&&, i&&, j&& 'Standard Indices: Sample Point #, Coordinate #, Iteration #
LOCAL Neval&&, NumGammas&&, NumPointsPerDimension&&, Niter&&, Np&& 'Number of SAMPLE POINTS
LOCAL Fstar, Rstar(), Rho, R(), Fitness(), Fbest1, Fbest2 AS EXT
LOCAL AS, k&&
LOCAL AS, k&&
StartTime = TIMER
'----- Initial Parameter Values -----
REDIM Rstar(1 TO Nd&&) 'Rstar() is coordinate matrix of best fitness
Niter&& = 15
NumGammas&& = 10 'EVEN #
NumPointsPerDimension&& = 14 'EVEN # to avoid points at origin in DS's
Np&& = NumPointsPerDimension&& * Nd&& * NumGammas&&
MSGBOX("INFO: Np*Niter = " & STR$(Np&& * (Niter&& + 1)))
REDIM R(1 TO Np&&, 1 TO Nd&&, 0 TO Niter&&), Fitness(1 TO Np&&, 0 TO Niter&&) 're-initializes Position Vector/Fitness matrices to zero
Fstar = -1E4200 : Rho = 0.5# : Neval&& = 0
'STEP (A) ----- Compute DETERMINISTIC ISPO at Iteration #0 -----
ISPOtype$ = "Deterministic" : CALL ISPO(NumPointsPerDimension&&, NumGammas&&, Np&&, Nd&&, R(), 0)
IF Nd&& = 2 THEN CALL Show2DsamplePoints(R(), Np&&, Nd&&, Niter&&, 0, FunctionName$)
IF Nd&& = 3 THEN CALL Show3DsamplePoints(R(), Np&&, Nd&&, Niter&&, 0, FunctionName$)
IF Nd&& = 2 OR Nd&& = 3 THEN MSGBOX("any key...")
'STEP (A2) ----- Compute Initial Fitness Matrix (Iteration #0) -----
FOR p&& = 1 TO Np&&
Fitness(p&&, 0) = ObjectiveFunction(R(), Nd&&, p&&, 0, FunctionName$) : Neval&& = Neval&& + 1
IF Fitness(p&&, 0) = Fstar THEN
Fstar = Fitness(p&&, 0)
FOR i&& = 1 TO Nd&&
Rstar(i&&) = R(p&&, i&&, 0)
NEXT i&&
NEXT p&&
Fbest1 = Fstar : Fbest2 = -1E4200
END IF
NEXT p&&
'ITERATION LOOP (STARTING AT ITERATION #1)
FOR j&& = 1 TO Niter&&
'STEP (B) ----- Compute Sample Point Position Vectors for j-th Iteration -----
FOR p&& = 1 TO Np&&
FOR i&& = 1 TO Nd&& : R(p&&, i&&, j&&) = R(p&&, i&&, j&&-1) + Rho * (Rstar(i&&) - R(p&&, i&&, j&&-1)) : NEXT i&&
NEXT p&&
'STEP (C) ----- Compute Fitness Matrix for Current Sample Point Distribution -----
FOR p&& = 1 TO Np&&
Fitness(p&&, j&&) = ObjectiveFunction(R(), Nd&&, p&&, j&&, FunctionName$) : Neval&& = Neval&& + 1
IF Fitness(p&&, j&&) = Fstar THEN
Fstar = Fitness(p&&, j&&)
FOR i&& = 1 TO Nd&& : Rstar(i&&) = R(p&&, i&&, j&&) : NEXT i&&
IF FunctionName$ = "LD_MONO" THEN CALL CopyBestInputFile("MONO.NEC")
END IF
NEXT p&&

```

```

END IF
NEXT p&&

IF j&& MOD 3 = 0 THEN 'check for early termination
  Fbest1 = Fbest2 : Fbest2 = Fstar
  IF Fbest2-Fbest1 <= 0.001# THEN EXIT FOR
END IF

NEXT j&& 'END ITERATION LOOP

StopTime = TIMER
CALL V$orunStats(FunctionName$,Neval&&,j&&,Fstar,Nd&&,Rstar(),StopTime,StartTime)
END SUB 'V$O()

'-----
SUB V$orunStats(FunctionName$,Neval&&,j&&,Fstar,Nd&&,Rstar(),StopTime,StartTime)
LOCAL AS, i&&, N&&

AS = "V$O results for FUNCTION "+FunctionName$+SCRLF+SCRLF+"Neval =" +STR$(Neval&&)+SCRLF+SCRLF+" iter =" +STR$(j&&)+SCRLF+SCRLF+"F=" +STR$(Fstar)+SCRLF+SCRLF+" over " +STR$(Nd&&)+SCRLF+SCRLF+" runs " +STR$(N&&)+SCRLF+SCRLF+
FOR i&& = 1 TO Nd&& : AS = AS + "x(" +STR$(i&&)+")" +STR$(Rstar(i&&))+SCRLF : NEXT i&&
AS = AS+SCRLF+"Runtime =" +STR$(ROUND((StopTime-StartTime),4))+SCRLF+SCRLF+"secs [" +STR$(ROUND((StopTime-StartTime)/60#),1))+SCRLF+SCRLF+" min]"

IF FunctionName$ = "LD_MONO" THEN
  N&& = FREEFILE
  OPEN "BestMONO.NEC" FOR APPEND AS #N&&
  PRINT #N&&,"": PRINT #N&&, AS
  CLOSE #N&&
END IF

MSGBOX(AS)

END SUB 'V$orunStats()

'-----
SUB SAHC(FunctionName$,Nd&&)
'ref: Sean Luke, 2013, Essentials of Metaheuristics, Lulu, second edition
'http://cs.gmu.edu/~sean/book/metaheuristics/ (no charge)
LOCAL p&&, i&&, j&& 'Standard Indices: Sample Point #, Coordinate #, Iteration #
LOCAL Neval&&, NumPointsPerDimension&&, Niter&&, Np&& 'Number of SAMPLE POINTS
LOCAL R(), Fitness(), Fbest1, Fbest2, BestFstar, BestRstar() AS EXT
LOCAL StartTime, StopTime AS EXT
LOCAL AS, k&&, SAHCrNumber&&, NumIndependentSAHCrRuns&&
StartTime = TIMER
'----- Initial Parameter Values -----
BestFstar = -1E4200
Niter&& = 15
NumPointsPerDimension&& = 140 'EVEN # to avoid points at origin in DS'
Np&& = NumPointsPerDimension&&/Nd&&
MSGBOX("INFO: Np*Niter = "+STR$(Np&&*(Niter&&+1))+SCRLF+" per SAHC run.")
REDIM BestRstar(1 TO Nd&&)
Neval&& = 0
NumIndependentSAHCrRuns&& = 1000 : IF FunctionName$ = "LD_MONO" THEN NumIndependentSAHCrRuns&& = 50 'to avoid excessive runtime
FOR SAHCrNumber&& = 1 TO NumIndependentSAHCrRuns&&
REDIM R(1 TO Np&&, 1 TO Nd&&, 0 TO Niter&&), Fitness(1 TO Np&&, 0 TO Niter&&) 're-initializes Position Vector/Fitness matrices to zero
'STEP (A1) ----- Compute RANDOM ISPD at Iteration #0 -----
ISPDreps = "Random"
FOR p&& = 1 TO Np&& 'randomize sample points
  FOR i&& = 1 TO Nd&&
    R(p&&,i&&,0) = XIMIN(i&&) + RandomNum(0.05&&,0.95&&)*(XIMAX(i&&)-XIMIN(i&&))
  NEXT i&&
NEXT p&&
'STEP (A2) ----- Compute Initial Fitness Matrix (Iteration #0) -----
FOR p&& = 1 TO Np&&
  Fitness(p&&,0) = ObjectiveFunction(R(),Nd&&,p&&,0,FunctionName$) : Neval&& = Neval&& + 1
  IF Fitness(p&&,0) = BestFstar THEN
    BestFstar = Fitness(p&&,0)
  FOR i&& = 1 TO Nd&& : BestRstar(i&&) = R(p&&,i&&,0) : NEXT i&&
  Fbest1 = BestFstar : Fbest2 = -1E4200
END IF
NEXT p&&
'ITERATION LOOP (STARTING AT ITERATION #1)
FOR j&& = 1 TO Niter&&
'STEP (B) ----- Compute Sample Point Position Vectors for j-th Iteration -----
FOR p&& = 1 TO Np&& 'twak each SP with a location small change (max 10% of DS diagonal length)
  FOR i&& = 1 TO Nd&&
    R(p&&,i&&,j&&) = MIN(MAX(R(p&&,i&&,j&&-1) + RandomNum(-0.1#%,0.1#%)*DiagLength,XIMIN(i&&)),XIMAX(i&&)) 'stay inside DS
  NEXT i&&
NEXT p&&
'STEP (C) ----- Compute Fitness Matrix for Current Sample Point Distribution -----
FOR p&& = 1 TO Np&&
  Fitness(p&&,j&&) = ObjectiveFunction(R(),Nd&&,p&&,j&&,FunctionName$) : Neval&& = Neval&& + 1
  IF Fitness(p&&,j&&) = BestFstar THEN
    BestFstar = Fitness(p&&,j&&)
  FOR i&& = 1 TO Nd&& : BestRstar(i&&) = R(p&&,i&&,j&&) : NEXT i&&
  IF FunctionName$ = "LD_MONO" THEN CALL CopyBestNECInputFile("MONO.NEC")
END IF
NEXT p&&
IF j&& MOD 3 = 0 THEN 'check for early termination
  Fbest1 = Fbest2 : Fbest2 = BestFstar
  IF Fbest2-Fbest1 <= 0.001# THEN EXIT FOR
END IF

NEXT j&& 'END ITERATION LOOP
NEXT SAHCrNumber&& 'END HC RUN LOOP

StopTime = TIMER
CALL SAHCrStats(FunctionName$,Neval&&,BestFstar,BestRstar(),NumIndependentSAHCrRuns&&,Nd&&,StopTime,StartTime)
END SUB 'SAHC()

'-----
SUB SAHCrStats(FunctionName$,Neval&&,BestFstar,BestRstar(),NumIndependentSAHCrRuns&&,Nd&&,StopTime,StartTime)
LOCAL AS, i&&, N&&

AS = "Hill Climber results for FUNCTION "+FunctionName$+SCRLF+SCRLF+
  "Neval =" +STR$(Neval&&)+SCRLF+SCRLF+
  "Best F=" +STR$(BestFstar)+SCRLF+SCRLF+ " over " +STR$(Nd&&)+SCRLF+SCRLF+ " runs " +STR$(N&&)+SCRLF+SCRLF+
FOR i&& = 1 TO Nd&& : AS = AS + "x(" +STR$(i&&)+")" +STR$(BestRstar(i&&))+SCRLF : NEXT i&&
AS = AS+SCRLF+"Runtime =" +STR$(ROUND((StopTime-StartTime),4))+SCRLF+SCRLF+"secs [" +STR$(ROUND((StopTime-StartTime)/60#),1))+SCRLF+SCRLF+" min]"

IF FunctionName$ = "LD_MONO" THEN
  N&& = FREEFILE
  OPEN "BestMONO.NEC" FOR APPEND AS #N&&
  PRINT #N&&,"": PRINT #N&&, AS
  CLOSE #N&&
END IF

```

```

END IF
MSGBOX(A$)
END SUB 'sahcrunstats()
'-----
SUB ShrinkDecisionSpace(ShrinkFactor,Nd&&,BestFitnessCoords())
LOCAL i&&
FOR i&& = 1 TO Nd&&
    X1Min(i&&) = MIN(MAX(BestFitnessCoords(i&&) - (1#-ShrinkFactor)*(BestFitnessCoords(i&&)-X1Min(i&&)),X1Min(i&&)),X1Max(i&&))
    X1Max(i&&) = MAX(MIN(BestFitnessCoords(i&&) + (1#-ShrinkFactor)*(X1Max(i&&)-BestFitnessCoords(i&&)),X1Max(i&&)),X1Min(i&&))
NEXT i&&
END SUB
'-----
SUB ISPD(NumPointsPerDimension&&,NumGammas&&,Np&&,Nd&&,R(),j&&) 'Initial Sample Point Distribution (ISPD) on "Point lines"
parallel to coordinate axes using internal gamma values.
LOCAL DeltaX1, De1X1, De2X2, Di, Gamma, GammaMin1, GammaMax1, GammaMin2, GammaMax2, De1Gamma1, De1Gamma2 AS EXT
LOCAL p&&, i&&, k&&, k&&, m&&, Num1Points&&, Num2Points&&, x1pointNum&&, x2pointNum&&, GammaNum&&, StartingPointOffset&&
LOCAL A$, B$, C$
IF NumGammas&& MOD 2 <> 0 THEN
    MSGBOX("WARNING! # gammas must be an even number. Execution terminated.") : END
END IF
GammaMin1 = 0.05# : GammaMax1 = 0.49# : De1Gamma1 = (GammaMax1 - GammaMin1)/(NumGammas&&/2-1)
GammaMin2 = 0.51# : GammaMax2 = 0.95# : De1Gamma2 = (GammaMax2 - GammaMin2)/(NumGammas&&/2-1)
StartingPointOffset&& = (GammaNum&&-1)*NumPointsPerDimension&&*Nd&&
FOR GammaNum&& = 1 TO NumGammas&&
    IF GammaNum&& <= NumGammas&&/2 THEN
        Gamma = GammaMin1 + (GammaNum&&-1)*De1Gamma1
    ELSE
        Gamma = GammaMin2 + (GammaNum&&-NumGammas&&/2-1)*De1Gamma2
    END IF
    StartingPointOffset&& = (GammaNum&&-1)*NumPointsPerDimension&&*Nd&&
    FOR i&& = 1 TO Nd&&
        FOR p&& = 1 TO Np&&\NumGammas&&
            R(p&&+StartingPointOffset&&,i&&,j&&) = X1Min(i&&) + Gamma*(X1Max(i&&)-X1Min(i&&))
        NEXT p&&
    NEXT i&&
    FOR i&& = 1 TO Nd&& 'place sample points probe line-by-probe line (i&& is dimension [coordinate] number)
        DeltaXi = (X1Max(i&&)-X1Min(i&&))/(NumPointsPerDimension&&-1)
        FOR k&& = 1 TO NumPointsPerDimension&&
            p&& = k&& + NumPointsPerDimension&&*(i&&-1) 'point # without offset
            R(p&&+StartingPointOffset&&,i&&,j&&) = X1Min(i&&) + (k&&-1)*DeltaXi
        NEXT k&&
    NEXT i&&
NEXT GammaNum&&
END SUB 'ISPD()
'-----
FUNCTION Int2STR$(m&&) : Int2STR$ = REMOVE$(STR$(m&&),ANY" ") : END FUNCTION
FUNCTION FP2STR$(x) : FP2STR$ = REMOVE$(STR$(x),ANY" ") : END FUNCTION
FUNCTION FP2STR2$(x1) : FP2STR2$ = REMOVE$(STR$(x1),ANY" ") : END FUNCTION
'-----
SUB SampleObjectiveSpace(FunctionName$,Nd&&,Neva1&&,Lumpiness)
LOCAL X1(), X2(), FofX1, FofX2, DeltaX1, DeltaX, MaxSlope, MinSlope, DeltaSlope, DiagFraction, Slopes(), NormalizedSlope() AS EXT
LOCAL F(), Fmin, Fmax, DeltaF, VarFunctionValue, VarNormalizedSlope AS EXT
LOCAL AvgFunctionValue, SigFunctionValue, AvgNormalizedSlope, SigNormalizedSlope AS EXT
LOCAL NormalizedFunctionValue(), FunctionValueHistogram(), NormalizedFunctionValueHistogram(), SlopeHistogram(), NormalizedSlopeHistogram() AS EXT
LOCAL BucketBottom, BucketTop AS EXT
LOCAL NumSamplePoints&&, SP&&, i&&, N&&
LOCAL AverageFunctionValue$, SigmaFunctionValue$, AverageNormalizedSlope$, SigmaNormalizedSlope$, LumpinessIndex$, AS
LOCAL NumHistogramBuckets&&, BucketNum&&, MaxBucketPoints&&
LOCAL FuncValHistAVG, FuncValHistSIG, FuncValHistVAR, SlopeValHistAVG, SlopeValHistVAR, SlopeValHistSIG AS EXT
LOCAL FuncValHistSIGMA$, FuncValHistAVERAGES, SlopeValHistAVERAGES, SlopeValHistSIGMA$
LOCAL InterDecileNormFUNCTIONrelFreq, InterDecileNormSLOPERelFreq, TenPctPoint, NinetyPctPoint AS EXT
LOCAL Ten2NinetyNormFUNCre1Freq$, Ten2NinetyNormSLOPERelFreq$
'----- SETUP -----
NumSamplePoints&& = MAX(100*Nd&&,500)
REDIM Slopes(1 TO NumSamplePoints&&), NormalizedSlope(1 TO NumSamplePoints&&)
REDIM F(1 TO NumSamplePoints&&), NormalizedFunctionValue(1 TO NumSamplePoints&&)
REDIM X1(1 TO NumSamplePoints&&, 1 TO Nd&&, 0 TO 0), X2(1 TO NumSamplePoints&&, 1 TO Nd&&, 0 TO 0)
DiagFraction = 0.05# : NumHistogramBuckets&& = 100/1000
'----- Randomly Sample Objective Space -----
FOR SP&& = 1 TO NumSamplePoints&& create random sample points X1
    FOR i&& = 1 TO Nd&& : X1(SP&&,i&&,0) = X1Min(i&&)+RandomNum(0##,1##)*(X1Max(i&&)-X1Min(i&&)) : NEXT i&&
NEXT SP&&
DeltaX1 = DiagFraction*DiagLength
FOR SP&& = 1 TO NumSamplePoints&& 'offset SP to create new set X2
    FOR i&& = 1 TO Nd&&
        X2(SP&&,i&&,0) = X2(SP&&,i&&,0) + Sign(RandomNum(-1##,1##))*DeltaX1 'randomly add/subtract DeltaX from SP coordinates
        X2(SP&&,i&&,0) = MIN(MAX(X2(SP&&,i&&,0),X1Min(i&&)),X1Max(i&&)) 'keep coordinate value inside DS
    NEXT i&&
NEXT SP&&
'----- Get Min/Max Function Values/Slopes at Each SP -----
Fmax = -1E4200 : Fmin = -Fmax 'get min/max function values
MaxSlope = -1E4200 : MinSlope = -MaxSlope 'get min/max slopes
FOR SP&& = 1 TO NumSamplePoints&& compute fitnesses at point SP&& and "average" slope at each sample point
    DeltaX = 0# : FOR i&& = 1 TO Nd&& : DeltaX = DeltaX + (X1(SP&&,i&&,0)-X2(SP&&,i&&,0))^2 : NEXT i&& : DeltaX = SQR(DeltaX)
    FofX1 = ObjectiveFunction(X1(),Nd&&,SP&&,0,FunctionName$)
    FofX2 = ObjectiveFunction(X2(),Nd&&,SP&&,0,FunctionName$)
    F(SP&&) = FofX1
    IF FofX1 >= Fmax THEN Fmax = FofX1
    IF FofX1 <= Fmin THEN Fmin = FofX1
    Slopes(SP&&) = ABS(FofX1-FofX2)/DeltaX
    IF Slopes(SP&&) >= MaxSlope THEN MaxSlope = Slopes(SP&&)
    IF Slopes(SP&&) <= MinSlope THEN MinSlope = Slopes(SP&&)
NEXT SP&&
DeltaF = Fmax - Fmin 'range of function values
DeltaSlope = MaxSlope-MinSlope 'range of slopes
'----- Normalized Function Values at Each SP -----
FOR SP&& = 1 TO NumSamplePoints&&
    NormalizedFunctionValue(SP&&) = (F(SP&&)-Fmin)/DeltaF 'note: y=(x-a)/(b-a) maps interval [a,b] into [0,1]
NEXT SP&&
AvgFunctionValue = 0# : FOR SP&& = 1 TO NumSamplePoints&& : AvgFunctionValue = AvgFunctionValue + NormalizedFunctionValue(SP&&) : NEXT SP&& 'AVG
Function Value = AvgFunctionValue/NumSamplePoints&&
AverageFunctionValue$ = "0"+REMOVE$(STR$(ROUND(AvgFunctionValue,3)),ANY" ")
IF AvgFunctionValue = 0# THEN AverageFunctionValue$ = "0.0"

```



```

MSGBOX(FunctionName$+" : <norm slope>="AverageNormalizedSlope$+" [0,1], Sig="SigmaNormalizedSlope$+", Lumpiness="+LumpinessIndex$+
  SCRLF$CRLF+"Any key for slope histogram.")
'----- Plot Normalized Function Value Histogram VER #1 -----
OPEN "FuncValHistogram.DAT" FOR OUTPUT AS #N&&
FOR BucketNum&& = 1 TO NumHistogramBuckets&&-1
  BucketBottom = (BucketNum&&-1)/NumHistogramBuckets&& : BucketTop = BucketNum&&/NumHistogramBuckets&&
  PRINT #N&&, USING("#####", BucketBottom, BucketTop), "NormalizedFunctionValueHistogram(BucketNum&&)"
NEXT BucketNum&&
BucketBottom = (NumHistogramBuckets&&-1)/NumHistogramBuckets&& : BucketTop = 1#
PRINT #N&&, USING("#####", BucketBottom, BucketTop), "NormalizedFunctionValueHistogram(BucketNum&&)"
CLOSE #N&&
CALL CreateGnuplotINIFile(0.2##*ScreenWidth&, 0.2##*ScreenHeight&, 0.6##*ScreenWidth&, 0.6##*ScreenHeight&)
AS = FunctionName$+" FUNCTION VALUE HISTOGRAM(n"+"RF: AVG="+FuncValHistAVERAGES$+", SD="+FuncValHistSIGMA$+", Range="+TenNinetyNormFuncRelFreq$+" [10-
90% nF]
CALL TwoDplot("FuncValHistogram.DAT", AS, "0.7","0.7", "Normalized Function Value\n\n", ".\n\nRelative Frequency", _
  "","","","","","", "wgnuplot.exe", " with points pt 8 ps .6 lw 0.5", "")
MSGBOX(FunctionName$+" : Any key for slope histogram.")
'----- Plot Normalized Slope Histogram VER #1 -----
OPEN "SlopeHistogram.DAT" FOR OUTPUT AS #N&&
FOR BucketNum&& = 1 TO NumHistogramBuckets&&-1
  BucketBottom = (BucketNum&&-1)/NumHistogramBuckets&& : BucketTop = BucketNum&&/NumHistogramBuckets&&
  PRINT #N&&, USING("#####", BucketBottom, BucketTop), "NormalizedSlopeHistogram(BucketNum&&)"
NEXT BucketNum&&
BucketBottom = (NumHistogramBuckets&&-1)/NumHistogramBuckets&& : BucketTop = 1#
PRINT #N&&, USING("#####", BucketBottom, BucketTop), "NormalizedSlopeHistogram(BucketNum&&)"
CLOSE #N&&
CALL CreateGnuplotINIFile(0.2##*ScreenWidth&, 0.2##*ScreenHeight&, 0.6##*ScreenWidth&, 0.6##*ScreenHeight&)
AS = FunctionName$+" SLOPE HISTOGRAM(n"+"RF: AVG="+SlopeValHistAVERAGES$+", SD="+SlopeValHistSIGMA$+", Range="+TenNinetyNormSLOPERelFreq$+" [10-90%
nF]
CALL TwoDplot("SlopeHistogram.DAT", AS, "0.7","0.7", "Relative Slope\n\n", ".\n\nRelative Frequency", _
  "","","","","","", "wgnuplot.exe", " with points pt 8 ps .6 lw 0.5", "")
GOTO skipVER2plots
'----- Plot Normalized Function Value Histogram VER #2 -----
OPEN "FuncValHistogram.DAT" FOR OUTPUT AS #N&&
FOR BucketNum&& = 1 TO NumHistogramBuckets&&-1
  BucketBottom = (BucketNum&&-1)/NumHistogramBuckets&& : BucketTop = BucketNum&&/NumHistogramBuckets&&
  PRINT #N&&, USING("#####", BucketBottom, BucketTop), "NormalizedFunctionValueHistogram(BucketNum&&), (BucketBottom+BucketTop)/2##"
NEXT BucketNum&&
BucketBottom = (NumHistogramBuckets&&-1)/NumHistogramBuckets&& : BucketTop = 1#
PRINT #N&&, USING("#####", BucketBottom, BucketTop), "NormalizedFunctionValueHistogram(BucketNum&&), (BucketBottom+BucketTop)/2##"
CLOSE #N&&
CALL CreateGnuplotINIFile(0.2##*ScreenWidth&, 0.2##*ScreenHeight&, 0.6##*ScreenWidth&, 0.6##*ScreenHeight&)
AS = FunctionName$+" FUNCTION VALUE HISTOGRAM(n"+"RF: AVG="+FuncValHistAVERAGES$+", SD="+FuncValHistSIGMA$+", Range="+TenNinetyNormFuncRelFreq$+" [10-
90% nF]
CALL TwoDplot("FuncValHistogram.DAT", AS, "0.7","0.7", "Relative Frequency\n\n", ".\n\nNormalized Function Value", _
  "","","","","","", "wgnuplot.exe", " with points pt 8 ps .6 lw 0.5", "")
MSGBOX(FunctionName$+" : Any key for slope histogram.")
'----- Plot Normalized Slope Histogram VER #2 -----
OPEN "SlopeHistogram.DAT" FOR OUTPUT AS #N&&
FOR BucketNum&& = 1 TO NumHistogramBuckets&&-1
  BucketBottom = (BucketNum&&-1)/NumHistogramBuckets&& : BucketTop = BucketNum&&/NumHistogramBuckets&&
  PRINT #N&&, USING("#####", BucketBottom, BucketTop), "NormalizedSlopeHistogram(BucketNum&&), (BucketBottom+BucketTop)/2##"
NEXT BucketNum&&
BucketBottom = (NumHistogramBuckets&&-1)/NumHistogramBuckets&& : BucketTop = 1#
PRINT #N&&, USING("#####", BucketBottom, BucketTop), "NormalizedSlopeHistogram(BucketNum&&), (BucketBottom+BucketTop)/2##"
CLOSE #N&&
CALL CreateGnuplotINIFile(0.2##*ScreenWidth&, 0.2##*ScreenHeight&, 0.6##*ScreenWidth&, 0.6##*ScreenHeight&)
AS = FunctionName$+" SLOPE HISTOGRAM(n"+"RF: AVG="+SlopeValHistAVERAGES$+", SD="+SlopeValHistSIGMA$+", Range="+TenNinetyNormSLOPERelFreq$+" [10-90%
nF]
CALL TwoDplot("SlopeHistogram.DAT", AS, "0.7","0.7", "Relative Frequency\n\n", ".\n\nNormalized Slope", _
  "","","","","","", "wgnuplot.exe", " with points pt 8 ps .6 lw 0.5", "")
skipVER2plots:
END SUB 'SampObjectiveSpace()
'-----
SUB IPD(Np&&, Nd&&, Niter&&, R(), Gamma) 'Initial Sample Point Distribution (IPD) on "Point Lines" Parallel to coordinate Axes
LOCAL Deltaxi, DelX1, DelX2, Di AS EXT
LOCAL NumPointsPerDimension&&, p&&, i&&, k&&, NumX1points&&, NumX2points&&, x1pointNum&&, x2pointNum&&
IF Nd&& > 1 THEN
  NumPointsPerDimension&& = Np&&/Nd&& 'even #
ELSE
  NumPointsPerDimension&& = Np&&
END IF
FOR i&& = 1 TO Nd&&
  FOR p&& = 1 TO Np&&
    R(p&&, i&&, 0) = X1Min(i&&) + Gamma*(X1Max(i&&)-X1Min(i&&))
  NEXT p&&
NEXT i&&
FOR i&& = 1 TO Nd&& 'place SPS point line-by-point line (i&& is dimension [coordinate] number)
  Deltaxi = (X1Max(i&&)-X1Min(i&&))/(NumPointsPerDimension&&-1)
  FOR k&& = 1 TO NumPointsPerDimension&&
    p&& = k&& + NumPointsPerDimension&&*(i&&-1) 'probe #
    R(p&&, i&&, 0) = X1Min(i&&) + (k&&-1)*Deltaxi
  NEXT k&&
NEXT i&&
END SUB 'IPD()
'-----
SUB GetBestFitness(M(), Np&&, StepNumber&&, BestFitness, BestProbenumber&&, BestIteration&&)
LOCAL p&&, jj&&, AS
BestFitness = -1E4200 'very large negative number
FOR jj&& = 0 TO StepNumber&&
  FOR p&& = 1 TO Np&&
    IF M(p&&, jj&&) >= BestFitness THEN
      BestFitness = M(p&&, jj&&) : BestProbenumber&& = p&& : BestIteration&& = jj&&
    END IF
  NEXT p&&
NEXT jj&&
END SUB 'GetBestFitness()
'-----
FUNCTION HasFITNESSsaturated$(NavgSteps&, j&&, Np&&, Nd&&, M(), R(), DiagLength)
LOCAL AS, B$
LOCAL k&&, p&&
LOCAL BestFitness, SumOfBestFitnesses, BestFitnessStep, FitnessSatTOL AS EXT
AS = "NO" : B$ = "j="+STR$(j&&)+CHR$(13)
FitnessSatTOL = 0.0001## '0.000001## 'tolerance for FITNESS saturation
IF j&& < NavgSteps& + 10 THEN GOTO ExitHasFITNESSsaturated 'execute at least 10 steps after averaging interval before performing this check

```

```

SumOfBestFitnesses = 0##
FOR k&& = j&&-NavgSteps&+1 TO j&& 'GET BEST FITNESSES STEP-BY-STEP FOR NavgSteps& INCLUDING THIS STEP j&& AND COMPUTE AVERAGE VALUE.
  BestFitness = M(k&&,1) 'ORIG CODE 03-23-2010: THIS IS A MISTAKE!
  BestFitness = -1E4200 'THIS LINE CORRECTED 03-23-2010 PER DISCUSSION WITH ROB GREEN.
  'INITIALIZE BEST FITNESS AT k&&-th TIME STEP TO AN EXTREMELY LARGE NEGATIVE NUMBER.
  FOR p&& = 1 TO Np&& 'PROBE-BY-PROBE GET MAXIMUM FITNESS
    IF M(p&&,k&&) >= BestFitness THEN BestFitness = M(p&&,k&&)
  NEXT p&&
  IF k&& = j&& THEN BestFitnessStepJ = BestFitness 'IF AT THE END OF AVERAGING INTERVAL, SAVE BEST FITNESS FOR CURRENT TIME STEP j&&
  SumOfBestFitnesses = SumOfBestFitnesses + BestFitness
NEXT k&&
IF ABS(SumOfBestFitnesses/NavgSteps&-BestFitnessStepJ) <= FitnessSatTOL THEN AS = "YES" 'saturation if (avg value - last value) are within TOL
EXIThasFITNESSsaturated:
  HasFITNESSsaturated$ = AS
END FUNCTION 'HasFITNESSsaturated$()
'-----
SUB RetrieveErrantsamplePoints2(Np&&,Nd&&,j&&,R(),A(),Frep) 'added 04-01-10
LOCAL AS, ProbeInsideSstepJ$, ProbeInsideSstepJminus1$
LOCAL p&&, i&&, k&&
LOCAL Xik, dMax, EtaIK(), EtaStar, SumSQ, MagRjrj1, MagAjl1, Numerator, Denom AS EXT
FOR p&& = 1 TO Np&& 'check every probe, probe-by-probe
  '----- Determine Probe Locations at Steps j&& and j&&-1 -----
  ProbeInsideSstepJ$ = "YES" 'presume probe is inside DS at step j&&
  FOR i&& = 1 TO Nd&& 'check to see if probe p lies outside DS (any coordinate beyond corresponding boundary coordinate)
    IF (R(p&&,i&&,j&&) > XIMax(i&&) OR R(p&&,i&&,j&&) < XIMin(i&&)) THEN 'probe lies outside DS
      ProbeInsideSstepJ$ = "NO" : EXIT FOR 'need only one coordinate outside DS
    END IF
  NEXT i&&
  ProbeInsideSstepJminus1$ = "YES" 'presume probe is inside DS at step j&&-1
  FOR i&& = 1 TO Nd&& 'check to see if probe p lies outside DS (any coordinate beyond corresponding boundary coordinate)
    IF (R(p&&,i&&,j&&-1) > XIMax(i&&) OR R(p&&,i&&,j&&-1) < XIMin(i&&)) THEN 'probe lies outside DS
      ProbeInsideSstepJminus1$ = "NO" : EXIT FOR 'need only one coordinate outside DS
    END IF
  NEXT i&&
  '----- If Probe is outside at Both Steps, Use Old Scheme to Reposition -----
  IF ProbeInsideSstepJ$ = "NO" AND ProbeInsideSstepJminus1$ = "NO" THEN 'probe p&& is outside DS at both iterations => use old Frep scheme to
  reposition
    FOR i&& = 1 TO Nd&&
      IF R(p&&,i&&,j&&-1) < XIMin(i&&) THEN R(p&&,i&&,j&&-1) = MAX(XIMin(i&&) + Frep*(R(p&&,i&&,j&&-2)-XIMin(i&&)),XIMin(i&&))
      IF R(p&&,i&&,j&&-1) > XIMax(i&&) THEN R(p&&,i&&,j&&-1) = MIN(XIMax(i&&) - Frep*(XIMax(i&&)-R(p&&,i&&,j&&-2)),XIMax(i&&))
      IF R(p&&,i&&,j&&) < XIMin(i&&) THEN R(p&&,i&&,j&&) = MAX(XIMin(i&&) + Frep*(R(p&&,i&&,j&&-1)-XIMin(i&&)),XIMin(i&&))
      IF R(p&&,i&&,j&&) > XIMax(i&&) THEN R(p&&,i&&,j&&) = MIN(XIMax(i&&) - Frep*(XIMax(i&&)-R(p&&,i&&,j&&-1)),XIMax(i&&))
    NEXT i&&
    END IF 'ProbeInsideSstepJ$ = "NO" AND ProbeInsideSstepJminus1$ = "NO"
  '----- If Probe is Outside at Step j&& but Inside at Step j&&-1 Then Use Reposition using Directional Information -----
  IF ProbeInsideSstepJ$ = "NO" AND ProbeInsideSstepJminus1$ = "YES" THEN 'probe p&& is outside DS at step j&& and inside at step j&&-1 => use scheme
  that preserves directional information
    REDIM EtaIK(1 TO Nd&&, 1 TO 2) 'Eta(i&&,k&&)
    FOR i&& = 1 TO Nd&& 'compute array of Eta values
      FOR k&& = 1 TO 2
        SELECT CASE k&&
          CASE 1 : Xik = XIMin(i&&)
          CASE 2 : Xik = XIMax(i&&)
        END SELECT
        Numerator = Xik-R(p&&,i&&,j&&-1) : Denom = R(p&&,i&&,j&&)-R(p&&,i&&,j&&-1)
        IF ABS(Denom) <= 1E-10 THEN
          EtaIK(i&&,k&&) = 0## 'DO NOT REPOSITION
        ELSE
          EtaIK(i&&,k&&) = Numerator/Denom
        END IF
      NEXT k&&
    NEXT i&&
    EtaStar = 1E4200 'very large POSITIVE number
    FOR i&& = 1 TO Nd&& 'get min Eta value >= 0
      FOR k&& = 1 TO 2
        IF EtaIK(i&&,k&&) <= EtaStar AND EtaIK(i&&,k&&) >= 0## THEN EtaStar = EtaIK(i&&,k&&)
      NEXT k&&
    NEXT i&&
    IF EtaStar < 0## OR EtaStar > 1## THEN MSGBOX("WARNING! EtaStar="+STR$(EtaStar))
    SumSQ = 0## : FOR i&& = 1 TO Nd&& : SumSQ = SumSQ + (R(p&&,i&&,j&&)-R(p&&,i&&,j&&-1))^2 : NEXT i&& : MagRjrj1 = SQR(SumSQ) 'magnitude of [(Rp at
    step j) MINUS (Rp at step j-1)]
    dMax = EtaStar*MagRjrj1 'distance to nearest boundary plane from position of probe p&& at step j&&-1
    SumSQ = 0## : FOR i&& = 1 TO Nd&& : SumSQ = SumSQ + A(p&&,i&&,j&&-1)^2 : NEXT i&& : MagAjl1 = SQR(SumSQ) 'magnitude of acceleration at step j-1
    FOR i&& = 1 TO Nd&& 'reposition probe p using acceleration directional information
      R(p&&,i&&,j&&) = R(p&&,i&&,j&&-1) + Frep*dMax*A(p&&,i&&,j&&-1)/MagAjl1 'unit vector in direction of acceleration preserves acceleration
      'directional information
    IF dMax = DiagLength THEN MSGBOX("WARNING! dMax="+STR$(dMax)+" Diag="+STR$(DiagLength)+" MAG Ajl1="+STR$(MagAjl1)+" Frep="+STR$(Frep)+"
    EtaStar="+STR$(EtaStar))
  NEXT i&&

```

```

        END IF 'ProbeInsideStep1$ = "NO" AND ProbeInsideStep1minus1$ = "YES"
    NEXT p&& 'process next probe
END SUB 'RetrieveErrantPoints2()
'-----
SUB RetrieveErrantPoints(Np&&,Nd&&,j&&,R(),Frep) 'original version, does not include acceleration vector directional information
LOCAL p&&, i&&
FOR p&& = 1 TO Np&&
    FOR i&& = 1 TO Nd&&
        IF R(p&&, i&&, j&&) < XiMin(i&&) THEN R(p&&, i&&, j&&) = MAX(XiMin(i&&) + Frep*(R(p&&, i&&, j&&-1) - XiMin(i&&)), XiMin(i&&)) 'CHANGED 02-07-10
        IF R(p&&, i&&, j&&) > XiMax(i&&) THEN R(p&&, i&&, j&&) = MIN(XiMax(i&&) - Frep*(XiMax(i&&) - R(p&&, i&&, j&&-1)), XiMax(i&&))
    NEXT i&&
NEXT p&&
END SUB 'RetrieveErrantPoints()
'-----
SUB ResetDecisionSpaceBoundaries(Nd&&)
LOCAL i&&
FOR i&& = 1 TO Nd&& : XiMin(i&&) = StartingXiMin(i&&) : XiMax(i&&) = StartingXiMax(i&&) : NEXT i&&
END SUB 'ResetDecisionSpaceBoundaries()
'-----
SUB CopyBestMatrices(Np&&,Nd&&,Niter&&,R(),M(),Rbest(),Mbest())
LOCAL p&&, i&&, j&&
REDIM Rbest(1 TO Np&&, 1 TO Nd&&, 0 TO Niter&&), Mbest(1 TO Np&&, 0 TO Niter&&) 're-initializes Best Position vector/Fitness matrices to zero
FOR j&& = 0 TO Niter&& 'step-by-step
    FOR p&& = 1 TO Np&& 'for each probe
        Mbest(p&&, j&&) = M(p&&, j&&) 'best fitness matrix
        FOR i&& = 1 TO Nd&& 'for each coordinate
            Rbest(p&&, i&&, j&&) = R(p&&, i&&, j&&) 'best position vector matrix
        NEXT i&&
    NEXT p&&
NEXT j&&
END SUB 'CopyBestMatrices()
'-----
FUNCTION SlopeRatio(M(),Np&&,StepNumber&&)
LOCAL p&& 'probe #
LOCAL NumSteps&&
LOCAL BestFitnessATStepNumber, BestFitnessATStepNumberMinus1, BestFitnessATStepNumberMinus2, Z AS EXT
Z = 1## 'assumes no slope change
IF StepNumber&& < 10 THEN GOTO ExitSlopeRatio 'need at least 10 steps for this test
NumSteps&& = 2
BestFitnessATStepNumber = M(1,StepNumber&&) : FOR p&& = 1 TO Np&& : IF M(p&&,StepNumber&&) >= BestFitnessATStepNumber
THEN BestFitnessATStepNumber = M(p&&,StepNumber&&) : NEXT p&&
BestFitnessATStepNumberMinus1 = M(1,StepNumber&&-NumSteps&&) : FOR p&& = 1 TO Np&& : IF M(p&&,StepNumber&&-NumSteps&&) >=
BestFitnessATStepNumberMinus1 THEN BestFitnessATStepNumberMinus1 = M(p&&,StepNumber&&-NumSteps&&) : NEXT p&&
BestFitnessATStepNumberMinus2 = M(1,StepNumber&&-2*NumSteps&&) : FOR p&& = 1 TO Np&& : IF M(p&&,StepNumber&&-2*NumSteps&&) >=
BestFitnessATStepNumberMinus2 THEN BestFitnessATStepNumberMinus2 = M(p&&,StepNumber&&-2*NumSteps&&) : NEXT p&&
Z = (BestFitnessATStepNumber - BestFitnessATStepNumberMinus1)/(BestFitnessATStepNumberMinus1 - BestFitnessATStepNumberMinus2)
ExitSlopeRatio:
SlopeRatio = Z
END FUNCTION 'SlopeRatio()
'-----
'----- PLOT RESULTS OF BEST RUN ON-SCREEN -----
SUB PlotResults(FunctionName$,Nd&&,BestFitnessOverall,BestNp&&,BestGamma,Neval&&,Rbest(),Mbest(),BestSamplePointNumberOverall1&&,_
BestIterationOverall1&&,LastIterationBestRun&&,Alpha,Beta)
LOCAL LastIteration&&, BestFitnessIteration&&, NumPaths&&, MaxIdsamplePointsPlotted&&, i&&, j&&, Np&&, k&&
LOCAL RepositionFactor$, PlaceInitialPoints$, InitialAcceleration$, AS, BS
LOCAL G, DeltaT, Frep AS EXT
Np&& = BestNp&&Nd&&
G = 2## : DeltaT = 1## : Frep = 0.5## : RepositionFactor$ = "VARIABLE" : PlaceInitialPoints$ = "UNIFORM ON-AXIS" : InitialAcceleration$ = "FIXED" 'THESE
ARE NOW HARDCWIRED IN THE CFO EQUATIONS
BS = "" : IF Nd&& > 1 THEN BS = "s"
AS = FunctionName$ + CHR$(13) +
"Best Fitness = " + REMOVE$(STR$(ROUND(BestFitnessOverall,10)),ANY" ") + " returned by" + CHR$(13) +
"Sample Point # " + REMOVE$(STR$(BestSamplePointNumberOverall1&&),ANY" ") +
"at Iteration # " + REMOVE$(STR$(BestIterationOverall1&&),ANY" ") + " " + $CRLF +
"Total Function Evaluations = " + STR$(Neval&&) + CHR$(13) +
"Using " + $TSP$ + " " + CHR$(13) +
"p" + REMOVE$(STR$(BestSamplePointNumberOverall1&&),ANY" ") + " coordinate" + BS + " " + CHR$(13)
FOR i&& = 1 TO Nd&& : AS = AS + STR$(i&&) + " " + REMOVE$(STR$(ROUND(Rbest(BestSamplePointNumberOverall1&&, i&&, BestIterationOverall1&&),8)),ANY" ") + CHR$(13)
: NEXT i&&
MSGBOX(AS)
'-----
'----- PLOT EVOLUTION OF BEST FITNESS, AVG DISTANCE & BEST SAMPLE POINT # -----
CALL PlotBestFitnessEvolution(Nd&&,Np&&,LastIterationBestRun&&,G,DeltaT,Alpha,Beta,Frep,Mbest(),PlaceInitialPoints$,InitialAcceleration$,_
RepositionFactor$,FunctionName$,BestGamma)
CALL PlotAveragedDistance(Nd&&,Np&&,LastIterationBestRun&&,G,DeltaT,Alpha,Beta,Frep,Mbest(),PlaceInitialPoints$,InitialAcceleration$,_
RepositionFactor$,FunctionName$,BestGamma)
CALL PlotBestProbeEvolution(Nd&&,Np&&,LastIterationBestRun&&,G,DeltaT,Alpha,Beta,Frep,Mbest(),PlaceInitialPoints$,InitialAcceleration$,_
RepositionFactor$,FunctionName$,BestGamma)
'-----
'----- PLOT Paths OF BEST PROBES FOR 2/3-D FUNCTIONS -----
IF Nd&& = 2 THEN
    NumPaths&& = 10 : CALL Plot2DbestProbePaths(NumPaths&&,Mbest(),Rbest(),Np&&,Nd&&,LastIterationBestRun&&,FunctionName$)
    NumPaths&& = 16 : CALL Plot2DindividualProbePaths(NumPaths&&,Mbest(),Rbest(),Np&&,Nd&&,LastIterationBestRun&&,FunctionName$)
END IF
IF Nd&& = 3 THEN
    NumPaths&& = 4 : CALL Plot3DbestProbePaths(NumPaths&&,Mbest(),Rbest(),Np&&,Nd&&,LastIterationBestRun&&,FunctionName$)
END IF
'-----
'----- For 1-D Objective Functions, Tabulate Probe Coordinates & If Np&& <= MaxIdsamplePointsPlotted&& Plot Evolution of Probe Positions -----

```

```

IF Nd&& = 1 THEN
    MaxIdsamplePointsPlotted&& = 15
    CALL
    TabulateIDProbeCoordinates(MaxIdsamplePointsPlotted&&,Nd&&,Np&&,LastIterationBestRun&&,G,DeltaT,Alpha,Beta,Frep,Rbest(),Mbest(),PlaceInitialPoints$,InitialAc
    celeration$,RepositionFactor$,FunctionName$,BestGamma)
    IF Np&& <= MaxIdsamplePointsPlotted&& THEN _
    CALL
    PlotIDProbePositions(MaxIdsamplePointsPlotted&&,Nd&&,Np&&,LastIterationBestRun&&,G,DeltaT,Alpha,Beta,Frep,Rbest(),Mbest(),PlaceInitialPoints$,InitialAccele
    ration$,RepositionFactor$,FunctionName$,BestGamma)
    CALL CLEANUP 'delete probe coordinate plot files, if any
END IF
END SUB 'PlotResults()
'-----
'FORGET THIS IDEA !!!!
FUNCTION Probeweight(Nd&&,R(),p&&,j&&) 'computes a 'weighting factor' based on probe's position (greater weight if closer to decision space boundary)
LOCAL MinDistCoordinate&&, i&& 'Dimension number. Remember, XiMin(), XiMax()& DiagonalLength are GLOBAL.
LOCAL MinDistance, dstar, Maxweight AS EXT
MinDistance = DiagonalLength 'largest dimension of decision space
FOR i&& = 1 TO Nd&& 'compute distance to closest boundary
    IF ABS(R(p&&,i&&,j&&))-XiMin(i&&) <= MinDistance THEN
        MinDistance = ABS(R(p&&,i&&,j&&))-XiMin(i&&) : MinDistCoordinate&& = i&&
    END IF
    IF ABS(XiMax(i&&)-R(p&&,i&&,j&&)) <= MinDistance THEN
        MinDistance = ABS(XiMax(i&&)-R(p&&,i&&,j&&)) : MinDistCoordinate&& = i&&
    END IF
NEXT i&&
dstar = MinDistance/(XiMax(MinDistCoordinate&&)-XiMin(MinDistCoordinate&&)) 'normalized minimum distance, [0-1]
Maxweight = 2##
' Probeweight = 1## + 2##*Maxweight*abs(dstar-0.5##)
' Probeweight = 1## + 4##*Maxweight*(dstar-0.5##)^2
END FUNCTION 'Probeweight()
'-----
'FORGET THIS IDEA !!!!
FUNCTION Probeweight2(Nd&&,Np&&,R(),MO,p&&,j&&) 'computes a 'weighting factor' based on probe's position (greater weight if closer to decision space
boundary)
LOCAL MinDistCoordinate&&, Probenum&&, BestProbeThisStep&&, i&& 'dimension number. Remember, XiMin(), XiMax()& DiagonalLength are GLOBAL.
LOCAL Distance, SumSQ, dstar, Maxweight, BestFitnessThisStep AS EXT
BestFitnessThisStep = M(1,j&&)
FOR Probenum&& = 1 TO Np&& 'get number of best sample point this step
    IF M(Probenum&&,j&&) >= BestFitnessThisStep THEN
        BestFitnessThisStep = M(Probenum&&,j&&) : BestProbeThisStep&& = Probenum&&
    END IF
NEXT Probenum&&
SumSQ = 0##
FOR i&& = 1 TO Nd&& 'compute distance from probe #p&& to the best sample point this step
    SumSQ = (R(p&&,i&&,j&&) - R(BestProbeThisStep&&,i&&,j&&))^2
NEXT i&&
Distance = SQR(SumSQ)
dstar = Distance/DiagonalLength 'range [0-1]
'-----
'----- Compute weight Factor -----
'-----
Maxweight = 0##
' Probeweight2 = 1## + 2##*Maxweight*abs(dstar-0.5##)
' Probeweight2 = 1## + 4##*Maxweight*(dstar-0.5##)^2
END FUNCTION 'Probeweight2()
'-----
SUB CheckNECFiles(NECFileError$)
LOCAL N&&
NECFileError$ = "NO"
'----- NEC Files Required for PBM Antenna Benchmarks -----
IF DIR$(("n41_2k1.exe") = "" THEN
    MSGBOX("WARNING! 'n41_2k1.exe' not found. Run terminated.") : NECFileError$ = "YES" : EXIT SUB
END IF
N&& = FREEFILE : OPEN "ENDERR.DAT" FOR OUTPUT AS #N&& : PRINT #N&&, "NO" : CLOSE #N&&
N&& = FREEFILE : OPEN "FILE_MSG.DAT" FOR OUTPUT AS #N&& : PRINT #N&&, "NO" : CLOSE #N&&
N&& = FREEFILE : OPEN "NHSCALE.DAT" FOR OUTPUT AS #N&& : PRINT #N&&, "0.00001" : CLOSE #N&&
END SUB
'===== FUNCTION DEFINITIONS =====
FUNCTION ObjectiveFunction(R(),Nd&&,p&&,j&&,FunctionName$) 'Objective function to be MAXIMIZED is defined here
SELECT CASE FunctionName$
CASE "RASTRIGIN" : ObjectiveFunction = RASTRIGIN(R(),Nd&&,p&&,j&&) 'Rastrigin (n-D)
CASE "EXPONENTIAL" : ObjectiveFunction = EXPONENTIAL(R(),Nd&&,p&&,j&&) 'Exponential (n-D)
CASE "COSINEMIX" : ObjectiveFunction = COSINEMIX(R(),Nd&&,p&&,j&&) 'Cosine Mixture (n-D)
CASE "ParrottF4" : ObjectiveFunction = ParrottF4(R(),Nd&&,p&&,j&&) 'Parrott F4 (1-D)
CASE "SGO" : ObjectiveFunction = SGO(R(),Nd&&,p&&,j&&) 'SGO Function (2-D)
CASE "GP" : ObjectiveFunction = GoldsteinPrice(R(),Nd&&,p&&,j&&) 'Goldstein-Price Function (2-D)
CASE "STEP" : ObjectiveFunction = StepFunction(R(),Nd&&,p&&,j&&) 'Step Function (n-D)
CASE "SCHWEFEL_226" : ObjectiveFunction = Schwefel226(R(),Nd&&,p&&,j&&) 'Schwefel Prob. 2.26 (n-D)

```

```

CASE "COLVILLE" : ObjectiveFunction = Colville(R(),Nd&&,p&&,j&&) 'Colville Function (4-D)
CASE "GRIEWANK" : ObjectiveFunction = Griewank(R(),Nd&&,p&&,j&&) 'Griewank Function (n-D)
CASE "HIMMELBLAU" : ObjectiveFunction = Himmelblau(R(),Nd&&,p&&,j&&) 'Himmelblau Function (2-D)
CASE "ROSENBRCK" : ObjectiveFunction = Rosenbrock(R(),Nd&&,p&&,j&&) 'Rosenbrock Function (n-D)
CASE "SPHERE" : ObjectiveFunction = Sphere(R(),Nd&&,p&&,j&&) 'Sphere Function (n-D)
CASE "HIMMELBLAUNLO" : ObjectiveFunction = HIMMELBLAUNLO(R(),Nd&&,p&&,j&&) 'Himmelblau NLO (5-D)
CASE "TRIPPOD" : ObjectiveFunction = Tripod(R(),Nd&&,p&&,j&&) 'Tripod (2-D)
CASE "ROSENBRCKF6" : ObjectiveFunction = RosenbrockF6(R(),Nd&&,p&&,j&&) 'RosenbrockF6 (10-D)
CASE "GEARTRAIN" : ObjectiveFunction = GearTrain(R(),Nd&&,p&&,j&&) 'Gear Train (4-D)
CASE "ACKLEY" : ObjectiveFunction = ACKLEY(R(),Nd&&,p&&,j&&) 'Ackley's Function (n-D)
CASE "COMPRESSIONSPRING" : ObjectiveFunction = CompressionSpring(R(),Nd&&,p&&,j&&) 'Compression Spring (3-D)

----- GSO Paper Benchmark Functions -----
CASE "F1" : ObjectiveFunction = F1(R(),Nd&&,p&&,j&&) 'F1 (n-D)
CASE "F2" : ObjectiveFunction = F2(R(),Nd&&,p&&,j&&) 'F2 (n-D)
CASE "F3" : ObjectiveFunction = F3(R(),Nd&&,p&&,j&&) 'F3 (n-D)
CASE "F4" : ObjectiveFunction = F4(R(),Nd&&,p&&,j&&) 'F4 (n-D)
CASE "F5" : ObjectiveFunction = F5(R(),Nd&&,p&&,j&&) 'F5 (n-D)
CASE "F6" : ObjectiveFunction = F6(R(),Nd&&,p&&,j&&) 'F6 (n-D)
CASE "F7" : ObjectiveFunction = F7(R(),Nd&&,p&&,j&&) 'F7 (n-D)
CASE "F8" : ObjectiveFunction = F8(R(),Nd&&,p&&,j&&) 'F8 (n-D)
CASE "F9" : ObjectiveFunction = F9(R(),Nd&&,p&&,j&&) 'F9 (n-D)
CASE "F10" : ObjectiveFunction = F10(R(),Nd&&,p&&,j&&) 'F10 (n-D)
CASE "F11" : ObjectiveFunction = F11(R(),Nd&&,p&&,j&&) 'F11 (n-D)
CASE "F12" : ObjectiveFunction = F12(R(),Nd&&,p&&,j&&) 'F12 (n-D)
CASE "F13" : ObjectiveFunction = F13(R(),Nd&&,p&&,j&&) 'F13 (n-D)
CASE "F14" : ObjectiveFunction = F14(R(),Nd&&,p&&,j&&) 'F14 (2-D)
CASE "F15" : ObjectiveFunction = F15(R(),Nd&&,p&&,j&&) 'F15 (4-D)
CASE "F16" : ObjectiveFunction = F16(R(),Nd&&,p&&,j&&) 'F16 (2-D)
CASE "F17" : ObjectiveFunction = F17(R(),Nd&&,p&&,j&&) 'F17 (2-D)
CASE "F18" : ObjectiveFunction = F18(R(),Nd&&,p&&,j&&) 'F18 (2-D)
CASE "F19" : ObjectiveFunction = F19(R(),Nd&&,p&&,j&&) 'F19 (3-D)
CASE "F20" : ObjectiveFunction = F20(R(),Nd&&,p&&,j&&) 'F20 (6-D)
CASE "F21" : ObjectiveFunction = F21(R(),Nd&&,p&&,j&&) 'F21 (4-D)
CASE "F22" : ObjectiveFunction = F22(R(),Nd&&,p&&,j&&) 'F22 (4-D)
CASE "F23" : ObjectiveFunction = F23(R(),Nd&&,p&&,j&&) 'F23 (4-D)

----- PBM Antenna Benchmarks -----
CASE "PBM_1" : ObjectiveFunction = PBM_1(R(),Nd&&,p&&,j&&) 'PBM_1 (2-D)
CASE "PBM_2" : ObjectiveFunction = PBM_2(R(),Nd&&,p&&,j&&) 'PBM_2 (2-D)
CASE "PBM_3" : ObjectiveFunction = PBM_3(R(),Nd&&,p&&,j&&) 'PBM_3 (2-D)
CASE "PBM_4" : ObjectiveFunction = PBM_4(R(),Nd&&,p&&,j&&) 'PBM_4 (2-D)
CASE "PBM_5" : ObjectiveFunction = PBM_5(R(),Nd&&,p&&,j&&) 'PBM_5 (2-D)

----- DIPOLE-LOADED MONOPOLE -----
CASE "LD_MONO" : ObjectiveFunction = LD_MONO(R(),Nd&&,p&&,j&&) 'DIPOLE-LOADED MONOPOLE ON PEC GROUND (Altsuler, 1997)

END SELECT
END FUNCTION 'ObjectiveFunction()
'-----
SUB GetFunctionRunParameters(FunctionName$,Nd&&,DiagLength)
LOCAL i&&, NumPointsPerDimension&&, NN&&, NumCollinearElements&&, A$, Np&&, Niter&&
SELECT CASE FunctionName$
CASE "RASTRIGIN"
----- Dimensionality -----
A$ = INPUTBOX$("Dimension, Nd?", "RASTRIGIN Dimensionality", "2")
Nd&& = VAL(A$) : Np&& = 8
MSGBOX("Rastrigin Nd="+int2STR$(Nd&&))
REDIM XiMin(1 TO Nd&&), XiMax(1 TO Nd&&) : FOR i&& = 1 TO Nd&& : XiMin(i&&) = -5.12## : XiMax(i&&) = 5.12## : NEXT i&&
REDIM StartingXiMin(1 TO Nd&&), StartingXiMax(1 TO Nd&&) : FOR i&& = 1 TO Nd&& : StartingXiMin(i&&) = XiMin(i&&) : StartingXiMax(i&&) = XiMax(i&&) : NEXT i&&
CASE "EXPONENTIAL" '(n-D)
----- Dimensionality -----
A$ = INPUTBOX$("Dimension, Nd?", "EXPONENTIAL Dimensionality", "2")
Nd&& = VAL(A$) : Np&& = 8
MSGBOX("Exponential Nd="+int2STR$(Nd&&))
REDIM XiMin(1 TO Nd&&), XiMax(1 TO Nd&&) : FOR i&& = 1 TO Nd&& : XiMin(i&&) = -1## : XiMax(i&&) = 1## : NEXT i&&
REDIM StartingXiMin(1 TO Nd&&), StartingXiMax(1 TO Nd&&) : FOR i&& = 1 TO Nd&& : StartingXiMin(i&&) = XiMin(i&&) : StartingXiMax(i&&) = XiMax(i&&) : NEXT i&&
CASE "COSINEMIX" '(n-D)
----- Dimensionality -----
A$ = INPUTBOX$("Dimension, Nd?", "COSINE MIX Dimensionality", "2")
Nd&& = VAL(A$) : Np&& = 8
MSGBOX("Cosine Mix Nd="+int2STR$(Nd&&))
'call CheckCosineMix(Nd&&)
REDIM XiMin(1 TO Nd&&), XiMax(1 TO Nd&&) : FOR i&& = 1 TO Nd&& : XiMin(i&&) = -1## : XiMax(i&&) = 1## : NEXT i&&
REDIM StartingXiMin(1 TO Nd&&), StartingXiMax(1 TO Nd&&) : FOR i&& = 1 TO Nd&& : StartingXiMin(i&&) = XiMin(i&&) : StartingXiMax(i&&) = XiMax(i&&) : NEXT i&&
CASE "ACKLEY" '(n-D)
----- Dimensionality -----
A$ = INPUTBOX$("Dimension, Nd?", "ACKLEY Dimensionality", "2")
Nd&& = VAL(A$) : Np&& = 8
MSGBOX("Ackley Nd="+int2STR$(Nd&&))
REDIM XiMin(1 TO Nd&&), XiMax(1 TO Nd&&) : FOR i&& = 1 TO Nd&& : XiMin(i&&) = -30## : XiMax(i&&) = 30## : NEXT i&&
REDIM StartingXiMin(1 TO Nd&&), StartingXiMax(1 TO Nd&&) : FOR i&& = 1 TO Nd&& : StartingXiMin(i&&) = XiMin(i&&) : StartingXiMax(i&&) = XiMax(i&&) : NEXT i&&
CASE "ParrottF4"
Nd&& = 1 : Np&& = 3
REDIM XiMin(1 TO Nd&&), XiMax(1 TO Nd&&) : XiMin(1) = 0## : XiMax(1) = 1##
REDIM StartingXiMin(1 TO Nd&&), StartingXiMax(1 TO Nd&&) : FOR i&& = 1 TO Nd&& : StartingXiMin(i&&) = XiMin(i&&) : StartingXiMax(i&&) = XiMax(i&&) : NEXT i&&
CASE "SGO"
Nd&& = 2 : Np&& = 8
REDIM XiMin(1 TO Nd&&), XiMax(1 TO Nd&&) : FOR i&& = 1 TO Nd&& : XiMin(i&&) = -50## : XiMax(i&&) = 50## : NEXT i&&
REDIM StartingXiMin(1 TO Nd&&), StartingXiMax(1 TO Nd&&) : FOR i&& = 1 TO Nd&& : StartingXiMin(i&&) = XiMin(i&&) : StartingXiMax(i&&) = XiMax(i&&) : NEXT i&&
CASE "GP"

```

```

Nd&& = 2 : Np&& = 8
REDIM XiMin(1 TO Nd&&), XiMax(1 TO Nd&&) : FOR i&& = 1 TO Nd&& : XiMin(i&&) = -100## : XiMax(i&&) = 100## : NEXT i&&
REDIM StartingXiMin(1 TO Nd&&), StartingXiMax(1 TO Nd&&) : FOR i&& = 1 TO Nd&& : StartingXiMin(i&&) = XiMin(i&&) : StartingXiMax(i&&) =
XiMax(i&&) : NEXT i&&
CASE "STEP"
Nd&& = 2 : Np&& = 8
REDIM XiMin(1 TO Nd&&), XiMax(1 TO Nd&&) : FOR i&& = 1 TO Nd&& : XiMin(i&&) = -100## : XiMax(i&&) = 100## : NEXT i&&
REDIM XiMin(1 TO Nd&&), XiMax(1 TO Nd&&) : XiMin(1) = 72## : XiMax(1) = 78## : XiMin(2) = 27## : XiMax(2) = 33## 'use this to plot STEP detail
REDIM StartingXiMin(1 TO Nd&&), StartingXiMax(1 TO Nd&&) : FOR i&& = 1 TO Nd&& : StartingXiMin(i&&) = XiMin(i&&) : StartingXiMax(i&&) =
XiMax(i&&) : NEXT i&&
CASE "SCHWEFEL_226"
----- Dimensionality -----
A$ = INPUTBOX("Dimension, Nd?", "SCHWEFEL Dimensionality", "2")
Nd&& = VAL(A$) : Np&& = 8
MSGBOX("Schwefel Nd="&int2STR$(Nd&&))
REDIM XiMin(1 TO Nd&&), XiMax(1 TO Nd&&) : FOR i&& = 1 TO Nd&& : XiMin(i&&) = -500## : XiMax(i&&) = 500## : NEXT i&&
REDIM StartingXiMin(1 TO Nd&&), StartingXiMax(1 TO Nd&&) : FOR i&& = 1 TO Nd&& : StartingXiMin(i&&) = XiMin(i&&) : StartingXiMax(i&&) =
XiMax(i&&) : NEXT i&&
CASE "COLVILLE"
Nd&& = 4 : Np&& = 16
REDIM XiMin(1 TO Nd&&), XiMax(1 TO Nd&&) : FOR i&& = 1 TO Nd&& : XiMin(i&&) = -10## : XiMax(i&&) = 10## : NEXT i&&
REDIM StartingXiMin(1 TO Nd&&), StartingXiMax(1 TO Nd&&) : FOR i&& = 1 TO Nd&& : StartingXiMin(i&&) = XiMin(i&&) : StartingXiMax(i&&) =
XiMax(i&&) : NEXT i&&
CASE "GRIEWANK"
----- Dimensionality -----
A$ = INPUTBOX("Dimension Nd?", "GRIEWANK Dimensionality", "2")
Nd&& = VAL(A$) : Np&& = 8
MSGBOX("Griewank Nd="&int2STR$(Nd&&))
REDIM XiMin(1 TO Nd&&), XiMax(1 TO Nd&&) : FOR i&& = 1 TO Nd&& : XiMin(i&&) = -600## : XiMax(i&&) = 600## : NEXT i&&
REDIM StartingXiMin(1 TO Nd&&), StartingXiMax(1 TO Nd&&) : FOR i&& = 1 TO Nd&& : StartingXiMin(i&&) = XiMin(i&&) : StartingXiMax(i&&) =
XiMax(i&&) : NEXT i&&
CASE "HIMMELBLAU"
Nd&& = 2 : Np&& = 8
REDIM XiMin(1 TO Nd&&), XiMax(1 TO Nd&&) : FOR i&& = 1 TO Nd&& : XiMin(i&&) = -6## : XiMax(i&&) = 6## : NEXT i&&
REDIM StartingXiMin(1 TO Nd&&), StartingXiMax(1 TO Nd&&) : FOR i&& = 1 TO Nd&& : StartingXiMin(i&&) = XiMin(i&&) : StartingXiMax(i&&) =
XiMax(i&&) : NEXT i&&
CASE "ROSENBRÖCK" '(n-D)
Nd&& = 2 : Np&& = 8
REDIM XiMin(1 TO Nd&&), XiMax(1 TO Nd&&) : FOR i&& = 1 TO Nd&& : XiMin(i&&) = -2## : XiMax(i&&) = 2## : NEXT i&& : XiMin(i&&) = -6## : XiMax(i&&) =
6## : NEXT i&&
REDIM StartingXiMin(1 TO Nd&&), StartingXiMax(1 TO Nd&&) : FOR i&& = 1 TO Nd&& : StartingXiMin(i&&) = XiMin(i&&) : StartingXiMax(i&&) =
XiMax(i&&) : NEXT i&&
CASE "SPHERE" '(n-D)
Nd&& = 2 : Np&& = 8
REDIM XiMin(1 TO Nd&&), XiMax(1 TO Nd&&) : FOR i&& = 1 TO Nd&& : XiMin(i&&) = -100## : XiMax(i&&) = 100## : NEXT i&&
REDIM StartingXiMin(1 TO Nd&&), StartingXiMax(1 TO Nd&&) : FOR i&& = 1 TO Nd&& : StartingXiMin(i&&) = XiMin(i&&) : StartingXiMax(i&&) =
XiMax(i&&) : NEXT i&&
CASE "HIMMELBLAUNLO" '(5-D)
Nd&& = 5 : Np&& = 20
REDIM XiMin(1 TO Nd&&), XiMax(1 TO Nd&&)
XiMin(1) = 78## : XiMax(1) = 102##
XiMin(2) = 33## : XiMax(2) = 45##
XiMin(3) = 27## : XiMax(3) = 45##
XiMin(4) = 27## : XiMax(4) = 45##
XiMin(5) = 27## : XiMax(5) = 45##
REDIM StartingXiMin(1 TO Nd&&), StartingXiMax(1 TO Nd&&) : FOR i&& = 1 TO Nd&& : StartingXiMin(i&&) = XiMin(i&&) : StartingXiMax(i&&) =
XiMax(i&&) : NEXT i&&
CASE "TRIPOD" '(2-D)
Nd&& = 2 : Np&& = 8
REDIM XiMin(1 TO Nd&&), XiMax(1 TO Nd&&) : FOR i&& = 1 TO Nd&& : XiMin(i&&) = -100## : XiMax(i&&) = 100## : NEXT i&&
REDIM StartingXiMin(1 TO Nd&&), StartingXiMax(1 TO Nd&&) : FOR i&& = 1 TO Nd&& : StartingXiMin(i&&) = XiMin(i&&) : StartingXiMax(i&&) =
XiMax(i&&) : NEXT i&&
CASE "ROSENBRÖCKF6" '(10-D)
Nd&& = 10
Np&& = 40
REDIM XiOffset(1 TO Nd&&)
*
* XiOffset(1) = 81.0232##
* XiOffset(2) = -48.3950##
* XiOffset(3) = 19.2316##
* XiOffset(4) = -2.3231##
* XiOffset(5) = 70.4338##
* XiOffset(6) = 47.1774##
* XiOffset(7) = -7.8558##
* XiOffset(8) = -86.6693##
* XiOffset(9) = 57.8552##
* XiOffset(10) = 0##
*
* XiOffset(1) = 80##
* XiOffset(2) = -50##
* XiOffset(3) = 20##
* XiOffset(4) = -3##
* XiOffset(5) = 70##
* XiOffset(6) = 47##
* XiOffset(7) = -8##
* XiOffset(8) = -87##
* XiOffset(9) = 58##
* XiOffset(10) = 0##
*
* XiOffset(1) = 5##
* XiOffset(2) = -25##
* XiOffset(3) = 5##
* XiOffset(4) = -15##
* XiOffset(5) = 5##
* XiOffset(6) = -25##
* XiOffset(7) = 25##
* XiOffset(8) = -5##
* XiOffset(9) = 5##
* XiOffset(10) = -15##

```



```

CASE "F13" '(n-D) Penalized #2
Nd&& = 30 : Np&& = 60
REDIM XiMin(1 TO Nd&&), XiMax(1 TO Nd&&) : FOR i&& = 1 TO Nd&& : XiMin(i&&) = -50## : XiMax(i&&) = 50## : NEXT i&&
REDIM StartingXiMin(1 TO Nd&&), StartingXiMax(1 TO Nd&&) : FOR i&& = 1 TO Nd&& : StartingXiMin(i&&) = XiMin(i&&) : StartingXiMax(i&&) = XiMax(i&&) : NEXT i&&
CASE "F14" '(2-D) Shekel's Foxholes
Nd&& = 2 : Np&& = 8
REDIM XiMin(1 TO Nd&&), XiMax(1 TO Nd&&) : FOR i&& = 1 TO Nd&& : XiMin(i&&) = -65.536## : XiMax(i&&) = 65.536## : NEXT i&&
REDIM StartingXiMin(1 TO Nd&&), StartingXiMax(1 TO Nd&&) : FOR i&& = 1 TO Nd&& : StartingXiMin(i&&) = XiMin(i&&) : StartingXiMax(i&&) = XiMax(i&&) : NEXT i&&
CASE "F15" '(4-D) Kowalik's Function
Nd&& = 4
Np&& = 16
REDIM XiMin(1 TO Nd&&), XiMax(1 TO Nd&&) : FOR i&& = 1 TO Nd&& : XiMin(i&&) = -5## : XiMax(i&&) = 5## : NEXT i&&
REDIM StartingXiMin(1 TO Nd&&), StartingXiMax(1 TO Nd&&) : FOR i&& = 1 TO Nd&& : StartingXiMin(i&&) = XiMin(i&&) : StartingXiMax(i&&) = XiMax(i&&) : NEXT i&&
CASE "F16" '(2-D) Camel Back
Nd&& = 2 : Np&& = 8
REDIM XiMin(1 TO Nd&&), XiMax(1 TO Nd&&) : FOR i&& = 1 TO Nd&& : XiMin(i&&) = -5## : XiMax(i&&) = 5## : NEXT i&&
REDIM StartingXiMin(1 TO Nd&&), StartingXiMax(1 TO Nd&&) : FOR i&& = 1 TO Nd&& : StartingXiMin(i&&) = XiMin(i&&) : StartingXiMax(i&&) = XiMax(i&&) : NEXT i&&
CASE "F17" '(2-D) Branin
Nd&& = 2 : Np&& = 8
REDIM XiMin(1 TO Nd&&), XiMax(1 TO Nd&&) : XiMin(1) = -5## : XiMax(1) = 10## : XiMin(2) = 0## : XiMax(2) = 15##
REDIM StartingXiMin(1 TO Nd&&), StartingXiMax(1 TO Nd&&) : FOR i&& = 1 TO Nd&& : StartingXiMin(i&&) = XiMin(i&&) : StartingXiMax(i&&) = XiMax(i&&) : NEXT i&&
CASE "F18" '(2-D) Goldstein-Price
Nd&& = 2 : Np&& = 8
REDIM XiMin(1 TO Nd&&), XiMax(1 TO Nd&&) : XiMin(1) = -2## : XiMax(1) = 2## : XiMin(2) = -2## : XiMax(2) = 2##
REDIM StartingXiMin(1 TO Nd&&), StartingXiMax(1 TO Nd&&) : FOR i&& = 1 TO Nd&& : StartingXiMin(i&&) = XiMin(i&&) : StartingXiMax(i&&) = XiMax(i&&) : NEXT i&&
CASE "F19" '(3-D) Hartman's Family #1
Nd&& = 3 : Np&& = 12
REDIM XiMin(1 TO Nd&&), XiMax(1 TO Nd&&) : FOR i&& = 1 TO Nd&& : XiMin(i&&) = 0## : XiMax(i&&) = 1## : NEXT i&&
REDIM StartingXiMin(1 TO Nd&&), StartingXiMax(1 TO Nd&&) : FOR i&& = 1 TO Nd&& : StartingXiMin(i&&) = XiMin(i&&) : StartingXiMax(i&&) = XiMax(i&&) : NEXT i&&
CASE "F20" '(6-D) Hartman's Family #2
Nd&& = 6 : Np&& = 24
REDIM XiMin(1 TO Nd&&), XiMax(1 TO Nd&&) : FOR i&& = 1 TO Nd&& : XiMin(i&&) = 0## : XiMax(i&&) = 1## : NEXT i&&
REDIM StartingXiMin(1 TO Nd&&), StartingXiMax(1 TO Nd&&) : FOR i&& = 1 TO Nd&& : StartingXiMin(i&&) = XiMin(i&&) : StartingXiMax(i&&) = XiMax(i&&) : NEXT i&&
CASE "F21" '(4-D) Shekel's Family m=5
Nd&& = 4 : Np&& = 16
REDIM XiMin(1 TO Nd&&), XiMax(1 TO Nd&&) : FOR i&& = 1 TO Nd&& : XiMin(i&&) = 0## : XiMax(i&&) = 10## : NEXT i&&
REDIM StartingXiMin(1 TO Nd&&), StartingXiMax(1 TO Nd&&) : FOR i&& = 1 TO Nd&& : StartingXiMin(i&&) = XiMin(i&&) : StartingXiMax(i&&) = XiMax(i&&) : NEXT i&&
CASE "F22" '(4-D) Shekel's Family m=7
Nd&& = 4 : Np&& = 16
REDIM XiMin(1 TO Nd&&), XiMax(1 TO Nd&&) : FOR i&& = 1 TO Nd&& : XiMin(i&&) = 0## : XiMax(i&&) = 10## : NEXT i&&
REDIM StartingXiMin(1 TO Nd&&), StartingXiMax(1 TO Nd&&) : FOR i&& = 1 TO Nd&& : StartingXiMin(i&&) = XiMin(i&&) : StartingXiMax(i&&) = XiMax(i&&) : NEXT i&&
CASE "F23" '(4-D) Shekel's Family m=10
Nd&& = 4 : Np&& = 16
REDIM XiMin(1 TO Nd&&), XiMax(1 TO Nd&&) : FOR i&& = 1 TO Nd&& : XiMin(i&&) = 0## : XiMax(i&&) = 10## : NEXT i&&
REDIM StartingXiMin(1 TO Nd&&), StartingXiMax(1 TO Nd&&) : FOR i&& = 1 TO Nd&& : StartingXiMin(i&&) = XiMin(i&&) : StartingXiMax(i&&) = XiMax(i&&) : NEXT i&&
CASE "PBM_1" '2-D
Nd&& = 2
NumPointsPerDimension&& = 2 '4 '20
Np&& = NumPointsPerDimension&&*Nd&&
Niter&& = 100
G = 2##
Alpha = 2##
Beta = 2##
DeltaT = 1##
Frep = 0.5##
PlaceInitialPoints$ = "UNIFORM ON-AXIS"
InitialAccelerations$ = "ZERO"
RepositionFactors$ = "VARIABLE" "FIXED"
Np&& = NumPointsPerDimension&&*Nd&&
REDIM XiMin(1 TO Nd&&), XiMax(1 TO Nd&&)
XiMin(1) = 0.5## : XiMax(1) = 3## 'dipole length, L, in wavelengths
XiMin(2) = 0## : XiMax(2) = PI/2 'polar angle, Theta, in Radians
REDIM StartingXiMin(1 TO Nd&&), StartingXiMax(1 TO Nd&&) : FOR i&& = 1 TO Nd&& : StartingXiMin(i&&) = XiMin(i&&) : StartingXiMax(i&&) = XiMax(i&&) : NEXT i&&
NN&& = FREEFILE : OPEN "INFILE.DAT" FOR OUTPUT AS #NN&& : PRINT #NN&&,"PBM1.NEC" : PRINT #NN&&,"PBM1.OUT" : CLOSE #NN&& 'NEC Input/Output Files
CASE "PBM_2" '2-D
AddNoiseToPBM2$ = "NO" "YES" "NO" "YES"
Nd&& = 2
NumPointsPerDimension&& = 4 '4 '20
Np&& = NumPointsPerDimension&&*Nd&&
Niter&& = 100
G = 2##
Alpha = 2##
Beta = 2##
DeltaT = 1##
Frep = 0.5##
PlaceInitialPoints$ = "UNIFORM ON-AXIS"
InitialAccelerations$ = "ZERO"
RepositionFactors$ = "VARIABLE" "FIXED"

```

```

Np&& = NumPointsPerDimension&&'Nd&&
REDIM XiMin(1 TO Nd&&), XiMax(1 TO Nd&&)
XiMin(1) = 5## : XiMax(1) = 15## 'dipole separation, D, in wavelengths
XiMin(2) = 0## : XiMax(2) = Pi 'polar angle, Theta, in Radians
REDIM StartingXiMin(1 TO Nd&&), StartingXiMax(1 TO Nd&&) : FOR i&& = 1 TO Nd&& : StartingXiMin(i&&) = XiMin(i&&) : StartingXiMax(i&&) =
XiMax(i&&) : NEXT i&&
NN&& = FREEFILE : OPEN "INFILE.DAT" FOR OUTPUT AS #NN&& : PRINT #NN&&,"PBM2.NEC" : PRINT #NN&&,"PBM2.OUT" : CLOSE #NN&&
CASE "PBM_3" '2-D
Nd&& = 2
NumPointsPerDimension&& = 4 '20
Np&& = NumPointsPerDimension&&'Nd&&
Niter&& = 100
G = 2##
Alpha = 2##
Beta = 2##
DeltaT = 1##
Frep = 0.5##
PlaceInitialPoints$ = "UNIFORM ON-AXIS"
InitialAcceleration$ = "ZERO"
RepositionFactor$ = "VARIABLE" "FIXED"
Np&& = NumPointsPerDimension&&'Nd&&
REDIM XiMin(1 TO Nd&&), XiMax(1 TO Nd&&)
XiMin(1) = 0## : XiMax(1) = 4## 'phase Parameter, beta (0-4)
XiMin(2) = 0## : XiMax(2) = Pi 'polar angle, Theta, in Radians
REDIM StartingXiMin(1 TO Nd&&), StartingXiMax(1 TO Nd&&) : FOR i&& = 1 TO Nd&& : StartingXiMin(i&&) = XiMin(i&&) : StartingXiMax(i&&) =
XiMax(i&&) : NEXT i&&
NN&& = FREEFILE : OPEN "INFILE.DAT" FOR OUTPUT AS #NN&& : PRINT #NN&&,"PBM3.NEC" : PRINT #NN&&,"PBM3.OUT" : CLOSE #NN&&
CASE "PBM_4" '2-D
Nd&& = 2
NumPointsPerDimension&& = 4 '6 '2 '4 '20
Np&& = NumPointsPerDimension&&'Nd&&
Niter&& = 100
G = 2##
Alpha = 2##
Beta = 2##
DeltaT = 1##
Frep = 0.5##
PlaceInitialPoints$ = "UNIFORM ON-AXIS"
InitialAcceleration$ = "ZERO"
RepositionFactor$ = "VARIABLE" "FIXED"
Np&& = NumPointsPerDimension&&'Nd&&
REDIM XiMin(1 TO Nd&&), XiMax(1 TO Nd&&)
XiMin(1) = 0.5## : XiMax(1) = 1.5## 'ARM LENGTH (NOT Total Length), wavelengths (0.5-1.5)
XiMin(2) = Pi/18## : XiMax(2) = Pi/2## 'Inner angle, Alpha, in Radians (Pi/18-Pi/2)
REDIM StartingXiMin(1 TO Nd&&), StartingXiMax(1 TO Nd&&) : FOR i&& = 1 TO Nd&& : StartingXiMin(i&&) = XiMin(i&&) : StartingXiMax(i&&) =
XiMax(i&&) : NEXT i&&
NN&& = FREEFILE : OPEN "INFILE.DAT" FOR OUTPUT AS #NN&& : PRINT #NN&&,"PBM4.NEC" : PRINT #NN&&,"PBM4.OUT" : CLOSE #NN&&
CASE "PBM_5"
NumCollinearElements&& = 6 '30 'EVEN or ODD: 6,7,10,13,16,24 used by PBM
Nd&& = NumCollinearElements&& - 1
NumPointsPerDimension&& = 4 '20
Np&& = NumPointsPerDimension&&'Nd&&
Niter&& = 100
G = 2##
Alpha = 2##
Beta = 2##
DeltaT = 1##
Frep = 0.5##
PlaceInitialPoints$ = "UNIFORM ON-AXIS"
InitialAcceleration$ = "ZERO"
RepositionFactor$ = "VARIABLE" "FIXED"
Nd&& = NumCollinearElements&& - 1
Np&& = NumPointsPerDimension&&'Nd&&
REDIM XiMin(1 TO Nd&&), XiMax(1 TO Nd&&) : FOR i&& = 1 TO Nd&& : XiMin(i&&) = 0.5## : XiMax(i&&) = 1.5## : NEXT i&&
REDIM StartingXiMin(1 TO Nd&&), StartingXiMax(1 TO Nd&&) : FOR i&& = 1 TO Nd&& : StartingXiMin(i&&) = XiMin(i&&) : StartingXiMax(i&&) =
XiMax(i&&) : NEXT i&&
NN&& = FREEFILE : OPEN "INFILE.DAT" FOR OUTPUT AS #NN&& : PRINT #NN&&,"PBM5.NEC" : PRINT #NN&&,"PBM5.OUT" : CLOSE #NN&&
CASE "LD_MONO" 'DIPOLE-LOADED MONOPOLE
----- Check for NEC Executable -----
IF DIR$( "M20_1kSegs_1kLd_1kIS.EXE" ) = "" THEN
MSGBOX("WARNING! NEC4_ID executable NEC4_ID_053011.EXE not found!"+CHR$(13)+CHR$(13)+_
RUN TERMINATED.)+CHR$(13)+CHR$(13)
EXIT SUB
END IF
Nd&& = 6
REDIM XiMin(1 TO Nd&&), XiMax(1 TO Nd&&)
XiMin(1) = 0.05## : XiMax(1) = 0.50## 'X1, wavelengths
XiMin(2) = 0.05## : XiMax(2) = 0.50## 'X2, wavelengths
XiMin(3) = 0.05## : XiMax(3) = 0.35## 'Z1, wavelengths
XiMin(4) = 0.01## : XiMax(4) = 0.10## 'Z2, wavelengths
XiMin(5) = 0.01## : XiMax(5) = 0.10## 'Z3, wavelengths
XiMin(6) = 0.05## : XiMax(6) = 0.30## 'Z4, wavelengths
XiMin(1) = 0.05## : XiMax(1) = 0.70## 'X1, wavelengths
XiMin(2) = 0.05## : XiMax(2) = 0.70## 'X2, wavelengths
XiMin(3) = 0.01## : XiMax(3) = 0.50## 'Z1, wavelengths
XiMin(4) = 0.01## : XiMax(4) = 0.30## 'Z2, wavelengths
XiMin(5) = 0.01## : XiMax(5) = 0.30## 'Z3, wavelengths
XiMin(6) = 0.01## : XiMax(6) = 0.70## 'Z4, wavelengths
REDIM StartingXiMin(1 TO Nd&&), StartingXiMax(1 TO Nd&&)
FOR i&& = 1 TO Nd&& : StartingXiMin(i&&) = XiMin(i&&) : StartingXiMax(i&&) = XiMax(i&&) : NEXT i&&
NN&& = FREEFILE : OPEN "INFILE.DAT" FOR OUTPUT AS #NN&& : PRINT #NN&&,"MONO.NEC" : PRINT #NN&&,"MONO.OUT" : CLOSE #NN&&
=====
END SELECT
IF Nd&& > 10 THEN Niter&& = MIN(Niter&&,200) 'to avoid array dimensioning problems
DiagLength = 0## : FOR i&& = 1 TO Nd&& : DiagLength = DiagLength + (XiMax(i&&)-XiMin(i&&))^2 : NEXT i&& : DiagLength = SQR(DiagLength) 'compute length of
decision space principal diagonal
END SUB 'GetFunctionRunParameters()
-----

```

```

FUNCTION RASTRIGIN(R(),Nd&&,p&&,j&&) '(n-D)
'MAXIMUM = ZERO @ [0]^Nd (n-D CASE).
'Reference:
'Pehlivanoglu, Y. V., "N New Particle Swarm Optimization Method Enhanced With a
'Periodic Mutation Strategy and Neural Networks," IEEE Trans. Evol. Computation,
'Vol. 17, No. 3, June 2013, pp. 436-452.
LOCAL Z, Xi AS EXT
LOCAL i&&
Z = 0##
FOR i&& = 1 TO Nd&&
Xi = R(p&&,i&&,j&&)
Z = Z + Xi^2 - 10##*COS(TwoPi*Xi)
NEXT i&&
RASTRIGIN = -(Z+10##*Nd&&)
END FUNCTION 'RASTRIGIN
'-----
SUB CheckCosineMix(Nd&&)
LOCAL R() AS EXT
LOCAL i&&
REDIM R(1 TO 1, 1 TO Nd&&, 0 TO 0)
FOR i&& = 1 TO Nd&& : R(1,i&&,0) = 0## : NEXT i&&
MSGBOX("Nd = "&STR$(Nd&&)+", CosMix(0^Nd)="+STR$(COSINEMIX(R),Nd&&,1,0))
END SUB 'CheckCosineMix()
'-----
FUNCTION COSINEMIX(R(),Nd&&,p&&,j&&) '(n-D)
'MAXIMUM = 0.1^Nd @ [0]^Nd (n-D CASE).
'Reference:
'Pehlivanoglu, Y. V., "N New Particle Swarm Optimization Method Enhanced With a
'Periodic Mutation Strategy and Neural Networks," IEEE Trans. Evol. Computation,
'Vol. 17, No. 3, June 2013, pp. 436-452.
LOCAL Z, Xi, Sum1, Sum2 AS EXT
LOCAL i&&
Z = 0## : Sum1 = 0## : Sum2 = 0##
FOR i&& = 1 TO Nd&&
Xi = R(p&&,i&&,j&&)
Sum1 = Sum1 + Xi^2
Sum2 = Sum2 + COS(FivePi*Xi)
NEXT i&&
Z = Sum1 - 0.1##*Sum2
COSINEMIX = -Z
END FUNCTION 'COSINEMIX
'-----
FUNCTION EXPONENTIAL(R(),Nd&&,p&&,j&&) '(n-D)
'MAXIMUM = 1 @ [0]^Nd (n-D CASE).
'Reference:
'Pehlivanoglu, Y. V., "N New Particle Swarm Optimization Method Enhanced With a
'Periodic Mutation Strategy and Neural Networks," IEEE Trans. Evol. Computation,
'Vol. 17, No. 3, June 2013, pp. 436-452.
LOCAL Z, Xi, Sum AS EXT
LOCAL i&&
Z = 0## : Sum = 0##
FOR i&& = 1 TO Nd&&
Xi = R(p&&,i&&,j&&)
Sum = Sum + Xi^2
NEXT i&&
Z = -EXP(-0.5##*Sum)
EXPONENTIAL = -Z
END FUNCTION 'EXPONENTIAL
'-----
FUNCTION ACKLEY(R(),Nd&&,p&&,j&&) '(n-D)
'MAXIMUM = ZERO (n-D CASE).
'References:
'Yao, X., Liu, Y., and Lin, G., "Evolutionary Programming Made Faster,"
'IEEE Trans. Evolutionary Computation, Vol. 3, No. 2, 82-102, Jul. 1999.
'Pehlivanoglu, Y. V., "N New Particle Swarm Optimization Method Enhanced With a
'Periodic Mutation Strategy and Neural Networks," IEEE Trans. Evol. Computation,
'Vol. 17, No. 3, June 2013, pp. 436-452.
LOCAL Z, Xi, Sum1, Sum2 AS EXT
LOCAL i&&
Z = 0## : Sum1 = 0## : Sum2 = 0##
FOR i&& = 1 TO Nd&&
Xi = R(p&&,i&&,j&&)
Sum1 = Sum1 + Xi^2
Sum2 = Sum2 + COS(TwoPi*Xi)
NEXT i&&
Z = -20##*EXP(-0.2##*SQR((Sum1/Nd&&))) - EXP(Sum2/Nd&&) + 20## + e
ACKLEY = -Z
END FUNCTION 'ACKLEY
'-----
FUNCTION ParrotF4(R(),Nd&&,p&&,j&&) 'Parrot F4 (1-D)
'MAXIMUM = 1 AT -0.0796875... WITH ZERO OFFSET (SEEMS TO WORK BEST WITH JUST 3 PROBES, BUT NOT ALLOWED IN THIS VERSION...)
'References:
'Beasley, D., D. R. Bull, and R. R. Martin, "A Sequential Niche Technique for Multimodal
Function Optimization," Evol. Comp. (WET Press), vol. 1, no. 2, 1993, pp. 101-125

```

```

' (online at http://citeseer.ist.psu.edu/beasley93sequential.html).
' Parrott, D., and X. Li, "Locating and Tracking Multiple Dynamic Optima by a Particle Swarm Model Using Speciation," IEEE Trans. Evol. Computation, vol. 10, no. 4, Aug. 2006, pp. 440-458.

LOCAL Z, X, offset AS EXT
offset = 0##
x = R(p&&,1,j&&)
Z = EXP(-2##*LOG(2##)*((x-0.08##-offset)/0.854##)^2)*(SIN(5##*PI*((x-offset)/0.75##-0.05##)))^6 'WARNING! This is a NATURAL LOG, NOT Log10!!!
ParrottF4 = Z
END FUNCTION 'ParrottF4()
'-----
FUNCTION SGO(R),Nd&&,p&&,j&& 'SGO Function (2-D)
'MAXIMUM = -130.8323226... @ (-2.8362075...,-2.8362075...) WITH ZERO OFFSET.
'Reference:
'Hsiao, Y., Chuang, C., Jhang, J., and Chien, C., "A Novel Optimization Algorithm: Space Gravitational Optimization," Proc. of 2005 IEEE International Conference on Systems, Man, and Cybernetics, 3, 2323-2328. (2005)
LOCAL x1, x2, Z, t1, t2, SGOx1offset, SGOx2offset AS EXT
SGOx1offset = 0## : SGOx2offset = 0##
' SGOx1offset = 40## : SGOx2offset = 10##
x1 = R(p&&,1,j&&) - SGOx1offset : x2 = R(p&&,2,j&&) - SGOx2offset
t1 = x1^4 - 16##*x1^2 + 0.5##*x1 : t2 = x2^4 - 16##*x2^2 + 0.5##*x2
Z = -(t1 + t2)
SGO = Z
END FUNCTION 'SGO()
'-----
FUNCTION GoldsteinPrice(R),Nd&&,p&&,j&& 'Goldstein-Price Function (2-D)
'MAXIMUM = -3 @ (0,-1) WITH ZERO OFFSET.
'Reference:
'Cui, Z., Zeng, J., and Sun, G. (2006) 'A Fast Particle Swarm Optimization,' Int'l. J. Innovative Computing, Information and Control, vol. 2, no. 6, December, pp. 1365-1380.
LOCAL Z, x1, x2, offset1, offset2, t1, t2 AS EXT
offset1 = 0## : offset2 = 0##
' offset1 = 20## : offset2 = -10##
x1 = R(p&&,1,j&&)-offset1 : x2 = R(p&&,2,j&&)-offset2
t1 = 1##+(x1+2-1##)^2*(19##-14##*x1-3##*x1^2-14##*x2+6##*x1*x2-3##*x2^2)
t2 = 30##+(2##*x1-3##*x2)^2*(18##-32##*x1+12##*x1^2+48##*x2-36##*x1*x2+27##*x2^2)
Z = t1*t2
GoldsteinPrice = -Z
END FUNCTION 'GoldsteinPrice()
'-----
FUNCTION StepFunction(R),Nd&&,p&&,j&& 'Step Function (n-D)
'MAXIMUM VALUE = 0 @ [offset]^n.
'Reference:
'Yao, X., Liu, Y., and Lin, G., "Evolutionary Programming Made Faster," IEEE Trans. Evolutionary Computation, Vol. 3, No. 2, 82-102, Jul. 1999.
LOCAL Offset, Z AS EXT
LOCAL i&&
Z = 0## : offset = 0## '75.123## '0##
FOR i&& = 1 TO Nd&&
IF Nd&& = 2 AND i&& = 1 THEN Offset = 75 '75##
IF Nd&& = 2 AND i&& = 2 THEN Offset = 35 '30 '35##
Z = Z + INT((R(p&&,i&&,j&&)-Offset) + 0.5##)^2
NEXT i&&
StepFunction = -Z
END FUNCTION 'StepFunction()
'-----
FUNCTION Schwefel226(R),Nd&&,p&&,j&& 'Schwefel Problem 2.26 (n-D)
'MAXIMUM = 0 @ [420.9687]^Nd (Nd CASE).
'References:
'Yao, X., Liu, Y., and Lin, G., "Evolutionary Programming Made Faster," IEEE Trans. Evolutionary Computation, Vol. 3, No. 2, 82-102, Jul. 1999.
'Pehlivanoglu, Y. V., "A New Particle Swarm Optimization Method Enhanced with a Periodic Mutation Strategy and Neural Networks," IEEE Trans. Evol. Computation, Vol. 17, No. 3, June 2013, pp. 436-452.
LOCAL Z, Xi AS EXT
LOCAL i&&
Z = 0##
FOR i&& = 1 TO Nd&&
Xi = R(p&&,i&&,j&&)
Z = Z + Xi*SIN(SQR(ABS(Xi)))
NEXT i&&
Schwefel226 = Z - 418.9829##*Nd&&
END FUNCTION 'SCHWEL226()
'-----
FUNCTION Colville(R),Nd&&,p&&,j&& 'Colville Function (4-D)
'MAXIMUM = 0 @ (1,1,1,1) WITH ZERO OFFSET.
'Reference: Doo-Hyun, and Se-Young, O., "A New Mutation Rule for Evolutionary Programming Motivated from Backpropagation Learning," IEEE Trans. Evolutionary Computation, Vol. 4, No. 2, pp. 188-190, July 2000.

```

```

LOCAL Z, x1, x2, x3, x4, offset AS EXT
offset = 0## '7.123##
x1 = R(p&&.1,j&&)-offset : x2 = R(p&&.2,j&&)-offset : x3 = R(p&&.3,j&&)-offset : x4 = R(p&&.4,j&&)-offset
Z = 100##*(x2-x1)^2 + (1##-x1)^2 + -
90##*(x4-x3)^2 + (1##-x3)^2 + -
10.1##*(x2-1##)^2 + (x4-1##)^2 + -
19.5##*(x2-1##)*(x4-1##)
Colville = -Z
END FUNCTION 'Colville()
'-----
FUNCTION Griewank(R(),Nd&&,p&&,j&&) 'Griewank (n-D)
'Max of zero at (0,...,0)
'References:
'-----
'Yao, X., Liu, Y., and Lin, G., "Evolutionary Programming Made Faster,"
'IEEE Trans. Evolutionary Computation, Vol. 3, No. 2, 82-102, Jul. 1999.
'Pehlivanoglu, Y. V., "N New Particle Swarm Optimization Method Enhanced with a
'Periodic Mutation Strategy and Neural Networks," IEEE Trans. Evol. Computation,
'vol. 17, No. 3, June 2013, pp. 436-452.
LOCAL Offset, Sum, Prod, Z, X1 AS EXT
LOCAL i&&
Sum = 0## : Prod = 1##
Offset = 0## '75.123##
FOR i&& = 1 TO Nd&&
    Xi = R(p&&.i&&,j&&) - offset
    Sum = Sum + Xi^2
    Prod = Prod*cos(Xi/SQR(i&&))
NEXT i&&
Z = Sum/4000## - Prod + 1##
Griewank = -Z
END FUNCTION 'Griewank()
'-----
FUNCTION Himmelblau(R(),Nd&&,p&&,j&&) 'Himmelblau (2-D)
LOCAL Z, x1, x2, offset AS EXT
offset = 0##
x1 = R(p&&.1,j&&)-offset : x2 = R(p&&.2,j&&)-offset
Z = 200## - (x1^2 + x2 - 11##)^2 - (x1+x2^2-7##)^2
Himmelblau = Z
END FUNCTION 'Himmelblau()
'-----
FUNCTION Rosenbrock(R(),Nd&&,p&&,j&&) 'Rosenbrock (n-D)
'MAXIMUM = 0 @ [1,...,1]^n (n-D CASE).
'Reference: Yao, X., Liu, Y., and Lin, G., "Evolutionary Programming Made Faster,"
'IEEE Trans. Evolutionary Computation, Vol. 3, No. 2, 82-102, Jul. 1999.
LOCAL Z, Xi, Xi1 AS EXT
LOCAL i&&
Z = 0##
FOR i&& = 1 TO Nd&&-1
    Xi = R(p&&.i&&,j&&) : Xi1 = R(p&&.i&&+1,j&&)
    Z = Z + 100##*(Xi1-Xi^2)^2 + (Xi-1##)^2
NEXT i&&
Rosenbrock = -Z
END FUNCTION 'ROSENBR0CK()
'-----
FUNCTION Sphere(R(),Nd&&,p&&,j&&) 'Sphere (n-D)
'MAXIMUM = 0 @ [0,...,0]^n (n-D CASE).
'Reference: Yao, X., Liu, Y., and Lin, G., "Evolutionary Programming Made Faster,"
'IEEE Trans. Evolutionary Computation, Vol. 3, No. 2, 82-102, Jul. 1999.
LOCAL Z, Xi, Xi1 AS EXT
LOCAL i&&
Z = 0##
FOR i&& = 1 TO Nd&&
    Xi = R(p&&.i&&,j&&)
    Z = Z + Xi^2
NEXT i&&
Sphere = -Z
END FUNCTION 'SPHERE()
'-----
FUNCTION HimmelblauNLO(R(),Nd&&,p&&,j&&) 'Himmelblau non-linear optimization (5-D)
'MAXIMUM - 31025.5562644972 @ (78.0,33.0,27.0709971052,45.0,44.9692425501)
'Reference: "Constrained Optimization using CODEQ," Mahamed G.H. Omran & Ayed Salman,
'Chaos, Solitons and Fractals, 42(2009), 662-668
LOCAL Z, x1, x2, x3, x4, x5, g1, g2, g3 AS EXT
Z = 1E4200
g1 = R(p&&.1,j&&) : x2 = R(p&&.2,j&&) : x3 = R(p&&.3,j&&) : x4 = R(p&&.4,j&&) : x5 = R(p&&.5,j&&)
g2 = 85.334407## + 0.0056858##*x2^x5 + 0.00026##*x1^x4 - 0.0022053##*x3^x5
g3 = 80.51249## + 0.0071317##*x2^x5 + 0.0029955##*x1^x2 + 0.0021813##*x3^x3
g3 = 9.300961## + 0.0047026##*x3^x5 + 0.0012547##*x1^x3 + 0.0019085##*x3^x4

```

```

IF g1## < 0 OR g1 > 92## OR g2 < 90## OR g2 > 110## OR g3 < 20## OR g3 > 25## THEN GOTO ExitHimmelblauNLO
Z = 5.3578547##*x3*x3 + 0.83568911##*x1*x5 + 37.29329##*x1 - 40792.1411##
ExitHimmelblauNLO:
HimmelblauNLO = -Z
END FUNCTION 'HimmelblauNLO()
'-----
FUNCTION Tripod(R(),Nd&&,p&&,j&&) 'Tripod (2-D)
'MAXIMUM = 0 at (0,-50)
'Reference: "Appendix: A mini-benchmark," Maurice Clerc
LOCAL Z, x1, x2, s1, s2, t1, t2, t3 AS EXT
x1 = R(p&&,1,j&&) : x2 = R(p&&,2,j&&)
s1 = Sign(x1) : s2 = Sign(x2)
t1 = (1##-s2)^(ABS(x1)+ABS(x2+50##))
t2 = 0.5##*(1##+s2)^(1##-s1)^(1##+ABS(x1+50##)+ABS(x2-50##))
t3 = (1##+s1)^(2##+ABS(x1-50##)+ABS(x2-50##))
Z = 0.5##*(t1 + t2 + t3)
Tripod = -Z
END FUNCTION 'Tripod()
'-----
FUNCTION Sign(X)
LOCAL Z AS EXT
Z = 1## : IF X < 0## THEN Z = -1##
Sign = Z
END FUNCTION
'-----
FUNCTION RosenbrockF6(R(),Nd&&,p&&,j&&) 'Rosenbrock F6 (10-D)
'WARNING !! 03-19-10 THIS FUNCTION CONTAINS ERRORS. SEE CLERC'S EMAIL!
'MAXIMUM = 394 at (0,-50)
'Reference: "Appendix: A mini-benchmark," Maurice Clerc (NOTE: Uses his notation...)
LOCAL Z, xi, xi1, zi, zi1, Sum AS EXT
LOCAL i&&
Sum = 0##
FOR i&& = 2 TO Nd&&
xi = R(p&&,i&&,j&&) : xi1 = R(p&&,i&&-1,j&&)
zi = xi - xiOffset(i&&) + 1## : zi1 = xi1 - xiOffset(i&&-1) + 1##
Sum = Sum + 100##*(zi1^2-zi)^2 + (zi1-1##)^2
NEXT i&&
Z = 390## + Sum
RosenbrockF6 = -Z
END FUNCTION 'RosenbrockF6()
'-----
FUNCTION CompressionSpring(R(),Nd&&,p&&,j&&) 'Compression Spring (3-D)
'MAXIMUM = 394 at (0,-50)
'Reference: "Appendix: A mini-benchmark," Maurice Clerc (NOTE: Uses his notation...)
LOCAL Z, x1, x2, x3, g1, g2, g3, g4, g5, Cf, Fmax, S, Lf, Lmax, SigP, SigPM, Fp, K, SigW AS EXT
Z = 1E4200
x1 = ROUND(R(p&&,1,j&&),0) : x2 = R(p&&,2,j&&) : x3 = ROUND(R(p&&,3,j&&),3)
Cf = 1## + 0.75##*x3/(x2-x3)+0.615##*x3/x2
Fmax = 1000## : S = 189000## : Lmax = 14## : SigPM = 6## : Fp = 300## : SigW = 1.25##
K = 11.5##*1E6*x3^4/(8##*x1*x2^3)
Lf = Fmax/K + 1.05##*(x1+2##)*x3
SigP = Fp/K
g1 = 8##*Cf*Fmax*x2/(p1*x3^3) - S
g2 = Lf - Lmax
g3 = SigP - SigPM
g4 = SigP - Fp/K 'WARNING! 03-19-10. THIS IS SATISFIED EXACTLY (SEE CLERC'S EMAIL - TYPO IN HIS BENCHMARKS)
g5 = SigW - (Fmax-Fp)/K
IF g1 > 0## OR g2 > 0## OR g3 > 0## OR g4 > 0## OR g5 > 0## THEN GOTO ExitCompressionSpring
Z = p1^2*x2*x3^2*(x1+1##)/4##
ExitCompressionSpring:
CompressionSpring = -Z
END FUNCTION 'CompressionSpring
'-----
FUNCTION GearTrain(R(),Nd&&,p&&,j&&) 'GearTrain (4-D)
'MAXIMUM = 394 at (0,-50)
'Reference: "Appendix: A mini-benchmark," Maurice Clerc (NOTE: Uses his notation...)
LOCAL Z, x1, x2, x3, x4 AS EXT
x1 = ROUND(R(p&&,1,j&&),0) : x2 = ROUND(R(p&&,2,j&&),0)
x3 = ROUND(R(p&&,3,j&&),0) : x4 = ROUND(R(p&&,4,j&&),0)
Z = (1##/6.931##-x1*x2/(x3*x4))^2
GearTrain = -Z
END FUNCTION 'GearTrain
'-----
FUNCTION F1(R(),Nd&&,p&&,j&&) 'F1 (n-D)
'MAXIMUM = ZERO (n-D CASE).

```

```

'Reference:
LOCAL Z, Xi AS EXT
LOCAL i&&
Z = 0##
FOR i&& = 1 TO Nd&&
  Xi = R(p&&,i&&,j&&)
  Z = Z + Xi^2
NEXT i&&
F1 = -Z
END FUNCTION 'F1
'-----
FUNCTION F2(R(),Nd&&,p&&,j&&) 'F2 (n-D)
'MAXIMUM = ZERO (n-D CASE).
'Reference:
LOCAL Sum, prod, Z, Xi AS EXT
LOCAL i&&
Z = 0## : Sum = 0## : Prod = 1##
FOR i&& = 1 TO Nd&&
  Xi = R(p&&,i&&,j&&)
  Sum = Sum+ ABS(Xi)
  Prod = Prod*ABS(Xi)
NEXT i&&
Z = Sum + Prod
F2 = -Z
END FUNCTION 'F2
'-----
FUNCTION F3(R(),Nd&&,p&&,j&&) 'F3 (n-D)
'MAXIMUM = ZERO (n-D CASE).
'Reference:
LOCAL Z, Xk, Sum AS EXT
LOCAL i&&, k&&
Z = 0##
FOR i&& = 1 TO Nd&&
  Sum = 0##
  FOR k&& = 1 TO i&&
    Xk = R(p&&,k&&,j&&)
    Sum = Sum + Xk
  NEXT k&&
  Z = Z + Sum^2
NEXT i&&
F3 = -Z
END FUNCTION 'F3
'-----
FUNCTION F4(R(),Nd&&,p&&,j&&) 'F4 (n-D)
'MAXIMUM = ZERO (n-D CASE).
'Reference:
LOCAL Z, Xi, MaxXi AS EXT
LOCAL i&&
MaxXi = -1E4200
FOR i&& = 1 TO Nd&&
  Xi = R(p&&,i&&,j&&)
  IF ABS(Xi) >= MaxXi THEN MaxXi = ABS(Xi)
NEXT i&&
F4 = -MaxXi
END FUNCTION 'F4
'-----
FUNCTION F5(R(),Nd&&,p&&,j&&) 'F5 (n-D)
'MAXIMUM = ZERO (n-D CASE).
'Reference:
LOCAL Z, Xi, XiPlus1 AS EXT
LOCAL i&&
Z = 0##
FOR i&& = 1 TO Nd&&-1
  Xi = R(p&&,i&&,j&&)
  XiPlus1 = R(p&&,i&&+1,j&&)
  Z = Z + (100##*(XiPlus1-Xi)^2+(Xi-1##))^2
NEXT i&&
F5 = -Z
END FUNCTION 'F5
'-----
FUNCTION F6(R(),Nd&&,p&&,j&&) 'F6 (n-D STEP)
'MAXIMUM VALUE = 0 @ [Offset]*n.
'Reference:

```

'Yao, X., Liu, Y., and Lin, G., "Evolutionary Programming Made Faster,"
'IEEE Trans. Evolutionary Computation, Vol. 3, No. 2, 82-102, Jul. 1999.

```
LOCAL Z AS EXT
LOCAL i&&
Z = 0##
FOR i&& = 1 TO Nd&&
    Z = Z + INT(R(p&&,i&&,j&&) + 0.5##)^2
NEXT i&&
F6 = -Z
END FUNCTION 'F6
'-----
FUNCTION F7(R(),Nd&&,p&&,j&&) 'F7
'MAXIMUM VALUE = 0 @ [Offset]^n.
'Reference:
'Yao, X., Liu, Y., and Lin, G., "Evolutionary Programming Made Faster,"
'IEEE Trans. Evolutionary Computation, Vol. 3, No. 2, 82-102, Jul. 1999.
LOCAL Z, Xi AS EXT
LOCAL i&&
Z = 0##
FOR i&& = 1 TO Nd&&
    Xi = R(p&&,i&&,j&&)
    Z = Z + i&&^Xi^4
NEXT i&&
F7 = -Z - RandomNum(0##,1##)
END FUNCTION 'F7
'-----
FUNCTION F8(R(),Nd&&,p&&,j&&) '(n-D) F8 [Schwefel Problem 2.26]
'MAXIMUM = 12,569.5 @ [420.8687]^30 (30-D CASE).
'Reference:
'Yao, X., Liu, Y., and Lin, G., "Evolutionary Programming Made Faster,"
'IEEE Trans. Evolutionary Computation, Vol. 3, No. 2, 82-102, Jul. 1999.
LOCAL Z, Xi AS EXT
LOCAL i&&
Z = 0##
FOR i&& = 1 TO Nd&&
    Xi = R(p&&,i&&,j&&)
    Z = Z - Xi*SIN(SQR(ABS(Xi)))
NEXT i&&
F8 = -Z
END FUNCTION 'F8
'-----
FUNCTION F9(R(),Nd&&,p&&,j&&) '(n-D) F9 [Rastrigin]
'MAXIMUM = ZERO (n-D CASE).
'Reference:
'Yao, X., Liu, Y., and Lin, G., "Evolutionary Programming Made Faster,"
'IEEE Trans. Evolutionary Computation, Vol. 3, No. 2, 82-102, Jul. 1999.
LOCAL Z, Xi AS EXT
LOCAL i&&
Z = 0##
FOR i&& = 1 TO Nd&&
    Xi = R(p&&,i&&,j&&)
    Z = Z + (Xi^2 - 10##*COS(TwoPi*Xi) + 10##)^2
NEXT i&&
F9 = -Z
END FUNCTION 'F9
'-----
FUNCTION F10(R(),Nd&&,p&&,j&&) '(n-D) F10 [Ackley's Function]
'MAXIMUM = ZERO (n-D CASE).
'Reference:
'Yao, X., Liu, Y., and Lin, G., "Evolutionary Programming Made Faster,"
'IEEE Trans. Evolutionary Computation, Vol. 3, No. 2, 82-102, Jul. 1999.
LOCAL Z, Xi, Sum1, Sum2 AS EXT
LOCAL i&&
Z = 0## : Sum1 = 0## : Sum2 = 0##
FOR i&& = 1 TO Nd&&
    Xi = R(p&&,i&&,j&&)
    Sum1 = Sum1 + Xi^2
    Sum2 = Sum2 + COS(TwoPi*Xi)
NEXT i&&
Z = -20##*EXP(-0.2##*SQR((Sum1/Nd&&)) - EXP(Sum2/Nd&&)) + 20## + e
F10 = -Z
END FUNCTION 'F10
'-----
FUNCTION F11(R(),Nd&&,p&&,j&&) '(n-D) F11
'MAXIMUM = ZERO (n-D CASE).
'Reference:
```

```

'Yao, X., Liu, Y., and Lin, G., "Evolutionary Programming Made Faster,"
'IEEE Trans. Evolutionary Computation, Vol. 3, No. 2, 82-102, Jul. 1999.
LOCAL Z, Xi, Sum, Prod AS EXT
LOCAL i&&
Z = 0## : Sum = 0## : Prod = 1##
FOR i&& = 1 TO Nd&&
  Xi = R(p&&, i&&, j&&)
  Sum = Sum + (Xi-100##)^2
  Prod = Prod*cos((Xi-100##)/SQR(i&&))
NEXT i&&
Z = Sum/4000## - Prod + 1##
F11 = -Z
END FUNCTION 'F11
'-----
FUNCTION u(Xi,a,k,m)
LOCAL Z AS EXT
Z = 0##
SELECT CASE Xi
CASE > a : Z = k*(Xi-a)^m
CASE < -a : Z = k*(-Xi-a)^m
END SELECT
u = Z
END FUNCTION
'-----
FUNCTION F12(RC, Nd&&, p&&, j&&) '(n-D) F12, Penalized #1
'Ref: Yao(1999). Max=0 @ (-1,-1,...,-1), -50<=xi<=50.
LOCAL Offset, Sum1, Sum2, Z, X1, Y1, Xn, Yn, Xi, Yi, XiPlus1, YiPlus1 AS EXT
LOCAL i&&, m&&, AS
X1 = R(p&&, 1, j&&) : Y1 = 1## + (X1-1##)/4##
Xn = R(p&&, Nd&&, j&&) : Yn = 1## + (Xn-1##)/4##
Sum1 = 0##
FOR i&& = 1 TO Nd&&-1
  Xi = R(p&&, i&&, j&&) : Yi = 1## + (Xi-1##)/4##
  XiPlus1 = R(p&&, i&&+1, j&&) : YiPlus1 = 1## + (XiPlus1-1##)/4##
  Sum1 = Sum1 + (Yi-1##)^2*(1##+10##*(SIN(Pi*YiPlus1))^2)
NEXT i&&
Sum1 = Sum1 + 10##*(SIN(Pi*Y1))^2 + (Yn-1##)^2
Sum1 = Pi*Sum1/Nd&&
Sum2 = 0##
FOR i&& = 1 TO Nd&&
  Xi = R(p&&, i&&, j&&)
  Sum2 = Sum2 + u(Xi, 10##, 100##, 4##)
NEXT i&&
Z = Sum1 + Sum2
F12 = -Z
END FUNCTION 'F12()
'-----
FUNCTION F13(RC, Nd&&, p&&, j&&) '(n-D) F13, Penalized #2
'Ref: Yao(1999). Max=0 @ (1,1,...,1), -50<=xi<=50.
LOCAL Offset, Sum1, Sum2, Z, Xi, Xn, XiPlus1, X1 AS EXT
LOCAL i&&, m&&, AS
X1 = R(p&&, 1, j&&) : Xn = R(p&&, Nd&&, j&&)
Sum1 = 0##
FOR i&& = 1 TO Nd&&-1
  Xi = R(p&&, i&&, j&&) : XiPlus1 = R(p&&, i&&+1, j&&)
  Sum1 = Sum1 + (Xi-1##)^2*(1##+(SIN(3##*Pi*XiPlus1))^2)
NEXT i&&
Sum1 = Sum1 + (SIN(Pi*3##*X1))^2 + (Xn-1##)^2*(1##+(SIN(TwoPi*Xn))^2)
Sum2 = 0##
FOR i&& = 1 TO Nd&&
  Xi = R(p&&, i&&, j&&)
  Sum2 = Sum2 + u(Xi, 5##, 100##, 4##)
NEXT i&&
Z = Sum1/10## + Sum2
F13 = -Z
END FUNCTION 'F13()
'-----
SUB F11ArrayAij 'needed for function F14, Shekel's Foxholes
A1j(1,1)=32## : A1j(1,2)=-16## : A1j(1,3)=0## : A1j(1,4)=16## : A1j(1,5)=32##
A1j(1,6)=32## : A1j(1,7)=-16## : A1j(1,8)=0## : A1j(1,9)=16## : A1j(1,10)=32##
A1j(1,11)=-32## : A1j(1,12)=-16## : A1j(1,13)=0## : A1j(1,14)=16## : A1j(1,15)=32##
A1j(1,16)=-32## : A1j(1,17)=-16## : A1j(1,18)=0## : A1j(1,19)=16## : A1j(1,20)=32##
A1j(1,21)=-32## : A1j(1,22)=-16## : A1j(1,23)=0## : A1j(1,24)=16## : A1j(1,25)=32##
A1j(2,1)=-32## : A1j(2,2)=-32## : A1j(2,3)=-32## : A1j(2,4)=-32## : A1j(2,5)=-32##
A1j(2,6)=-16## : A1j(2,7)=-16## : A1j(2,8)=-16## : A1j(2,9)=-16## : A1j(2,10)=-16##
A1j(2,11)=0## : A1j(2,12)=0## : A1j(2,13)=0## : A1j(2,14)=0## : A1j(2,15)=0##
A1j(2,16)=16## : A1j(2,17)=16## : A1j(2,18)=16## : A1j(2,19)=16## : A1j(2,20)=16##
A1j(2,21)=32## : A1j(2,22)=32## : A1j(2,23)=32## : A1j(2,24)=32## : A1j(2,25)=32##

```

```

END SUB
'-----
FUNCTION F14(RC),Nd66,p66,j66) 'F14 (2-D) Shekel's Foxholes (INVERTED...)
LOCAL Sum1, Sum2, Z, xi AS EXT
LOCAL i66, jj66
Sum1 = 0##
FOR jj66 = 1 TO 25
  Sum2 = 0##
  FOR i66 = 1 TO 2
    xi = R(p66,i66,j66)
    Sum2 = Sum2 + (xi-Aij(i66,jj66))^6
  NEXT i66
  Sum1 = Sum1 + 1##/(jj66+Sum2)
NEXT jj66
Z = 1##/(0.002##+Sum1)
F14 = -Z
END FUNCTION 'F14
'-----
FUNCTION F16(RC),Nd66,p66,j66) 'F16 (2-D) 6-Hump Camel-Back
LOCAL x1, x2, Z AS EXT
x1 = R(p66,1,j66) : x2 = R(p66,2,j66)
Z = 4##*x1^2 - 2.1##*x1^4 + x1^6/3## + x1*x2 - 4*x2^2 + 4*x2^4
F16 = -Z
END FUNCTION 'F16
'-----
FUNCTION F15(RC),Nd66,p66,j66) 'F15 (4-D) Kowalik's Function
'Global maximum = -0.0003075 @ (0.1928,0.1908,0.1231,0.1358)
LOCAL x1, x2, x3, x4, Num, Denom, Z, Aj(), Bj() AS EXT
LOCAL jj66
REDIM Aj(1 TO 11), Bj(1 TO 11)
Aj(1) = 0.1957## : Bj(1) = 1##/0.25##
Aj(2) = 0.1947## : Bj(2) = 1##/0.50##
Aj(3) = 0.1735## : Bj(3) = 1##/1.00##
Aj(4) = 0.1600## : Bj(4) = 1##/2.00##
Aj(5) = 0.0844## : Bj(5) = 1##/4.00##
Aj(6) = 0.0627## : Bj(6) = 1##/6.00##
Aj(7) = 0.0456## : Bj(7) = 1##/8.00##
Aj(8) = 0.0342## : Bj(8) = 1##/10.0##
Aj(9) = 0.0233## : Bj(9) = 1##/12.0##
Aj(10) = 0.0235## : Bj(10) = 1##/14.0##
Aj(11) = 0.0246## : Bj(11) = 1##/16.0##
Z = 0##
x1 = R(p66,1,j66) : x2 = R(p66,2,j66) : x3 = R(p66,3,j66) : x4 = R(p66,4,j66)
FOR jj66 = 1 TO 11
  Num = x1*(Bj(jj66)^2+Bj(jj66)*x2)
  Denom = Bj(jj66)^2+Bj(jj66)*x3+x4
  Z = Z + (Aj(jj66)-Num/Denom)^2
NEXT jj66
F15 = -Z
END FUNCTION 'F15
'-----
FUNCTION F17(RC),Nd66,p66,j66) 'F17, (2-D) Branin
'Global maximum = -0.398 @ (-3.142,12.275), (3.142,2.275), (9.425,2.425)
LOCAL x1, x2, Z AS EXT
x1 = R(p66,1,j66) : x2 = R(p66,2,j66)
Z = (x2-5.1##*x1^2/(4##*Pi^2)+5##*x1/Pi-6##)^2 + 10##*(1##-1##/(8##*Pi))*cos(x1) + 10##
F17 = -Z
END FUNCTION 'F17
'-----
FUNCTION F18(RC),Nd66,p66,j66) 'Goldstein-Price 2-D Test Function
'Global maximum = -3 @ (0,-1)
LOCAL Z, x1, x2, t1, t2 AS EXT
x1 = R(p66,1,j66) : x2 = R(p66,2,j66)
t1 = 1##+(x1+x2-1##)^2*(19##-14##*x1+3##*x1^2-14##*x2+6##*x1*x2+3##*x2^2)
t2 = 30##*(2##*x1-3##*x2)^2*(18##-32##*x1+12##*x1^2+48##*x2-36##*x1*x2+27##*x2^2)
Z = t1*t2
F18 = -Z
END FUNCTION 'F18()
'-----
FUNCTION F19(RC),Nd66,p66,j66) 'F19 (3-D) Hartman's Family #1
'Global maximum = 3.86 @ (0.114,0.556,0.852)
LOCAL xi, z, Sum, Aj(), Cj(), Pj() AS EXT
LOCAL i66, jj66, m66
REDIM Aj(1 TO 4, 1 TO 3), Cj(1 TO 4), Pj(1 TO 4, 1 TO 3)
Aj(1,1) = 3.0## : Aj(1,2) = 10## : Aj(1,3) = 30## : Cj(1) = 1.0##
Aj(2,1) = 0.1## : Aj(2,2) = 10## : Aj(2,3) = 35## : Cj(2) = 1.2##
Aj(3,1) = 3.0## : Aj(3,2) = 10## : Aj(3,3) = 30## : Cj(3) = 3.0##
Aj(4,1) = 0.1## : Aj(4,2) = 10## : Aj(4,3) = 35## : Cj(4) = 3.2##
Pj(1,1) = 0.36890## : Pj(1,2) = 0.1170## : Pj(1,3) = 0.2673##
Pj(2,1) = 0.46990## : Pj(2,2) = 0.4387## : Pj(2,3) = 0.2470##
Pj(3,1) = 0.10910## : Pj(3,2) = 0.8732## : Pj(3,3) = 0.5547##
Pj(4,1) = 0.03815## : Pj(4,2) = 0.5743## : Pj(4,3) = 0.8828##

```

```

Z = 0##
FOR jj&& = 1 TO 4
  Sum = 0##
  FOR i&& = 1 TO 3
    Xi = R(p&&,i&&,j&&)
    Sum = Sum + Aji(jj&&,i&&)*(Xi-Pji(jj&&,i&&))^2
  NEXT i&&
  Z = Z + Cj(jj&&)*EXP(-Sum)
NEXT jj&&
F19 = Z
END FUNCTION 'F19
'-----
FUNCTION F20(RC),Nd&&,p&&,j&& 'F20 (6-D) Hartman's Family #2
'Global maximum = 3.32 @ (0.201,0.150,0.477,0.275,0.311,0.657)
LOCAL Xi, Z, Sum, Aji(), Cj(), Pji() AS EXT
LOCAL i&&, jj&&, m&&
REDIM Aji(1 TO 4, 1 TO 6), Cj(1 TO 4), Pji(1 TO 4, 1 TO 6)
Aji(1,1) = 10.0## : Aji(1,2) = 3.00## : Aji(1,3) = 17.0## : Cj(1) = 1.0##
Aji(2,1) = 0.05## : Aji(2,2) = 10.0## : Aji(2,3) = 17.0## : Cj(2) = 1.2##
Aji(3,1) = 3.00## : Aji(3,2) = 3.50## : Aji(3,3) = 1.70## : Cj(3) = 3.0##
Aji(4,1) = 17.0## : Aji(4,2) = 8.00## : Aji(4,3) = 0.05## : Cj(4) = 3.2##
Aji(1,4) = 3.5## : Aji(1,5) = 1.7## : Aji(1,6) = 8##
Aji(2,4) = 0.1## : Aji(2,5) = 8## : Aji(2,6) = 14##
Aji(3,4) = 10## : Aji(3,5) = 17## : Aji(3,6) = 5##
Aji(4,4) = 10## : Aji(4,5) = 0.1## : Aji(4,6) = 14##
Pji(1,1) = 0.13120## : Pji(1,2) = 0.1696## : Pji(1,3) = 0.5569##
Pji(2,1) = 0.23290## : Pji(2,2) = 0.4135## : Pji(2,3) = 0.8307##
Pji(3,1) = 0.23450## : Pji(3,2) = 0.1415## : Pji(3,3) = 0.3522##
Pji(4,1) = 0.40470## : Pji(4,2) = 0.8828## : Pji(4,3) = 0.8732##
Pji(1,4) = 0.01240## : Pji(1,5) = 0.8283## : Pji(1,6) = 0.5886##
Pji(2,4) = 0.37360## : Pji(2,5) = 0.1004## : Pji(2,6) = 0.9991##
Pji(3,4) = 0.48830## : Pji(3,5) = 0.3047## : Pji(3,6) = 0.6650##
Pji(4,4) = 0.57430## : Pji(4,5) = 0.1091## : Pji(4,6) = 0.0381##
Z = 0##
FOR jj&& = 1 TO 4
  Sum = 0##
  FOR i&& = 1 TO 6
    Xi = R(p&&,i&&,j&&)
    Sum = Sum + Aji(jj&&,i&&)*(Xi-Pji(jj&&,i&&))^2
  NEXT i&&
  Z = Z + Cj(jj&&)*EXP(-Sum)
NEXT jj&&
F20 = Z
END FUNCTION 'F20
'-----
FUNCTION F21(RC),Nd&&,p&&,j&& 'F21 (4-D) Shekel's Family m=5
'Global maximum = 10
LOCAL Xi, Z, Sum, Aji(), Cj() AS EXT
LOCAL i&&, jj&&, m&&
m&& = 5 : REDIM Aji(1 TO m&&, 1 TO 4), Cj(1 TO m&&)
Aji(1,1) = 4## : Aji(1,2) = 4## : Aji(1,3) = 4## : Aji(1,4) = 4## : Cj(1) = 0.1##
Aji(2,1) = 1## : Aji(2,2) = 1## : Aji(2,3) = 1## : Aji(2,4) = 1## : Cj(2) = 0.2##
Aji(3,1) = 8## : Aji(3,2) = 8## : Aji(3,3) = 8## : Aji(3,4) = 8## : Cj(3) = 0.2##
Aji(4,1) = 6## : Aji(4,2) = 6## : Aji(4,3) = 6## : Aji(4,4) = 6## : Cj(4) = 0.4##
Aji(5,1) = 3## : Aji(5,2) = 7## : Aji(5,3) = 3## : Aji(5,4) = 7## : Cj(5) = 0.4##
Z = 0##
FOR jj&& = 1 TO m&& 'NOTE: Index jj&& is used to avoid same variable name as j&&
  Sum = 0##
  FOR i&& = 1 TO 4 'Shekel's family is 4-D only
    Xi = R(p&&,i&&,j&&)
    Sum = Sum + (Xi-Aji(jj&&,i&&))^2
  NEXT i&&
  Z = Z + 1##/(Sum + Cj(jj&&))
NEXT jj&&
F21 = Z
END FUNCTION 'F21
'-----
FUNCTION F22(RC),Nd&&,p&&,j&& 'F22 (4-D) Shekel's Family m=7
'Global maximum = 10
LOCAL Xi, Z, Sum, Aji(), Cj() AS EXT
LOCAL i&&, jj&&, m&&
m&& = 7 : REDIM Aji(1 TO m&&, 1 TO 4), Cj(1 TO m&&)
Aji(1,1) = 4## : Aji(1,2) = 4## : Aji(1,3) = 4## : Aji(1,4) = 4## : Cj(1) = 0.1##
Aji(2,1) = 1## : Aji(2,2) = 1## : Aji(2,3) = 1## : Aji(2,4) = 1## : Cj(2) = 0.2##
Aji(3,1) = 8## : Aji(3,2) = 8## : Aji(3,3) = 8## : Aji(3,4) = 8## : Cj(3) = 0.2##
Aji(4,1) = 6## : Aji(4,2) = 6## : Aji(4,3) = 6## : Aji(4,4) = 6## : Cj(4) = 0.4##
Aji(5,1) = 3## : Aji(5,2) = 7## : Aji(5,3) = 3## : Aji(5,4) = 7## : Cj(5) = 0.4##
Aji(6,1) = 2## : Aji(6,2) = 9## : Aji(6,3) = 2## : Aji(6,4) = 9## : Cj(6) = 0.6##
Aji(7,1) = 5## : Aji(7,2) = 5## : Aji(7,3) = 3## : Aji(7,4) = 3## : Cj(7) = 0.3##
Z = 0##
FOR jj&& = 1 TO m&& 'NOTE: Index jj&& is used to avoid same variable name as j&&
  Sum = 0##
  FOR i&& = 1 TO 4 'Shekel's family is 4-D only
    Xi = R(p&&,i&&,j&&)
    Sum = Sum + (Xi-Aji(jj&&,i&&))^2
  NEXT i&&

```

```

NEXT i&&
Z = Z + 1##/(Sum + Cj(jj&&))
NEXT jj&&
F22 = Z
END FUNCTION 'F22
'-----
FUNCTION F23(R(),Nd&&,p&&,j&&) 'F23 (4-D) Shekel's Family m=10
'Global maximum = 10
LOCAL xi, Z, Sum, Aji(), Cj() AS EXT
LOCAL i&&, jj&&, m&&
m&& = 10 : REDIM Aji(1 TO m&&, 1 TO 4), Cj(1 TO m&&)
Aji(1,1) = 4## : Aji(1,2) = 4## : Aji(1,3) = 4## : Aji(1,4) = 4## : Cj(1) = 0.1##
Aji(2,1) = 1## : Aji(2,2) = 1## : Aji(2,3) = 1## : Aji(2,4) = 1## : Cj(2) = 0.2##
Aji(3,1) = 8## : Aji(3,2) = 8## : Aji(3,3) = 8## : Aji(3,4) = 8## : Cj(3) = 0.2##
Aji(4,1) = 6## : Aji(4,2) = 6## : Aji(4,3) = 6## : Aji(4,4) = 6## : Cj(4) = 0.4##
Aji(5,1) = 3## : Aji(5,2) = 7## : Aji(5,3) = 3## : Aji(5,4) = 7## : Cj(5) = 0.4##
Aji(6,1) = 2## : Aji(6,2) = 9## : Aji(6,3) = 2## : Aji(6,4) = 9## : Cj(6) = 0.6##
Aji(7,1) = 5## : Aji(7,2) = 5## : Aji(7,3) = 3## : Aji(7,4) = 3## : Cj(7) = 0.3##
Aji(8,1) = 8## : Aji(8,2) = 1## : Aji(8,3) = 8## : Aji(8,4) = 1## : Cj(8) = 0.7##
Aji(9,1) = 6## : Aji(9,2) = 2## : Aji(9,3) = 6## : Aji(9,4) = 2## : Cj(9) = 0.5##
Aji(10,1) = 7## : Aji(10,2) = 3.6## : Aji(10,3) = 7## : Aji(10,4) = 3.6## : Cj(10) = 0.5##
Z = 0##
FOR jj&& = 1 TO m&& 'NOTE: Index jj&& is used to avoid same variable name as j&&
Sum = 0##
FOR i&& = 1 TO 4 'Shekel's family is 4-D only
xi = R(p&&, i&&, j&&)
Sum = Sum + (xi-Aji(jj&&, i&&))^2
NEXT i&&
Z = Z + 1##/(Sum + Cj(jj&&))
NEXT jj&&
F23 = Z
END FUNCTION 'F23
'===== END FUNCTION DEFINITIONS =====
SUB Plot2bestProbePaths(NumPaths&&, M(), R(), Np&&, Nd&&, LastIteration&&, FunctionNames)
LOCAL TrajectoryNumber&&, ProbeNumber&&, StepNumber&&, N&&, m&&, ProcID????
LOCAL MaximumFitness, MinimumFitness AS EXT
LOCAL BestProbeThisStep&&()
LOCAL BestFitnessThisStep(), TempFitness() AS EXT
LOCAL Annotations, xCoords, yCoords, GnuPlotEXE$, PlotwithLines$
Annotations$ = ""
PlotwithLines$ = "YES" ""NO
NumPaths&& = MIN(Np&&, NumPaths&&)
GnuPlotEXE$ = "wgnuplot.exe"
'----- Get Min/Max Fitnesses -----
MaximumFitness = M(1,0) : MinimumFitness = M(1,0) 'Note: M(p&&, j&&)
FOR StepNumber&& = 0 TO LastIteration&&
FOR ProbeNumber&& = 1 TO Np&&
IF M(ProbeNumber&&, StepNumber&&) >= MaximumFitness THEN MaximumFitness = M(ProbeNumber&&, StepNumber&&)
IF M(ProbeNumber&&, StepNumber&&) <= MinimumFitness THEN MinimumFitness = M(ProbeNumber&&, StepNumber&&)
NEXT ProbeNumber&&
NEXT StepNumber&&
'----- Copy Fitness Array M() into TempFitness to Preserve M() -----
REDIM TempFitness(1 TO Np&&, 0 TO LastIteration&&)
FOR StepNumber&& = 0 TO LastIteration&&
FOR ProbeNumber&& = 1 TO Np&&
TempFitness(ProbeNumber&&, StepNumber&&) = M(ProbeNumber&&, StepNumber&&)
NEXT ProbeNumber&&
NEXT StepNumber&&
'----- LOOP ON Paths -----
FOR TrajectoryNumber&& = 1 TO NumPaths&&
'----- Get Trajectory Coordinate Data -----
REDIM BestFitnessThisStep(0 TO LastIteration&&), BestProbeThisStep&&(0 TO LastIteration&&)
FOR StepNumber&& = 0 TO LastIteration&&
BestFitnessThisStep(StepNumber&&) = TempFitness(1, StepNumber&&)
FOR ProbeNumber&& = 1 TO Np&&
IF TempFitness(ProbeNumber&&, StepNumber&&) >= BestFitnessThisStep(StepNumber&&) THEN
BestFitnessThisStep(StepNumber&&) = TempFitness(ProbeNumber&&, StepNumber&&)
BestProbeThisStep&&(StepNumber&&) = ProbeNumber&&
END IF
NEXT ProbeNumber&&
NEXT StepNumber&&
'----- Create Plot Data File -----
N&& = FREEFILE
SELECT CASE TrajectoryNumber&&
CASE 1 : OPEN "p1" FOR OUTPUT AS #N&&
CASE 2 : OPEN "p2" FOR OUTPUT AS #N&&
CASE 3 : OPEN "p3" FOR OUTPUT AS #N&&
CASE 4 : OPEN "p4" FOR OUTPUT AS #N&&
CASE 5 : OPEN "p5" FOR OUTPUT AS #N&&
CASE 6 : OPEN "p6" FOR OUTPUT AS #N&&
CASE 7 : OPEN "p7" FOR OUTPUT AS #N&&
CASE 8 : OPEN "p8" FOR OUTPUT AS #N&&
CASE 9 : OPEN "p9" FOR OUTPUT AS #N&&
CASE 10 : OPEN "p10" FOR OUTPUT AS #N&&

```

```

END SELECT
' ----- Write Plot File Data -----
FOR StepNumber&& = 0 TO LastIteration&&
    PRINT #N&&, USING$( "#####.#####
#####.#####",R(BestProbeThisStep&&(StepNumber&&),1,StepNumber&&),R(BestProbeThisStep&&(StepNumber&&),2,StepNumber&&))
    TempFitness(BestProbeThisStep&&(StepNumber&&),StepNumber&&) = MinimumFitness 'so that same max will not be found for next trajectory
NEXT StepNumber&&
CLOSE #N&&
NEXT TrajectoryNumber&&
' ----- Plot Paths -----
CALL CreateGnuPlotINIFile(0.13##*ScreenWidth&,0.18##*ScreenHeight&,0.7##*ScreenHeight&,0.7##*ScreenHeight&)
Annotation$ = ""
N&& = FREEFILE
OPEN "cmd2d.gp" FOR OUTPUT AS #N&&
    PRINT #N&&, "set xrange [" + REMOVES$(STR$(X1Min(1)),ANY"") + ":" + REMOVES$(STR$(X1Max(1)),ANY"") + "]"
    PRINT #N&&, "set yrange [" + REMOVES$(STR$(Y1Min(2)),ANY"") + ":" + REMOVES$(STR$(Y1Max(2)),ANY"") + "]"
    'PRINT #N&&, "set label " + Quote$ + Annotation$ + Quote$ + " at graph " + xCoords + ", " + yCoords
    PRINT #N&&, "set grid xtics " + ID
    PRINT #N&&, "set grid ytics " + ID
    PRINT #N&&, "set grid mxtics"
    PRINT #N&&, "set grid mytics"
    PRINT #N&&, "show grid"
    Quote$ = " " + Quote$ + "2d " + FunctionName$ + " PATHS OF SAMPLE POINTS WITH BEST(FITNESSES (ORDERED BY FITNESS))" + "\n" + RunID$ +
    PRINT #N&&, "set xlabel " + Quote$ + "x1\y1" + Quote$
    PRINT #N&&, "set ylabel " + Quote$ + "y1\y2" + Quote$
    IF PlotWithLines$ = "YES" THEN
        SELECT CASE NumPaths&&
            CASE 1 : PRINT #N&&, "plot " + Quote$ + "p1" + Quote$ + " w l lw 3"
            CASE 2 : PRINT #N&&, "plot " + Quote$ + "p1" + Quote$ + " w l lw 3, " + Quote$ + "p2" + Quote$ + " w l"
            CASE 3 : PRINT #N&&, "plot " + Quote$ + "p1" + Quote$ + " w l lw 3, " + Quote$ + "p2" + Quote$ + " w l, " + Quote$ + "p3" + Quote$ + " w l"
            CASE 4 : PRINT #N&&, "plot " + Quote$ + "p1" + Quote$ + " w l lw 3, " + Quote$ + "p2" + Quote$ + " w l, " + Quote$ + "p3" + Quote$ + " w l, " + Quote$ + "p4" + Quote$ + " w l"
            CASE 5 : PRINT #N&&, "plot " + Quote$ + "p1" + Quote$ + " w l lw 3, " + Quote$ + "p2" + Quote$ + " w l, " + Quote$ + "p3" + Quote$ + " w l, " + Quote$ + "p4" + Quote$ + " w l, " + Quote$ + "p5" + Quote$ + " w l"
            CASE 6 : PRINT #N&&, "plot " + Quote$ + "p1" + Quote$ + " w l lw 3, " + Quote$ + "p2" + Quote$ + " w l, " + Quote$ + "p3" + Quote$ + " w l, " + Quote$ + "p4" + Quote$ + " w l, " + Quote$ + "p5" + Quote$ + " w l, " + Quote$ + "p6" + Quote$ + " w l"
            CASE 7 : PRINT #N&&, "plot " + Quote$ + "p1" + Quote$ + " w l lw 3, " + Quote$ + "p2" + Quote$ + " w l, " + Quote$ + "p3" + Quote$ + " w l, " + Quote$ + "p4" + Quote$ + " w l, " + Quote$ + "p5" + Quote$ + " w l, " + Quote$ + "p6" + Quote$ + " w l, " + Quote$ + "p7" + Quote$ + " w l"
            CASE 8 : PRINT #N&&, "plot " + Quote$ + "p1" + Quote$ + " w l lw 3, " + Quote$ + "p2" + Quote$ + " w l, " + Quote$ + "p3" + Quote$ + " w l, " + Quote$ + "p4" + Quote$ + " w l, " + Quote$ + "p5" + Quote$ + " w l, " + Quote$ + "p6" + Quote$ + " w l, " + Quote$ + "p7" + Quote$ + " w l, " + Quote$ + "p8" + Quote$ + " w l"
            CASE 9 : PRINT #N&&, "plot " + Quote$ + "p1" + Quote$ + " w l lw 3, " + Quote$ + "p2" + Quote$ + " w l, " + Quote$ + "p3" + Quote$ + " w l, " + Quote$ + "p4" + Quote$ + " w l, " + Quote$ + "p5" + Quote$ + " w l, " + Quote$ + "p6" + Quote$ + " w l, " + Quote$ + "p7" + Quote$ + " w l, " + Quote$ + "p8" + Quote$ + " w l, " + Quote$ + "p9" + Quote$ + " w l"
            CASE 10 : PRINT #N&&, "plot " + Quote$ + "p1" + Quote$ + " w l lw 3, " + Quote$ + "p2" + Quote$ + " w l, " + Quote$ + "p3" + Quote$ + " w l, " + Quote$ + "p4" + Quote$ + " w l, " + Quote$ + "p5" + Quote$ + " w l, " + Quote$ + "p6" + Quote$ + " w l, " + Quote$ + "p7" + Quote$ + " w l, " + Quote$ + "p8" + Quote$ + " w l, " + Quote$ + "p9" + Quote$ + " w l, " + Quote$ + "p10" + Quote$ + " w l"
        END SELECT
    ELSE
        SELECT CASE NumPaths&&
            CASE 1 : PRINT #N&&, "plot " + Quote$ + "p1" + Quote$ + " lw 2"
            CASE 2 : PRINT #N&&, "plot " + Quote$ + "p1" + Quote$ + " lw 2, " + Quote$ + "p2" + Quote$ + " lw 2"
            CASE 3 : PRINT #N&&, "plot " + Quote$ + "p1" + Quote$ + " lw 2, " + Quote$ + "p2" + Quote$ + " lw 2, " + Quote$ + "p3" + Quote$ + " lw 2"
            CASE 4 : PRINT #N&&, "plot " + Quote$ + "p1" + Quote$ + " lw 2, " + Quote$ + "p2" + Quote$ + " lw 2, " + Quote$ + "p3" + Quote$ + " lw 2, " + Quote$ + "p4" + Quote$ + " lw 2"
            CASE 5 : PRINT #N&&, "plot " + Quote$ + "p1" + Quote$ + " lw 2, " + Quote$ + "p2" + Quote$ + " lw 2, " + Quote$ + "p3" + Quote$ + " lw 2, " + Quote$ + "p4" + Quote$ + " lw 2, " + Quote$ + "p5" + Quote$ + " lw 2"
            CASE 6 : PRINT #N&&, "plot " + Quote$ + "p1" + Quote$ + " lw 2, " + Quote$ + "p2" + Quote$ + " lw 2, " + Quote$ + "p3" + Quote$ + " lw 2, " + Quote$ + "p4" + Quote$ + " lw 2, " + Quote$ + "p5" + Quote$ + " lw 2, " + Quote$ + "p6" + Quote$ + " lw 2"
            CASE 7 : PRINT #N&&, "plot " + Quote$ + "p1" + Quote$ + " lw 2, " + Quote$ + "p2" + Quote$ + " lw 2, " + Quote$ + "p3" + Quote$ + " lw 2, " + Quote$ + "p4" + Quote$ + " lw 2, " + Quote$ + "p5" + Quote$ + " lw 2, " + Quote$ + "p6" + Quote$ + " lw 2, " + Quote$ + "p7" + Quote$ + " lw 2"
            CASE 8 : PRINT #N&&, "plot " + Quote$ + "p1" + Quote$ + " lw 2, " + Quote$ + "p2" + Quote$ + " lw 2, " + Quote$ + "p3" + Quote$ + " lw 2, " + Quote$ + "p4" + Quote$ + " lw 2, " + Quote$ + "p5" + Quote$ + " lw 2, " + Quote$ + "p6" + Quote$ + " lw 2, " + Quote$ + "p7" + Quote$ + " lw 2, " + Quote$ + "p8" + Quote$ + " lw 2"
            CASE 9 : PRINT #N&&, "plot " + Quote$ + "p1" + Quote$ + " lw 2, " + Quote$ + "p2" + Quote$ + " lw 2, " + Quote$ + "p3" + Quote$ + " lw 2, " + Quote$ + "p4" + Quote$ + " lw 2, " + Quote$ + "p5" + Quote$ + " lw 2, " + Quote$ + "p6" + Quote$ + " lw 2, " + Quote$ + "p7" + Quote$ + " lw 2, " + Quote$ + "p8" + Quote$ + " lw 2, " + Quote$ + "p9" + Quote$ + " lw 2"
            CASE 10 : PRINT #N&&, "plot " + Quote$ + "p1" + Quote$ + " lw 2, " + Quote$ + "p2" + Quote$ + " lw 2, " + Quote$ + "p3" + Quote$ + " lw 2, " + Quote$ + "p4" + Quote$ + " lw 2, " + Quote$ + "p5" + Quote$ + " lw 2, " + Quote$ + "p6" + Quote$ + " lw 2, " + Quote$ + "p7" + Quote$ + " lw 2, " + Quote$ + "p8" + Quote$ + " lw 2, " + Quote$ + "p9" + Quote$ + " lw 2, " + Quote$ + "p10" + Quote$ + " lw 2"
        END SELECT
    END IF
CLOSE #N&&
ProcID??? = SHELL(gnuPlotEXE$ + " cmd2d.gp -") : CALL Delay(0.5##)
' ----- CLEANUP -----
IF DIR$( "p1" ) <> "" THEN KILL "p1"
IF DIR$( "p2" ) <> "" THEN KILL "p2"
IF DIR$( "p3" ) <> "" THEN KILL "p3"
IF DIR$( "p4" ) <> "" THEN KILL "p4"
IF DIR$( "p5" ) <> "" THEN KILL "p5"
IF DIR$( "p6" ) <> "" THEN KILL "p6"
IF DIR$( "p7" ) <> "" THEN KILL "p7"
IF DIR$( "p8" ) <> "" THEN KILL "p8"
IF DIR$( "p9" ) <> "" THEN KILL "p9"
IF DIR$( "p10" ) <> "" THEN KILL "p10"
END SUB 'Plot2DbestProbePaths()
'-----
SUB Plot2DIndividualProbePaths(NumPaths&&,M(),R(),Np&&,Nd&&,LastIteration&&,FunctionName$)
LOCAL ProbeNumber&&, StepNumber&&, N&&, ProcID???
LOCAL Annotation$, xCoords$, yCoords$, GnuPlotEXE$, PlotWithLines$
NumPaths&& = MIN(Np&&,NumPaths&&)
Annotation$ = ""
PlotWithLines$ = "YES" "NO"
GnuPlotEXE$ = "wgnuplot.exe"
' ----- LOOP ON PROBES -----
FOR ProbeNumber&& = 1 TO MIN(NumPaths&&,Np&&)
' ----- Create Plot Data File -----
N&& = FREEFILE
SELECT CASE ProbeNumber&&
    CASE 1 : OPEN "p1" FOR OUTPUT AS #N&&
    CASE 2 : OPEN "p2" FOR OUTPUT AS #N&&
    CASE 3 : OPEN "p3" FOR OUTPUT AS #N&&
    CASE 4 : OPEN "p4" FOR OUTPUT AS #N&&
    CASE 5 : OPEN "p5" FOR OUTPUT AS #N&&
    CASE 6 : OPEN "p6" FOR OUTPUT AS #N&&
    CASE 7 : OPEN "p7" FOR OUTPUT AS #N&&
    CASE 8 : OPEN "p8" FOR OUTPUT AS #N&&

```



```

CASE 13 : PRINT #N&&, "plot "+Quote$+"p1" +Quote$+" lw 1,"+Quote$+"p2" +Quote$+" "+Quote$+"p3"+Quote$+" "+Quote$+"p4" +Quote$+"
"+Quote$+"p5" +Quote$+" "+Quote$+"p6" +Quote$+" "+Quote$+"p7" +Quote$+" "+Quote$+"p8" +Quote$+" "+Quote$+"p9"+Quote$+" "+Quote$+"p10" +Quote$+"
"+Quote$+"p11"+Quote$+" "+Quote$+"p12"+Quote$+" "+Quote$+"p13"+Quote$+"
CASE 14 : PRINT #N&&, "plot "+Quote$+"p1" +Quote$+" lw 1,"+Quote$+"p2" +Quote$+" "+Quote$+"p3"+Quote$+" "+Quote$+"p4" +Quote$+"
"+Quote$+"p5" +Quote$+" "+Quote$+"p6" +Quote$+" "+Quote$+"p7" +Quote$+" "+Quote$+"p8" +Quote$+" "+Quote$+"p9"+Quote$+" "+Quote$+"p10" +Quote$+"
"+Quote$+"p11"+Quote$+" "+Quote$+"p12"+Quote$+" "+Quote$+"p13"+Quote$+" "+Quote$+"p14"+Quote$+"
CASE 15 : PRINT #N&&, "plot "+Quote$+"p1" +Quote$+" lw 1,"+Quote$+"p2" +Quote$+" "+Quote$+"p3" +Quote$+" "+Quote$+"p4" +Quote$+"
"+Quote$+"p5" +Quote$+" "+Quote$+"p6" +Quote$+" "+Quote$+"p7" +Quote$+" "+Quote$+"p8" +Quote$+" "+Quote$+"p9" +Quote$+" "+Quote$+"p10" +Quote$+"
"+Quote$+"p11"+Quote$+" "+Quote$+"p12"+Quote$+" "+Quote$+"p13"+Quote$+" "+Quote$+"p14"+Quote$+" "+Quote$+"p15"+Quote$+"
CASE 16 : PRINT #N&&, "plot "+Quote$+"p1" +Quote$+" lw 1,"+Quote$+"p2" +Quote$+" "+Quote$+"p3" +Quote$+" "+Quote$+"p4" +Quote$+"
"+Quote$+"p5" +Quote$+" "+Quote$+"p6" +Quote$+" "+Quote$+"p7" +Quote$+" "+Quote$+"p8" +Quote$+" "+Quote$+"p9" +Quote$+" "+Quote$+"p10"+Quote$+"
"+Quote$+"p11"+Quote$+" "+Quote$+"p12"+Quote$+" "+Quote$+"p13"+Quote$+" "+Quote$+"p14"+Quote$+" "+Quote$+"p15"+Quote$+" "+Quote$+"p16"+Quote$+"
END SELECT
END IF
CLOSE #N&&
ProcID??? = SHELL(GnuPlotEXES$+ cmd2d.gp -") : CALL Delay(0.5##)
'----- CLEANUP -----
IF DIR$( "p1" ) <> "" THEN KILL "p1"
IF DIR$( "p2" ) <> "" THEN KILL "p2"
IF DIR$( "p3" ) <> "" THEN KILL "p3"
IF DIR$( "p4" ) <> "" THEN KILL "p4"
IF DIR$( "p5" ) <> "" THEN KILL "p5"
IF DIR$( "p6" ) <> "" THEN KILL "p6"
IF DIR$( "p7" ) <> "" THEN KILL "p7"
IF DIR$( "p8" ) <> "" THEN KILL "p8"
IF DIR$( "p9" ) <> "" THEN KILL "p9"
IF DIR$( "p10" ) <> "" THEN KILL "p10"
IF DIR$( "p11" ) <> "" THEN KILL "p11"
IF DIR$( "p12" ) <> "" THEN KILL "p12"
IF DIR$( "p13" ) <> "" THEN KILL "p13"
IF DIR$( "p14" ) <> "" THEN KILL "p14"
IF DIR$( "p15" ) <> "" THEN KILL "p15"
IF DIR$( "p16" ) <> "" THEN KILL "p16"
END SUB 'Plot2DIndividualProbePaths()
'-----
SUB Plot3DBestProbePaths(NumPaths&&,M0,R0,Np&&,Nd&&,LastIteration&&,FunctionName$)'XYZZY
LOCAL TrajectoryNumber&&, ProbeNumber&&, StepNumber&&, N&&, m&&, ProcID???
LOCAL MaximumFitness, MinimumFitness AS EXT
LOCAL BestProbeThisStep&&()
LOCAL BestFitnessThisStep(0), TempFitness(0) AS EXT
LOCAL Annotations$, xCoord$, yCoord$, zCoord$, GnuPlotEXES$, PlotWithLines$
Annotation$ = ""
PlotWithLines$ = "NO" "YES" "NO"
NumPaths&& = MIN(Np&&,NumPaths&&)
GnuPlotEXES$ = "wgnuplot.exe"
'----- Get Min/Max Fitnesses -----
MaximumFitness = M(1,0) : MinimumFitness = M(1,0) 'Note: M(p&&,j&&)
FOR StepNumber&& = 0 TO LastIteration&&
FOR ProbeNumber&& = 1 TO Np&&
IF M(ProbeNumber&&,StepNumber&&) >= MaximumFitness THEN MaximumFitness = M(ProbeNumber&&,StepNumber&&)
IF M(ProbeNumber&&,StepNumber&&) <= MinimumFitness THEN MinimumFitness = M(ProbeNumber&&,StepNumber&&)
NEXT ProbeNumber&&
NEXT StepNumber&&
'----- Copy Fitness Array M() into TempFitness to Preserve M() -----
REDIM TempFitness(1 TO Np&&, 0 TO LastIteration&&)
FOR StepNumber&& = 0 TO LastIteration&&
FOR ProbeNumber&& = 1 TO Np&&
TempFitness(ProbeNumber&&,StepNumber&&) = M(ProbeNumber&&,StepNumber&&)
NEXT ProbeNumber&&
NEXT StepNumber&&
'----- LOOP ON Paths -----
FOR TrajectoryNumber&& = 1 TO NumPaths&&
'----- Get Trajectory Coordinate Data -----
REDIM BestFitnessThisStep(0 TO LastIteration&&), BestProbeThisStep&&(0 TO LastIteration&&)
FOR StepNumber&& = 0 TO LastIteration&&
BestFitnessThisStep(StepNumber&&) = TempFitness(1,StepNumber&&)
FOR ProbeNumber&& = 1 TO Np&&
IF TempFitness(ProbeNumber&&,StepNumber&&) >= BestFitnessThisStep(StepNumber&&) THEN
BestFitnessThisStep(StepNumber&&) = TempFitness(ProbeNumber&&,StepNumber&&)
BestProbeThisStep&&(StepNumber&&) = ProbeNumber&&
END IF
NEXT ProbeNumber&&
NEXT StepNumber&&
'----- Create Plot Data File -----
N&& = FREEFILE
SELECT CASE TrajectoryNumber&&
CASE 1 : OPEN "p1" FOR OUTPUT AS #N&&
CASE 2 : OPEN "p2" FOR OUTPUT AS #N&&
CASE 3 : OPEN "p3" FOR OUTPUT AS #N&&
CASE 4 : OPEN "p4" FOR OUTPUT AS #N&&
CASE 5 : OPEN "p5" FOR OUTPUT AS #N&&
CASE 6 : OPEN "p6" FOR OUTPUT AS #N&&
CASE 7 : OPEN "p7" FOR OUTPUT AS #N&&
CASE 8 : OPEN "p8" FOR OUTPUT AS #N&&
CASE 9 : OPEN "p9" FOR OUTPUT AS #N&&
CASE 10 : OPEN "p10" FOR OUTPUT AS #N&&
END SELECT

```



```

HasDAVGSaturated$ = AS
END FUNCTION 'HasDAVGSaturated$()
'-----
FUNCTION OscillationInDavg$(j&&,Np&&,Nd&&,M(),R(),DiagLength)
LOCAL AS
LOCAL k&&, NumSlopeChanges&&
AS = "No"
NumSlopeChanges&& = 0
IF j&& < 15 THEN GOTO ExitDavgOscillation 'wait at least 15 steps
FOR k&& = j&&-10 TO j&&-1 'check previous ten steps
IF (DavgThisStep(k&&,Np&&,Nd&&,M(),R(),DiagLength)-DavgThisStep(k&&-1,Np&&,Nd&&,M(),R(),DiagLength))^2
(DavgThisStep(k&&+1,Np&&,Nd&&,M(),R(),DiagLength)-DavgThisStep(k&&,Np&&,Nd&&,M(),R(),DiagLength)) < 0## THEN INCR NumSlopeChanges&&
NEXT j&&
IF NumSlopeChanges&& >= 3 THEN AS = "Yes"
ExitDavgOscillation:
OscillationInDavg$ = AS
END FUNCTION 'OscillationInDavg$()
'-----
FUNCTION DavgThisStep(j&&,Np&&,Nd&&,M(),R(),DiagLength)
LOCAL BestFitness, TotalDistanceAllPoints, SumSQ AS EXT
LOCAL p&&, k&&, N&&, i&&, BestProbeNumber&&, BestIteration&&
' ----- Best Sample Point #, etc. -----
FOR k&& = 0 TO j&&
BestFitness = M(1,k&&)
FOR p&& = 1 TO Np&&
IF M(p&&,k&&) >= BestFitness THEN
BestFitness = M(p&&,k&&) : BestProbeNumber&& = p&& : BestIteration&& = k&&
END IF
NEXT p&& 'probe #
NEXT k&& 'time step
' ----- Average Distance to Best Sample Point -----
TotalDistanceAllPoints = 0##
FOR p&& = 1 TO Np&&
SumSQ = 0##
FOR i&& = 1 TO Nd&&
SumSQ = SumSQ + (R(BestProbeNumber&&,i&&,BestIteration&&)-R(p&&,i&&,j&&))^2 'do not exclude p&&=BestProbeNumber&&(j&&) from sum because it adds
zero
NEXT i&&
TotalDistanceAllPoints = TotalDistanceAllPoints + SQR(SumSQ)
NEXT p&&
DavgThisStep = TotalDistanceAllPoints/(DiagLength*(Np&&-1)) 'but exclude best probe from average
END FUNCTION 'DavgThisStep$()
'-----
SUB PlotBestFitnessEvolution(Nd&&,Np&&,LastIteration&&,G,DeltaT,Alpha,Beta,Frep,Mbest(),PlaceInitialPoints$,InitialAcceleration$,RepositionFactor$,FunctionName$,Gamma)
LOCAL BestFitness(), GlobalBestFitness AS EXT
LOCAL PlotAnnotation$, PlotTitle$, AS
LOCAL p&&, j&&, N&&
REDIM BestFitness(0 TO LastIteration&&)
CALL
GetPlotAnnotation(PlotAnnotation$,Nd&&,Np&&,LastIteration&&,G,DeltaT,Alpha,Beta,Frep,Mbest(),PlaceInitialPoints$,InitialAcceleration$,RepositionFactor$,FunctionName$,Gamma)
GlobalBestFitness = -1E4200 'Mbest(1,0)
FOR j&& = 0 TO LastIteration&&
BestFitness(j&&) = Mbest(1,j&&) 'orig code 03-23-2010
BestFitness(j&&) = -1E4200 'added 03-23-2010
FOR p&& = 1 TO Np&&
IF Mbest(p&&,j&&) >= BestFitness(j&&) THEN BestFitness(j&&) = Mbest(p&&,j&&)
IF Mbest(p&&,j&&) >= GlobalBestFitness THEN GlobalBestFitness = Mbest(p&&,j&&)
NEXT p&& 'probe #
NEXT j&& 'time step
N&& = FREEFILE
OPEN "Fitness" FOR OUTPUT AS #N&&
FOR j&& = 0 TO LastIteration&&
PRINT #N&&, USING$("#####.#####.#####",j&&,BestFitness(j&&))
NEXT j&&
CLOSE #N&&
IF GlobalBestFitness = 0## THEN 'format fitness number
AS = "0"
ELSEIF GlobalBestFitness < 0## AND GlobalBestFitness > -1## THEN
AS = "-0"+REMOVE$(STR$(ROUND(ABS(GlobalBestFitness),10)),ANY" ")
ELSE
AS = REMOVE$(STR$(ROUND(GlobalBestFitness,10)),ANY" ")
END IF
PlotAnnotation$ = PlotAnnotation$ + "Best Fitness = " + AS
PlotTitle$ = "Best Fitness vs Iteration #\n" + "[" + REMOVE$(STR$(Np&&),ANY" ") + " sample points, "+
REMOVE$(STR$(LastIteration&&),ANY" ") + " iterations], "+ISPROTYPE$ " ISPO"
CALL CreateNuplotINIFile(0.1##*ScreenWidth&,0.1##*ScreenHeight&,0.6##*ScreenWidth&,0.6##*ScreenHeight&)
CALL TwoDPlot("Fitness",BestFitness,"0.7","0.8",Iteration#\N;,"","\NBest Fitness",
"#####.#####.#####",hgnuplot.exe," with lines linewidth 2",PlotAnnotations)

```



```

'-----
SUB
GetPlotAnnotation(PlotAnnotation$,Nd&&,Np&&,LastIteration&&,G,DeltaT,Alpha,Beta,Frep,Mbest(),PlaceInitialPoints$,InitialAcceleration$,RepositionFactor$,FunctionName$,Gamma)
'LOCAL AS
  AS = "" : IF PlaceInitialPoints$ = "UNIFORM ON-AXIS" AND Nd&& > 1 THEN AS = ("<math>\rightarrow</math>REMOVES (STR$(Np&&/Nd&&),ANY" "" ) + "/axis")
  PlotAnnotation$ = VSVersion$ + "\n" + _
    RunID$ + "\n" +
    FunctionName$ + "\n" + ("<math>+</math> FormatInteger$(Nd&&) + "-D" \n" + _
    FormatInteger$(Np&&) + " sample points \n" + AS + "\n" + _
    "c = " + FormatFPP$(G,2) + "\n" + _
    "Alpha = " + FormatFPP$(Alpha,1) + "\n" + _
    "Beta = " + FormatFPP$(Beta,1) + "\n" + _
    "DEL T = " + FormatFPP$(DeltaT,1) + "\n" + _
    "Gamma = " + FormatFPP$(Gamma,3) + "\n" + _
    "Init Points " + PlaceInitialPoints$ + "\n" + _
    "Init Acce1 " + InitialAcceleration$ + "\n" + _
    "Frep " + RepositionFactor$ + "\n"
END SUB 'GetPlotAnnotation()
'-----
FUNCTION FormatInteger$(m&&) : FormatInteger$ = REMOVE$(STR$(m&&),ANY" "" ) : END FUNCTION
'-----
FUNCTION FormatFPP$(X,Ndigits&&)
LOCAL AS
  IF X = 0# THEN
    AS = "0.0" : GOTO ExitFormatFP
  END IF
  AS = REMOVE$(STR$(ROUND(ABS(X),Ndigits&&)),ANY" "" )
  IF ABS(X) < 1# THEN
    IF X > 0# THEN
      AS = "0" + AS
    ELSE
      AS = "-0" + AS
    END IF
  ELSE
    IF X < 0# THEN AS = "-" + AS
  END IF
ExitFormatFP:
  FormatFPP$ = AS
END FUNCTION
'-----
SUB InitialProbeDistribution(Np&&,Nd&&,Niter&&,R(),PlaceInitialPoints$,Gamma)
LOCAL DeltaXi, DelX1, DelX2, Di AS EXT
LOCAL NumPointsPerDimension&&, p&&, i&&, k&&, NumX1points&&, NumX2points&&, x1pointNum&&, x2pointNum&&, AS
SELECT CASE PlaceInitialPoints$
CASE "UNIFORM ON-AXIS"
  IF Nd&& > 1 THEN
    NumPointsPerDimension&& = Np&&/Nd&& 'even #
  ELSE
    NumPointsPerDimension&& = Np&&
  END IF
  FOR i&& = 1 TO Nd&&
    FOR p&& = 1 TO Np&&
      R(p&&,i&&,0) = XiMin(i&&) + Gamma*(XiMax(i&&)-XiMin(i&&))
    NEXT Np&&
  NEXT i&&
  FOR i&& = 1 TO Nd&& 'place sample points probe line-by-probe line (i&& is dimension number)
    DeltaXi = (XiMax(i&&)-XiMin(i&&))/(NumPointsPerDimension&&-1)
    FOR k&& = 1 TO NumPointsPerDimension&&
      p&& = k&& + NumPointsPerDimension&&*(i&&-1) 'probe #
      R(p&&,i&&,0) = XiMin(i&&) + (k&&-1)*DeltaXi
    NEXT k&&
  NEXT i&&
CASE "UNIFORM ON-DIAGONAL"
  FOR p&& = 1 TO Np&&
    FOR i&& = 1 TO Nd&&
      DeltaXi = (XiMax(i&&)-XiMin(i&&))/(Np&&-1)
      R(p&&,i&&,0) = XiMin(i&&) + (p&&-1)*DeltaXi
    NEXT i&&
  NEXT p&&
CASE "2D GRID"
  NumPointsPerDimension&& = SQR(Np&&) : NumX1points&& = NumPointsPerDimension&& : NumX2points&& = NumX1points&& 'broken down for possible future
  use
  DelX1 = (XiMax(1)-XiMin(1))/(NumX1points&&-1)
  DelX2 = (XiMax(2)-XiMin(2))/(NumX2points&&-1)
  FOR x1pointNum&& = 1 TO NumX1points&&
    FOR x2pointNum&& = 1 TO NumX2points&&
      p&& = NumX1points&&*(x1pointNum&&-1)+x2pointNum&& 'probe #
      R(p&&,1,0) = XiMin(1) + DelX1*(x1pointNum&&-1) 'x1 coord
      R(p&&,2,0) = XiMin(2) + DelX2*(x2pointNum&&-1) 'x2 coord
    NEXT x2pointNum&&
  NEXT x1pointNum&&

```

```

NEXT xIpointNum&
CASE "RANDOM"
FOR p& = 1 TO Np&
FOR i& = 1 TO Nd&
R(p&,i&,0) = xImin(i&) + RandomNum(0##,1##)*(xImax(i&)-xImin(i&))
NEXT i&
NEXT p&
END SELECT
END SUB 'InitialProbeDistribution()
'-----
SUB
ChangeRunParameters(NumPointsPerDimension&,Np&,Nd&,Niter&,G,Alpha,Beta,DeltaT,Frep,PlaceInitialPoints$,InitialAcceleration$,RepositionFactor$,FunctionName$)
THIS PROCEDURE NOT USED
LOCAL AS, DefaultValues
2 AS = INPUTBOX$( "# dimensions?", "Change # dimensions (" + FunctionName$ + ")", NoSpaces$(Nd&+0,0) ) : Nd& = VAL(AS) : IF Nd& < 1 OR Nd& > 500 THEN Nd& =
IF Nd& > 1 THEN NumPointsPerDimension& = 2^((NumPointsPerDimension&-1)\2) 'require an even # sample points on each probe line to avoid overlapping at
origin (in symmetrical spaces at least...)
IF Nd& = 1 THEN NumPointsPerDimension& = MAX(NumPointsPerDimension&,3) 'at least 3 sample points on x-axis for 1-D functions
Np& = NumPointsPerDimension&^Nd&
AS = INPUTBOX$( "# iterations?", "Change # Steps (" + FunctionName$ + ")", NoSpaces$(Niter&+0,0) ) : Niter& = VAL(AS) : IF Niter& < 3
THEN Niter& = 50
AS = INPUTBOX$( "Grav Const G?", "Change G (" + FunctionName$ + ")", NoSpaces$(G,2) ) : G = VAL(AS) : IF G < -100## OR G > 100## THEN G =
2##
AS = INPUTBOX$( "Alpha?", "Change Alpha (" + FunctionName$ + ")", NoSpaces$(Alpha,2) ) : Alpha = VAL(AS) : IF Alpha < -50## OR Alpha > 50## THEN Alpha
= 2##
AS = INPUTBOX$( "Beta?", "Change Beta (" + FunctionName$ + ")", NoSpaces$(Beta,2) ) : Beta = VAL(AS) : IF Beta < -50## OR Beta > 50## THEN Beta
= 2##
AS = INPUTBOX$( "Delta T", "Change Delta-T (" + FunctionName$ + ")", NoSpaces$(DeltaT,2) ) : DeltaT = VAL(AS) : IF DeltaT <= 0## THEN DeltaT
= 1##
AS = INPUTBOX$( "Frep [0-1]?", "Change Frep (" + FunctionName$ + ")", NoSpaces$(Frep,3) ) : Frep = VAL(AS) : IF Frep < 0## OR Frep > 1## THEN Frep =
0.5##
' ----- Initial Probe Distribution -----
SELECT CASE PlaceInitialPoints$
CASE "UNIFORM ON-AXIS" : DefaultValues$ = "1"
CASE "UNIFORM ON-DIAGONAL" : DefaultValues$ = "2"
CASE "2D GRID" : DefaultValues$ = "3"
CASE "RANDOM" : DefaultValues$ = "4"
END SELECT
AS = INPUTBOX$( "Initial Points?" + CHR$(13) + "1 - UNIFORM ON-AXIS" + CHR$(13) + "2 - UNIFORM ON-DIAGONAL" + CHR$(13) + "3 - 2D GRID" + CHR$(13) + "4 - RANDOM", "Initial
Probe Distribution (" + FunctionName$ + ")", DefaultValues$)
IF VAL(AS) < 1 OR VAL(AS) > 4 THEN AS = "1"
SELECT CASE VAL(AS)
CASE 1 : PlaceInitialPoints$ = "UNIFORM ON-AXIS"
CASE 2 : PlaceInitialPoints$ = "UNIFORM ON-DIAGONAL"
CASE 3 : PlaceInitialPoints$ = "2D GRID"
CASE 4 : PlaceInitialPoints$ = "RANDOM"
END SELECT
IF Nd& = 1 AND PlaceInitialPoints$ = "UNIFORM ON-DIAGONAL" THEN PlaceInitialPoints$ = "UNIFORM ON-AXIS" 'cannot do diagonal in 1-D space
IF Nd& < 2 AND PlaceInitialPoints$ = "2D GRID" THEN PlaceInitialPoints$ = "UNIFORM ON-AXIS" '2d grid is available only in 2 dimensions!
' ----- Initial Acceleration -----
SELECT CASE InitialAcceleration$
CASE "ZERO" : DefaultValues$ = "1"
CASE "FIXED" : DefaultValues$ = "2"
CASE "RANDOM" : DefaultValues$ = "3"
END SELECT
AS = INPUTBOX$( "Initial Acceleration?" + CHR$(13) + "1 - ZERO" + CHR$(13) + "2 - FIXED" + CHR$(13) + "3 - RANDOM", "Initial Acceleration
(" + FunctionName$ + ")", DefaultValues$)
IF VAL(AS) < 1 OR VAL(AS) > 3 THEN AS = "1"
SELECT CASE VAL(AS)
CASE 1 : InitialAcceleration$ = "ZERO"
CASE 2 : InitialAcceleration$ = "FIXED"
CASE 3 : InitialAcceleration$ = "RANDOM"
END SELECT
' ----- Reposition Factor -----
SELECT CASE RepositionFactor$
CASE "FIXED" : DefaultValues$ = "1"
CASE "VARIABLE" : DefaultValues$ = "2"
CASE "RANDOM" : DefaultValues$ = "3"
END SELECT
AS = INPUTBOX$( "Reposition Factor?" + CHR$(13) + "1 - FIXED" + CHR$(13) + "2 - VARIABLE" + CHR$(13) + "3 - RANDOM", "Retrieve Points
(" + FunctionName$ + ")", DefaultValues$)
IF VAL(AS) < 1 OR VAL(AS) > 3 THEN AS = "1"
SELECT CASE VAL(AS)
CASE 1 : RepositionFactor$ = "FIXED"
CASE 2 : RepositionFactor$ = "VARIABLE"
CASE 3 : RepositionFactor$ = "RANDOM"
END SELECT
END SUB 'ChangeRunParameters()
'-----
FUNCTION NoSpaces$(X, NumDigits&) : NoSpaces$ = REMOVE$(STR$(X, NumDigits&), ANY" ") : END FUNCTION
'-----
FUNCTION TerminateNowForSaturation$(j&, Nd&, Np&, Niter&, G, DeltaT, Alpha, Beta, R(), A(), M())
LOCAL AS, i&, p&, NumStepsForAveraging&
LOCAL BestFitness, AvgFitness, FitnessTOL AS EXT 'terminate if avg fitness does not change over NumStepsForAveraging& iterations
FitnessTOL = 0.00001## : NumStepsForAveraging& = 10
AS = "NO"
IF j& >= NumStepsForAveraging&+10 THEN 'wait until step 10 to start checking for fitness saturation
AvgFitness = 0##
FOR i& = j&-NumStepsForAveraging&+1 TO j& 'avg fitness over current step & previous NumStepsForAveraging&-1 steps
BestFitness = M(1, i&)
FOR p& = 1 TO Np&
IF M(p&, i&) >= BestFitness THEN BestFitness = M(p&, i&)
NEXT p&

```

```

        AvgFitness = AvgFitness + BestFitness
    NEXT i&
    AvgFitness = AvgFitness/NumStepsForAveraging&
    IF ABS(AvgFitness-BestFitness) < FitnessTOL THEN A$ = "YES" 'compare avg fitness to best fitness at this step
END IF
    TerminateNowForSaturation$ = A$
END FUNCTION 'TerminateNowForSaturation$()
'-----
FUNCTION MagVector(V(),N&N) 'returns magnitude of Nx1 column vector V
LOCAL SumSq AS EXT
LOCAL i&N
    SumSq = 0## : FOR i&N = 1 TO N&N : SumSq = SumSq + V(i&N)^2 : NEXT i&N : MagVector = SQR(SumSq)
END FUNCTION 'MagVector()
'---
FUNCTION UnitStep(X)
LOCAL Z AS EXT
    IF X < 0## THEN
        Z = 0##
    ELSE
        Z = 1##
    END IF
    UnitStep = Z
END FUNCTION 'unitStep()
'---
'SUB Plot1DFunction(FunctionName$,R()) 'plots 1D function on-screen
SUB Plot1DFunction(FunctionName$) 'plots 1D function on-screen
LOCAL NumPoints&N, i&N, N&N
LOCAL DeltaX, X, R() AS EXT
REDIM R(1 TO 1, 1 TO 1, 0 TO 0)
    NumPoints&N = 32001
    DeltaX = (XIMax(1)-XIMin(1))/(NumPoints&N-1)
    N&N = FREEFILE
    SELECT CASE FunctionName$
        CASE "ParrottF4" 'PARROTT F4 FUNCTION
            OPEN "ParrottF4" FOR OUTPUT AS #N&N
            FOR i&N = 1 TO NumPoints&N
                R(1,1,0) = XIMin(1) + (i&N-1)*DeltaX
                PRINT #N&N, USINGS("#.##### #.#####",R(1,1,0),ParrottF4(R),1,1,0))
            NEXT i&N
            CLOSE #N&N
            CALL CreateGnuPlotInFile(0.2##*ScreenWidth&,0.2##*ScreenHeight&,0.6##*ScreenWidth&,0.6##*ScreenHeight&)
            CALL TwoDPlot("ParrottF4","parrott F4 Function","0.7","0.7","X\n\n.", "\n\nParrott F4(X)", "", "", "0", "1", "0", "1", "", "", "wgnuplot.exe", " with lines
            tlinewidth 2", "")
        END SELECT
    END SUB
'-----
SUB CLEANUP 'probe coordinate plot files
    IF DIR$( "p1" ) <> "" THEN KILL "p1"
    IF DIR$( "p2" ) <> "" THEN KILL "p2"
    IF DIR$( "p3" ) <> "" THEN KILL "p3"
    IF DIR$( "p4" ) <> "" THEN KILL "p4"
    IF DIR$( "p5" ) <> "" THEN KILL "p5"
    IF DIR$( "p6" ) <> "" THEN KILL "p6"
    IF DIR$( "p7" ) <> "" THEN KILL "p7"
    IF DIR$( "p8" ) <> "" THEN KILL "p8"
    IF DIR$( "p9" ) <> "" THEN KILL "p9"
    IF DIR$( "p10" ) <> "" THEN KILL "p10"
    IF DIR$( "p11" ) <> "" THEN KILL "p11"
    IF DIR$( "p12" ) <> "" THEN KILL "p12"
    IF DIR$( "p13" ) <> "" THEN KILL "p13"
    IF DIR$( "p14" ) <> "" THEN KILL "p14"
    IF DIR$( "p15" ) <> "" THEN KILL "p15"
END SUB
'-----
'SUB Plot2DFunction(FunctionName$,R())
SUB Plot2DFunction(FunctionName$)
LOCAL A$
LOCAL NumPoints&N, i&N, k&N, N&N
LOCAL De1X1, De1X2, Z, R() AS EXT
REDIM R(1 TO 1, 1 TO 2, 0 TO 0)
    SELECT CASE FunctionName$
        CASE "PBM_1","PBM_2","PBM_3","PBM_4","PBM_5" : NumPoints&N = 25
        CASE ELSE : NumPoints&N = 100
    END SELECT
    N&N = FREEFILE : OPEN "TwoDPlot.DAT" FOR OUTPUT AS #N&N
    De1X1 = (XIMax(1)-XIMin(1))/(NumPoints&N-1) : De1X2 = (XIMax(2)-XIMin(2))/(NumPoints&N-1)
    FOR i&N = 1 TO NumPoints&N
        R(1,1,0) = XIMin(1) + (i&N-1)*De1X1 'x1 value
        FOR k&N = 1 TO NumPoints&N
            R(1,2,0) = XIMin(2) + (k&N-1)*De1X2 'x2 value
            Z = ObjectiveFunction(R),2,1,0,FunctionName$
            PRINT #N&N, USINGS("#####.#####.#####.#####",R(1,1,0),R(1,2,0),Z)
        NEXT k&N
    NEXT i&N
END SUB

```

```

NEXT k&&
PRINT #N&&, ""
NEXT i&&
CLOSE #N&&
CALL CreateGnuPlotINIFile(0.1##*ScreenWidth&,0.1##*ScreenHeight&,0.6##*ScreenWidth&,0.6##*ScreenHeight&)
AS = "" : IF INSTR(FunctionName$, "PBM_") > 0 THEN AS = "Coarse "
CALL ThreeDPlot2("TwoDPlot.DAT", AS, "Plot of "+FunctionName$+" Function" "", "0.6", "0.6", "1.2", _
"x1", "x2", "zF(x1,x2)", "", "", "wgnuplot.exe", "", "", "", "", "", "")
END SUB
'-----
SUB TwoDPlot3Curves(NumCurves&, PlotFileName1$, PlotFileName2$, PlotFileName3$, PlotTitle$, Annotation$, xCoords$, yCoords$, XaxisLabel$, YaxisLabel$, _
LogYaxis$, LogYaxis$, Xmin$, Xmax$, Ymin$, Ymax$, Xtics$, Ytics$, GnuPlotEXES)
LOCAL N&&
LOCAL LineSize$
LineSize$ = "2"
N&& = FREEFILE
OPEN "cmd2d.gp" FOR OUTPUT AS #N&&
IF LogYaxis$ = "YES" AND LogYaxis$ = "NO" THEN PRINT #N&&, "set logscale x"
IF LogYaxis$ = "NO" AND LogYaxis$ = "YES" THEN PRINT #N&&, "set logscale y"
IF LogYaxis$ = "YES" AND LogYaxis$ = "YES" THEN PRINT #N&&, "set logscale xy"
IF Xmin$ <> "" AND Xmax$ <> "" THEN PRINT #N&&, "set xrange [":Xmin$+":":Xmax$+"]"
IF Ymin$ <> "" AND Ymax$ <> "" THEN PRINT #N&&, "set yrange [":Ymin$+":":Ymax$+"]"
PRINT #N&&, "set label "+Quote$+Annotation$+Quote$+" at graph "+xCoords$+", "+yCoords$
PRINT #N&&, "set grid xtics"
PRINT #N&&, "set xtics "+xtics$
PRINT #N&&, "set ytics "+ytics$
PRINT #N&&, "set grid mxtics"
PRINT #N&&, "set grid mytics"
PRINT #N&&, "set title "+Quote$+PlotTitle$+Quote$
PRINT #N&&, "set xlabel "+Quote$+XaxisLabel$+Quote$
PRINT #N&&, "set ylabel "+Quote$+YaxisLabel$+Quote$
SELECT CASE NumCurves&&
CASE 1
PRINT #N&&, "plot "+ Quote$ + PlotFileName1$ + Quote$ + " with lines linewidth " + LineSize$
CASE 2
PRINT #N&&, "plot "+ Quote$ + PlotFileName1$ + Quote$ + " with lines linewidth " + LineSize$, " + _
Quote$ + PlotFileName2$ + Quote$ + " with lines linewidth " + LineSize$
CASE 3
PRINT #N&&, "plot "+ Quote$ + PlotFileName1$ + Quote$ + " with lines linewidth " + LineSize$, " + _
Quote$ + PlotFileName2$ + Quote$ + " with lines linewidth " + LineSize$, " + _
Quote$ + PlotFileName3$ + Quote$ + " with lines linewidth " + LineSize$
END SELECT
CLOSE #N&&
SHELL(GnuPlotEXES+" cmd2d.gp -")
CALL Delay(0.3)
END SUB 'TwoDPlot3Curves()
'---
FUNCTION Fibonacci&&(N&&) 'RETURNS Nth FIBONACCI NUMBER
LOCAL i&&, Fn&&, Fn1&&, Fn2&&
LOCAL AS
IF N&& > 91 OR N&& < 0 THEN
MSGBOX("ERROR! Fibonacci argument="+STR$(N&&)+": 91. Out of range or 0...") : EXIT FUNCTION
END IF
SELECT CASE N&&
CASE 0: Fn&& = 1
CASE ELSE
Fn&& = 0 : Fn2&& = 1 : i&& = 0
FOR i&& = 1 TO N&&
Fn&& = Fn1&& + Fn2&&
Fn1&& = Fn2&&
Fn2&& = Fn&&
NEXT i&& 'LOOP
END SELECT
Fibonacci&& = Fn&&
END FUNCTION 'Fibonacci&&()
'-----
FUNCTION RandomNum(a,b) : RandomNum = a + (b-a)*RND : END FUNCTION 'Returns random number X, a<= X < b.
'-----
FUNCTION GaussianDeviate(Mu,Sigma) 'returns NORMAL (Gaussian) random deviate with mean Mu and standard deviation Sigma (Variance = Sigma^2)
'Refs: (1) Press, W.H., Flannery, B.P., Teukolsky, S.A., and Vetterling, W.T., "Numerical Recipes: The Art of Scientific Computing,"
' 17.2, Cambridge University Press, Cambridge, UK, 1986.
' (2) Shinzato, T., "Box Muller Method," 2007, http://www.sp.dis.titech.ac.jp/~shinzato/boxmuller.pdf
LOCAL s, t, z AS EXT
s = RND : t = RND
z = Mu + Sigma*SQR(-2##LOG(s))*COS(TwoPi*t)
GaussianDeviate = z
END FUNCTION 'GaussianDeviate()
'-----
SUB ContourPlot(PlotFileName$, PlotTitle$, Annotation$, xCoords$, yCoords$, zCoords$, _
XaxisLabel$, YaxisLabel$, ZaxisLabel$, Zmin$, Zmax$, GnuPlotEXES, AS)
LOCAL N&&
N&& = FREEFILE
OPEN "cmd3d.gp" FOR OUTPUT AS #N&&
PRINT #N&&, "show surface"
PRINT #N&&, "set hidden3d"
IF Zmin$ <> "" AND Zmax$ <> "" THEN PRINT #N&&, "set zrange [":Zmin$+":":Zmax$+"]"
PRINT #N&&, "set label "+Quote$+Annotation$+Quote$+" at graph "+xCoords$+", "+yCoords$+", "+zCoords$
PRINT #N&&, "show label"

```

```

        PRINT #N&&, "set grid xtics ytics ztics"
        PRINT #N&&, "show grid"
        PRINT #N&&, "set title "+Quote$+PlotTitle$+Quote$
        PRINT #N&&, "set xlabel "+Quote$+XaxisLabel$+Quote$
        PRINT #N&&, "set ylabel "+Quote$+YaxisLabel$+Quote$
        PRINT #N&&, "set zlabel "+Quote$+ZaxisLabel$+Quote$
        PRINT #N&&, "splot "+Quote$+PlotFileName$+Quote$+AS "' notitle with linespoints' 'AS'" notitle with lines"
    CLOSE #N&&
    SHELL(GnuPlotEXE$+" cmd3d.gp -")
END SUB 'ContourPlot()

'---
SUB ThreeDplot(PlotFileName$, PlotTitle$, Annotation$, xCoords$, yCoords$, zCoords$, _
    XaxisLabel$, YaxisLabel$, ZaxisLabel$, zMin$, zMax$, GnuPlotEXE$, AS)
    LOCAL N&&, ProcessID???
    N&& = FREEFILE
    OPEN "cmd3d.gp" FOR OUTPUT AS #N&&
        PRINT #N&&, "set pm3d"
        PRINT #N&&, "show pm3d"
        IF zMin$ <> "" AND zMax$ <> "" THEN PRINT #N&&, "set xrange ["+zMin$+";"+zMax$+"]"
        PRINT #N&&, "set label "+Quote$+Annotation$+Quote$ at graph "+xCoords$+", "+yCoords$+", "+zCoords$
        PRINT #N&&, "show label"
        PRINT #N&&, "set grid xtics ytics ztics"
        PRINT #N&&, "show grid"
        PRINT #N&&, "set title "+Quote$+PlotTitle$+Quote$
        PRINT #N&&, "set xlabel "+Quote$+XaxisLabel$+Quote$
        PRINT #N&&, "set ylabel "+Quote$+YaxisLabel$+Quote$
        PRINT #N&&, "set zlabel "+Quote$+ZaxisLabel$+Quote$
        PRINT #N&&, "splot "+Quote$+PlotFileName$+Quote$+AS+" notitle" with lines"
    CLOSE #N&&
    SHELL(GnuPlotEXE$+" cmd3d.gp -") : CALL Delay(0.5##)
END SUB 'ThreeDplot()

'---
SUB ThreeDplot2(PlotFileName$, PlotTitle$, Annotation$, xCoords$, yCoords$, zCoords$, _
    XaxisLabel$, YaxisLabel$, ZaxisLabel$, zMin$, zMax$, GnuPlotEXE$, AS, xStart$, xStop$, yStart$, yStop$)
    LOCAL N&&
    N&& = FREEFILE
    OPEN "cmd3d.gp" FOR OUTPUT AS #N&&
        PRINT #N&&, "set pm3d"
        PRINT #N&&, "show pm3d"
        PRINT #N&&, "set hidden3d"
        PRINT #N&&, "set view 45, 1, 1"
        IF zMin$ <> "" AND zMax$ <> "" THEN PRINT #N&&, "set xrange ["+zMin$+";"+zMax$+"]"
        PRINT #N&&, "set xrange ["+xStart$+";"+xStop$+"]"
        PRINT #N&&, "set yrange ["+yStart$+";"+yStop$+"]"
        PRINT #N&&, "set label "+Quote$+Annotation$+Quote$ at graph "+xCoords$+", "+yCoords$+", "+zCoords$
        PRINT #N&&, "show label"
        PRINT #N&&, "set grid xtics ytics ztics"
        PRINT #N&&, "show grid"
        PRINT #N&&, "set title "+Quote$+PlotTitle$+Quote$
        PRINT #N&&, "set xlabel "+Quote$+XaxisLabel$+Quote$
        PRINT #N&&, "set ylabel "+Quote$+YaxisLabel$+Quote$
        PRINT #N&&, "set zlabel "+Quote$+ZaxisLabel$+Quote$
        PRINT #N&&, "splot "+Quote$+PlotFileName$+Quote$+AS+" notitle with lines"
    CLOSE #N&&
    SHELL(GnuPlotEXE$+" cmd3d.gp -")
    IF DIR$(PlotFileName$) <> "" THEN KILL PlotFileName$ 'CLEANUP
END SUB 'ThreeDplot2()

'---
SUB TwoDplot2Curves(PlotFileName$, PlotFileName2$, PlotTitle$, Annotation$, xCoords$, yCoords$, XaxisLabel$, YaxisLabel$, _
    LogXaxis$, LogYaxis$, xMin$, xMax$, yMin$, yMax$, xTics$, yTics$, GnuPlotEXE$, LineSize)
    LOCAL N&&, ProcessID???
    N&& = FREEFILE
    OPEN "cmd2d.gp" FOR OUTPUT AS #N&&
        'print #N&&, "set output "+Quote$+"test.plt"+Quote$ 'tried this 3/11/06, didn't work...
        IF LogXaxis$ = "YES" AND LogYaxis$ = "NO" THEN PRINT #N&&, "set logscale x"
        IF LogXaxis$ = "NO" AND LogYaxis$ = "YES" THEN PRINT #N&&, "set logscale y"
        IF LogXaxis$ = "YES" AND LogYaxis$ = "YES" THEN PRINT #N&&, "set logscale xy"
        IF xMin$ <> "" AND xMax$ <> "" THEN PRINT #N&&, "set xrange ["+xMin$+";"+xMax$+"]"
        IF yMin$ <> "" AND yMax$ <> "" THEN PRINT #N&&, "set yrange ["+yMin$+";"+yMax$+"]"
        PRINT #N&&, "set label "+Quote$+Annotation$+Quote$ at graph "+xCoords$+", "+yCoords$
        PRINT #N&&, "set grid xtics"
        PRINT #N&&, "set xtics "+xTics$
        PRINT #N&&, "set ytics "+yTics$
        PRINT #N&&, "set grid mxtics"
        PRINT #N&&, "set grid mytics"
        PRINT #N&&, "set title "+Quote$+PlotTitle$+Quote$
        PRINT #N&&, "set xlabel "+Quote$+XaxisLabel$+Quote$
        PRINT #N&&, "set ylabel "+Quote$+YaxisLabel$+Quote$
        PRINT #N&&, "plot "+Quote$+PlotFileName$+Quote$ with lines linewidth "-REMOVE$(STR$(LineSize),ANY)" "+", "+Quote$+PlotFileName2$+Quote$ with points pointsize 0.05"+REMOVE$(STR$(LineSize),ANY)""
    CLOSE #N&&
    ProcessID??? = SHELL(GnuPlotEXE$+" cmd2d.gp -") : CALL Delay(0.5##)
END SUB 'TwoDplot2Curves()

'---
SUB Probe2Dplots(ProbePlotsFileList$, PlotTitle$, Annotation$, xCoords$, yCoords$, XaxisLabel$, YaxisLabel$, _
    LogXaxis$, LogYaxis$, xMin$, xMax$, yMin$, yMax$, xTics$, yTics$, GnuPlotEXE$)
    LOCAL N&&, ProcessID???
    N&& = FREEFILE
    OPEN "cmd2d.gp" FOR OUTPUT AS #N&&
        IF LogXaxis$ = "YES" AND LogYaxis$ = "NO" THEN PRINT #N&&, "set logscale x"
        IF LogXaxis$ = "NO" AND LogYaxis$ = "YES" THEN PRINT #N&&, "set logscale y"
        IF LogXaxis$ = "YES" AND LogYaxis$ = "YES" THEN PRINT #N&&, "set logscale xy"
        IF xMin$ <> "" AND xMax$ <> "" THEN PRINT #N&&, "set xrange ["+xMin$+";"+xMax$+"]"
        IF yMin$ <> "" AND yMax$ <> "" THEN PRINT #N&&, "set yrange ["+yMin$+";"+yMax$+"]"
        PRINT #N&&, "set label "+Quote$+Annotation$+Quote$ at graph "+xCoords$+", "+yCoords$
        PRINT #N&&, "set grid xtics"
        PRINT #N&&, "set xtics "+xTics$
        PRINT #N&&, "set ytics "+yTics$
        PRINT #N&&, "set grid mxtics"
        PRINT #N&&, "set grid mytics"
        PRINT #N&&, "set title "+Quote$+PlotTitle$+Quote$
        PRINT #N&&, "set xlabel "+Quote$+XaxisLabel$+Quote$
    CLOSE #N&&

```

```

        PRINT #N&&, "set ylabel "-Quotes+YaxisLabels+Quotes
        PRINT #N&&, ProbePlotsFileLists
    CLOSE #N&&
    ProcessID???? = SHELL(GnuPlotEXE+" cmd2d.gp -") : CALL Delay(0.5#)
END SUB 'Probe2dplots()

'---
SUB Show2dSamplePoints(R(),Np&&,Nd&&,Niter&&,j&&,FunctionName$)
    LOCAL N&&, p&&
    LOCAL AS, PlotFileName$, PlotTitles$, Symbols$
    LOCAL xMin$, xMax$, yMin$, yMax$
    LOCAL s1, s2, s3, s4 AS EXT
    PlotFileName$ = "2dsampPts("+REMOVES(STR$(j&&),ANY" ")+"")"
    IF j&& > 0 THEN "PLOT POINTS AT THIS TIME STEP
        PlotTitles$ = "\nLOCATIONS OF "+REMOVES(STR$(Np&&),ANY" ") + " POINTS AT ITERATION" + STR$(j&&) + " / " + REMOVES(STR$(Niter&&),ANY" ") + "\n"
    ELSE "PLOT INITIAL SAMPLE POINT DISTRIBUTION
        PlotTitles$ = "\nLOCATIONS OF "+REMOVES(STR$(Np&&),ANY" ") + " INITIAL SAMPLE POINTS FOR " + FunctionName$ + " FUNCTION\n"
    END IF
    N&& = FREEFILE : OPEN PlotFileName$ FOR OUTPUT AS #N&&
    FOR p&& = 1 TO Np&& : PRINT #N&&, USING("#####.#####.#####.#####.#####.#####",R(p&&,1,j&&),R(p&&,2,j&&)) : NEXT p&&
    CLOSE #N&&
    s1 = 1.1# : s2 = 1.1# : s3 = 1.1# : s4 = 1.1# "expand plots axes by 10&&
    IF X1Min(1) > 0# THEN s1 = 0.9#
    IF X1Max(1) < 0# THEN s2 = 0.9#
    IF X1Min(2) > 0# THEN s3 = 0.9#
    IF X1Max(2) < 0# THEN s4 = 0.9#
    xMin$ = REMOVES(STR$(s1*X1Min(1),2),ANY" ")
    xMax$ = REMOVES(STR$(s2*X1Max(1),2),ANY" ")
    yMin$ = REMOVES(STR$(s3*X1Min(2),2),ANY" ")
    yMax$ = REMOVES(STR$(s4*X1Max(2),2),ANY" ")
    CALL TwoDPlot(PlotFileName$,PlotTitles$,0.6",0.7",x1\n\n",x1x2",NO",NO",xMin$,xMax$,yMin$,yMax$,5",5",wgnuplot.exe", pointsize 1 linewidth
    2",")
    KILL PlotFileName$ 'erase plot data file after sample points have been displayed
END SUB 'Show2dSamplePoints()

'-----
SUB Show3dSamplePoints(R(),Np&&,Nd&&,Niter&&,j&&,FunctionName$)
    LOCAL N&&, p&&, PlotWindowULC_x&&, PlotWindowULC_y&&, PlotWindowWidth&&, PlotWindowHeight&&, PlotWindowOffset&&
    LOCAL AS, PlotFileName$, PlotTitles$, Symbols$, Annotations$
    LOCAL xMin$, xMax$, yMin$, yMax$, zMin$, zMax$
    LOCAL s1, s2, s3, s4, s5, s6 AS EXT
    PlotFileName$ = "Points("+REMOVES(STR$(j&&),ANY" ")+"")"
    IF j&& > 0 THEN "PLOT POINTS AT THIS ITERATION
        PlotTitles$ = "\n\nLOCATIONS OF "+REMOVES(STR$(Np&&),ANY" ") + " SAMPLE POINTS AT ITERATION " + STR$(j&&) + " / " + REMOVES(STR$(Niter&&),ANY" ") +
    "\n"
    ELSE "PLOT INITIAL POINT DISTRIBUTION
        PlotTitles$ = REMOVES(STR$(Np&&),ANY" ") + "--POINT ISPD FOR FUNCTION " + FunctionName$ +"\n\n"
    END IF
    '----- Point Coordinates -----
    N&& = FREEFILE : OPEN PlotFileName$ FOR OUTPUT AS #N&&
    PRINT #N&&, USING("#####.#####.#####.#####.#####.#####.#####.#####",R(1,1,j&&),R(1,2,j&&),R(1,3,j&&)) 'This line repeats Sample Point #1's coordinates.
    It's necessary 'to deal with a plotting artifact in gnuplot!
        FOR p&& = 1 TO Np&& : PRINT #N&&, USING("#####.#####.#####.#####.#####.#####.#####.#####",R(p&&,1,j&&),R(p&&,2,j&&),R(p&&,3,j&&)) : NEXT p&&
    CLOSE #N&&
    '----- Principal Diagonal -----
    N&& = FREEFILE : OPEN "diag" FOR OUTPUT AS #N&&
    PRINT #N&&, USING("#####.#####.#####.#####.#####.#####.#####.#####",X1Min(1),X1Min(2),X1Min(3))
    PRINT #N&&, ""
    PRINT #N&&, USING("#####.#####.#####.#####.#####.#####.#####.#####",X1Max(1),X1Max(2),X1Max(3))
    CLOSE #N&&
    IF UCASE$(FunctionName$) <> "COMPRESSIONSPRING" THEN
    '----- RE-PLOT SAMPLE POINT #1 BECAUSE OF SOME ARTIFACT THAT DROPS IT FROM POINT LINE #1 ?????? -----
    N&& = FREEFILE : OPEN "dprobe1" FOR OUTPUT AS #N&&
    PRINT #N&&, USING("#####.#####.#####.#####.#####.#####.#####.#####",R(1,1,j&&),R(1,2,j&&),R(1,3,j&&))
    PRINT #N&&, USING("#####.#####.#####.#####.#####.#####.#####.#####",R(1,1,j&&),R(1,2,j&&),R(1,3,j&&))
    CLOSE #N&&
    s1 = 1.1# : s2 = s1 : s3 = s1 : s4 = s1 : s5 = s1 : s6 = s1 "expand plots axes by 10&&
    IF X1Min(1) > 0# THEN s1 = 0.9#
    IF X1Max(1) < 0# THEN s2 = 0.9#
    IF X1Min(2) > 0# THEN s3 = 0.9#
    IF X1Max(2) < 0# THEN s4 = 0.9#
    IF X1Min(3) > 0# THEN s5 = 0.9#
    IF X1Max(3) < 0# THEN s6 = 0.9#
    xMin$ = REMOVES(STR$(s1*X1Min(1),2),ANY" ")
    xMax$ = REMOVES(STR$(s2*X1Max(1),2),ANY" ")
    yMin$ = REMOVES(STR$(s3*X1Min(2),2),ANY" ")
    yMax$ = REMOVES(STR$(s4*X1Max(2),2),ANY" ")
    zMin$ = REMOVES(STR$(s5*X1Min(3),2),ANY" ")
    zMax$ = REMOVES(STR$(s6*X1Max(3),2),ANY" ")
    END IF
    USAGE: CALL ThreeDPlot3(PlotFileName$,PlotTitles$,Annotations$,xcoords$,ycoords$,zcoords$,
        xaxisLabels$,YaxisLabels$,ZaxisLabels$,zMin$,zMax$,GnuPlotEXE$,xStart$,xStop$,yStart$,yStop$)
    PlotWindowULC_x&& = 50 : PlotWindowULC_y&& = 50 : PlotWindowWidth&& = 1000 : PlotWindowHeight&& = 800
    PlotWindowOffset&& = 100
    CALL CreateGnuPlotInitFile(PlotWindowULC_x&&+PlotWindowOffset&&,PlotWindowULC_y&&+PlotWindowOffset&&,_
        PlotWindowWidth&&,PlotWindowHeight&&)
    CALL ThreeDPlot3(PlotFileName$,PlotTitles$,Annotations$,0.6",0.7",0.8",
        "x1",x2",x3",zMin$,zMax$,wgnuplot.exe",xMin$,xMax$,yMin$,yMax$)
    KILL PlotFileName$ 'erase plot data file after sample points have been displayed
END SUB 'Show3dSamplePoints()

'-----
SUB ThreeDPlot3(PlotFileName$,PlotTitles$,Annotations$,xcoords$,ycoords$,zcoords$,
    xaxisLabels$,YaxisLabels$,ZaxisLabels$,zMin$,zMax$,GnuPlotEXE$,xStart$,xStop$,yStart$,yStop$)
    LOCAL N&&, ProcID????
    N&& = FREEFILE
    OPEN "cmd3d.gp" FOR OUTPUT AS #N&&
    PRINT #N&&, "set pm3d"
    PRINT #N&&, "show pm3d"
    PRINT #N&&, "set hidden3d"

```

```

PRINT #N&&, "set view 45, 45, 1, 1"
PRINT #N&&, "set view 45, 60, 1, 1"
IF zmin$ <> "" AND zmax$ <> "" THEN PRINT #N&&, "set xrange [" + zmin$ + ":" + zmax$ + "]"
PRINT #N&&, "set xrange [" + xstart$ + ":" + xstop$ + "]"
PRINT #N&&, "set yrange [" + ystart$ + ":" + ystop$ + "]"
PRINT #N&&, "set label " + Quote$ + Annotation$ + Quote$ + " at graph " + xCoord$ + ", " + yCoord$ + ", " + zCoord$
PRINT #N&&, "show label"
PRINT #N&&, "set grid xtics ytics ztics"
PRINT #N&&, "set title " + Quote$ + PlotTitle$ + Quote$
PRINT #N&&, "set xlabel " + Quote$ + XaxisLabel$ + Quote$
PRINT #N&&, "set ylabel " + Quote$ + YaxisLabel$ + Quote$
PRINT #N&&, "set zlabel " + Quote$ + ZaxisLabel$ + Quote$
PRINT #N&&, "unset colorbox"
print #N&&, "set style fill"

PRINT #N&&, "splot " + Quote$ + PlotFileName$ + Quote$ + " notitle lw 1 pt 8, " _
+ Quote$ + "diag" + Quote$ + " notitle w l, " _
+ Quote$ + "probeline1" + Quote$ + " notitle w l, " _
+ Quote$ + "probeline2" + Quote$ + " notitle w l, " _
+ Quote$ + "probeline3" + Quote$ + " notitle w l" _
PRINT #N&&, "splot " + Quote$ + PlotFileName$ + Quote$ + " notitle lw 1 pt 8, " _
+ Quote$ + "diag" + Quote$ + " notitle w l, " _
+ Quote$ + "probel1" + Quote$ + " notitle w l" _
CLOSE #N&&

ProcID??? = SHELL(GnuPlotEXE$ + " cmd3d.gp -")
CALL Delay(0.5#)
END SUB 'ThreeDplot3()

-----
SUB TwoDplot(PlotFileName$, PlotTitle$, xCoord$, yCoord$, XaxisLabel$, YaxisLabel$,
LogXaxis$, LogYaxis$, xmin$, xmax$, ymin$, ymax$, xTics$, yTics$, GnuPlotEXE$, LineType$, Annotations)
LOCAL N&&, ProcessID???
N&& = FREEFILE
OPEN "cmd2d.gp" FOR OUTPUT AS #N&&
IF LogXaxis$ = "YES" AND LogYaxis$ = "NO" THEN PRINT #N&&, "set logscale x"
IF LogXaxis$ = "NO" AND LogYaxis$ = "YES" THEN PRINT #N&&, "set logscale y"
IF LogXaxis$ = "YES" AND LogYaxis$ = "YES" THEN PRINT #N&&, "set logscale xy"
IF xmin$ <> "" AND xmax$ <> "" THEN PRINT #N&&, "set xrange [" + xmin$ + ":" + xmax$ + "]"
IF ymin$ <> "" AND ymax$ <> "" THEN PRINT #N&&, "set yrange [" + ymin$ + ":" + ymax$ + "]"
PRINT #N&&, "set label " + Quote$ + Annotation$ + Quote$ + " at graph " + xCoord$ + ", " + yCoord$
PRINT #N&&, "set grid xtics + xTics$"
PRINT #N&&, "set grid ytics + yTics$"
PRINT #N&&, "set grid mxtics"
PRINT #N&&, "set grid mytics"
PRINT #N&&, "show grid"
PRINT #N&&, "set title " + Quote$ + PlotTitle$ + Quote$
PRINT #N&&, "set xlabel " + Quote$ + XaxisLabel$ + Quote$
PRINT #N&&, "set ylabel " + Quote$ + YaxisLabel$ + Quote$
PRINT #N&&, "plot " + Quote$ + PlotFileName$ + Quote$ + " notitle " + LineType$
CLOSE #N&&
ProcessID??? = SHELL(GnuPlotEXE$ + " cmd2d.gp -") : CALL Delay(0.5#)
END SUB 'TwoDplot()

-----
SUB CreateGnuPlotINIfile(PlotWindowULC_X&&, PlotWindowULC_Y&&, PlotWindowWidth&&, PlotWindowHeight&&)
LOCAL N&&, WinPath$, AS, BS, WindowsDirectory$
WinPath$ = UCASE$(ENVIRON$("Path")) : DIRS("C:\WINDOWS", 23)
DO
BS = AS
AS = EXTRACT$(WinPath$, ";")
WinPath$ = REMOVE$(WinPath$, AS + ";")
IF RIGHTS(AS, 7) = "WINDOWS" OR AS = BS THEN EXIT LOOP
IF RIGHTS(AS, 5) = "WINNT" OR AS = BS THEN EXIT LOOP
LOOP
WindowsDirectory$ = AS
N&& = FREEFILE
----- WGNUPLOT.INPUT FILE -----
OPEN WindowsDirectory$ + "\wgnuplot.ini" FOR OUTPUT AS #N&&
PRINT #N&&, "[WGNUPLOT]"
PRINT #N&&, "Terminal"
PRINT #N&&, "TerminalSize=640 150"
PRINT #N&&, "TerminalFont=Terminal"
PRINT #N&&, "GraphTitle=" + REMOVE$(STR$(PlotWindowULC_X&&), ANY " ") + " " + REMOVE$(STR$(PlotWindowULC_Y&&), ANY " ")
PRINT #N&&, "GraphSize=" + REMOVE$(STR$(PlotWindowWidth&&), ANY " ") + " " + REMOVE$(STR$(PlotWindowHeight&&), ANY " ")
PRINT #N&&, "GraphFont=Arial,10"
PRINT #N&&, "GraphColor=1"
PRINT #N&&, "GraphTitleOp=1"
PRINT #N&&, "GraphBackground=255 255 255"
PRINT #N&&, "Border=0 0 0 0"
PRINT #N&&, "Axis=192 192 192 2 2"
PRINT #N&&, "Line=0 0 255 0 0"
PRINT #N&&, "Line2=0 255 0 0 2"
PRINT #N&&, "Line3=255 0 0 0 2"
PRINT #N&&, "Line4=255 0 255 0 3"
PRINT #N&&, "Line5=0 0 128 0 4"
CLOSE #N&&
END SUB 'CreateGnuPlotINIfile()

-----
SUB Delay(NumSecs)
LOCAL StartTime, StopTime AS EXT
StartTime = TIMER
DO UNTIL (StopTime - StartTime) >= NumSecs
StopTime = TIMER
LOOP
END SUB 'Delay()

-----
SUB MathematicalConstants
EulerConst = 0.577215664901532860606512##
P1 = 3.141592653589793238462643##
P2 = P1/2##
P4 = P1/##
TwoP1 = 2##*P1
FourP1 = 4##*P1
FiveP1 = 5##*P1

```

```

e = 2.718281828459045235360287##
Root2 = 1.4142135623730950488##
END SUB
'-----
SUB AlphabetAndDigits
Alphabet$ = "ABCDEFGHIJKLMNPOQRSTUVWXYZabcdefghijklmnopqrsuvwxyz"
Digits$ = "0123456789"
END SUB
'-----
SUB SpecialSymbols
Quote$ = CHR$(34) 'quotation mark "
SpecialCharacters$ = "(,.,:;/_"
END SUB
'-----
SUB EMconstants
Mu0 = 4E-7##/pi 'hy/meter
Eps0 = 8.8544E-12 'fd/meter
c = 2.998E8## 'velocity of light, 1##/SQR(Mu0*Eps0) 'meters/sec
eta0 = SQR(Mu0/Eps0) 'impedance of free space, ohms
END SUB
'-----
SUB ConversionFactors
Rad2Deg = 180##/pi
Deg2Rad = 1##/Rad2Deg
Feet2Meters = 0.3048##
Meters2Feet = 1##/Feet2Meters
Inches2Meters = 0.0254##
Meters2Inches = 1##/Inches2Meters
Miles2Meters = 1609.344##
Meters2Miles = 1##/Miles2Meters
NautM12Meters = 1852##
Meters2NautM1 = 1##/NautM12Meters
END SUB
'-----
SUB ShowConstants 'puts up msgbox showing all constants
LOCAL A$
A$ = "
Mathematical Constants:"&CHR$(13)+_
"Euler const="&STR$(EulerConst)&CHR$(13)+_
"Pi="&STR$(pi)&CHR$(13)+_
"Pi/2="&STR$(pi/2)&CHR$(13)+_
"Pi/4="&STR$(pi/4)&CHR$(13)+_
"2Pi="&STR$(2*pi)&CHR$(13)+_
"4Pi="&STR$(4*pi)&CHR$(13)+_
"e="&STR$(e)&CHR$(13)+_
"Spr 2="&STR$(sqrt(2))&CHR$(13)+_
"Alphabet, Digits & Special Characters:"&CHR$(13)+_
"Alphabet="&Alphabet&CHR$(13)+_
"Digits="&Digits&CHR$(13)+_
"Quotes="&Quote$&CHR$(13)+_
"Spec chars="&SpecialCharacters$&CHR$(13)+_
"EM constants:"&CHR$(13)+_
"Mu0="&STR$(Mu0)&CHR$(13)+_
"Eps0="&STR$(Eps0)&CHR$(13)+_
"c="&STR$(c)&CHR$(13)+_
"Eta0="&STR$(eta0)&CHR$(13)+_
"Conversion Factors:"&CHR$(13)+_
"Rad2Deg="&STR$(Rad2Deg)&CHR$(13)+_
"Deg2Rad="&STR$(Deg2Rad)&CHR$(13)+_
"Feet2Meters="&STR$(Feet2Meters)&CHR$(13)+_
"Meters2Feet="&STR$(Meters2Feet)&CHR$(13)+_
"Inches2Meters="&STR$(Inches2Meters)&CHR$(13)+_
"Meters2Inches="&STR$(Meters2Inches)&CHR$(13)+_
"Miles2Meters="&STR$(Miles2Meters)&CHR$(13)+_
"Meters2Miles="&STR$(Meters2Miles)&CHR$(13)+_
"NautM12Meters="&STR$(NautM12Meters)&CHR$(13)+_
"Meters2NautM1="&STR$(Meters2NautM1)&CHR$(13)+_
MSGBOX(A$)
END SUB
'-----
SUB DisplayMatrix(Np&,Nd&,Niter&,R())
LOCAL p&, i&, j&, A$
A$ = "Position Vector Matrix R()"&CHR$(13)
FOR p& = 1 TO Np&
FOR i& = 1 TO Nd&
FOR j& = 0 TO Niter&
A$ = A$ + "R("&STR$(p&)&"+", "&STR$(i&)&"+", "&STR$(j&)&"+ ") ="&STR$(R(p&,i&,j&)) + CHR$(13)
NEXT j&
NEXT i&
NEXT p&
MSGBOX(A$)
END SUB
'-----
SUB DisplayMatrixThisIteration(Np&,Nd&,j&,R(),Gamma)
LOCAL p&, i&, A$, B$
A$ = "Position Vector Matrix R() at step "&STR$(j&)&"+", Gamma ="&STR$(Gamma)&"+": "&CHR$(13)+CHR$(13)
FOR p& = 1 TO Np&
A$ = A$ + "Probe"&REMOVE$(STR$(p&),ANY" ")&": "
B$ = ""
FOR i& = 1 TO Nd&
B$ = B$ + " " + USING$( "###.##",R(p&,i&,j&))
NEXT i&
A$ = A$ + B$ + CHR$(13)
NEXT p&
MSGBOX(A$)
END SUB
'-----
SUB DisplayMatrix(Np&,Nd&,Niter&,A())
LOCAL p&, i&, j&, A$
A$ = "Acceleration Vector Matrix A()"&CHR$(13)
FOR p& = 1 TO Np&

```

```

FOR i&& = 1 TO Nd&&
FOR j&& = 0 TO Niter&&
AS = AS + "A(" + STR$(p&&) + ", " + STR$(i&&) + ", " + STR$(j&&) + ") = " + STR$(A(p&&, i&&, j&&)) + CHR$(13)
NEXT j&&
NEXT i&&
NEXT p&&
MSGBOX(AS)
END SUB
'-----
SUB DisplayAmatrixThisIteration(Np&&, Nd&&, j&&, A())
LOCAL p&&, i&&, AS
AS = "Acceleration matrix A() at step " + STR$(j&&) + ":" + CHR$(13)
FOR p&& = 1 TO Np&&
FOR i&& = 1 TO Nd&&
AS = AS + "A(" + STR$(p&&) + ", " + STR$(i&&) + ", " + STR$(j&&) + ") = " + STR$(A(p&&, i&&, j&&)) + CHR$(13)
NEXT i&&
NEXT p&&
MSGBOX(AS)
END SUB
'-----
SUB DisplayMmatrix(Np&&, Niter&&, M())
LOCAL p&&, j&&, AS
AS = "Fitness Matrix M()" + CHR$(13)
FOR p&& = 1 TO Np&&
FOR j&& = 0 TO Niter&&
AS = AS + "M(" + STR$(p&&) + ", " + STR$(j&&) + ") = " + STR$(M(p&&, j&&)) + CHR$(13)
NEXT j&&
NEXT p&&
MSGBOX(AS)
END SUB
'-----
SUB DisplayMbestMatrix(Np&&, Niter&&, Mbest())
LOCAL p&&, j&&, AS
AS = "Np= " + STR$(Np&&) + " Nt=" + STR$(Niter&&) + CHR$(13) + "Fitness Matrix Mbest()" + CHR$(13)
FOR p&& = 1 TO Np&&
FOR j&& = 0 TO Niter&&
AS = AS + "Mbest(" + STR$(p&&) + ", " + STR$(j&&) + ") = " + STR$(Mbest(p&&, j&&)) + CHR$(13)
NEXT j&&
NEXT p&&
MSGBOX(AS)
END SUB
'-----
SUB DisplayMmatrixThisIteration(Np&&, j&&, M())
LOCAL p&&, AS
AS = "Fitness matrix M() at step " + STR$(j&&) + ":" + CHR$(13)
FOR p&& = 1 TO Np&&
AS = AS + "M(" + STR$(p&&) + ", " + STR$(j&&) + ") = " + STR$(M(p&&, j&&)) + CHR$(13)
NEXT p&&
MSGBOX(AS)
END SUB
'-----
SUB DisplayXMinMax(Nd&&, XMin(), XMax())
LOCAL i&&, AS
AS = ""
FOR i&& = 1 TO Nd&&
AS = AS + "XMin(" + STR$(i&&) + ") = " + STR$(XMin(i&&)) + " XMax(" + STR$(i&&) + ") = " + STR$(XMax(i&&)) + CHR$(13)
NEXT i&&
MSGBOX(AS)
END SUB
'-----
SUB DisplayRunParameters2(FunctionName$, Nd&&, Np&&, Niter&&, G, Delta, Alpha, Beta, Freq, PlaceInitialPoints$, InitialAcceleration$, RepositionFactor$)
LOCAL AS
AS = "Function = " + FunctionName$ + CHR$(13) + _
"Nd = " + STR$(Nd&&) + CHR$(13) + _
"Np = " + STR$(Np&&) + CHR$(13) + _
"Nt = " + STR$(Niter&&) + CHR$(13) + _
"G = " + STR$(G) + CHR$(13) + _
"Delta = " + STR$(Delta) + CHR$(13) + _
"Alpha = " + STR$(Alpha) + CHR$(13) + _
"Beta = " + STR$(Beta) + CHR$(13) + _
"Freq = " + STR$(Freq) + CHR$(13) + _
"Init Points: " + PlaceInitialPoints$ + CHR$(13) + _
"Init Accel: " + InitialAcceleration$ + CHR$(13) + _
"Reptive Method: " + RepositionFactor$ + CHR$(13)
MSGBOX(AS)
END SUB
'-----
SUB
TabulateProbeCoordinates(MaxIDsamplePointsPlotted&&, Nd&&, Np&&, LastIteration&&, G, Delta, Alpha, Beta, Freq, R(), M(), PlaceInitialPoints$, InitialAcceleration$, RepositionFactor$, FunctionName$, Gamma)
LOCAL N&&, Probenum&&, FileHeader$, AS, BS, CS, DS, ES, FS, HS, StepNum&, FieldNumber&& 'kludgy, yes, but it accomplishes its purpose...

```

```

CALL
GetPlotAnnotation(FilePath$,Nd&&,Np&&,LastIteration&&,G,DeltaT,Alpha,Beta,Freq,MC),PlaceInitialPoints$,InitialAccelerations$,RepositionFactor$,FunctionNames$,gamma)

REPLACE "\n" WITH " " IN FileHeaders$
FileHeaders$ = LEFTS(FileHeaders$,LEN(FileHeaders$)-2)
FileHeaders$ = "PROBE COORDINATES" + CHR$(13) +
"-----" + CHR$(13) + FileHeaders$
Np&& = FREEFILE : OPEN "ProbeCoordinates.DAT" FOR OUTPUT AS #Np&&
AS = " Step # " : BS = " ----- " : CS = ""
FOR Probenum&& = 1 TO Np&& 'create out data file header
SELECT CASE Probenum&&
CASE TO 9 : ES = "-" : FS = " " : HS = " "
CASE 10 TO 99 : ES = "-." : FS = " " : HS = " "
CASE 100 TO 999 : ES = "-.." : FS = " " : HS = " "
END SELECT
AS = AS + "P" + NoSpaces$(Probenum&&-0,0) + FS 'note: adding zero to Probenum&& necessary to convert to floating point...
BS = BS + ES + "-" + HS
CS = CS + "#####.### "
CS = CS + "#.#####"
NEXT Probenum&&
PRINT #Np&&, FileHeaders$ + CHR$(13) : PRINT #Np&&, AS : PRINT #Np&&, BS
FOR StepNum&& = 0 TO LastIteration&&
DS = USING$(##### " ",StepNum&&)
FOR Probenum&& = 1 TO Np&& : DS = DS + USING$(CS,R(Probenum&&,1,StepNum&&)) : NEXT Probenum&&
PRINT #Np&&, DS
NEXT StepNum&&
CLOSE #Np&&
END SUB 'Tabulate1DProbeCoordinates()
'-----
SUB
Plot1DProbePositions(MaxIDsamplePointsPlotted&&,Nd&&,Np&&,LastIteration&&,G,DeltaT,Alpha,Beta,Freq,MC),PlaceInitialPoints$,InitialAccelerations$,RepositionFactor$,FunctionNames$,gamma)
'plots on-screen 1D function probe positions vs time step if Np <= 15
LOCAL ProcessID???, n6&, n16&, n26&, n36&, n46&, n56&, n66&, n76&, n86&, n96&, n106&, n116&, n126&, n136&, n146&, n156&, Probenum&&, StepNum&&, AS
LOCAL PlotAnnotation$
'MSGBOX("1: Np="+STR$(Np&&)+" Max 1D Pts = "+STR$(MaxIDsamplePointsPlotted&&))
IF Np&& > MaxIDsamplePointsPlotted&& THEN EXIT SUB
'MSGBOX("2: Np="+STR$(Np&&)+" Max 1D Pts = "+STR$(MaxIDsamplePointsPlotted&&))
CALL CLEANUP 'delete old "Px" plot files, if any
Probenum&& = 0
DO 'create output data files, probe-by-probe
INCR Probenum&& : n16& = FREEFILE : OPEN "P"+REMOVE$(STR$(Probenum&&),ANY" ") FOR OUTPUT AS #n16& : IF Probenum&& = Np&& THEN EXIT LOOP
INCR Probenum&& : n26& = FREEFILE : OPEN "P"+REMOVE$(STR$(Probenum&&),ANY" ") FOR OUTPUT AS #n26& : IF Probenum&& = Np&& THEN EXIT LOOP
INCR Probenum&& : n36& = FREEFILE : OPEN "P"+REMOVE$(STR$(Probenum&&),ANY" ") FOR OUTPUT AS #n36& : IF Probenum&& = Np&& THEN EXIT LOOP
INCR Probenum&& : n46& = FREEFILE : OPEN "P"+REMOVE$(STR$(Probenum&&),ANY" ") FOR OUTPUT AS #n46& : IF Probenum&& = Np&& THEN EXIT LOOP
INCR Probenum&& : n56& = FREEFILE : OPEN "P"+REMOVE$(STR$(Probenum&&),ANY" ") FOR OUTPUT AS #n56& : IF Probenum&& = Np&& THEN EXIT LOOP
INCR Probenum&& : n66& = FREEFILE : OPEN "P"+REMOVE$(STR$(Probenum&&),ANY" ") FOR OUTPUT AS #n66& : IF Probenum&& = Np&& THEN EXIT LOOP
INCR Probenum&& : n76& = FREEFILE : OPEN "P"+REMOVE$(STR$(Probenum&&),ANY" ") FOR OUTPUT AS #n76& : IF Probenum&& = Np&& THEN EXIT LOOP
INCR Probenum&& : n86& = FREEFILE : OPEN "P"+REMOVE$(STR$(Probenum&&),ANY" ") FOR OUTPUT AS #n86& : IF Probenum&& = Np&& THEN EXIT LOOP
INCR Probenum&& : n96& = FREEFILE : OPEN "P"+REMOVE$(STR$(Probenum&&),ANY" ") FOR OUTPUT AS #n96& : IF Probenum&& = Np&& THEN EXIT LOOP
INCR Probenum&& : n106& = FREEFILE : OPEN "P"+REMOVE$(STR$(Probenum&&),ANY" ") FOR OUTPUT AS #n106& : IF Probenum&& = Np&& THEN EXIT LOOP
INCR Probenum&& : n116& = FREEFILE : OPEN "P"+REMOVE$(STR$(Probenum&&),ANY" ") FOR OUTPUT AS #n116& : IF Probenum&& = Np&& THEN EXIT LOOP
INCR Probenum&& : n126& = FREEFILE : OPEN "P"+REMOVE$(STR$(Probenum&&),ANY" ") FOR OUTPUT AS #n126& : IF Probenum&& = Np&& THEN EXIT LOOP
INCR Probenum&& : n136& = FREEFILE : OPEN "P"+REMOVE$(STR$(Probenum&&),ANY" ") FOR OUTPUT AS #n136& : IF Probenum&& = Np&& THEN EXIT LOOP
INCR Probenum&& : n146& = FREEFILE : OPEN "P"+REMOVE$(STR$(Probenum&&),ANY" ") FOR OUTPUT AS #n146& : IF Probenum&& = Np&& THEN EXIT LOOP
INCR Probenum&& : n156& = FREEFILE : OPEN "P"+REMOVE$(STR$(Probenum&&),ANY" ") FOR OUTPUT AS #n156& : IF Probenum&& = Np&& THEN EXIT LOOP
LOOP
Probenum&& = 0
DO 'output probe positions as a function of time step
INCR StepNum&& : FOR StepNum&& = 0 TO LastIteration&& : PRINT #n16&, USING$(##### "#####.#####",StepNum&&,R(Probenum&&,1,StepNum&&)) : NEXT StepNum&& : IF Probenum&& = Np&& THEN EXIT LOOP
INCR StepNum&& : FOR StepNum&& = 0 TO LastIteration&& : PRINT #n26&, USING$(##### "#####.#####",StepNum&&,R(Probenum&&,1,StepNum&&)) : NEXT StepNum&& : IF Probenum&& = Np&& THEN EXIT LOOP
INCR StepNum&& : FOR StepNum&& = 0 TO LastIteration&& : PRINT #n36&, USING$(##### "#####.#####",StepNum&&,R(Probenum&&,1,StepNum&&)) : NEXT StepNum&& : IF Probenum&& = Np&& THEN EXIT LOOP
INCR StepNum&& : FOR StepNum&& = 0 TO LastIteration&& : PRINT #n46&, USING$(##### "#####.#####",StepNum&&,R(Probenum&&,1,StepNum&&)) : NEXT StepNum&& : IF Probenum&& = Np&& THEN EXIT LOOP
INCR StepNum&& : FOR StepNum&& = 0 TO LastIteration&& : PRINT #n56&, USING$(##### "#####.#####",StepNum&&,R(Probenum&&,1,StepNum&&)) : NEXT StepNum&& : IF Probenum&& = Np&& THEN EXIT LOOP
INCR StepNum&& : FOR StepNum&& = 0 TO LastIteration&& : PRINT #n66&, USING$(##### "#####.#####",StepNum&&,R(Probenum&&,1,StepNum&&)) : NEXT StepNum&& : IF Probenum&& = Np&& THEN EXIT LOOP
INCR StepNum&& : FOR StepNum&& = 0 TO LastIteration&& : PRINT #n76&, USING$(##### "#####.#####",StepNum&&,R(Probenum&&,1,StepNum&&)) : NEXT StepNum&& : IF Probenum&& = Np&& THEN EXIT LOOP
INCR StepNum&& : FOR StepNum&& = 0 TO LastIteration&& : PRINT #n86&, USING$(##### "#####.#####",StepNum&&,R(Probenum&&,1,StepNum&&)) : NEXT StepNum&& : IF Probenum&& = Np&& THEN EXIT LOOP
INCR StepNum&& : FOR StepNum&& = 0 TO LastIteration&& : PRINT #n96&, USING$(##### "#####.#####",StepNum&&,R(Probenum&&,1,StepNum&&)) : NEXT StepNum&& : IF Probenum&& = Np&& THEN EXIT LOOP
INCR StepNum&& : FOR StepNum&& = 0 TO LastIteration&& : PRINT #n106&, USING$(##### "#####.#####",StepNum&&,R(Probenum&&,1,StepNum&&)) : NEXT StepNum&& : IF Probenum&& = Np&& THEN EXIT LOOP
INCR StepNum&& : FOR StepNum&& = 0 TO LastIteration&& : PRINT #n116&, USING$(##### "#####.#####",StepNum&&,R(Probenum&&,1,StepNum&&)) : NEXT StepNum&& : IF Probenum&& = Np&& THEN EXIT LOOP
INCR StepNum&& : FOR StepNum&& = 0 TO LastIteration&& : PRINT #n126&, USING$(##### "#####.#####",StepNum&&,R(Probenum&&,1,StepNum&&)) : NEXT StepNum&& : IF Probenum&& = Np&& THEN EXIT LOOP
INCR StepNum&& : FOR StepNum&& = 0 TO LastIteration&& : PRINT #n136&, USING$(##### "#####.#####",StepNum&&,R(Probenum&&,1,StepNum&&)) : NEXT StepNum&& : IF Probenum&& = Np&& THEN EXIT LOOP
INCR StepNum&& : FOR StepNum&& = 0 TO LastIteration&& : PRINT #n146&, USING$(##### "#####.#####",StepNum&&,R(Probenum&&,1,StepNum&&)) : NEXT StepNum&& : IF Probenum&& = Np&& THEN EXIT LOOP
INCR StepNum&& : FOR StepNum&& = 0 TO LastIteration&& : PRINT #n156&, USING$(##### "#####.#####",StepNum&&,R(Probenum&&,1,StepNum&&)) : NEXT StepNum&& : IF Probenum&& = Np&& THEN EXIT LOOP
LOOP
Probenum&& = 0
DO 'close output data files
INCR Probenum&& : CLOSE #n16& : IF Probenum&& = Np&& THEN EXIT LOOP
INCR Probenum&& : CLOSE #n26& : IF Probenum&& = Np&& THEN EXIT LOOP
INCR Probenum&& : CLOSE #n36& : IF Probenum&& = Np&& THEN EXIT LOOP
INCR Probenum&& : CLOSE #n46& : IF Probenum&& = Np&& THEN EXIT LOOP
INCR Probenum&& : CLOSE #n56& : IF Probenum&& = Np&& THEN EXIT LOOP
INCR Probenum&& : CLOSE #n66& : IF Probenum&& = Np&& THEN EXIT LOOP
INCR Probenum&& : CLOSE #n76& : IF Probenum&& = Np&& THEN EXIT LOOP
INCR Probenum&& : CLOSE #n86& : IF Probenum&& = Np&& THEN EXIT LOOP
INCR Probenum&& : CLOSE #n96& : IF Probenum&& = Np&& THEN EXIT LOOP
INCR Probenum&& : CLOSE #n106& : IF Probenum&& = Np&& THEN EXIT LOOP
INCR Probenum&& : CLOSE #n116& : IF Probenum&& = Np&& THEN EXIT LOOP
INCR Probenum&& : CLOSE #n126& : IF Probenum&& = Np&& THEN EXIT LOOP
INCR Probenum&& : CLOSE #n136& : IF Probenum&& = Np&& THEN EXIT LOOP
INCR Probenum&& : CLOSE #n146& : IF Probenum&& = Np&& THEN EXIT LOOP
INCR Probenum&& : CLOSE #n156& : IF Probenum&& = Np&& THEN EXIT LOOP
LOOP
Probenum&& = 0 : AS = ""
DO 'create file string for plot command file
INCR Probenum&& : AS = AS + Quote$ + "P"+REMOVE$(STR$(Probenum&&),ANY" ") + Quote$ + " w 1 w 2, " : IF Probenum&& = Np&& THEN EXIT LOOP

```



```

CONTROL ADD OPTION, hDlg, %IDC_Function_Number14, "f7(random)" , 120, 74, 47, 10
CONTROL ADD OPTION, hDlg, %IDC_Function_Number15, "f8" , 120, 84, 40, 10
CONTROL ADD OPTION, hDlg, %IDC_Function_Number16, "f9" , 120, 94, 40, 10
CONTROL ADD OPTION, hDlg, %IDC_Function_Number17, "f10" , 120, 104, 40, 10
CONTROL ADD OPTION, hDlg, %IDC_Function_Number18, "f11" , 120, 114, 40, 10
CONTROL ADD OPTION, hDlg, %IDC_Function_Number19, "f12" , 120, 124, 40, 10
CONTROL ADD OPTION, hDlg, %IDC_Function_Number20, "f13" , 120, 134, 40, 10
CONTROL ADD OPTION, hDlg, %IDC_Function_Number21, "f14" , 120, 144, 40, 10
CONTROL ADD OPTION, hDlg, %IDC_Function_Number22, "f15" , 120, 154, 40, 10
CONTROL ADD OPTION, hDlg, %IDC_Function_Number23, "f16" , 120, 164, 40, 10
CONTROL ADD OPTION, hDlg, %IDC_Function_Number24, "f17" , 120, 174, 40, 10
CONTROL ADD OPTION, hDlg, %IDC_Function_Number25, "f18" , 120, 184, 40, 10
CONTROL ADD OPTION, hDlg, %IDC_Function_Number26, "f19" , 120, 194, 40, 10
CONTROL ADD OPTION, hDlg, %IDC_Function_Number27, "f20" , 120, 204, 40, 10
CONTROL ADD OPTION, hDlg, %IDC_Function_Number28, "f21" , 120, 214, 40, 10
CONTROL ADD OPTION, hDlg, %IDC_Function_Number29, "f22" , 120, 224, 40, 10
CONTROL ADD OPTION, hDlg, %IDC_Function_Number30, "f23" , 120, 234, 40, 10

CONTROL SET OPTION hDlg, %IDC_Function_Number1, %IDC_Function_Number3 'default to Parrott F4

-----
CONTROL ADD BUTTON, hDlg, %IDOK, "&ok", 200, 0.45##BoxHeight&, 50, 14
-----

DIALOG SHOW MODAL hDlg CALL DlgProc
CALL Delay(0.5##)

IF FunctionNumber&& < 1 OR FunctionNumber&& > 48 THEN
    FunctionNumber&& = 1 : MSGBOX("Error in function number...")
END IF

SELECT CASE FunctionNumber&&
CASE 1 : FunctionName$ = "ParrottF4"
CASE 2 : FunctionName$ = "SGO"
CASE 3 : FunctionName$ = "GP"
CASE 4 : FunctionName$ = "STEP"
CASE 5 : FunctionName$ = "SCHWELF_226"
CASE 6 : FunctionName$ = "COLVILLE"
CASE 7 : FunctionName$ = "GRIEWANK"
CASE 8 : FunctionName$ = "F1"
CASE 9 : FunctionName$ = "F2"
CASE 10 : FunctionName$ = "F3"
CASE 11 : FunctionName$ = "F4"
CASE 12 : FunctionName$ = "F5"
CASE 13 : FunctionName$ = "F6"
CASE 14 : FunctionName$ = "F7"
CASE 15 : FunctionName$ = "F8"
CASE 16 : FunctionName$ = "F9"
CASE 17 : FunctionName$ = "F10"
CASE 18 : FunctionName$ = "F11"
CASE 19 : FunctionName$ = "F12"
CASE 20 : FunctionName$ = "F13"
CASE 21 : FunctionName$ = "F14"
CASE 22 : FunctionName$ = "F15"
CASE 23 : FunctionName$ = "F16"
CASE 24 : FunctionName$ = "F17"
CASE 25 : FunctionName$ = "F18"
CASE 26 : FunctionName$ = "F19"
CASE 27 : FunctionName$ = "F20"
CASE 28 : FunctionName$ = "F21"
CASE 29 : FunctionName$ = "F22"
CASE 30 : FunctionName$ = "F23"
CASE 31 : FunctionName$ = "PBM_1"
CASE 32 : FunctionName$ = "PBM_2"
CASE 33 : FunctionName$ = "PBM_3"
CASE 34 : FunctionName$ = "PBM_4"
CASE 35 : FunctionName$ = "PBM_5"
CASE 36 : FunctionName$ = "HIMMELBLAU"
CASE 37 : FunctionName$ = "ROSENBRACK"
CASE 38 : FunctionName$ = "SPHERE"
CASE 39 : FunctionName$ = "HIMMELBLAUNLO"
CASE 40 : FunctionName$ = "TRIPOD"
CASE 41 : FunctionName$ = "ROSENBRACKF6"
CASE 42 : FunctionName$ = "COMPRESSIONSPRING"
CASE 43 : FunctionName$ = "GEARETRAIN"
CASE 44 : FunctionName$ = "LD_MONO"
CASE 45 : FunctionName$ = "ACKLEY"
CASE 46 : FunctionName$ = "COSINEMIX"
CASE 47 : FunctionName$ = "EXPONENTIAL"
CASE 48 : FunctionName$ = "RASTRIGIN"
END SELECT

END SUB

'-----
CALLBACK FUNCTION DlgProc() AS LONG
' callback procedure for the main dialog
LOCAL c, lRes AS LONG, sText AS STRING

SELECT CASE AS LONG CBMSG
CASE %WM_INITDIALOG ' &&WM_INITDIALOG is sent right before the dialog is shown.
CASE %WM_COMMAND ' <- a control is calling
    SELECT CASE AS LONG CBCTL ' <- look at control's id
    CASE %IDOK ' <- OK button or Enter key was pressed
        IF CBCTMSG = %BN_CLICKED THEN
            '-----
            ' Loop through the Function_Number controls
            ' to see which one is selected
            FOR c = %IDC_Function_Number1 TO %IDC_Function_Number50
                CONTROL GET CHECK CBHNDL, c TO lRes
            IF lRes THEN EXIT FOR
            NEXT ' c holds the id for selected test function.
            FunctionNumber&& = c-120
            DIALOG END CBHNDL
        END IF
    END SELECT
END SELECT
END FUNCTION

'----- PBM ANTENNA BENCHMARK FUNCTIONS -----
'Reference for benchmarks PBM_1 through PBM_5:
'Pantaja, M F., Bretones, A. R., Martin, R. G., "Benchmark Antenna Problems for Evolutionary
'Optimization Algorithms," IEEE Trans. Antennas & Propagation, vol. 55, no. 4, April 2007,
'pp. 1111-1121.
FUNCTION PBM_1(R(), nD&&, p&&, j&&) 'PBM Benchmark #1: Max D for variable-length CF Dipole
LOCAL Z, Lengthwaves, Thetaradians AS EXT
LOCAL N&&, Nseg&&, FeedSegNum&&

```



```

LINE INPUT #N&&, Lyne$
CLOSE #N&&
GainDB$ = REMOVE$(MID$(Lyne$, 37, 8), ANY" ")
IF AddNoiseToPBMZ$ = "YES" THEN
  Z = 10^(VAL(GainDB$)/10#) + GaussianDeviate(0##, 0.4472##) 'Directivity with Gaussian noise (zero mean, 0.2 variance)
ELSE
  Z = 10^(VAL(GainDB$)/10#) 'Directivity without noise
END IF
PBM_2 = Z
END FUNCTION 'PBM_2(C)
'-----
FUNCTION PBM_3(R(), Nd&&, p&&, j&&) 'PBM Benchmark #3: Max D for Circular Dipole Array
LOCAL Beta, ThetaRadians, Alpha, Rev, Imv AS EXT
LOCAL N&&, i&&
LOCAL NumSegs$, FeedSeg$, Radius$, ThetaDeg$, Lyne$, GainDB$, Xcoord$, Ycoord$, WireNum$, ReEX$, ImEX$
Beta = R(p&&, 1, j&&)
ThetaRadians = R(p&&, 2, j&&)
ThetaDeg$ = REMOVE$(STR$(ROUND(ThetaRadians*Rad2Deg, 2)), ANY" ")
IF TALLY(ThetaDeg$, ".") = 0 THEN ThetaDeg$ = ThetaDeg$ + "."
NumSegs$ = "49"
FeedSeg$ = "25"
Radius$ = "0.00001"
N&& = FREEFILE
OPEN "PBM3.NEC" FOR OUTPUT AS #N&&
PRINT #N&&, "CM File: PBM3.NEC"
PRINT #N&&, "CM Run ID "+DATE$+" "+TIME$
PRINT #N&&, "CM NS="+STR$(Nd&&)+", p="+STR$(p&&)+", j="+STR$(j&&)
PRINT #N&&, "CM R(p,1,j)="+STR$(R(p&&, 1, j&&))+", R(p,2,j)="+STR$(R(p&&, 2, j&&))
PRINT #N&&, "CE"
FOR i&& = 1 TO 8
  WIFWireNum$ = REMOVE$(STR$(i&&), ANY" ")
  SELECT CASE i&&
    CASE 1 : Xcoord$ = "1" : Ycoord$ = "0"
    CASE 2 : Xcoord$ = "0.70711" : Ycoord$ = "0.70711"
    CASE 3 : Xcoord$ = "0" : Ycoord$ = "1"
    CASE 4 : Xcoord$ = "-0.70711" : Ycoord$ = "0.70711"
    CASE 5 : Xcoord$ = "-1" : Ycoord$ = "0"
    CASE 6 : Xcoord$ = "-0.70711" : Ycoord$ = "-0.70711"
    CASE 7 : Xcoord$ = "0" : Ycoord$ = "-1"
    CASE 8 : Xcoord$ = "0.70711" : Ycoord$ = "-0.70711"
  END SELECT
  PRINT #N&&, "GW "+WireNum$+", "+NumSegs$+", "+Xcoord$+", "+Ycoord$+", -0.25, "+Xcoord$+", "+Ycoord$+", 0.25, "+Radius$
NEXT i&&
PRINT #N&&, "GE"
FOR i&& = 1 TO 8
  Alpha = -COS(2*Pi*Beta*(i&&-1))
  Rev = COS(Alpha)
  Imv = SIN(Alpha)
  ReEX$ = REMOVE$(STR$(ROUND(Rev, 6)), ANY" ")
  ImEX$ = REMOVE$(STR$(ROUND(Imv, 6)), ANY" ")
  IF TALLY(ReEX$, ".") = 0 THEN ReEX$ = ReEX$ + "."
  IF TALLY(ImEX$, ".") = 0 THEN ImEX$ = ImEX$ + "."
  PRINT #N&&, "EX 0, "+REMOVE$(STR$(i&&), ANY" ")+" "+FeedSeg$+", 0, "+ReEX$+", "+ImEX$ 'VOLTAGE SOURCE
NEXT i&&
PRINT #N&&, "FR 0 1.0 0.299, 79564, 0, 0"
PRINT #N&&, "RP 0 1, 1, 1001, "+ThetaDeg$+", 0, 0, 0, 0.1000" 'gain at 1000 wavelengths range
PRINT #N&&, "XQ"
PRINT #N&&, "EN"
CLOSE #N&&
'-----
' ANGLES -- -- -- POWER GAINS -- -- -- POLARIZATION -- -- -- E(THETA) -- -- -- E(PHI) -- --
' THETA PHI VERT. HOR. TOTAL AXIAL TILT SENSE MAGNITUDE PHASE MAGNITUDE PHASE
' DEGREES DEGREES DB DB DB RATIO DEG. VOLTS/M DEGREES VOLTS/M DEGREES
' 90.00 0.00 3.91 -999.99 3.91 0.00000 0.00 LINEAR 1.23456789e-04 5.37 0.00000e+00 5.24
' 123456789x123456789x123456789x123456789x123456789x123456789x123456789x123456789x123456789x123456789x123456789x
' 10 20 30 40 50 60 70 80 90 100 110 120
SHELL "n41_2k1.exe", 0
N&& = FREEFILE
OPEN "PBM3.OUT" FOR INPUT AS #N&&
WHILE NOT EOF(N&&)
  LINE INPUT #N&&, Lyne$
  IF INSTR(Lyne$, "DEGREES DEGREES") > 0 THEN EXIT LOOP
  WEND 'position at next data line
  LINE INPUT #N&&, Lyne$
CLOSE #N&&
GainDB$ = REMOVE$(MID$(Lyne$, 37, 8), ANY" ")
PBM_3 = 10^(VAL(GainDB$)/10#) 'Directivity
END FUNCTION 'PBM_3(C)
'-----
FUNCTION PBM_4(R(), Nd&&, p&&, j&&) 'PBM Benchmark #4: Max D for Vee Dipole
LOCAL TotalLengthWaves, AlphaRadians, ArmLength, XLength, ZLength, Lfeed AS EXT
LOCAL N&&, i&&, Nseg$&&, FeedZcoord$
LOCAL NumSegs$, Lyne$, GainDB$, Xcoord$, Zcoord$
TotalLengthWaves = 2##*R(p&&, 1, j&&)
AlphaRadians = R(p&&, 2, j&&)
Lfeed = 0.01##
FeedZcoord$ = REMOVE$(STR$(Lfeed), ANY" ")
ArmLength = (TotalLengthWaves - 2##*Lfeed)/2##
XLength = ROUND(ArmLength*COS(AlphaRadians), 6)

```

```

Xcoords = REMOVE$(STR$(Xlength),ANY" ") : IF TALLY(Xcoords,",") = 0 THEN Xcoords = Xcoords+", "
Zlength = ROUND(ArmLength*SIN(AlphaRadians),6)
Zcoords = REMOVE$(STR$(Zlength+Lfeed),ANY" ") : IF TALLY(Zcoords,",") = 0 THEN Zcoords = Zcoords+", "
Nsegs&& = 2*(INT(TotalLengthwaves*100)/2) 'even number, total # segs
NumSegs$ = REMOVE$(STR$(Nsegs&&/2),ANY" ") '# segs per arm
N&& = FREEFILE
OPEN "PBM4.NEC" FOR OUTPUT AS #N&&
PRINT #N&&,"CM File: PBM4.NEC"
PRINT #N&&,"CM Run ID "+DATES+" "+TIMES
PRINT #N&&,"CM Nid="+STR$(Nd&&)+", p="+STR$(p&&)+", j="+STR$(j&&)
PRINT #N&&,"CM R(p,1,j)="+STR$(R(p&&,1,j&&))+", R(p,2,j)="+STR$(R(p&&,2,j&&))
PRINT #N&&,"CE"
PRINT #N&&,"GW 1,5,0,0,-"+FeedZcoords+",0,0,-"+FeedZcoords+",0.00001" 'feed wire, 1 segment, 0.01 wvln
PRINT #N&&,"GW 2,-"+NumSegs$+",0,0,-"+FeedZcoords+",Xcoords"+",0,-"+Zcoords+",0.00001" 'upper arm
PRINT #N&&,"GW 3,-"+NumSegs$+",0,0,-"+FeedZcoords+",Xcoords"+",0,-"+Zcoords+",0.00001" 'lower arm
PRINT #N&&,"GE"
PRINT #N&&,"EX 0,1,3,0,1,0,-" 'VOLTAGE SOURCE
PRINT #N&&,"FR 0,1,0,0,299.79564,0,-"
PRINT #N&&,"RP 0,1,1,1001,90,0,0,0,1000,-" 'ENDFIRE gain at 1000 wavelengths range
PRINT #N&&,"XQ"
PRINT #N&&,"EN"
CLOSE #N&&
'----- ANGLES ----- POWER GAINS ----- POLARIZATION ----- E(THETA) ----- E(PHI) -----
' THETA PHI VERT. HOR. TOTAL AXIAL TILT SENSE MAGNITUDE PHASE MAGNITUDE PHASE
' DEGREES DEGREES DB DB DB RATIO DEG. VOLTS/M DEGREES VOLTS/M DEGREES
' 90.00 0.00 3.91 -999.99 3.91 0.00000 0.00 LINEAR 1.29504E-04 5.37 0.00000E+00 5.24
' 123456789x123456789x123456789x123456789x123456789x123456789x123456789x123456789x123456789x123456789x
' 10 20 30 40 50 60 70 80 90 100 110 120
SHELL "n41_2k1.exe",0
N&& = FREEFILE
OPEN "PBM4.OUT" FOR INPUT AS #N&&
WHILE NOT EOF(N&&)
LINE INPUT #N&&, Lyne$
IF INSTR(Lyne$,"DEGREES DEGREES") > 0 THEN EXIT LOOP
WEND 'position at next data line
LINE INPUT #N&&, Lyne$
CLOSE #N&&
GainDB$ = REMOVE$(MID$(Lyne$,37,8),ANY" ")
PBM_4 = 10^(VAL(GainDB$)/10) 'directivity
END FUNCTION 'PBM_4(C)
'-----
FUNCTION PBM_5(R(),Nd&&,p&&,j&&) 'PBM Benchmark #5: N-element collinear array (Nd=N-1)
LOCAL TotalLengthwaves, Di(O), Ystart, Y1, Y2, SumDi AS EXT
LOCAL N&&, i&&, q&&
LOCAL Lyne$, GainDB$
REDIM Di(1 TO Nd&&)
FOR i&& = 1 TO Nd&&
Di(i&&) = R(p&&,i&&,j&&) 'dipole separation, wavelengths
NEXT i&&
TotalLengthwaves = 0##
FOR i&& = 1 TO Nd&&
TotalLengthwaves = TotalLengthwaves + Di(i&&)
NEXT i&&
TotalLengthwaves = TotalLengthwaves + 0.5## 'add half-wavelength of 1 meter at 299.8 MHz
Ystart = -TotalLengthwaves/2##
N&& = FREEFILE
OPEN "PBM5.NEC" FOR OUTPUT AS #N&&
PRINT #N&&,"CM File: PBM5.NEC"
PRINT #N&&,"CM Run ID "+DATES+" "+TIMES
PRINT #N&&,"CM Nid="+STR$(Nd&&)+", p="+STR$(p&&)+", j="+STR$(j&&)
PRINT #N&&,"CM R(p,1,j)="+STR$(R(p&&,1,j&&))+", R(p,2,j)="+STR$(R(p&&,2,j&&))
PRINT #N&&,"CE"
FOR i&& = 1 TO Nd&&+1
SumDi = 0##
FOR q&& = 1 TO i&&-1
SumDi = SumDi + Di(q&&)
NEXT q&&
Y1 = ROUND(Ystart + SumDi,6)
Y2 = ROUND(Y1+0.5##,6) 'add one-half wavelength for other end of dipole
PRINT #N&&,"GW "+REMOVE$(STR$(i&&),ANY" ")+"",49,0,-"+REMOVE$(STR$(Y1),ANY" ")+"",0,0,-"+REMOVE$(STR$(Y2),ANY" ")+"",0,0.00001"
NEXT i&&
PRINT #N&&,"GE"
FOR i&& = 1 TO Nd&&+1
PRINT #N&&,"EX 0,-"+REMOVE$(STR$(i&&),ANY" ")+"",25,0,1,0,-" 'VOLTAGE SOURCES
NEXT i&&
PRINT #N&&,"FR 0,1,0,0,299.79564,0,-"
PRINT #N&&,"RP 0,1,1,1001,90,0,0,0,1000,-" 'gain at 1000 wavelengths range
PRINT #N&&,"XQ"
PRINT #N&&,"EN"
CLOSE #N&&
'----- ANGLES ----- POWER GAINS ----- POLARIZATION ----- E(THETA) ----- E(PHI) -----
' THETA PHI VERT. HOR. TOTAL AXIAL TILT SENSE MAGNITUDE PHASE MAGNITUDE PHASE
' DEGREES DEGREES DB DB DB RATIO DEG. VOLTS/M DEGREES VOLTS/M DEGREES
' 90.00 0.00 3.91 -999.99 3.91 0.00000 0.00 LINEAR 1.29504E-04 5.37 0.00000E+00 5.24
' 123456789x123456789x123456789x123456789x123456789x123456789x123456789x123456789x123456789x
' 10 20 30 40 50 60 70 80 90 100 110 120
SHELL "n41_2k1.exe",0

```

```

N&& = FREEFILE
OPEN "PBM5.OUT" FOR INPUT AS #N&&
  WHILE NOT EOF(N&&)
    LINE INPUT #N&&, Lyne$
    IF INSTR(Lyne$, "DEGREES DEGREES") > 0 THEN EXIT LOOP
  WEND 'position at next data line
  LINE INPUT #N&&, Lyne$
CLOSE #N&&
GaindB$ = REMOVE$(MID$(Lyne$, 37, 8), ANY" ")
PBM_5 = 10^(VAL(GaindB$)/10) 'directivity
END FUNCTION 'PBM_5(C)
'-----
SUB CopyBestNECInputFile(NECFiles)
LOCAL N&&, M&&, Lyne$
N&& = FREEFILE : OPEN NECFiles FOR INPUT AS #N&&
M&& = FREEFILE : OPEN "Best"-NECFiles FOR OUTPUT AS #M&&
WHILE NOT EOF(N&&) : LINE INPUT #N&&, Lyne$ : PRINT #M&&, Lyne$ : WEND
CLOSE #M&& : CLOSE #N&&
END SUB
'-----
FUNCTION LD_MONO(R(), nd&&, p&&, j&&) 'DIPOLE-LOADED MONOPOLE (Altschuler)
LOCAL N&&, i&&, k&&, Nsegs&&, NumFreqs&&, NumThetaAngles&&, NumPhiAngles&&, NumPatternPoints&&, WireNum&&
LOCAL Lyne$, FRIS, FileStatus$, FileID$, OutFileID$, Fit1$
LOCAL a_wvln, SegLength, X1, X2, Z1, Z2, Z3, Z4 AS EXT
LOCAL Fitness, FCMHz, DeltaFreqMHz, AGT AS EXT
LOCAL TotPowerGainDBI(), AvgGainDBI, VarGainDBI, MinGainDBI, MaxGainDBI, Etheta(), Ephi(), Etota(), AvgEtota() AS EXT
LOCAL xEnd1, yEnd1, zEnd1, xEnd2, yEnd2, zEnd2 AS EXT
a_wvln = 0.0005# "wire radius WAVELENGTHS at 299.8 Mhz (1 mm diam)
NumFreqs&& = 1 : FCMHz = 299.8# : DeltaFreqMHz = 0#
NumThetaAngles&& = 19 : NumPhiAngles&& = 8 : NumPatternPoints&& = NumThetaAngles&& * NumPhiAngles&&
Fit1$ = "1/Sum|Gtot(Th, Ph)-<G|; G=Pwr Gain(dBt); Th, Ph=angles"
PROCESS SET PRIORITY %NORMAL_PRIORITY_CLASS "NORMAL PRIORITY TO AVOID PROBLEMS WRITING/READING NEC FILES
PROCESS SET PRIORITY %REALTIME_PRIORITY_CLASS "PREEMPTS ALL OTHER PROCESSES -> CAN CAUSE PROBLEMS...
N&& = FREEFILE
OPEN "MONO.NEC" FOR OUTPUT AS #N&&
  FileID$ = REMOVE$(DATES+TIMES, ANY Alphabets"-: /")
  PRINT #N&&, "CM File: MONO.NEC"
  PRINT #N&&, "CM DIPOLE-LOADED MONOPOLE (Altschuler, 1997)"
  PRINT #N&&, "CM Frequency, Fc = "STR$(FCMHz) " Mhz"
  IF DeltaFreqMHz < 0# THEN PRINT #N&&, "CM Delta Freq = +/- " + REMOVE$(STR$(DeltaFreqMHz), ANY " ") + " Mhz"
  PRINT #N&&, "CM Run ID: " + RUNID$
  PRINT #N&&, "CM Fitness: " + Fit1$
  PRINT #N&&, "CM Note: All dimensions are in METERS."
  PRINT #N&&, "CM File ID " + FileID$
  PRINT #N&&, "CM Nd=" + STR$(Nd&&) + ", p=" + STR$(p&&) + ", j=" + STR$(j&&)
  PRINT #N&&, "c"
'DIPOLE-LOADED MONOPOLE GEOMETRY DS (SEE FIG. 1 IN REF [1])
=====
X1Min(1) = 0.05# : X1Max(1) = 0.50# 'X1, wavelenghts
X1Min(2) = 0.05# : X1Max(2) = 0.50# 'X2, wavelenghts
X1Min(3) = 0.03# : X1Max(3) = 0.35# 'Z1, wavelenghts
X1Min(4) = 0.01# : X1Max(4) = 0.10# 'Z2, wavelenghts
X1Min(5) = 0.01# : X1Max(5) = 0.10# 'Z3, wavelenghts
X1Min(6) = 0.05# : X1Max(6) = 0.50# 'Z4, wavelenghts
=====
[1] Altschuler, E. E. and Linden, D. S., "Wire-Antenna Designs Using Genetic Algorithms,"
IEEE Ant. Prop. Mag., vol. 39, No. 2, Apr'11 1997, pp. 33-43;
[2] Altschuler, E. E., "A Monopole Antenna Loaded with a Modified Folded Dipole,"
IEEE Trans. Ant. Prop., vol. 41, No. 7, July 1993, pp. 871-876.
=====
X1 = ROUND(R(p&&, 1, j&&), 4)
X2 = ROUND(R(p&&, 2, j&&), 4)
Z1 = ROUND(R(p&&, 3, j&&), 4)
Z2 = ROUND(R(p&&, 4, j&&), 4)
Z3 = ROUND(R(p&&, 5, j&&), 4)
Z4 = ROUND(R(p&&, 6, j&&), 4)
WireNum&& = 1 : xEnd1 = 0# : yEnd1 = 0# : zEnd1 = 0# : xEnd2 = 0# : yEnd2 = 0# : zEnd2 = Z1
CALL PrintGCard(N&&, WireNum&&, xEnd1, yEnd1, zEnd1, xEnd2, yEnd2, zEnd2, a_wvln)
WireNum&& = 2 : xEnd1 = 0# : yEnd1 = 0# : zEnd1 = Z1 : xEnd2 = X1 : yEnd2 = 0# : zEnd2 = Z1
CALL PrintGCard(N&&, WireNum&&, xEnd1, yEnd1, zEnd1, xEnd2, yEnd2, zEnd2, a_wvln)
WireNum&& = 3 : xEnd1 = X1 : yEnd1 = 0# : zEnd1 = Z1 : xEnd2 = X1 : yEnd2 = 0# : zEnd2 = Z2+Z1
CALL PrintGCard(N&&, WireNum&&, xEnd1, yEnd1, zEnd1, xEnd2, yEnd2, zEnd2, a_wvln)
WireNum&& = 4 : xEnd1 = X1 : yEnd1 = 0# : zEnd1 = Z2+Z1 : xEnd2 = 0# : yEnd2 = 0# : zEnd2 = Z2+Z1
CALL PrintGCard(N&&, WireNum&&, xEnd1, yEnd1, zEnd1, xEnd2, yEnd2, zEnd2, a_wvln)
WireNum&& = 5 : xEnd1 = 0# : yEnd1 = 0# : zEnd1 = Z2+Z1 : xEnd2 = -X2 : yEnd2 = 0# : zEnd2 = Z2+Z1
CALL PrintGCard(N&&, WireNum&&, xEnd1, yEnd1, zEnd1, xEnd2, yEnd2, zEnd2, a_wvln)
WireNum&& = 6 : xEnd1 = -X2 : yEnd1 = 0# : zEnd1 = Z2+Z1 : xEnd2 = -X2 : yEnd2 = 0# : zEnd2 = Z3+Z2+Z1
CALL PrintGCard(N&&, WireNum&&, xEnd1, yEnd1, zEnd1, xEnd2, yEnd2, zEnd2, a_wvln)
WireNum&& = 7 : xEnd1 = -X2 : yEnd1 = 0# : zEnd1 = Z3+Z2+Z1 : xEnd2 = 0# : yEnd2 = 0# : zEnd2 = Z3+Z2+Z1
CALL PrintGCard(N&&, WireNum&&, xEnd1, yEnd1, zEnd1, xEnd2, yEnd2, zEnd2, a_wvln)
WireNum&& = 8 : xEnd1 = 0# : yEnd1 = 0# : zEnd1 = Z3+Z2+Z1 : xEnd2 = 0# : yEnd2 = 0# : zEnd2 = Z4+Z3+Z2+Z1
CALL PrintGCard(N&&, WireNum&&, xEnd1, yEnd1, zEnd1, xEnd2, yEnd2, zEnd2, a_wvln)
PRINT #N&&, "G1" 'wires ending on gnd plane are connected to it
PRINT #N&&, "G1" 'PEC ground plane
PRINT #N&&, "FR 0," + Int2STR$(NumFreqs&&) + ", 0.0," + FP2STR$(FCMHz-DeltaFreqMHz) + ", " + FP2STR$(DeltaFreqMHz) 'frequency card
PRINT #N&&, "EX 0,1,1,1,1,0," 'excite base of Wire #1 with 1+j0 volts
PRINT #N&&, "RP0," + Int2STR$(NumThetaAngles&&) + ", " + Int2STR$(NumPhiAngles&&) + ", 1001.0, 0," +
FP2STR$(90#/(NumThetaAngles&&-1)) + ", " + FP2STR$(360#/(NumPhiAngles&&)) + ", 100000." 'hemispheric gain, cuts 5 deg in Theta, 45 deg in
Phi
PRINT #N&&, "EN"
CLOSE #N&&
SHELL "N420_1kSegs_1kLD_1kIS.EXE MONO.NEC MONO.OUT", 0
IF DIR$( "MONO.OUT" ) = "" THEN MSGBOX("MONO.OUT not found!")
FileStatus$ = "NOK" : AGT = 0#
N&& = FREEFILE
OPEN "MONO.OUT" FOR INPUT AS #N&&
IF LDF(N&&) = 0 THEN MSGBOX("MONO.OUT is empty!")

```