A confirmative spin-parity assignment for the key 6.15 MeV state in ¹⁸Ne of astrophysical importance

J. Hu¹, J.J. He¹,* S.W. Xu¹, H. Yamaguchi², K. David², P. Ma¹, J. Su³, H. W. Wang⁴, T. Nakao², Y.

Wakabayashi⁵, T. Teranishi⁷, J.Y. Moon⁶, H.S. Jung⁶, T. Hashimoto⁸, A. Chen⁹, D. Irvine⁹, and S. Kubono^{1,5}

¹Institute of Modern Physics (IMP), Chinese Academy of Sciences (CAS), Lanzhou 730000, China

²Center for Nuclear Study (CNS), University of Tokyo,

Wako Branch at RIKEN, 2-1 Hirosawa, Wako, Saitama 351-0198, Japan

³China Institute of Atomic Energy (CIAE), P.O. Box 275(46), Beijing 102413, China

⁴Shanghai Institute of Applied Physics (SINAP),

Chinese Academy of Sciences (CAS), Shanghai 201800, China

⁵RIKEN Nishina Center, 2-1 Hirosawa, Wako, Saitama 351-0198, Japan

⁶Department of Physics, Chung-Ang University, Seoul 156-756, Republic of Korea

⁷Department of Physics, Kyushu University, 6-10-1 Hakozaki, Fukuoka 812-8581, Japan

⁸RCNP, Osaka University, 10-1 Mihogaoka, Ibaraki, Osaka, 567-0047, Japan and

⁹Department of Physics and Astronomy, McMaster University, Hamilton, Ontario L8S 4M1, Canada

(Dated: July 1, 2018)

Proton resonant states in ¹⁸Ne have been investigated by the resonant elastic scattering of ¹⁷F+p. The ¹⁷F beam was separated by the CNS radioactive ion beam separator (CRIB), and bombarded a thick H₂ gas target at 3.6 MeV/nucleon. The recoiled light particles were measured by using three sets of ΔE -E Si telescope at scattering angles of $\theta_{lab} \approx 3^{\circ}$, 10° and 18°, respectively. Four resonances, *i.e.*, at E_x =6.15, 6.30, 6.85, and 7.05 MeV, were observed clearly. By *R*-matrix analysis of the excitation functions, J^{π} =1⁻ was firmly assigned to the 6.15 MeV state which is a key state in calculating the reaction rate of ¹⁴O(α ,p)¹⁷F reaction. This reaction was thought to be one of the most probable key reactions for the breakout from the hot-CNO cycle to the rp-process in type I x-ray bursts In addition, a new excited state observed at E_x =6.85 MeV was tentatively assigned as 0⁻, which could be the analog state of 6.880 MeV, 0⁻ in mirror ¹⁸O.

PACS numbers: 25.60.-t, 23.50.+z, 26.50.+x, 27.30.+t

Explosive hydrogen and helium burning are thought to be the main source of energy generation and a source for the nucleosynthesis of heavier elements in cataclysmic binary systems, such as in novae, x-ray bursts, etc. [1, 2]. Also they provide an important route for nucleosynthesis of elements up to masses 100 region via the rapidproton capture process (rp-process) [3]. According to the previous estimation [2] the ${}^{14}O(\alpha,p){}^{17}F$ reaction is probably one of the key breakout reactions from the hot-CNO (HCNO) cycle to the rp-process in Type I x-ray bursts (XRBs). XRBs are driven by a thermonuclear runaway on the surface of an accreting neutron star, and the accretion disk has a very high density of $\rho = 10^3 - 10^6$ g/cm^3 . The breakout from the HCNO cycle and the onset temperature of the rp-process mainly depend on the cross section (or reaction rate) of the ${}^{14}O(\alpha,p){}^{17}F$ reaction. Actually, the resonant contribution dominates the ${}^{14}O(\alpha,p){}^{17}F$ reaction rate, and therefore knowledge of the resonant properties for those excited states above the α threshold $(Q_{\alpha}=5.115 \text{ MeV } [4])$ in compound nucleus ¹⁸Ne is required. So far, although our understanding in the reaction rates of ${}^{14}O(\alpha,p){}^{17}F$ has been greatly improved via, for example, indirect studies [5–9], direct studies [10, 11], as well as time-reversal studies [12–14], most of the resonant properties (such as, J^{π} , Γ_{α} and Γ_{p})

have not been sufficiently well determined over stellar temperatures achieved in XRBs.

In temperature region below 1.0 GK, a 1^- state at $E_x = 6.15$ MeV dominates the ¹⁴O(α, p)¹⁷F rate, while other high-lying states dominate at high temperatures (1–3 GK) relevant for XRBs [5]. Thirty years ago, Wiescher et al. [15] predicted a $J^{\pi}=1^{-}$ state at $E_{x}=6.13$ MeV in ¹⁸Ne with a width of $\Gamma = \Gamma_p = 51$ keV based on a Thomas-Ehrman shift calculation. A spectroscopic factor of $C^2S=0.03$, obtained from the 6.198 MeV ¹⁸O analog state was adopted in their calculation. Later on, Hahn et al. [5] found a state at $E_x=6.15\pm0.02$ MeV in both reactions of ${}^{16}O({}^{3}\text{He},n){}^{18}\text{Ne}$ and ${}^{12}C({}^{12}C,{}^{6}\text{He}){}^{18}\text{Ne}$, while not in the ${}^{20}O(p,t){}^{18}Ne$ reaction. The transferred angular momentum was restricted to be $L \leq 2$ from the measured $({}^{3}\text{He},n)$ angular distribution. Based on a Coulomb-shift calculation and Wiescher et al. prediction, a $J^{\pi}=1^{-}$ was assigned to this 6.15 MeV state. Gömez del Campo *et al.* [6] studied the resonances in 18 Ne by using the elastic scattering of ${}^{17}\text{F}+p$, and fitted the 6.15 MeV state with 1^- by *R*-matrix analysis of the excitation function. However, the above 1^{-} assignment for the 6.15 MeV state was questioned by a careful *R*-matrix reanalysis [16] of the previous data [6]. If it were 1^- state, He *et al.* [16] thought that the 6.15 MeV resonance should behave as a groove-like structure in the excitation function, due to the interference between the resonant and potential scattering. Unfortunately, our recent low-statistics measurement could not resolved this state [17]. Most recently,

^{*}Electronic address: jianjunhe@impcas.ac.cn

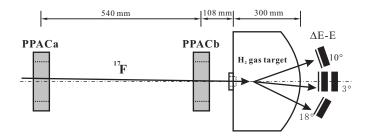


FIG. 1: Schematic diagram of the experimental setup at F3 chamber, similar to that used in Ref. [30].

Bardayan et al. [18] reanalyzed the elastic-scattering data in Ref. [7] and also found a groove-like structure, however, the poor statistics is not sufficient to constrain the parameters of such a resonance. Therefore, three possibilities arise: (i) the data reduction procedure might have some problems in Ref. [6]. They had to reconstructed the excitation functions (above 2.1 MeV) with some technical treatment since their high-energy protons escaped from two thin Si detectors; (ii) the peak observed in Ref. [6] may be due to the inelastic-scattering contribution [18], or the carbon (from $(CH_2)_n$ target itself) induced background which was not measured and subtracted accordingly; (iii) the 1^- assignment for the 6.15-MeV state was wrong in Ref. [6]. If their data were correct, it shows that the 6.15-MeV state most probably has a 3^- or 2^- assignment, while the 6.30-MeV state is the key 1^{-} state [16]. In this case, the calculated reaction rates for ${}^{14}O(\alpha, p){}^{17}F$ are quite different from the previous estimations [16]. In order to clarify the above discrepancies, we have performed a new ${}^{17}F(p,p){}^{17}F$ elastic scattering measurement with a thick-target method [19, 20, 32], which proved to be a successful technique in our previous studies [22–26].

The experiment was performed using the CNS radioactive ion beam separator (CRIB) [27, 28], installed by the Center for Nuclear Study (CNS), University of Tokyo, in the RIKEN Accelerator Research Facility. A primary beam of $^{16}\mathrm{O}^{6+}$ was accelerated up to 6.6 MeV/nucleon by an AVF cyclotron (K=70) with an average intensity of 560 enA. The primary beam bombarded a liquidnitrogen-cooled D_2 gas target (at 90 K) [29] where the radioactive ion (RI) beam of ¹⁷F was produced via the ${}^{16}O(d,n){}^{17}F$ reaction in inverse kinematics. The D₂ gas in 120 Torr pressure was confined in a 80-mm long cell with two 2.5 μ m thick Havar foils. The ¹⁷F beam was separated by the CRIB separator and identified by using a in-flight method. The $^{17}\mathrm{F}$ beam, with a mean energy of 61.9 ± 0.5 MeV and an average intensity of 2.5×10^5 pps, was bombarded a thick H₂ gas target in an F3 chamber. The beams were stopped completely in this target.

The experimental setup at F3 chamber is shown in Fig. 1, which is quite similar to that used in Ref. [30]. The beam purity was about 98% after passing through a Wien-filter, which is capable of purifying the secondary beam efficiently. Two PPACS (Parallel Plate Avalanche

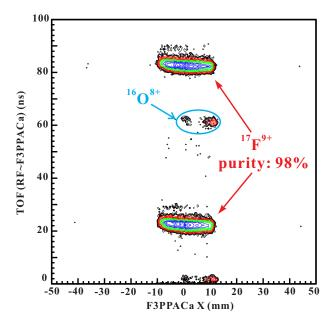


FIG. 2: Identification plot for the beam particles before target.

Counters) [31] were used for measuring time and twodimensional position information of the beam particles. The beam profile on the secondary target was monitored by the PPACs during the data acquisition. The beam particles were identified in an event-by-event mode by using the abscissa of PPACa, and the TOF between PPACa and the RF signal provided by the cyclotron. Fig. 2 shows the particle identification just before the secondary target. The H₂ gas target in a 600 Torr pressure was housed in a 300-mm-radius semi-cylindrical shape chamber sealed with a 2.5- μ m-thick Havar foil as a beam entrance window and with a 25- μ m-thick aluminized Mylar foil as an exit window. Comparing to the solid polyethylene (CH₂)_n target, the gas target is free from intrinsic background contributions.

The recoiled light particles were measured by using three sets of ΔE -E Si telescope at averaged angles of $\theta_{lab} \approx 3^{\circ}$, 10° and 18°, respectively. In the *c.m.* frame of elastic scattering, the relevant averaged scattering angles are determined to be $\theta_{c.m.} \approx 155^{\circ} \pm 18^{\circ}, 138^{\circ} \pm 20^{\circ}$ and $120^{\circ}\pm 22^{\circ}$, respectively. At $\theta_{lab}\approx 3^{\circ}$, the telescope was consisted of a $65-\mu$ m-thick W1-type double-sided-strip $(16 \times 16 \text{ strips})$ silicon detector and two $1500 \text{-} \mu \text{m}$ -thick MSX25-type pad detectors. The last pad detector was acted as a veto to eliminate the high energy proton background. The configuration of other two telescopes is similar to that at $\theta_{lab} \approx 3^{\circ}$, just no third veto detectors. The position sensitive ΔE detectors measured the energy, position and timing signals of the particles, and the pad E detectors measured their residual energies. The recoiled particles were clearly identified by using a ΔE -E method. The energy calibration for the silicon detectors was performed by using a standard triple α source, and the secondary proton beams at several energy points. In addition, an Ar gas at 120 Torr filled in the gas target chamber, was used in a separate run for evaluating the background contribution.

For inverse kinematics, the center-of-mass (c.m.) energy $E_{c.m.}$ of the ¹⁷F+p system is related to the energy E_p of the recoil protons detected at a laboratory angle θ_{lab} by [?]

$$E_{c.m.} = \frac{A_b + A_t}{4A_b \cos^2 \theta_{lab}} E_p,\tag{1}$$

where A_b and A_t are the mass numbers of the beam and target nuclei. This equation is valid only for an elastic scattering case. Practically, E_p was converted to $E_{c.m.}$ by assuming the elastic scattering kinetics and considering the energy loss of particles in the target. The laboratory differential cross sections $(d\sigma/d\Omega)$ for ¹⁷F+p elastic scattering at energy E_p and angle θ_{lab} are deduced from the proton spectrum by the following equation [32?]

$$\frac{d\sigma}{d\Omega_{lab}}(E_p,\theta_{lab}) = \frac{N}{I_0 N_s \Delta \Omega_{lab}},\tag{2}$$

Where N is the number of detected protons, *i.e.*, at energy interval of $E_p \rightarrow E_p + \Delta E$ and scattering angle of θ_{lab} , which are measured by a Si telescope covering a solid angle $\Delta \Omega_{lab}$. I_0 is the total number of ¹⁷F beam particles bombarded the H_2 target, and it is considered to be constant in the whole energy region. N_s is the number of H atoms per unit area per energy bin in the target (dx/dE) [33]. The transformation of the laboratory differential cross sections to the *c.m.* frame is given by [?]

$$\frac{d\sigma}{d\Omega_{c.m.}}(E_{c.m.},\theta_{c.m.}) = \frac{1}{4\cos\theta_{lab}}\frac{d\sigma}{d\Omega_{lab}}(E_p,\theta_{lab}).$$
 (3)

Unlike thin solid target, the gas target has a length of 300 mm, and hence one has to take care of the accuracy of reaction-position determination. The uncertainty of the reaction position can cause the error of the solid angle $\Delta\Omega_{lab}$ (~3%), which is the main error in cross-section data other than the statistical one (~1%).

The reconstructed excitation functions of ${}^{17}\text{F}+p$ at two scattering angles are shown in Fig. 3. The background was subtracted with the data taken from the Ar gas run. Several resonance structures were clearly observed. In order to determine the resonant parameters of observed resonances, the multichannel *R*-matrix calculations [34–36] (see examples [16, 37]) that include the energies, widths, spins, angular momenta, and interference sign for each candidate resonance have been performed in the present work. A channel radius of $R=1.25\times(1+17^{\frac{1}{3}})$ fm appropriate for the ${}^{17}\text{F}+p$ system [5, 14, 15] has been utilized in the calculation. The ground-state spin-parity configurations of ${}^{17}\text{F}$ and proton are $5/2^+$ and $1/2^+$, respectively. Thus, there are two channel spins in the elastic channel, *i.e.*, s=2 or 3.

Four resonances, *i.e.*, at $E_x=6.15$, 6.30, 6.85, and 7.05 MeV, have been analyzed and the most probable fitting

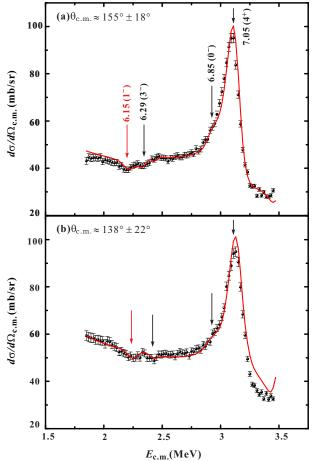


FIG. 3: The *c.m.* differential cross-sections for elastically scattered protons produced by bombarding a thick H₂ gas target with a 61.9 MeV ¹⁷F beam at scattering angles of (a) $\theta_{c.m.} \approx 155^{\circ} \pm 18^{\circ}$ and (b) $\theta_{c.m.} \approx 138^{\circ} \pm 22^{\circ}$. The curve lines represent the *R*-matrix fits in which a high-lying resonance $(E_x=7.35 \text{ MeV}, J^{\pi}=2^+)$ was involved.

curves are shown in Fig. 3. It shows that the fitting results at different scattering angles are well consistent with each other. According to our *R*-matrix analysis, a groove-like structure around $E_{c.m.}$ =2.21 MeV corresponding to the 6.15 MeV state in ¹⁸Ne can be fitted as a 1⁻ (s=2, ℓ =1), Γ_p =50 keV very well. This resonance shape is totally different from the bump-like shape observed in Ref. [6]. Thus, we now think that 1^{-} assignment to the key 6.15 MeV state is verified on a much firmer experimental ground, and it is definitely the key resonance in calculating the ${}^{14}O(\alpha,p){}^{17}F$ reaction rate below 1.0 GK. An obvious structure at $E_x=6.29$ MeV was observed in the excitation function, and its shape is reproduced very well with Hahn et al. [5] resonant parameters, *i.e.*, $E_{c.m.}=2.37$ MeV, $J^{\pi}=3^{-}$, and $\Gamma_p=20$ keV. In Ref. [6], this state was not clearly observed and hence not involved in their R-matrix fit. Moreover, a shoulderlike structure around $E_{c.m.}=2.93$ MeV was clearly observed as shown in Fig. 3. This should be a new state at $E_x=6.85$ MeV. According to the *R*-matrix analysis, it

is probably a $J^{\pi}=0^{-}$ state ($\Gamma_{p}\sim50$ keV). This new state is most likely the analog state of ¹⁸O at $E_{x}=6.880$ MeV. The energy shift of 30 keV is consistent with the small energy shift for the negative-parity states in this excitation energy region [39]. The well-known state [14] at $E_{x}=7.05$ MeV (4⁺, $\Gamma_{p}\sim95$ keV) was also observed at $E_{c.m.}=3.13$ MeV in the excitation function. However, the doublet structure around $E_{x}=7.05$ and 7.12 MeV suggested in Refs. [5, 17] could not be resolved within the present energy resolution (~80 keV).

In a summary, four resonances in ¹⁸Ne, *i.e.*, at $E_x=6.15, 6.30, 6.85, \text{ and } 7.05 \text{ MeV}$, have been observed clearly and analyzed in the present work. Especially, we made a firm $J^{\pi}=1^{-}$ assignment for the key state at 6.15 MeV of great astrophysical interest. The confirmative

- A.E. Champage and M. Wiescher, Annu. Rev. Nucl. Part. Sci. 42, 39 (1992).
- [2] M. Wiescher *et al.*, J. Phys. G **25**, R133 (1999).
- [3] H. Schatz *et al.*, Phys. Rev. Lett. **86**, 3471 (2001).
- [4] M. Wang et al., Chin. Phys. C 36(12), 1603 (2012).
- [5] K.I. Hahn *et al.*, Phys. Rev. C 54, 1999 (1996).
- [6] J. Gómez del Campo *et al.*, Phys. Rev. Lett. **86**, 43 (2001).
- [7] J.C. Blackmon et al., Nucl. Phys. A 718, 127(c) (2003).
- [8] J.J. He *et al.*, Phys. Rev. C **80**, 042801(R) (2009).
- [9] D.W. Bardayan *et al.*, Phys. Rev. C **81**, 065802 (2012).
- [10] M. Notani *et al.*, Nucl. Phys. A **746**, 113(c) (2004).
- [11] S. Kubono et al., Eur. Phys. J. A 27, 327 (2006).
- [12] J.C. Blackmon et al., Nucl. Phys. A 688, 142(c) (2001).
- [13] B. Harss *et al.*, Phys. Rev. Lett. **82**, 3964 (1999).
- [14] B. Harss et al., Phys. Rev. C 65, 035803 (2002).
- [15] M. Wiescher et al., Astrophys. J. 316, 162 (1987).
- [16] J.J. He *et al.*, arXive:1001.2053v1.
- [17] J.J. He et al., Eur. Phys. J. A 47, 67 (2011).
- [18] D.W. Bardayan et al., Phys. Rev. C 85, 065805 (2012).
- [19] K.P. Artemov et al., Sov. J. Nucl. Phys. 52, 408 (1990).
- [20] W. Galster et al., Phys. Rev. C 44, 2776 (1991).
- [21] S. Kubono, Nucl. Phys. A693, 221 (2001).
- [22] T. Teranishi et al., Phys. Lett. B 556, 27 (2003).

spin-parity 1⁻ assignment for this state clarifies the discrepancies arising in the literature. In addition, a new state observed at $E_x=6.85$ MeV was tentatively assigned as $J^{\pi}=0^{-}$, which could be the mirror state of 6.880 MeV, 0^{-} in ¹⁸O. The data analysis of the two-proton emission from the resonances and the measured (p,α) cross section data are still under progress, and the results will be published elsewhere [38].

We would like to thank the RIKEN and CNS staff for their friendly operation of the AVF cyclotron. This work is financially supported by the National Natural Science Foundation of China (Nos. 11135005, 11021504), the Major State Basic Research Development Program of China (2013CB834406), as well as supported by the JSPS KAK-ENHI (No. 21340053).

- [23] T. Teranishi et al., Phys. Lett. B 650, 129 (2007).
- [24] J.J. He et al., Phys. Rev. C 76, 055802 (2007).
- [25] H. Yamaguchi et al., Phys. Lett. B 672, 230 (2009).
- [26] J.J. He et al., Phys. Rev. C 80, 015801 (2009).
- [27] Y. Yanagisawa *et al.*, Nucl. Instrum. Meth. A **539**, 74 (2005).
- [28] S. Kubono et al., Eur. Phys. J. A 13, 217 (2002).
- [29] H. Yamaguchi *et al.*, Nucl. Instr. Meth. A 589, 150 (2008).
- [30] H.S. Jung et al., Phys. Rev. C 85, 045802 (2012).
- [31] H. Kumagai et al., Nucl. Instr. Meth. A 470, 562 (2001).
- [32] S. Kubono, Nucl. Phys. A **693**, 221 (2001).
- [33] J.F. Ziegler et al., The Stopping and Range of Ions in Solids (Pergamon Press, New York, 1985).
- [34] A.M. Lane and R.G. Thomas, Rev. Mod. Phys. 30, 257 (1958).
- [35] P. Descouvemont, Theoretical Models for Nuclear Astrophysics (Nova Science Publishers Inc., New York, 2003).
- [36] C.R. Brune, Phys. Rev. C 66, 044611 (2002).
- [37] A.St.J. Murphy et al., Phys. Rev. C 79, 058801 (2009).
- [38] J. Hu *et al.*, under preparation.
- [39] H.T. Fortune and R. Sherr, Phys. Rev. Lett. 84, 1635 (2000).