Can Human-Like Bots Control Collective Mood: Agent-Based Simulations of Online Chats

Bosiljka Tadić^{1,*}, and Milovan Šuvakov^{1,2}

 ¹ Department of Theoretical Physics, Jožef Stefan Institute, Box 3000, SI-1001 Ljubljana, Slovenia.
 ² Institute of Physics, University of Belgrade, Pregrevica 117, Belgrade, Serbia

Abstract. Using agent-based modeling approach, in this paper, we study self-organized dynamics of interacting agents in the presence of chat Bots. Different Bots with tunable "human-like" attributes, which exchange emotional messages with agents, are considered, and collective emotional behavior of agents is quantitatively analysed. In particular, using detrended fractal analysis we determine persistent fluctuations and temporal correlations in time series of agent's activity and statistics of avalanches carrying emotional messages of agents when Bots favoring positive/negative affects are active. We determine the impact of Bots and identify parameters that can modulate it. Our analysis suggests that, by these measures, the emotional Bots induce collective emotion among interacting agents by suitably altering the fractal characteristics of the underlying stochastic process.Positive-emotion Bots are slightly more effective than the negative ones. Moreover, the Bots which are periodically alternating between positive and negative emotion, can enhance fluctuations in the system leading to the avalanches of agent's messages that are reminiscent of self-organized critical states.

1 Introduction

Recently, analysis of the empirical data from Internet-Relayed-Chats (IRC) revealed that the self-organized dynamics of emotional messages exchanged between users may lead to social networking and recognizable collective behaviors. In particular, the empirical data from Ubuntu chat channel [†] have been analysed as a complex dynamical system [1,2]. It has been recognized that long-term associations among users occur as a specific kind of online social network, in which both the type of messages exchanged in user-to-user communications and their emotional contents play a role [1,3]. Apart from human users, different types of Web Bots are often available on the channel, for example, to provide information (in terms of ready messages) upon user's request. Technically, chat Bots

^{*}Corresponding author. *Email addresses:* bosiljka.tadic@ijs.si (B. Tadić), suvakov@gemail.com (M.Šuvakov)

⁺http://www.ubuntu.com

with different features can be implemented [‡]. In the current technology developments, it is tempting to use the chat Bots as mood modifiers in online chat systems [4,5], although their potentials to promote collective effects are currently not well understood. From the practical point of view, recent developments in the quantitative investigation of emotions [6,7] and methods of emotion detection from a written text [8,9], the emotion of the added Bot in a chat channel can be quantitatively defined. Practical implementation, i.e., creating the body of the messages which involve a specified emotion, is also technically feasible [5,10]. On the other hand, mechanisms that Bots can utilize to achieve their goals, as well as quantitative measures of Bot's impact on users, depending on the properties of the Bot and the actual parameters of the system, make more difficult part of the problem. Owing to the self-organized dynamics and appearance of network of connections, we assume that particular actions of a Bot may propagate on that network and affect the course of these nonlinear processes, thus possibly altering the global state of the system. However, complete understanding of the mechanisms calls for appropriate theoretical modeling and analysis.

In this work, we use agent-based modeling to study self-organization in the dynamics of chat that Bots may utilize to shape the collective mood of users. We propose a model in which the emotional agents [11, 12], representing users, are interacting among each other and with a Bot of specified characteristics. Bots that we introduce have several features, which make them qualitatively similar with other agents. Specifically, Bots are inclined to direct communications, they can be picked-up by agents for conversation, and they have an emotional state which corresponds to a commonly recognized emotion, according to Russell's model of affect [6]. Moreover, following the universal picture of human dynamics on the Web with characteristic delay of action (interactivity time) [13–15], our Bots also assume a nontrivial interactivity time δt_B for their actions. Note that, apart from these "human-like" attributes, the Bots follow some action rules which differ form ordinary agents (see details in Sec. 2.2).

The dynamics of agent's chats consists of exchanging emotional messages on a network, which itself evolves by these chats. By performing numerical simulations of the model for a set of control parameters which are inferred from an empirical chat system, we compute several quantitative measures of agent's collective behaviors. Specifically, we determine persistence in the time series of emotional messages by detrended fractal analysis. Further indicators of collective dynamics are determined from the power spectral density of these time series and the avalanches of emotional messages. Then we demonstrate how these quantitative measures are changed when a Bot of given emotional function is added to the system and identify the parameters that can adjust the Bot performance. We consider Bots with positive and negative emotional impact as well as the Bots that can alternate between specified emotional states. We compare the effectiveness of these Bots by quantifying their impact on agents, and examine the nature of collective states that they provoke among the agents.

[‡]http://www.chatbot.com

In Sec. 2 we describe the model and provide details of numerical implementation and the control parameters. Results of the simulations in the absence of emotional Bots are given in Sec. 3.1, where the quantitative measures of self-organized dynamics are computed. In Sec. 3.2 the system is simulated in the presence of a Bot with predefined positive/negative emotion valence as well as the Bots that alternate between two emotional states. Section 4 contains a brief summary of the results and analysis.

2 Model and Methods

We introduce an agent-based model in which agents stand for users with their attributes, which are important for the dynamics. One of the agents is identified as a Bot, which may have different properties, depending on its actual task. We perform numerical simulations of the model maintaining each particular message with its emotional contents, source and recipient agent, and time of the creation. Then we analyse the simulated sequence of messages to extract the quantitative measures of agent's collective behaviors—temporal correlations and fractal properties of the time series and clustering of events (avalanches) with emotional messages. In this section, we describe the mathematical structure of the model and its numerical implementation.We also identify the control parameters of the dynamics and determine several parameters from the empirical dataset of IRC Ubuntu channel.

In analogy to real chat channel, Ubuntu (data studied in Refs. [1, 3]), the agents in our model interact via posting *messages* on the channel. Occasionally, with a probability g, the posted message is directed to another agent known by its unique ID. Thus, the agent-to-agent interactions lead to an evolving network of agents, which are interlinked by the exchanged messages. In contrast to the bipartite network in the dynamics on Blogs [16], in the IRC chats the agent-to-agent communications results in a *directed monopartite network with weighted links*. On this network, each agent has specific neighborhood, on which current connections are reflecting its activity as well as the activity of the connected neighbour agents in the preceding period. The network evolves by the addition of new agents and/or new links among existing agents. Network evolution as well as the activity of neighbouring agents may affect the agent's emotional state, i.e., its emotional *arousal*, $a_i(t)$, and *valence*, $v_i(t)$. The elevated arousal may trigger agent's action—posting a new message that carries its current emotion. The precise dynamical rules are motivated by real chat channels and are resulting in the appropriate mathematical structure of the model, to be described below.

Messages received within a given time window T_0 by the agent *i* from its neighbours on the (evolving) network give rise of the influence fields $h_i^a(t)$ and $h_i^v(t)$, which can modify agent's arousal and valence, respectively (see equations below). Thus, these fields are individual properties of each agent and depend on time and actual events in the agent's neighborhood on the network. Besides, all recent messages posted on the channel contribute to the common fields $h_{mf}^a(t)$ and $h_{mf}^v(t)$, which may affect all agents. For the agent-based modeling of chats in the presence of Web Bots, we consider the following attributes of the agent (minimum requirements for modeling Web users are discussed in Ref. [15]):

$$A[id,type,N_c^i,g_i;a_i(t),v_i(t),m(t),\mathcal{L}_{in}(t),\mathcal{L}_{out}(t);\Delta t,status].$$
(2.1)

By adding an agent to the process, we specify its individual *id* and *type* (Agent or Bot). In addition, to imitate actual heterogeneity of users, i.e., due to their psychology profiles which impact on their activity on the channel, we provide agent's capacity to create a number of messages N_c^i during the simulation time as a random number taken from the empirical distribution $P(N_c)$. We also specify the probability $g_i \in P(g)$ for the agent's preference towards identified recipient of its message, compared to writing the message on the channel, where it can be seen by all active agents. By choosing these two distributions from the same empirical dataset, we *implicitly* fix the profile of each agent. Other approaches are considered in the literature, e.g., introducing fuzzy agents with dynamical personality [17].

The remaining attributes of the agent in (2.1) are dynamically changing with simulation time. In our model, the dynamical variables of agent's emotional state, arousal $a_i(t)$ and valence $v_i(t)$, fluctuate under the influence of other agents and Bot. During the chat process, each agent developes over time personal connections on the network. These are represented by the lists of incoming and outgoing links \mathcal{L}_{in} , \mathcal{L}_{out} , along which the agent sent and received messages until time t. Updated number of messages posted by the agent $m(t) \leq N_c$, as well as its lists of links and the activity *status* are dynamically changing in the process of chats. The delay times Δt is derived from the appropriate distribution whenever it is required by the dynamic rules (see Algorithm 1). As it will be evident in the implementation of the model, the distinction between a regular agent and Bot is manifested in the dynamics of their emotional states, rules of their actions, and the parameters that control their actions.

2.1 Mathematical structure of the model

Values of the dynamically varying fields $h_i^a(t), h_i^v(t)$, and $h_{mf}^a(t), h_{mf}^v(t))$ are determined considering the emotional arousal and valence in *recently posted* messages, specifically the messages posted in the time window $(t, t - T_0)$. The parameter T_0 is decided according to the pace of events on the channel, for instance in the Ubuntu channel $T_0 = 2$ minutes provides that in the average 10 messages are in this window. Denoting the message *m* creation time by t_m , the arousal and the valence affecting fields $(h_i^a(t) \text{ and } (h_i^v(t) \text{ of agent} i)$ *i* are determined from all recent messages directed to *i*, as follows:

$$h_{i}^{a}(t) = \frac{\sum_{j \in \mathcal{L}_{in,i}} a_{j}^{m}(\theta(t_{m} - (t-1)) - \theta(t_{m} - (t-T_{0})))}{\sum_{j \in \mathcal{L}_{in,i}} (\theta(t_{m} - (t-1)) - \theta(t_{m} - (t-T_{0})))},$$
(2.2)

where a_j^m is the arousal of the message arriving along the link j, and

$$h_i^v(t) = \frac{1 - 0.4r_i(t)}{1.4} \frac{N_i^p(t)}{N_i^{emo}(t)} - \frac{1 + 0.4r_i(t)}{1.4} \frac{N_i^n(t)}{N_i^{emo}(t)} .$$
(2.3)

Here, the summation is over the messages from the list $\mathcal{L}_{in,i}$ of agent's *i* incoming links. N_i^p and N_i^n are the number of the messages within the considered time window which are directed to *i* and convey positive and negative emotion valence, respectively. $N_i^{emo}(t) = N_i^p(t) + N_i^n(t)$. The corresponding components of the common fields h_{mf}^a and h_{mf}^v are computed in a similar way, but considering the list of all recent messages on the channel, S, including those that are not addressed to any particular agent:

$$h_{mf}^{a}(t) = \frac{\sum_{j \in \mathcal{S}} a_{j}^{m}(\theta(t_{m} - (t-1)) - \theta(t_{m} - (t-T_{0})))}{\sum_{j \in \mathcal{S}}(\theta(t_{m} - (t-1)) - \theta(t_{m} - (t-T_{0})))} .$$
(2.4)

and

$$h_{mf}^{v}(t) = \frac{1 - 0.4r_{i}(t)}{1.4} \frac{N^{p}(t)}{N^{emo}(t)} - \frac{1 + 0.4r_{i}(t)}{1.4} \frac{N^{n}(t)}{N^{emo}(t)} .$$
(2.5)

Here, $N^{p}(t)$ and $N^{n}(t)$ is the number of positive and negative messages appearing on the channel within the current time window while $N^{emo}(t) = N^{p}(t) + N^{n}(t)$ and $r_{i}(t) = sig(v_{i}(t))$.

Similar as in the model of blogging dynamics [11, 18] and dialogs in online social networks [12], we assume that the individual emotional state of each agent on the chat network can be described by two nonlinear maps for the variables $a_i(t) \in [0,1]$ and $v_i(t) \in [-1,1]$, which are appropriately coupled with the above introduced environmental fields. The rationale is that the arousal is an intensive variable, which can cause agent's action. Whereas, the positive and the negative valence have different dynamics. Consequently, an attractive fixed point in the negative as well as in the positive valence region is expected. In the absence of psychology based mathematical model of emotion dynamics (see also [15, 19]), the maps which fulfill these formal requirements include higher-order polynomial nonlinearities, specifically:

$$a_i(t+1) = (1-\gamma_a)a_i(t) + \delta(\Delta t_i)\frac{h_i^a(t) + qh_{mf}^a(t)}{1+q}(1+d_2(a_i(t)-a_i(t)^2))(1-a_i(t)), \quad (2.6)$$

$$v_i(t+1) = (1-\gamma_v)v_i(t) + \delta(\Delta t_i)\frac{h_i^v(t) + qh_{mf}^v(t)}{1+q}(1+c_2(v_i(t)-v_i(t)^3))(1-|v_i(t)|).$$
(2.7)

Here, the index $i = 1, 2, ..., N_U(t)$ indicates agent identity and t is the time binn, which in the simulations corresponds to one minute of real time as explained in 2.2. The relaxation with rate $\gamma_a = \gamma_v$ is executed systematically. Whereas, the nonlinear terms are added according to the rules, when the agent's interactivity time Δt expires. Note that the variables in Eqs. (2.6) and (2.7) referring to the same agent are coupled indirectly through the feedback fields and the fact that *high arousal implies potential activity*, then updated valence and arousal are transmitted in the same message.

The fields in Eqs. (2.2-2.5) are properly normalized at each time step and the dynamical variables are kept in the range $a_i \in [0,1]$ and $v_i \in [-1,+1]$ by the maps (2.6-2.7).

The sign-dependent dynamics of the valence fields in Eqs. (2.3) and (2.5) is motivated [18] by the nature of the valence-map in Eq. (2.7) with positive and negative fixed points and a plausible assumption that negative fields in the environment would influence more severely the agent with positive emotion than the negative one, and vice versa. The factor 0.4 in Eqs. (2.3), (2.5) is chosen to avoid unphysical fast-switching (factor 1 or 0) and contraction of phase space in the symmetric case (0.5).

2.2 Numerical implementation of the agent-based model of chats

Apart from the Agent and Bot objects defined by (2.1), in the simulations we keep track of each Message as an object $M[t_m, i, j, a_m, v_m]$ with the following attributes: creation time t_m , identity of the source *i* and the target *j* agent, and the emotional contents of the message a_m and v_m .

Starting with an empty system, we first add a Bot. Then at each time step t a number p(t) of new agents are added and animated. The time series p(t) is inferred from the empirical data of Ubuntu chats as the number of new arrived users (with respect to the beginning of the dataset). Driving the agent's dynamics by the empirical time series has the double advantage [15]. First, the time resolution, which is one minute in this case, sets the time scale of the simulation step, thus providing a possibility to compare the simulated data with the empirical ones. Moreover, the empirical time series of new arrivals p(t) contains circadian cycles, characteristic to human dynamics. The existence of circadian cycles is a key element of human dynamics [20] that need to be taken into account in modeling Web users [15].

By the first appearance on the channel, each agent gets its fixed profile: its attitude to direct communications $g_i \in P(g)$ and the total number of messages $N_c \in P(N_c)$ that the agent can create during the simulation time n_t . The distribution $P(N_c)$, P(g) as well as the delay time distributions are inferred from the same empirical dataset. (In this way, we capture potential hidden correlations between different parameters.) On the other hand, the agent's delay time to an action, Δt , is dynamically driven from the distribution $P(\Delta t)$ after each completed action and is systematically updated (decreased) until the condition for action $\Delta t = 0$ is satisfied.

Designing Bots with "human-like" characteristics, we assume that the Bot's interactivity time is finite. It is given by a specified distribution $P_B(\Delta t)$ with a short average delay (see Fig. 1). We also specify g value to the Bot. In this work, we are interested in quantifying Bot's impact. For this reason, we set $g_{Bot} = 0$, i.e. Bot is posting all messages to the channel. Consequently, the parameter q, the fraction of common-field contribution to the arousal and valence of the agents, directly moderates the importance of Bot's messages. Other interesting possibilities are, for example, g = 1 (Bot always writes directly to an agent), or $g \in P_B(g)$, where $P_B(g)$ can be a specified mathematical or empirical distribution.

In the simulations, we distinguish agent's status (as active or passive) according to their current participation in the dynamics. The agents arrive with a randomly chosen emotional states and their arousal and valence between the actions are constantly decaying with the rates γ_a, γ_v . The list of *active agents* contains the agents who were acting or are addressed in the current time window; thus, they are likely recipients of messages from other currently active agents. The Bot and newly arrived agents are automatically placed on the active list. The interactivity time of each agent in the system is systematically monitored. The agents whose interactivity time since previous action just expires, $\Delta t_i = 0$ are updated. By computing the agent's individual fields $h_i^a(t)$, $h_i^v(t)$ and the corresponding common fields $h_{mf}^{a}(t)$, $h_{mf}^{v}(t)$ at the current time *t*, the emotional state (valance and arousal) for each agent is updated and the agent is then placed to the active agents list with probability proportional to its current arousal $a_i(t)$. Each active agent creates a new message which, with probability g_i , is directed to another agent from the active agents list; otherwise it is posted on the channel. The agents from the active list obtain new delay time $\delta t_i \in P(\Delta t)$. The time step is completed with decreas of their current delay times by one for all agents, and creating new active agent list. The program flow, implemented in C++ code, is given in the Algorithm 1.

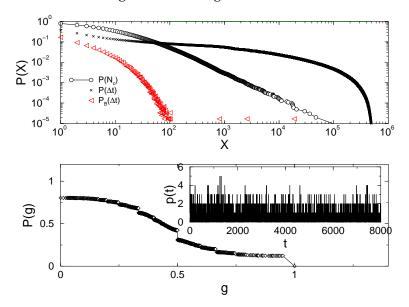


Figure 1: Parameters used in the simulations are inferred from Ubuntu channel data: (Top) Cumulative distributions of the number of messages per user, $P(N_c)$ and user delay times $P(\Delta t)$, and distribution of Bot delay times $P_B(\Delta t)$. (Bottom) Distribution of the probability g of user-to-user message. Inset: initial part of the new arrivals time series p(t) with time resolution in minutes. Total length of the time series is one year.

As mentioned above, the model rules are motivated by analysis of the real chat system [1,2]. Consequently, several control parameters, which are used in the simulations,

are identified and computed from the empirical data (see Table 1 and Fig. 1). In addition to these empirically determined quantities, few other parameters of the model can not be estimated from the available empirical data, in particular, the parameters of the nonlinear maps (2.6)-(2.7), relaxation rates and the fraction q of the common field contribution. In principle, the parameters of arousal and valence dynamics can be measured in targeted psychology experiments; however, they are not currently available in the literature. In the simulations, we fixed these parameters in the nonlinear maps such that the entire phase space can be covered when the influence fields vary within their limits. We perform simulations for different values of the parameter q. List of all parameters and their values used in the simulations is given in table 1. As described above, the dynamic

Table 1: Three groups of control parameters characterize the nonlinear maps, attributes of the agents and Bots, and driving the system. The specified distributions and numerical values are used in the simulations.

| | | Maps | | Agents & Bot | | Driving |
|--|--------------|-----------------------------|------------|------------------------------|----------------|---------|
| | rate | $\gamma_a = \gamma_v = 0.1$ | delay time | $P(\Delta t), P_B(\Delta t)$ | agents arrival | p(t) |
| | polynomial | $c_2 = 0.5$ | capacity | $P(N_c)$ | mean-field | q = 0.4 |
| | nonlinearity | $d_2 = 0.5$ | networking | P(g) | -fraction | q = 0.1 |

rules and parameters of the model differentiate between "human-like" Bot and ordinary agent by several details. Specifically, Bot's delay times are given by different distribution in which, generally, shorter delays are more probable than in the case of agents, cf. Fig. 1; Its emotional state variables are not subject of the dynamic equations (2.6)-(2.7), but are either fixed values or given by another rule, depending on the task that Bot performs. Furthermore, like in the real system, Bot is constantly presented on the channel and its capacity (number of posted messages) is not limited.

3 **Results and Discussion**

Our simulated data are stored as a sequence of events, which describe in detail each message created by agents and Bot: creation time, sender agent, recipient agent or channel, and arousal and valence that the message carries. To analyse these data, we first construct several time series and agent's associations as a network. In particular, by respecting specific attributes of these messages, we consider:

- $N^{\pm}(t)$: Time series of the number of messages at time step *t* carrying positive/negative emotion valence;
- *N*_{all}: Time series of the number of all messages at time *t*, irrespective their emotion;
- Q(t): Time series of the charge of emotional messages, $Q = N^+(t) N^-(t)$;
- C_{ij}(T_W)[±]: Network connections among agents that emerge within a specified time window T_W; Links carrying positive emotion messages can be differentiated from the negative messages links;

Algorithm 1 Program Flow: Chats of emotional agents and Bot.

| 1 116 | Gontant i rogrant row. Chato of chrononal agento and bot. | | | | |
|-------|--|--|--|--|--|
| 1: | INPUT: Parameter n_t , T_0 , q , a^{bot} , v^{bot} ; Distributions $P_B(\Delta t)$, $P(\Delta t)$, $P(N_c)$, $P(g)$; Time | | | | |
| | series $\{p(t)\}$; Start list of <i>active agents</i> ; | | | | |
| | Add Bot, chose g_B and set $\Delta t_B = 0$; change status active = true; | | | | |
| 3: | for all $1 \le t \le n_t$ do | | | | |
| 4: | for all $1 \le i \le p(t)$ do | | | | |
| 5: | Add agent <i>i</i> ; chose $a_i \in [0,1]$ and $v_i \in [-1,1]$; chose $g_i \in P(g)$ and $N_c^i \in P(N_c)$; set | | | | |
| | $\Delta t = 0$; $N_a + +$; add <i>i</i> to a list of <i>active agents</i> ; | | | | |
| 6: | end for | | | | |
| 7: | for all $i \leq N_a$ do | | | | |
| 8: | Calculate fields $h_i^v(t)$, $h_i^a(t)$ and $h_{mf}^a(t)$, $h_{mf}^v(t)$; | | | | |
| 9: | if agents delay time $\Delta t = 0$ then | | | | |
| 10: | Update agent states $v_i(t)$ and $a_i(t)$; | | | | |
| 11: | with probability $\propto a_i(t)$ change status active = true; | | | | |
| 12: | end if | | | | |
| 13: | end for | | | | |
| 14: | for all active agent <i>i</i> do | | | | |
| 15: | if <i>i</i> is Bot then | | | | |
| 16: | create a message k; transfer $v^{bot} - > v_k^m$ and $a^{bot}(t) - > a_k^m$; | | | | |
| 17: | else | | | | |
| 18: | create a message k; transfer $v_i(t) - v_k^m$ and $a_i(t) - a_k^m$; update $m_i(t) + +$; | | | | |
| 19: | end if | | | | |
| 20: | if $\xi < g$ then | | | | |
| 21: | pick an agent $j \in active agents$ list; message k is referring to agent j; | | | | |
| 22: | else | | | | |
| 23: | write message to the channel; | | | | |
| 24: | | | | | |
| 25: | | | | | |
| 26: | | | | | |
| 27: | for all $1 \le i \le N_a$ do | | | | |
| 28: | change status active = false; | | | | |
| 29: | | | | | |
| 30: | - 8 | | | | |
| 31: | chose new Δt from $P(\Delta t)$ for agent and from $P_B(\Delta t)$ for a Bot | | | | |
| 32: | end if | | | | |
| 33: | end for | | | | |
| 34: | end for | | | | |
| 35: | END | | | | |

For the illustration, in Fig. 2a we show a part of the time series $N_{all}(t)$ for the first 5000 steps, corresponding roughly to three and half days. Notably, the time series exhibits daily cycles of agents activity, which is induced by the corresponding cycles in the driving signal p(t) (see inset to Fig. 1). The corresponding time series of the number of positive/negative messages $N^{\pm}(t)$ are the respective subsets of $N_{all}(t)$. Consequently, $N^{\pm}(t)$ also exhibit daily cycles; however, their difference does not have such periodicity. The excess of the messages of one or the other polarity is defined as "charge" of emotional messages [18, 21]. Simulated in the absence of Bots, the charge of agent's messages appear to fluctuate around zero as shown in Fig. 2b. In contrast to the original time series, $N^+(t)$ and $N^-(t)$, the time series of charge does not exhibit any prominent cycle. These conclusions are supported by the detrended time series analysis in Sec. 3.1 and 3.2.

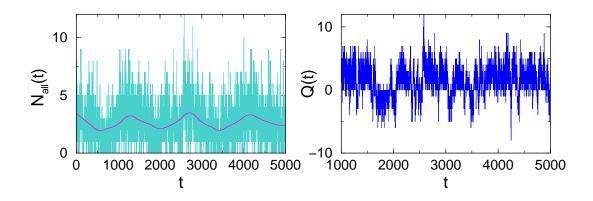


Figure 2: Simulated time series of messages in the absence of Bot: (a) All messages $N_{all}(t)$ and trend signal with daily cycles and (b) charge of emotional messages $Q(t) = N^+(t) - N^-(t)$ are plotted against time t.

We build the emergent network of chats from the simulated list of messages, by considering directed agent-to-agent, agent-to-Bot and Bot-to-agent communications and disregarding the messages that are posted on the channel without specified recipient. For the purpose of this work, the network that emerges after the first 2000 steps in the presence of a positive-emotion Bot is shown in Fig. 3. It contains approximately 1000 agents who were involved in personal communications. The red color of links indicates positive messages exchanged along them while the black color stands for negative emotion messages. As one can see, a majority of links among the agents even away from the Bot is positive, suggesting that the emotion impact of the Bot spreads over the network. The chat network belongs to the class of hierarchically organized structures, similar to the ones inferred from the empirical chat data [1,2]. A detailed analysis of such networks, their multi-relational structure, dependence on the parameters of the model and Bot's activity, as well as comparisons with real chat systems are studied in a separate paper [22].




Figure 3: Network that emerges after 2000 steps in direct exchange of emotional messages between agents in the presence of joyBot. Links with mostly positive (red) and negative (black) emotion messages are indicated.

3.1 Self-Organized Behavior of Emotional Agents

In analogy with the empirical data of Ubuntu chats [1, 2], the time series of chats simulated by our agent-based model exhibit characteristics of fractal stochastic point processes. This implies that different quantitative measures follow scaling behavior within extended time windows [23]. In particular, the power spectral densities, shown in Fig. 4a for different simulated time series, obey power-law decay $S(\nu) \sim \nu^{-\phi}$ with the scaling exponents close to the flicker noise. We find $\phi^+=1.06\pm0.06$, for positive and $\phi^-=1.19\pm0.06$ for negative emotion messages time series. While, for the signal containing all messages irrespective their emotional polarity, we obtain $\phi = 0.84\pm0.06$, which is compatible with the fractal Gaussian-noise driven Poisson process [23].

Furthermore, we analyse persistence of the fluctuations in the integrated time series at varying time interval *n*, measured by the Hurst exponent. Note that these time series are stationary but obeying daily cycles (and potentially higher cycles), which intend to increase persistence [24]. To remove the cycles, we adapted detrended fractal analysis with polynomial interpolation, described in detail in Ref. [25]. An example of local trend signal with daily cycles of time series messages is shown in Fig. 2a. For a time series $h(k), k = 1, 2, \dots T$, the profile $Y(i) = \sum_{k=1}^{i} (h(k) - \langle h \rangle)$ is divided into N_n segments of length *n* and the scaling of the fluctuations against segment length com-

puted as follows: $F_2(n) = \left[(1/N_n) \sum_{\mu=1}^{N_n} F^2(\mu, n) \right]^{1/2} \sim n^H$. Here, the fluctuation at μ -th segment $F^2(\mu, n) = (1/n) \sum_{i=1}^n [Y((\mu-1)n+1) - y_\mu(i)]^2$ is the standard deviation from the local trend $y_\mu(i)$. The results for several time series (indicated in the legend) are shown in Fig. 4b. Note that the obtained Hurst exponents for all these time series are in the range $H \in (0.78, 1.0)$, suggesting *strongly persistent* fluctuations in the time interval shorter than one day (scaling region).

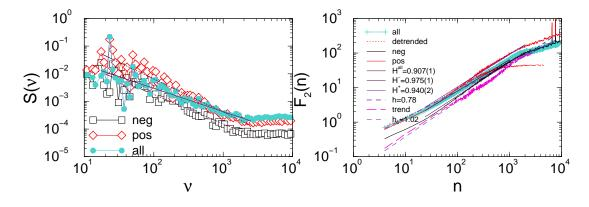


Figure 4: Simulated time series of messages with positive $N^+(t)$ and negative $N^-(t)$ valence and all messages $N_{all}(t)$ in the absence of Bots: (a) power spetrum and (b) fluctuations of these time series and of the trend.

The observed fractality in the time series of chats suggests that clustering of events over larger time scales occurs in the process. The self-organized nature of the dynamics is further tested by analysis of the *avalanches* of temporally connected events [26–30]. For the purpose of this work, we consider the avalanches of emotional messages. To determine avalanches from the time series of events, we apply the methodology, which is used in the analysis of Barkhausen noise signals [31, 32] and avalanches of comments in the datasets from Diggs [18]. In a time signal, the avalanche comprises of the number of events between two consecutive points where the signal meets the base line (here zero level). Then the distance between these two points determines the duration of the avalanche, *T*, while the amount of messages between these two points is the avalanche size, *s*.

The distributions of avalanche sizes determined from the signals of messages carrying positive and negative emotional valance are shown in Fig. 5a. Noticeable, the distributions of sizes of the emotional avalanches (and likewise the distributions of durations, not shown) obey a power-law dependence before a cut-off s_0 ,

$$P(s) = Bs^{-\tau_s} \exp(-(s/s_0)), \qquad (3.1)$$

as expected for the self-organized systems of finite size [29, 31]. We find different exponents $\tau_s^- = 1.83 \pm 0.04$ and $\tau_s^+ = 1.34 \pm 0.03$ for the avalanches carrying negative and positive emotions, respectively. The duration exponents τ_T^{\pm} are in the similar range; the

avalanche shape exponents $\gamma_{ST}^{\pm} = \frac{\tau_T^{\pm} - 1}{\tau_s^{\pm} - 1}$ are found as follows: $\gamma_{ST}^+ = 1.47$ and $\gamma_{ST}^- = 1.23$. The larger exponent (broader shape) of positive avalanches suggests that in propagating positive emotion branching more often occurs than when negative emotion is transmitted between agents. In the following section, we examine how these self-organized mechanisms of chats are altered when a mood-modifying Bots are available.

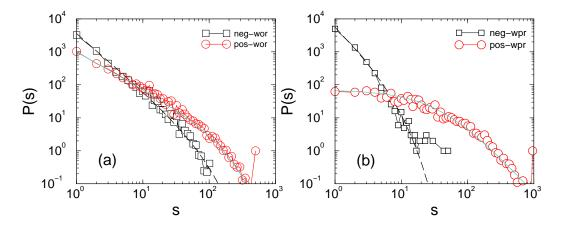


Figure 5: Distributions of size of avalanches with negative and positive emotion messages of agents in the absence of Bot (left panel), and when joyBot favoring positive emotions is present (right panel).

3.2 Collective Effects of Mood-Modifying Bots

To activate a Bot in the system, here, we first define Bot's role as a possible mood modifier. In this work, we are interested in understanding potentials of emotional Bots to promote collective reaction among interacting agents with dominant positive or negative emotion, and in quantifying the effectiveness of Bots. Therefore, we first consider two Bots with fixed emotion, corresponding to common emotions known as "joy" and "misery", respectively. According to the Russell's two-dimensional circumplex model [6], these are two emotions with opposite valence and similar arousal. In addition, we define a Bot that can dynamically alternate between these two emotions. Specifically, we simulate the system of agents in the presence of following Bots:

- joyBot-q04 is constantly active with the emotion "joy" $(a^* = 0.5, v^* = +1)$;
- misBot-q04 is constantly active with the opposite emotion "misery" (a* = 0.5, v* = -1);
- altBot-q04 and altBot-q01 are alternating between $(a^* = 0.5, v^* = -1)$ and $(a^* = 0.5, v^* = +1)$ every three days (4320 simulations steps); The parameter values q = 0.4 and q = 0.1 indicate that the effectiveness of Bot's messages on the channel is modified.

Performing simulations of agents activity in the presence of emotional Bots, we determine the time series of positive and negative emotional messages at the level of the entire system. Beginning parts of these time series are displayed in Fig. 6; They point out prevalence of positive emotion messages when joyBot is active, and similarly, excess of negative valence emotions in the case of misBot. For illustration, in the bottom panel we display the time series in the case without Bots. These findings are in agreement with the structure of links in the emergent network in Fig. 3, where one can see that a majority of links carry positive emotion (indicated by red color) between the agents, including those which are not in a direct contact with the joyBot-q04.

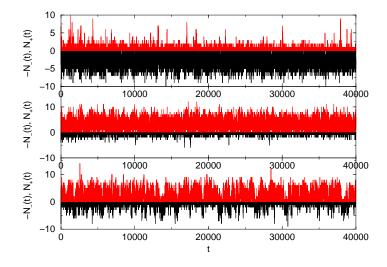


Figure 6: Time series of te number of positive $N^+(t)$ and negative $N^-(t)$ messages without Bots (bottom) and in the presence of joyBot-q04 (middle) and misBot-q04 (top). For better vision $-N^-(t)$ is plotted.

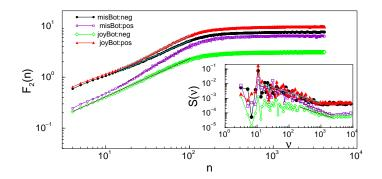


Figure 7: Fluctuations of the agent's emotional messages time series in the presence of misBot-q04 and joyBot-q04.

The fractal structure of these time series is also changed, compared to the emotional series in the absence of any Bots. Selecting out all messages posted by Bots, we evaluate

emotional time series from the remaining data of agent's messages. The results for the power spectral densities S(v) vs. v and fluctuations $F_2(n)$ vs. n of agent's messages with positive and negative valence in the presence of two emotional Bots are shown in Fig. 7. Specifically, when the negative Bot misBot-q04 is active, the scaling exponents for negative and positive emotion messages of agents are found $\phi^{--}=0.66(7)$, $H^{--}=0.721(3)$ and $\phi^{-+}=0.89(6), H^{-+}=0.952(5)$, respectively. (Here, the first index denotes Bot's emotional polarity while the second index stands for the polarity of agent's messages.) Similarly, when the positive Bot joyBot-q04 is present the fluctuations of the positive and negative emotion messages differ, leading to the exponents $\phi^{++} = 0.68(8)$, $H^{++} = 0.799(3)$, and $\phi^{+-} = 0.71(5), H^{+-} = 0.741(3)$. The corresponding ranges where the scaling holds are indicated by the straight line along each curve in Fig. 7. Note that a typical cycle in these time seres was removed, resulting in the plateau for n > 100. The slopes of the fluctuation curves increase in the range $n \in [10, 100]$, which can be related with the impact of Bots. It is interesting to note that generally, stronger fluctuations in the emotional time series (larger Hurst exponents) are observed when neutral Bot or Bots with opposite emotional polarity are active. Whereas, weakest fluctuations are found in the emotional messages matching Bot's polarity. We have $H^{--} \lesssim H^{+-} < H^{0-}$, for negative emotion messages, and $H^{++} < H^{-+} \leq H^{0+}$, for positive emotion messages.

Further effects of emotional Bots are found in the distribution of avalanche sizes and durations. As it can be expected, the cut-off sizes increase for the avalanches of emotional messages matching Bot's polarity. In Fig. 5b, we show the results for the distribution of size of positive and negative emotion avalanches in the presence of joyBot-q04. The cut-off size of positive avalanches in creases, while the size of negative avalanches decreases, compared with the situation when Bot is absent, cf. Fig. 5a. More importantly, the distribution of the enhanced positive avalanches manifests different mathematical curve. In precise, the distribution can be properly approximated by *q*-exponential expression

$$P(s) = C(1 - (1 - q)s/s_0)^{1/1 - q}, \qquad (3.2)$$

when Bot is active, compared with the Levy-type distribution with cut-off in Eq. (3.1), which is characteristic for the avalanches in the absence of Bots. In contrast, the frequency of avalanches of negative messages is drastically reduced and obeys exponential decay. Qualitatively similar effects are observed, with the interchanged signs of emotions, in the presence of misBot-q04.

Theoretically, the q-exponential distribution [33] of the type 3.2 is anticipated in dynamical systems with reduced phase space [34], e.g., accelerating random walk [34], superdiffusion on networks [35] and other. Similar type of distributions has been derived for the avalanches in non-interacting dynamical systems exposed to a coherent noise [36]. Although the presence of Bots with a constant emotion can be considered as a coherent input directed to a large number of agents (but not all of them), it should be stressed that the agents in our model are interacting. The interactions among agents have profound effects as above demonstrated. Specifically, the system developed temporal correlations and fractal time series, which is not the case with non-interacting agents in Ref. [36]. In the following, we will consider Bots with time dependent inputs, altBot-q04 and altBot-q01. We will also show that they produce a distinctive impact on the avalanches, in contradiction to the constant-emotion Bots.

Bots with time-dependent inputs are suitable to examine how reliable and effective is the impact of Bots on the overall emotional state of agents. Here, we analyse the simulation data for the case of periodically alternating Bots, altRobot-q04 and altRobot-q01. As above, by selecting out the messages posted by the Bot, we consider the remaining data which comprise the agent's activity when the Bot was present. In Fig. 8(top), we show the charge of the emotional messages by agents in the presence of alternating Bot. The time series of emotional charge exhibits excess negative/positive values following the switching of Bot's polarity. The two time series are for the charge Q(t) of the emotional messages of all agents' in the presence of alternating Bot when the parameter q is varied as q = 0.4, corresponding to strong Bot's influence (pink line) and q = 0.1, decreased influence of Bot's messages (cyan). Note that the time series of charge induced by the alternating Bot also shows long-range correlations. For instance, by computing the power spectrum and fluctuations of the charge time-series in the case of altRobot-q01, we find the following scaling exponents: $\phi^Q = 0.66(8)$ and $H^Q = 0.791(2)$. The results are shown in the insets to Fig. 8.

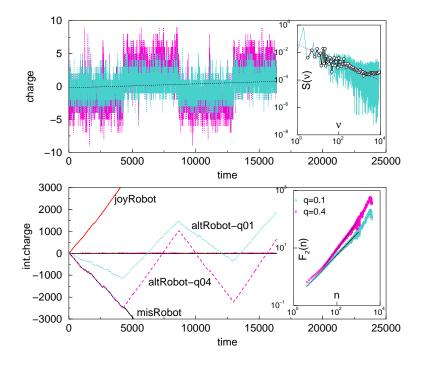


Figure 8: Effects of the alternating-mood Bots for two values of the parameter q=0.1 and 0.4: Charge of the emotional messages of agents (a) and integrated charge (b) plotted against time. Insets: Power spectral density (c) and fluctuations (d).

In order to demonstrate how quickly the excess positive/negative charge is built in the agent's emotional messages, we introduce the normalized charge defined as

$$Q_n(t) = \frac{N_+(t) - N_-(t)}{N_+(t) + N_-(t)}.$$
(3.3)

Then, the integrated normalized charge signal $iQ_n(t) = \sum_{t'=1}^t Q_n(t')$ increases/decreases with time, with the rate which is given by the slope of the curve $iQ_n(t)$. In the bottom panel of Fig. 8, $iQ_n(t)$ is plotted against time *t* for four Bots studied in this work. As the Fig. 8 shows, when the joyBot-q04 is present, the excess positive charge is building quite efficiently. Likewise, the excess negative charge builds when the misBot-q04 is active. Comparison of the slopes of these two curves, +0.808 and -0.714, indicates that the positive Bot is a bit more effective than the negative one. Note that all other parameters of the system as well as the sequence of random numbers are the same. When the Bot is alternating, starting from the negative episode, the induced total charge of agent's emotional messages also oscillates with the same period. The respective Bots. Whereas, the corresponding slopes are smaller, resulting in a shallow curve in the case q = 0.1. This indicates that the alternating Bot for q = 0.1 is less effective, compared with the one for q = 0.4. Owing to slight asymmetry of the charge signal, the overall curve is slowly shifting towards positive charge.

Further quantitative measures of the effectiveness of alternating Bots can be inferred from the analysis of *persistence* of the charge fluctuations and *avalanches of emotional messages*. In the inset to Fig. 8 (bottom panel), a larger Hurst exponent *H* is found for the fluctuations of charge time series when the Bot's effects are stronger (q = 0.4) as compared with the case when the Bot's messages are not as much recognized by the agents (q = 0.1). In the latter case, we find Hurst exponent $H = 0.791\pm0.002$ in the time window $n \in [4:1000]$, while in the first $H = 1.07\pm0.002$ is found and applies in a wider area $n \in [20:2000]$, but still below the Bot-induced periodicity (n=4320). The activity of the alternating-mood Bots tends to enhance long-range correlations in the system. Appart form the persistence of the charge fluctuations this tendency can be also seen in the altered nature of avalanches. In Fig. 9a, the distributions of avalanche sizes induced by the behavior of joyBot-q04 and negative-emotion avalanches in the presence of misBot-q04 with the same *q* parameter. Generally, larger positive avalanches can be observed in the presence of positive Bot, than negative-emotion avalanches when the negative Bot is available.

The presence of alternating Bots enhances fluctuations in the agent's emotions, as already mentioned. Here, in Fig. 9b we show that the structure of emotional avalanches is also altered, compared with the fixed-emotion Bots. The power-law distributions with the universal exponent $\tau_s = 1.5$ is found both for positive and negative emotion avalanches in the presence of the alternating Bots. When the alternating Bot is more effective, i.e., for q = 0.4, we find increased probability of very large avalanches, compared with q = 0.1.

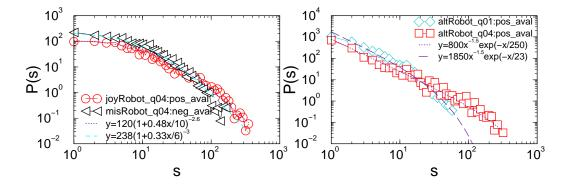


Figure 9: Comparison of the distributions of sizes of the emotional avalanche of agent's messages in the presence of different emotional Bots: (a) fixed positive and negative emotion Bots with the same parameter q=0.4, and (b) alternating Bots with varied parameter q=0.4 and q=0.1

Apart from the parameter q, which measures how Bot's messages are taken into account in the common influence fields, Bot's activity can be tuned by varying its delay time Δt_B . In the present work, the characteristic delay of Bots $\langle \Delta t_B \rangle \sim 10$, cf. distribution $P_B(\Delta t)$ in Fig. 1. According to the dynamic rules, the impact of Bot generally depends on the activity of the agents. Having the simulated data, we can estimate Bot's impact as follows:

$$B_a = \left[\frac{1}{\langle N_{active} \rangle + 1} \frac{t}{\langle \Delta t_B \rangle}\right] q , \qquad (3.4)$$

where the average number of active agents $\langle N_{active} \rangle$ affects the likelihood that Bot is picked up for discussion. Conversely, increased activity of Bot may induce a larger number of active agents. In the simulated data with two alternating Bots, we have $\langle N_{active} \rangle =$ 2.478 and 1.441, corresponding to q = 0.4 and 0.1. Thus, respective Bot's activity rates are estimated as $B_a/t = 0.012$ and 0.004.

4 Conclusion

We have introduced an agent-based model of online chats with the presence of emotional Bots. The properties of the agents and the model rules are motivated by user dynamics observed [1,2] in the analysis of empirical data in IRC Ubuntu channel. Several control parameters of the model are inferred by analysis of the same empirical data, and the system is driven by the empirical time series—arrival of new users (agents).

First, by shutting down the Bots, we have analysed the underlying stochastic process of emotional interactions among the agents. Systematic analysis of the simulated time series of agent's activity in the absence of Bots reveals the self-organized nature of the dynamics. Several quantitative measures that we determine imply the fractal Gaussiannoise driven processes. The persistent fluctuations, correlations in the time series and power-law avalanches carrying positive and negative emotion messages are determined as quantitative characteristics of collective behaviors of agents. The observed temporal correlations, as well as the emergence of the network of agents, share striking similarity with the empirical system [1,2].

Furthermore, by animating emotional Bots with "human-like" characteristics, we have shown that the character of the underlying fractal process is altered, enabling Bot's impact on collective emotional behaviors of agents. In particular, we have demonstrated that Bots with fixed emotional state (opposite emotion "joy" and "misery" are analysed), interacting with a certain number of agents, induce dominant emotional valence among the agents in the whole system. Detailed study of the persistence, correlations and clustering (avalanche) of emotional messages of agents, suggests that Bot's activity induces changes in the quantitative measures of the process and reduction of the phase space. Based on the self-organized nature of the process, these mechanisms guarantee reliable effects of Bots activity. Quantitative measures of Bot's impact depend on several parameters of both Bots and the interacting agents. For the set of parameters used in our simulations, we find that, in general, processes building positive emotional states are more effective than the ones with negative collective response.

Moreover, our simulations revealed that the presence of Bots alternating between positive and negative mood tend to enhance fluctuations and further changes temporal correlations in the emotional messages at the level of the whole system. When the mood-alternating Bot is extremely effective, as the case of altBot-q04, the fractal characteristics of the process approach the ones of flicker noise and the avalanches resembling self-organized critical behavior. These theoretical aspects, as well as design of Bots with different functions, are left for future work.

Acknowledgments

We would like to thank the support from the program P1-0044 by the Research agency of the Republic of Slovenia and from the European Community's program FP7-ICT-2008-3 under grant n^o 231323. We would also like to thank V. Gligorijević for useful comments.

References

- Vladimir Gligorijevi, Marcin Skowron, and Bosiljka Tadi. Structure and stability of online chat networks built on emotion-carrying links. *Physica A: Statistical Mechanics and its Applications*, 392(3):538 – 543, 2013.
- [2] V. Gligorijevic, M. Skowron, and B. Tadic. Directed networks of online chats: Content-based linking and social structure. In *Signal Image Technology and Internet Based Systems (SITIS)*, 2012 Eighth International Conference on, pages 725–730, 2012.
- [3] V. Gligorijević, M. Skowron, and B. Tadić. Self-organized networks of online chats with positive and negative links. *in preparation*, 2012.
- [4] M. Skowron and G. Paltoglou. Affect bartender-affective cues and their application in a conversational agent. pages 1–5, 2011.

- [5] Marcin Skowron, Mathias Theunis, Stefan Rank, and Anna Borowiec. Effect of affective profile on communication patterns and affective expressions in interactions with a dialog system. In *Proceedings of the 4th international conference on Affective computing and intelligent interaction - Volume Part I*, ACII'11, pages 347–356, Berlin, Heidelberg, 2011. Springer-Verlag.
- [6] J. A. Russell. A circumplex model of affect. *Journal of Personality and Social Psychology*, 39:1161–1178, 1980.
- [7] R.A. Calvo and S. D'Mello. Affect detection: An interdisciplinary review of models, methods, and their applications. *Affective Computing*, *IEEE Transactions on*, 1(1):18–37, jan. 2010.
- [8] M. Thelwall, K. Buckley, G. Paltoglou, D. Cai, and A. Kappas. Sentiment strength detection in short informal text. *J. Am. Soc. Inf. Sci. Technol.*, 61:2544–2558, December 2010.
- [9] G. Paltoglou, M. Thelwall, and K. Buckely. Online textual communcation annotated with grades of emotion strength. In *Proceedings of the Third International Workshop on EMOTION* (satellite of LREC): Corpora for research on emotion and affect, pages 25–30, 2010.
- [10] Marcin Skowron, Stefan Rank, Mathias Theunis, and Julian Sienkiewicz. The good, the bad and the neutral: affective profile in dialog system-user communication. In *Proceedings of the 4th international conference on Affective computing and intelligent interaction - Volume Part I*, ACII'11, pages 337–346, Berlin, Heidelberg, 2011. Springer-Verlag.
- [11] M. Mitrović and B. Tadić. Dynamics of bloggers' communities: Bipartite networks from empirical data and agent-based modeling. *Physica A: Statistical Mechanics and its Applications*, 391(21):5264 – 5278, 2012.
- [12] M. Šuvakov, D. Garcia, F. Schweitzer, , and B. Tadić. Agent-based simulations of emotion spreading in online social networks. 2012.
- [13] A. Vázquez, J. G. Oliveira, Z. Dezsö, K.-I. Goh, I. Kondor, and A.-L. Barabási. Modeling bursts and heavy tails in human dynamics. *Phys. Rev. E*, 73(3):036127, Mar 2006.
- [14] M. Mitrović and B. Tadić. Bloggers Behavior and Emergent Communities in Blog Space. *Eur. Phys. Journal B*, 73(2):293–301, 2010.
- [15] B. Tadić. Modeling behavior of Web users as agents with reason and sentiment. Novapublishing, N.Y., 2013.
- [16] M. Mitrović, G. Paltoglou, and B. Tadić. Networks and emotion-driven user communities at popular blogs. *European Physical Journal B*, 77:597–609, October 2010.
- [17] L. Pour Mohamad Bagher, M. kaedi, and N. Ghasem-Aghaee. Anger evaluation for fuzzy agents with dynamic personality. *mathematical and Computer Modelling of Dynamical Systems*, 15:535–553, 2009.
- [18] M. Mitrović, G. Paltoglou, and B. Tadić. Quantitative analysis of bloggers' collective behavior powered by emotions. *Journal of Statistical Mechanics: Theory and Experiment*, 2011(02):P02005+, February 2011.
- [19] F. Schweitzer and D. Garcia. An agent-based model of collective emotions in online communities. *Eur. Phys. J. B*, 77(4):533–545, 2010.
- [20] R. D. Malmgren, D. B. Stouffer, A. S. L. O. Campanharo, and L. A. Amaral. On Universality in Human Correspondence Activity. *Science*, 325(5948):1696–1700, 2009.
- [21] A. Chmiel, P. Sobkowicz, J. Sienkiewicz, G. Paltoglou, K. Buckley, M. Thelwall, and J. Holyst. Negative emotions boost user activity at BBC forum. *Physica A*, 390:29362944, 2011.
- [22] V. Gligorijevic, M. Šuvakov, and B. Tadic. *Building Social Networks of Online Chats with Users, Agents and Bots,* page ... 2013.
- [23] S.B. Lowen and M.C. Teich. Estimation and simulation of fractal stochastic point processes. *Fractals*, 3:183–210, 1995.
- [24] J Hu, J. Gao, and X. Wang. Quantitative analysis of bloggers' collective behavior powered by

emotions. *Journal of Statistical Mechanics: Theory and Experiment*, 2009(02):P02066+, February 2009.

- [25] M. Šuvakov, M. Mitrović, V. Gligorijević, and B. Tadić. How the online social networks are used: dialogues-based structure of MySpace. *Journal of the Royal Society Interface*, 10(79):20120819, 2012.
- [26] D. Dhar. Self-organized critical state of sandpile automaton models. *Phys. Rev. Lett.*, 64(14):1613–1616, Apr 1990.
- [27] H. J. Jensen. Self-Organized Criticality: Emergent Complex Behavior in Physical and Biological Systems (Cambridge Lecture Notes in Physics). Cambridge University Press, January 1998.
- [28] Á. Corral. Long-term clustering, scaling, and universality in the temporal occurrence of earthquakes. *Phys. Rev. Lett.*, 92(10):108501, Mar 2004.
- [29] B. Tadić and D. Dhar. Emergent spatial structures in critical sandpiles. *Phys. Rev. Lett.*, 79:1519, 1997.
- [30] B. Tadić. Dynamic criticality in driven disordered systems: role of depinning and driving rate in Barkhausen noise. *Physica A: Statistical and Theoretical Physics*, 270:125, 1999.
- [31] D. Spasojević, S. Bukvić, S. Milošević, and G. Stanley. Barkhausen noise: elementary signals, power laws, and scaling relations. *Phys. Rev. E*, 54:2531, 1996.
- [32] Djordje Spasojević, Sanja Janićiević, and Milan Kneževi ć. Avalanche distributions in the two-dimensional nonequilibrium zero-temperature random field ising model. *Phys. Rev. E*, 84:051119, Nov 2011.
- [33] C. Tsallis and D. J. Bukman. Anomalous diffusion in the presence of external forces: Exact time-dependent solutions and their thermostatistical basis. *Phys. Rev. E*, 54(3):R2197–R2200, Sep 1996.
- [34] R. Hanel and S. Thurner. When do generalized entropies apply? how phase space volume determines entropy. *EPL* (*Europhysics Letters*), 96(5):50003, 2011.
- [35] B. Tadić, S. Thurner, and G. J. Rodgers. Traffic on complex networks: Towards understanding global statistical properties from microscopic density fluctuations. *Phys. Rev. E*, 69(3):036102, Mar 2004.
- [36] Kim Sneppen and M. E. J. Newman. Coherent noise, scale invariance and intermittency in large systems, 1996.

Can Human-Like Bots Control Collective Mood: Agent-Based Simulations of Online Chats

Bosiljka Tadić^{1,*}, and Milovan Šuvakov^{1,2}

 ¹ Department of Theoretical Physics, Jožef Stefan Institute, Box 3000, SI-1001 Ljubljana, Slovenia.
 ² Institute of Physics, University of Belgrade, Pregrevica 117, Belgrade, Serbia

Abstract. Using agent-based modeling approach, in this paper, we study self-organized dynamics of interacting agents in the presence of chat Bots. Different Bots with tunable "human-like" attributes, which exchange emotional messages with agents, are considered, and collective emotional behavior of agents is quantitatively analysed. In particular, using detrended fractal analysis we determine persistent fluctuations and temporal correlations in time series of agent's activity and statistics of avalanches carrying emotional messages of agents when Bots favoring positive/negative affects are active. We determine the impact of Bots and identify parameters that can modulate it. Our analysis suggests that, by these measures, the emotional Bots induce collective emotion among interacting agents by suitably altering the fractal characteristics of the underlying stochastic process.Positive-emotion Bots are slightly more effective than the negative ones. Moreover, the Bots which are periodically alternating between positive and negative emotion, can enhance fluctuations in the system leading to the avalanches of agent's messages that are reminiscent of self-organized critical states.

1 Introduction

Recently, analysis of the empirical data from Internet-Relayed-Chats (IRC) revealed that the self-organized dynamics of emotional messages exchanged between users may lead to social networking and recognizable collective behaviors. In particular, the empirical data from Ubuntu chat channel ⁺ have been analysed as a complex dynamical system [1,2]. It has been recognized that long-term associations among users occur as a specific kind of online social network, in which both the type of messages exchanged in user-to-user communications and their emotional contents play a role [1]. Apart from human users, different types of Web Bots are often available on the channel, for example, to provide information (in terms of ready messages) upon user's request. Technically, chat Bots

http://www.global-sci.com/

Global Science Preprint

^{*}Corresponding author. *Email addresses:* bosiljka.tadic@ijs.si (B. Tadić), suvakov@gemail.com (M. Šuvakov)

⁺http://www.ubuntu.com

with different features can be implemented [‡]. In the current technology developments, it is tempting to use the chat Bots as mood modifiers in online chat systems [3,4], although their potentials to promote collective effects are currently not well understood. From the practical point of view, recent developments in the quantitative investigation of emotions [5,6] and methods of emotion detection from a written text [7,8], the emotion of the added Bot in a chat channel can be quantitatively defined. Practical implementation, i.e., creating the body of the messages which involve a specified emotion, is also technically feasible [4,9]. On the other hand, mechanisms that Bots can utilize to achieve their goals, as well as quantitative measures of Bot's impact on users, depending on the properties of the Bot and the actual parameters of the system, make more difficult part of the problem. Owing to the self-organized dynamics and appearance of network of connections, we assume that particular actions of a Bot may propagate on that network and affect the course of these nonlinear processes, thus possibly altering the global state of the system. However, complete understanding of the mechanisms calls for appropriate theoretical modeling and analysis.

In this work, we use agent-based modeling to study self-organization in the dynamics of chat that Bots may utilize to shape the collective mood of users. We propose a model in which the emotional agents [10, 11], representing users, are interacting among each other and with a Bot of specified characteristics. Bots that we introduce have several features, which make them qualitatively similar with other agents. Specifically, Bots are inclined to direct communications, they can be picked-up by agents for conversation, and they have an emotional state which corresponds to a commonly recognized emotion, according to Russell's model of affect [5]. Moreover, following the universal picture of human dynamics on the Web with characteristic delay of action (interactivity time) [12–14], our Bots also assume a nontrivial interactivity time δt_B for their actions. Note that, apart from these "human-like" attributes, the Bots follow some action rules which differ form ordinary agents (see details in Sec. 2.2).

The dynamics of agent's chats consists of exchanging emotional messages on a network, which itself evolves by these chats. By performing numerical simulations of the model for a set of control parameters which are inferred from an empirical chat system, we compute several quantitative measures of agent's collective behaviors. Specifically, we determine persistence in the time series of emotional messages by detrended fractal analysis. Further indicators of collective dynamics are determined from the power spectral density of these time series and the avalanches of emotional messages. Then we demonstrate how these quantitative measures are changed when a Bot of given emotional function is added to the system and identify the parameters that can adjust the Bot performance. We consider Bots with positive and negative emotional impact as well as the Bots that can alternate between specified emotional states. We compare the effectiveness of these Bots by quantifying their impact on agents, and examine the nature of collective states that they provoke among the agents.

[‡]http://www.chatbot.com

In Sec. 2 we describe the model and provide details of numerical implementation and the control parameters. Results of the simulations in the absence of emotional Bots are given in Sec. 3.1, where the quantitative measures of self-organized dynamics are computed. In Sec. 3.2 the system is simulated in the presence of a Bot with predefined positive/negative emotion valence as well as the Bots that alternate between two emotional states. Section 4 contains a brief summary of the results and analysis.

2 Model and Methods

We introduce an agent-based model in which agents stand for users with their attributes, which are important for the dynamics. One of the agents is identified as a Bot, which may have different properties, depending on its actual task. We perform numerical simulations of the model maintaining each particular message with its emotional contents, source and recipient agent, and time of the creation. Then we analyse the simulated sequence of messages to extract the quantitative measures of agent's collective behaviors—temporal correlations and fractal properties of the time series and clustering of events (avalanches) with emotional messages. In this section, we describe the mathematical structure of the model and its numerical implementation.We also identify the control parameters of the dynamics and determine several parameters from the empirical dataset of IRC Ubuntu channel.

In analogy to real chat channel, Ubuntu (data studied in Refs. [1, 2]), the agents in our model interact via posting *messages* on the channel. Occasionally, with a probability g, the posted message is directed to another agent known by its unique ID. Thus, the agent-to-agent interactions lead to an evolving network of agents, which are interlinked by the exchanged messages. In contrast to the bipartite network in the dynamics on Blogs [15], in the IRC chats the agent-to-agent communications results in a *directed monopartite network with weighted links*. On this network, each agent has specific neighborhood, on which current connections are reflecting its activity as well as the activity of the connected neighbour agents in the preceding period. The network evolves by the addition of new agents and/or new links among existing agents. Network evolution as well as the activity of neighbouring agents may affect the agent's emotional state, i.e., its emotional *arousal*, $a_i(t)$, and *valence*, $v_i(t)$. The elevated arousal may trigger agent's action—posting a new message that carries its current emotion. The precise dynamical rules are motivated by real chat channels and are resulting in the appropriate mathematical structure of the model, to be described below.

Messages received within a given time window T_0 by the agent *i* from its neighbours on the (evolving) network give rise of the influence fields $h_i^a(t)$ and $h_i^v(t)$, which can modify agent's arousal and valence, respectively (see equations below). Thus, these fields are individual properties of each agent and depend on time and actual events in the agent's neighborhood on the network. Besides, all recent messages posted on the channel contribute to the common fields $h_{mf}^a(t)$ and $h_{mf}^v(t)$, which may affect all agents. For the agent-based modeling of chats in the presence of Web Bots, we consider the following attributes of the agent (minimum requirements for modeling Web users are discussed in Ref. [14]):

$$A[id,type,N_c^i,g_i;a_i(t),v_i(t),m(t),\mathcal{L}_{in}(t),\mathcal{L}_{out}(t);\Delta t,status].$$
(2.1)

By adding an agent to the process, we specify its individual *id* and *type* (Agent or Bot). In addition, to imitate actual heterogeneity of users, i.e., due to their psychology profiles which impact on their activity on the channel, we provide agent's capacity to create a number of messages N_c^i during the simulation time as a random number taken from the empirical distribution $P(N_c)$. We also specify the probability $g_i \in P(g)$ for the agent's preference towards identified recipient of its message, compared to writing the message on the channel, where it can be seen by all active agents. By choosing these two distributions from the same empirical dataset, we *implicitly* fix the profile of each agent. Other approaches are considered in the literature, e.g., introducing fuzzy agents with dynamical personality [16].

The remaining attributes of the agent in (2.1) are dynamically changing with simulation time. In our model, the dynamical variables of agent's emotional state, arousal $a_i(t)$ and valence $v_i(t)$, fluctuate under the influence of other agents and Bot. During the chat process, each agent developes over time personal connections on the network. These are represented by the lists of incoming and outgoing links \mathcal{L}_{in} , \mathcal{L}_{out} , along which the agent sent and received messages until time t. Updated number of messages posted by the agent $m(t) \leq N_c$, as well as its lists of links and the activity *status* are dynamically changing in the process of chats. The delay times Δt is derived from the appropriate distribution whenever it is required by the dynamic rules (see Algorithm 1). As it will be evident in the implementation of the model, the distinction between a regular agent and Bot is manifested in the dynamics of their emotional states, rules of their actions, and the parameters that control their actions.

2.1 Mathematical structure of the model

Values of the dynamically varying fields $h_i^a(t), h_i^v(t)$, and $h_{mf}^a(t), h_{mf}^v(t))$ are determined considering the emotional arousal and valence in *recently posted* messages, specifically the messages posted in the time window $(t, t - T_0)$. The parameter T_0 is decided according to the pace of events on the channel, for instance in the Ubuntu channel $T_0 = 2$ minutes provides that in the average 10 messages are in this window. Denoting the message *m* creation time by t_m , the arousal and the valence affecting fields $(h_i^a(t) \text{ and } (h_i^v(t) \text{ of agent} i$ *i* are determined from all recent messages directed to *i*, as follows:

$$h_{i}^{a}(t) = \frac{\sum_{j \in \mathcal{L}_{in,i}} a_{j}^{m}(\theta(t_{m} - (t-1)) - \theta(t_{m} - (t-T_{0})))}{\sum_{j \in \mathcal{L}_{in,i}}(\theta(t_{m} - (t-1)) - \theta(t_{m} - (t-T_{0})))},$$
(2.2)

where a_j^m is the arousal of the message arriving along the link *j*, and

$$h_{i}^{v}(t) = \frac{1 - 0.4r_{i}(t)}{1.4} \frac{N_{i}^{p}(t)}{N_{i}^{emo}(t)} - \frac{1 + 0.4r_{i}(t)}{1.4} \frac{N_{i}^{n}(t)}{N_{i}^{emo}(t)} .$$
(2.3)

Here, the summation is over the messages from the list $\mathcal{L}_{in,i}$ of agent's *i* incoming links. N_i^p and N_i^n are the number of the messages within the considered time window which are directed to *i* and convey positive and negative emotion valence, respectively. $N_i^{emo}(t) = N_i^p(t) + N_i^n(t)$. The corresponding components of the common fields h_{mf}^a and h_{mf}^v are computed in a similar way, but considering the list of all recent messages on the channel, S, including those that are not addressed to any particular agent:

$$h_{mf}^{a}(t) = \frac{\sum_{j \in \mathcal{S}} a_{j}^{m}(\theta(t_{m} - (t-1)) - \theta(t_{m} - (t-T_{0})))}{\sum_{j \in \mathcal{S}}(\theta(t_{m} - (t-1)) - \theta(t_{m} - (t-T_{0})))} .$$
(2.4)

and

$$h_{mf}^{v}(t) = \frac{1 - 0.4r_i(t)}{1.4} \frac{N^p(t)}{N^{emo}(t)} - \frac{1 + 0.4r_i(t)}{1.4} \frac{N^n(t)}{N^{emo}(t)} .$$
(2.5)

Here, $N^{p}(t)$ and $N^{n}(t)$ is the number of positive and negative messages appearing on the channel within the current time window while $N^{emo}(t) = N^{p}(t) + N^{n}(t)$ and $r_{i}(t) = sig(v_{i}(t))$.

Similar as in the model of blogging dynamics [10, 17] and dialogs in online social networks [11], we assume that the individual emotional state of each agent on the chat network can be described by two nonlinear maps for the variables $a_i(t) \in [0,1]$ and $v_i(t) \in [-1,1]$, which are appropriately coupled with the above introduced environmental fields. The rationale is that the arousal is an intensive variable, which can cause agent's action. Whereas, the positive and the negative valence have different dynamics. Consequently, an attractive fixed point in the negative as well as in the positive valence region is expected. In the absence of psychology based mathematical model of emotion dynamics (see also [14, 18]), the maps which fulfill these formal requirements include higher-order polynomial nonlinearities, specifically:

$$a_i(t+1) = (1-\gamma_a)a_i(t) + \delta(\Delta t_i)\frac{h_i^a(t) + qh_{mf}^a(t)}{1+q}(1+d_2(a_i(t)-a_i(t)^2))(1-a_i(t)), \quad (2.6)$$

$$v_i(t+1) = (1-\gamma_v)v_i(t) + \delta(\Delta t_i)\frac{h_i^v(t) + qh_{mf}^v(t)}{1+q}(1+c_2(v_i(t)-v_i(t)^3))(1-|v_i(t)|).$$
(2.7)

Here, the index $i = 1, 2, ..., N_U(t)$ indicates agent identity and t is the time binn, which in the simulations corresponds to one minute of real time as explained in 2.2. The relaxation with rate $\gamma_a = \gamma_v$ is executed systematically. Whereas, the nonlinear terms are added according to the rules, when the agent's interactivity time Δt expires. Note that the variables in Eqs. (2.6) and (2.7) referring to the same agent are coupled indirectly through the feedback fields and the fact that *high arousal implies potential activity*, then updated valence and arousal are transmitted in the same message.

The fields in Eqs. (2.2-2.5) are properly normalized at each time step and the dynamical variables are kept in the range $a_i \in [0,1]$ and $v_i \in [-1,+1]$ by the maps (2.6-2.7).

The sign-dependent dynamics of the valence fields in Eqs. (2.3) and (2.5) is motivated [17] by the nature of the valence-map in Eq. (2.7) with positive and negative fixed points and a plausible assumption that negative fields in the environment would influence more severely the agent with positive emotion than the negative one, and vice versa. The factor 0.4 in Eqs. (2.3), (2.5) is chosen to avoid unphysical fast-switching (factor 1 or 0) and contraction of phase space in the symmetric case (0.5).

2.2 Numerical implementation of the agent-based model of chats

Apart from the Agent and Bot objects defined by (2.1), in the simulations we keep track of each Message as an object $M[t_m, i, j, a_m, v_m]$ with the following attributes: creation time t_m , identity of the source *i* and the target *j* agent, and the emotional contents of the message a_m and v_m .

Starting with an empty system, we first add a Bot. Then at each time step t a number p(t) of new agents are added and animated. The time series p(t) is inferred from the empirical data of Ubuntu chats as the number of new arrived users (with respect to the beginning of the dataset). Driving the agent's dynamics by the empirical time series has the double advantage [14]. First, the time resolution, which is one minute in this case, sets the time scale of the simulation step, thus providing a possibility to compare the simulated data with the empirical ones. Moreover, the empirical time series of new arrivals p(t) contains circadian cycles, characteristic to human dynamics. The existence of circadian cycles is a key element of human dynamics [19] that need to be taken into account in modeling Web users [14].

By the first appearance on the channel, each agent gets its fixed profile: its attitude to direct communications $g_i \in P(g)$ and the total number of messages $N_c \in P(N_c)$ that the agent can create during the simulation time n_t . The distribution $P(N_c)$, P(g) as well as the delay time distributions are inferred from the same empirical dataset. (In this way, we capture potential hidden correlations between different parameters.) On the other hand, the agent's delay time to an action, Δt , is dynamically driven from the distribution $P(\Delta t)$ after each completed action and is systematically updated (decreased) until the condition for action $\Delta t = 0$ is satisfied.

Designing Bots with "human-like" characteristics, we assume that the Bot's interactivity time is finite. It is given by a specified distribution $P_B(\Delta t)$ with a short average delay (see Fig. 1). We also specify g value to the Bot. In this work, we are interested in quantifying Bot's impact. For this reason, we set $g_{Bot} = 0$, i.e. Bot is posting all messages to the channel. Consequently, the parameter q, the fraction of common-field contribution to the arousal and valence of the agents, directly moderates the importance of Bot's messages. Other interesting possibilities are, for example, g = 1 (Bot always writes directly to an agent), or $g \in P_B(g)$, where $P_B(g)$ can be a specified mathematical or empirical distribution.

In the simulations, we distinguish agent's status (as active or passive) according to their current participation in the dynamics. The agents arrive with a randomly chosen emotional states and their arousal and valence between the actions are constantly decaying with the rates γ_a, γ_v . The list of *active agents* contains the agents who were acting or are addressed in the current time window; thus, they are likely recipients of messages from other currently active agents. The Bot and newly arrived agents are automatically placed on the active list. The interactivity time of each agent in the system is systematically monitored. The agents whose interactivity time since previous action just expires, $\Delta t_i = 0$ are updated. By computing the agent's individual fields $h_i^a(t)$, $h_i^v(t)$ and the corresponding common fields $h_{mf}^{a}(t)$, $h_{mf}^{v}(t)$ at the current time *t*, the emotional state (valance and arousal) for each agent is updated and the agent is then placed to the active agents list with probability proportional to its current arousal $a_i(t)$. Each active agent creates a new message which, with probability g_i , is directed to another agent from the active agents list; otherwise it is posted on the channel. The agents from the active list obtain new delay time $\delta t_i \in P(\Delta t)$. The time step is completed with decreas of their current delay times by one for all agents, and creating new active agent list. The program flow, implemented in C++ code, is given in the Algorithm 1.

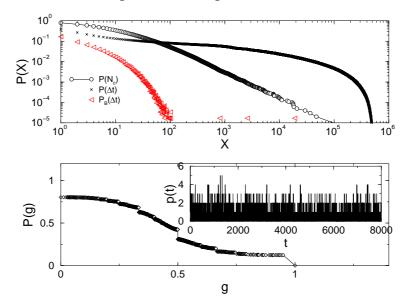


Figure 1: Parameters used in the simulations are inferred from Ubuntu channel data: (Top) Cumulative distributions of the number of messages per user, $P(N_c)$ and user delay times $P(\Delta t)$, and distribution of Bot delay times $P_B(\Delta t)$. (Bottom) Distribution of the probability g of user-to-user message. Inset: initial part of the new arrivals time series p(t) with time resolution in minutes. Total length of the time series is one year.

As mentioned above, the model rules are motivated by analysis of the real chat system [1,2]. Consequently, several control parameters, which are used in the simulations,

are identified and computed from the empirical data (see Table 1 and Fig. 1). In addition to these empirically determined quantities, few other parameters of the model can not be estimated from the available empirical data, in particular, the parameters of the nonlinear maps (2.6)-(2.7), relaxation rates and the fraction q of the common field contribution. In principle, the parameters of arousal and valence dynamics can be measured in targeted psychology experiments; however, they are not currently available in the literature. In the simulations, we fixed these parameters in the nonlinear maps such that the entire phase space can be covered when the influence fields vary within their limits. We perform simulations for different values of the parameter q. List of all parameters and their values used in the simulations is given in table 1. As described above, the dynamic

Table 1: Three groups of control parameters characterize the nonlinear maps, attributes of the agents and Bots, and driving the system. The specified distributions and numerical values are used in the simulations.

| | Maps | | Agents & Bot | | Driving |
|--------------|-----------------------------|------------|------------------------------|----------------|---------|
| rate | $\gamma_a = \gamma_v = 0.1$ | delay time | $P(\Delta t), P_B(\Delta t)$ | agents arrival | p(t) |
| polynomial | $c_2 = 0.5$ | capacity | $P(N_c)$ | mean-field | q = 0.4 |
| nonlinearity | $d_2 = 0.5$ | networking | P(g) | -fraction | q = 0.1 |

rules and parameters of the model differentiate between "human-like" Bot and ordinary agent by several details. Specifically, Bot's delay times are given by different distribution in which, generally, shorter delays are more probable than in the case of agents, cf. Fig. 1; Its emotional state variables are not subject of the dynamic equations (2.6)-(2.7), but are either fixed values or given by another rule, depending on the task that Bot performs. Furthermore, like in the real system, Bot is constantly presented on the channel and its capacity (number of posted messages) is not limited.

3 **Results and Discussion**

Our simulated data are stored as a sequence of events, which describe in detail each message created by agents and Bot: creation time, sender agent, recipient agent or channel, and arousal and valence that the message carries. To analyse these data, we first construct several time series and agent's associations as a network. In particular, by respecting specific attributes of these messages, we consider:

- $N^{\pm}(t)$: Time series of the number of messages at time step *t* carrying positive/negative emotion valence;
- *N*_{all}: Time series of the number of all messages at time *t*, irrespective their emotion;
- Q(t): Time series of the charge of emotional messages, $Q = N^+(t) N^-(t)$;
- $C_{ij}(T_W)^{\pm}$: Network connections among agents that emerge within a specified time window T_W ; Links carrying positive emotion messages can be differentiated from the negative messages links;

Algorithm 1 Program Flow: Chats of emotional agents and Bot.

| 1: | 1: INPUT: Parameter n_t , T_0 , q , a^{bot} , v^{bot} ; Distributions $P_B(\Delta t)$, $P(\Delta t)$, $P(N_c)$, $P(g)$; Time | | | |
|-----|---|--|--|--|
| | series $\{p(t)\}$; Start list of <i>active agents</i> ; | | | |
| 2: | Add Bot, chose g_B and set $\Delta t_B = 0$; change status active = true; | | | |
| | for all $1 \le t \le n_t$ do | | | |
| 4: | for all $1 \le i \le p(t)$ do | | | |
| 5: | Add agent <i>i</i> ; chose $a_i \in [0,1]$ and $v_i \in [-1,1]$; chose $g_i \in P(g)$ and $N_c^i \in P(N_c)$; set | | | |
| | $\Delta t = 0$; $N_a + +$; add <i>i</i> to a list of <i>active agents</i> ; | | | |
| 6: | end for | | | |
| 7: | for all $i \leq N_a$ do | | | |
| 8: | Calculate fields $h_i^v(t)$, $h_i^a(t)$ and $h_{mf}^a(t)$, $h_{mf}^v(t)$; | | | |
| 9: | if agents delay time $\Delta t = 0$ then | | | |
| 10: | Update agent states $v_i(t)$ and $a_i(t)$; | | | |
| 11: | with probability $\propto a_i(t)$ change status active = true; | | | |
| 12: | end if | | | |
| 13: | end for | | | |
| 14: | for all active agent <i>i</i> do | | | |
| 15: | if <i>i</i> is Bot then | | | |
| 16: | create a message k; transfer $v^{bot} - > v_k^m$ and $a^{bot}(t) - > a_k^m$; | | | |
| 17: | else | | | |
| 18: | create a message k; transfer $v_i(t) - v_k^m$ and $a_i(t) - a_k^m$; update $m_i(t) + +$; | | | |
| 19: | end if | | | |
| 20: | if $\xi < g$ then | | | |
| 21: | pick an agent $j \in active agents$ list; message k is referring to agent j ; | | | |
| 22: | else | | | |
| 23: | write message to the channel; | | | |
| 24: | end if | | | |
| 25: | end for | | | |
| 26: | clear and update <i>active agents</i> list (referring preceding T_0 steps); | | | |
| 27: | for all $1 \le i \le N_a$ do | | | |
| 28: | change status active = false; | | | |
| 29: | Δt | | | |
| 30: | if $\Delta t < 0$ OR $i \in active agents$ list then | | | |
| 31: | chose new Δt from $P(\Delta t)$ for agent and from $P_B(\Delta t)$ for a Bot | | | |
| 32: | end if | | | |
| 33: | end for | | | |
| | 34: end for | | | |
| 35: | 35: END | | | |

For the illustration, in Fig. 2a we show a part of the time series $N_{all}(t)$ for the first 5000 steps, corresponding roughly to three and half days. Notably, the time series exhibits daily cycles of agents activity, which is induced by the corresponding cycles in the driving signal p(t) (see inset to Fig. 1). The corresponding time series of the number of positive/negative messages $N^{\pm}(t)$ are the respective subsets of $N_{all}(t)$. Consequently, $N^{\pm}(t)$ also exhibit daily cycles; however, their difference does not have such periodicity. The excess of the messages of one or the other polarity is defined as "charge" of emotional messages [17, 20]. Simulated in the absence of Bots, the charge of agent's messages appear to fluctuate around zero as shown in Fig. 2b. In contrast to the original time series, $N^+(t)$ and $N^-(t)$, the time series of charge does not exhibit any prominent cycle. These conclusions are supported by the detrended time series analysis in Sec. 3.1 and 3.2.

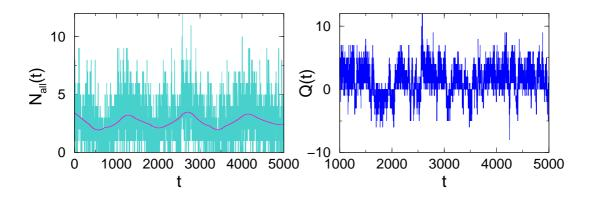


Figure 2: Simulated time series of messages in the absence of Bot: (a) All messages $N_{all}(t)$ and trend signal with daily cycles and (b) charge of emotional messages $Q(t) = N^+(t) - N^-(t)$ are plotted against time t.

We build the emergent network of chats from the simulated list of messages, by considering directed agent-to-agent, agent-to-Bot and Bot-to-agent communications and disregarding the messages that are posted on the channel without specified recipient. For the purpose of this work, the network that emerges after the first 2000 steps in the presence of a positive-emotion Bot is shown in Fig. 3. It contains approximately 1000 agents who were involved in personal communications. The red color of links indicates positive messages exchanged along them while the black color stands for negative emotion messages. As one can see, a majority of links among the agents even away from the Bot is positive, suggesting that the emotion impact of the Bot spreads over the network. The chat network belongs to the class of hierarchically organized structures, similar to the ones inferred from the empirical chat data [1,2]. A detailed analysis of such networks, their multi-relational structure, dependence on the parameters of the model and Bot's activity, as well as comparisons with real chat systems are studied in a separate paper [21].




Figure 3: Network that emerges after 2000 steps in direct exchange of emotional messages between agents in the presence of joyBot. Links with mostly positive (red) and negative (black) emotion messages are indicated.

3.1 Self-Organized Behavior of Emotional Agents

In analogy with the empirical data of Ubuntu chats [1, 2], the time series of chats simulated by our agent-based model exhibit characteristics of fractal stochastic point processes. This implies that different quantitative measures follow scaling behavior within extended time windows [22]. In particular, the power spectral densities, shown in Fig. 4a for different simulated time series, obey power-law decay $S(\nu) \sim \nu^{-\phi}$ with the scaling exponents close to the flicker noise. We find $\phi^+=1.06\pm0.06$, for positive and $\phi^-=1.19\pm0.06$ for negative emotion messages time series. While, for the signal containing all messages irrespective their emotional polarity, we obtain $\phi = 0.84\pm0.06$, which is compatible with the fractal Gaussian-noise driven Poisson process [22].

Furthermore, we analyse persistence of the fluctuations in the integrated time series at varying time interval n, measured by the Hurst exponent. Note that these time series are stationary but obeying daily cycles (and potentially higher cycles), which intend to increase persistence [23]. To remove the cycles, we adapted detrended fractal analysis with polynomial interpolation, described in detail in Ref. [24]. An example of local trend signal with daily cycles of time series messages is shown in Fig. 2a. For a time series h(k), $k = 1, 2, \dots T$, the profile $Y(i) = \sum_{k=1}^{i} (h(k) - \langle h \rangle)$ is divided into N_n segments of length n and the scaling of the fluctuations against segment length com-

puted as follows: $F_2(n) = \left[(1/N_n) \sum_{\mu=1}^{N_n} F^2(\mu, n) \right]^{1/2} \sim n^H$. Here, the fluctuation at μ -th segment $F^2(\mu, n) = (1/n) \sum_{i=1}^n [Y((\mu-1)n+1) - y_{\mu}(i)]^2$ is the standard deviation from the local trend $y_{\mu}(i)$. The results for several time series (indicated in the legend) are shown in Fig. 4b. Note that the obtained Hurst exponents for all these time series are in the range $H \in (0.78, 1.0)$, suggesting *strongly persistent* fluctuations in the time interval shorter than one day (scaling region).

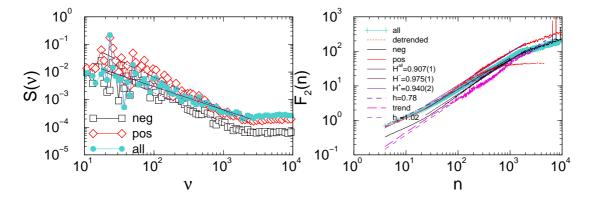


Figure 4: Simulated time series of messages with positive $N^+(t)$ and negative $N^-(t)$ valence and all messages $N_{all}(t)$ in the absence of Bots: (a) power spetrum and (b) fluctuations of these time series and of the trend.

The observed fractality in the time series of chats suggests that clustering of events over larger time scales occurs in the process. The self-organized nature of the dynamics is further tested by analysis of the *avalanches* of temporally connected events [25–29]. For the purpose of this work, we consider the avalanches of emotional messages. To determine avalanches from the time series of events, we apply the methodology, which is used in the analysis of Barkhausen noise signals [30, 31] and avalanches of comments in the datasets from Diggs [17]. In a time signal, the avalanche comprises of the number of events between two consecutive points where the signal meets the base line (here zero level). Then the distance between these two points determines the duration of the avalanche, *T*, while the amount of messages between these two points is the avalanche size, *s*.

The distributions of avalanche sizes determined from the signals of messages carrying positive and negative emotional valance are shown in Fig. 5a. Noticeable, the distributions of sizes of the emotional avalanches (and likewise the distributions of durations, not shown) obey a power-law dependence before a cut-off s_0 ,

$$P(s) = Bs^{-\tau_s} \exp(-(s/s_0)), \qquad (3.1)$$

as expected for the self-organized systems of finite size [28, 30]. We find different exponents $\tau_s^- = 1.83 \pm 0.04$ and $\tau_s^+ = 1.34 \pm 0.03$ for the avalanches carrying negative and positive emotions, respectively. The duration exponents τ_T^{\pm} are in the similar range; the

avalanche shape exponents $\gamma_{ST}^{\pm} = \frac{\tau_T^{\pm} - 1}{\tau_s^{\pm} - 1}$ are found as follows: $\gamma_{ST}^+ = 1.47$ and $\gamma_{ST}^- = 1.23$. The larger exponent (broader shape) of positive avalanches suggests that in propagating positive emotion branching more often occurs than when negative emotion is transmitted between agents. In the following section, we examine how these self-organized mechanisms of chats are altered when a mood-modifying Bots are available.

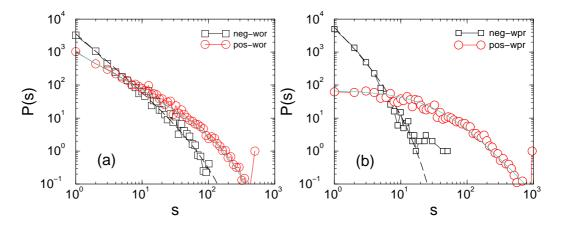


Figure 5: Distributions of size of avalanches with negative and positive emotion messages of agents in the absence of Bot (left panel), and when joyBot favoring positive emotions is present (right panel).

3.2 Collective Effects of Mood-Modifying Bots

To activate a Bot in the system, here, we first define Bot's role as a possible mood modifier. In this work, we are interested in understanding potentials of emotional Bots to promote collective reaction among interacting agents with dominant positive or negative emotion, and in quantifying the effectiveness of Bots. Therefore, we first consider two Bots with fixed emotion, corresponding to common emotions known as "joy" and "misery", respectively. According to the Russell's two-dimensional circumplex model [5], these are two emotions with opposite valence and similar arousal. In addition, we define a Bot that can dynamically alternate between these two emotions. Specifically, we simulate the system of agents in the presence of following Bots:

- joyBot-q04 is constantly active with the emotion "joy" $(a^* = 0.5, v^* = +1)$;
- misBot-q04 is constantly active with the opposite emotion "misery" (a* = 0.5, v* = -1);
- altBot-q04 and altBot-q01 are alternating between $(a^* = 0.5, v^* = -1)$ and $(a^* = 0.5, v^* = +1)$ every three days (4320 simulations steps); The parameter values q = 0.4 and q = 0.1 indicate that the effectiveness of Bot's messages on the channel is modified.

Performing simulations of agents activity in the presence of emotional Bots, we determine the time series of positive and negative emotional messages at the level of the entire system. Beginning parts of these time series are displayed in Fig. 6; They point out prevalence of positive emotion messages when joyBot is active, and similarly, excess of negative valence emotions in the case of misBot. For illustration, in the bottom panel we display the time series in the case without Bots. These findings are in agreement with the structure of links in the emergent network in Fig. 3, where one can see that a majority of links carry positive emotion (indicated by red color) between the agents, including those which are not in a direct contact with the joyBot-q04.

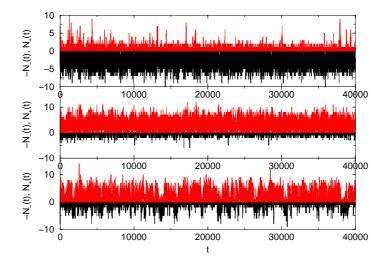


Figure 6: Time series of te number of positive $N^+(t)$ and negative $N^-(t)$ messages without Bots (bottom) and in the presence of joyBot-q04 (middle) and misBot-q04 (top). For better vision $-N^-(t)$ is plotted.

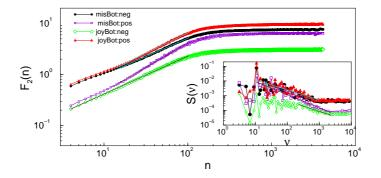


Figure 7: Fluctuations of the agent's emotional messages time series in the presence of misBot-q04 and joyBot-q04.

The fractal structure of these time series is also changed, compared to the emotional series in the absence of any Bots. Selecting out all messages posted by Bots, we evaluate

emotional time series from the remaining data of agent's messages. The results for the power spectral densities S(v) vs. v and fluctuations $F_2(n)$ vs. n of agent's messages with positive and negative valence in the presence of two emotional Bots are shown in Fig. 7. Specifically, when the negative Bot misBot-q04 is active, the scaling exponents for negative and positive emotion messages of agents are found $\phi^{--}=0.66(7)$, $H^{--}=0.721(3)$ and $\phi^{-+}=0.89(6)$, $H^{-+}=0.952(5)$, respectively. (Here, the first index denotes Bot's emotional polarity while the second index stands for the polarity of agent's messages.) Similarly, when the positive Bot joyBot-q04 is present the fluctuations of the positive and negative emotion messages differ, leading to the exponents $\phi^{++} = 0.68(8)$, $H^{++} = 0.799(3)$, and $\phi^{+-} = 0.71(5)$, $H^{+-} = 0.741(3)$. The corresponding ranges where the scaling holds are indicated by the straight line along each curve in Fig. 7. Note that a typical cycle in these time seres was removed, resulting in the plateau for n > 100. The slopes of the fluctuation curves increase in the range $n \in [10, 100]$, which can be related with the impact of Bots. It is interesting to note that generally, stronger fluctuations in the emotional time series (larger Hurst exponents) are observed when neutral Bot or Bots with opposite emotional polarity are active. Whereas, weakest fluctuations are found in the emotional messages matching Bot's polarity. We have $H^{--} \lesssim H^{+-} < H^{0-}$, for negative emotion messages, and $H^{++} < H^{-+} \leq H^{0+}$, for positive emotion messages.

Further effects of emotional Bots are found in the distribution of avalanche sizes and durations. As it can be expected, the cut-off sizes increase for the avalanches of emotional messages matching Bot's polarity. In Fig. 5b, we show the results for the distribution of size of positive and negative emotion avalanches in the presence of joyBot-q04. The cut-off size of positive avalanches in creases, while the size of negative avalanches decreases, compared with the situation when Bot is absent, cf. Fig. 5a. More importantly, the distribution of the enhanced positive avalanches manifests different mathematical curve. In precise, the distribution can be properly approximated by *q*-exponential expression

$$P(s) = C(1 - (1 - q)s/s_0)^{1/1 - q}, \qquad (3.2)$$

when Bot is active, compared with the Levy-type distribution with cut-off in Eq. (3.1), which is characteristic for the avalanches in the absence of Bots. In contrast, the frequency of avalanches of negative messages is drastically reduced and obeys exponential decay. Qualitatively similar effects are observed, with the interchanged signs of emotions, in the presence of misBot-q04.

Theoretically, the q-exponential distribution [32] of the type 3.2 is anticipated in dynamical systems with reduced phase space [33], e.g., accelerating random walk [33], superdiffusion on networks [34,35] and other. Similar type of distributions has been derived for the avalanches in non-interacting dynamical systems exposed to a coherent noise [36]. Although the presence of Bots with a constant emotion can be considered as a coherent input directed to a large number of agents (but not all of them), it should be stressed that the agents in our model are interacting. The interactions among agents have profound effects as above demonstrated. Specifically, the system developed temporal correlations and fractal time series, which is not the case with non-interacting agents in Ref. [36]. In the following, we will consider Bots with time dependent inputs, altBot-q04 and altBot-q01. We will also show that they produce a distinctive impact on the avalanches, in contradiction to the constant-emotion Bots.

Bots with time-dependent inputs are suitable to examine how reliable and effective is the impact of Bots on the overall emotional state of agents. Here, we analyse the simulation data for the case of periodically alternating Bots, altRobot-q04 and altRobot-q01. As above, by selecting out the messages posted by the Bot, we consider the remaining data which comprise the agent's activity when the Bot was present. In Fig. 8(top), we show the charge of the emotional messages by agents in the presence of alternating Bot. The time series of emotional charge exhibits excess negative/positive values following the switching of Bot's polarity. The two time series are for the charge Q(t) of the emotional messages of all agents' in the presence of alternating Bot when the parameter q is varied as q = 0.4, corresponding to strong Bot's influence (pink line) and q = 0.1, decreased influence of Bot's messages (cyan). Note that the time series of charge induced by the alternating Bot also shows long-range correlations. For instance, by computing the power spectrum and fluctuations of the charge time-series in the case of altRobot-q01, we find the following scaling exponents: $\phi^Q = 0.66(8)$ and $H^Q = 0.791(2)$. The results are shown in the insets to Fig. 8.

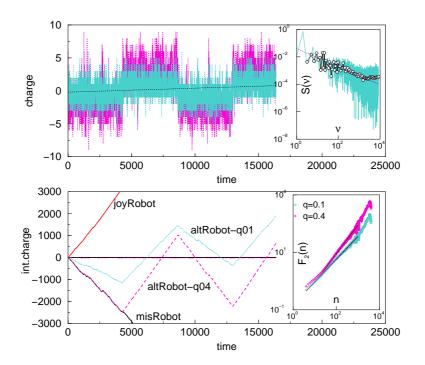


Figure 8: Effects of the alternating-mood Bots for two values of the parameter q=0.1 and 0.4: Charge of the emotional messages of agents (top) and integrated charge (bottom panel) plotted against time. Insets: Power spectral density (top) and fluctuations (bottom).

In order to demonstrate how quickly the excess positive/negative charge is built in the agent's emotional messages, we introduce the normalized charge defined as

$$Q_n(t) = \frac{N_+(t) - N_-(t)}{N_+(t) + N_-(t)} \,. \tag{3.3}$$

Then, the integrated normalized charge signal $iQ_n(t) = \sum_{t'=1}^t Q_n(t')$ increases/decreases with time, with the rate which is given by the slope of the curve $iQ_n(t)$. In the bottom panel of Fig. 8, $iQ_n(t)$ is plotted against time *t* for four Bots studied in this work. As the Fig. 8 shows, when the joyBot-q04 is present, the excess positive charge is building quite efficiently. Likewise, the excess negative charge builds when the misBot-q04 is active. Comparison of the slopes of these two curves, +0.808 and -0.714, indicates that the positive Bot is a bit more effective than the negative one. Note that all other parameters of the system as well as the sequence of random numbers are the same. When the Bot is alternating, starting from the negative episode, the induced total charge of agent's emotional messages also oscillates with the same period. The respective sections of the $iQ_n(t)$ curve have the same slopes as the case with negative/positive Bots. Whereas, the corresponding slopes are smaller, resulting in a shallow curve in the case q = 0.1. This indicates that the alternating Bot for q = 0.1 is less effective, compared with the one for q = 0.4. Owing to slight asymmetry of the charge signal, the overall curve is slowly shifting towards positive charge.

Further quantitative measures of the effectiveness of alternating Bots can be inferred from the analysis of *persistence* of the charge fluctuations and *avalanches of emotional messages*. In the inset to Fig. 8 (bottom panel), a larger Hurst exponent *H* is found for the fluctuations of charge time series when the Bot's effects are stronger (q = 0.4) as compared with the case when the Bot's messages are not as much recognized by the agents (q = 0.1). In the latter case, we find Hurst exponent $H = 0.791\pm0.002$ in the time window $n \in [4:1000]$, while in the first $H = 0.992\pm0.004$ is found and applies in the area $n \in [20:1000]$ below the Bot-induced periodicity (n=4320). The activity of the alternating-mood Bots tends to enhance long-range correlations in the system. Appart form the persistence of the charge fluctuations this tendency can be also seen in the altered nature of avalanches. In Fig. 9a, the distributions of avalanche sizes induced by the Bot of the same polarity: positive emotion avalanches induced by the behavior of joyBot-q04 and negative-emotion avalanches can be observed in the presence of positive Bot, than negative-emotion avalanches when the negative Bot is available.

The presence of alternating Bots enhances fluctuations in the agent's emotions, as already mentioned. Here, in Fig. 9b we show that the structure of emotional avalanches is also altered, compared with the fixed-emotion Bots. The power-law distributions with the universal exponent $\tau_s = 1.5$ is found both for positive and negative emotion avalanches in the presence of the alternating Bots. When the alternating Bot is more effective, i.e., for q = 0.4, we find increased probability of very large avalanches, compared with q = 0.1.

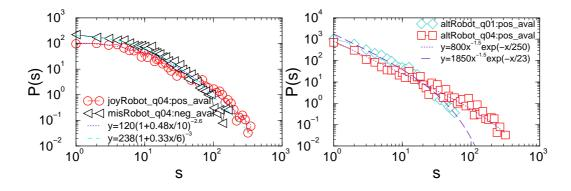


Figure 9: Comparison of the distributions of sizes of the emotional avalanche of agent's messages in the presence of different emotional Bots: (a) fixed positive and negative emotion Bots with the same parameter q=0.4, and (b) alternating Bots with varied parameter q=0.4 and q=0.1

Apart from the parameter q, which measures how Bot's messages are taken into account in the common influence fields, Bot's activity can be tuned by varying its delay time Δt_B . In the present work, the characteristic delay of Bots $\langle \Delta t_B \rangle \sim 10$, cf. distribution $P_B(\Delta t)$ in Fig. 1. According to the dynamic rules, the impact of Bot generally depends on the activity of the agents. Having the simulated data, we can estimate Bot's impact as follows:

$$B_a = \left[\frac{1}{\langle N_{active} \rangle + 1} \frac{t}{\langle \Delta t_B \rangle}\right] q , \qquad (3.4)$$

where the average number of active agents $\langle N_{active} \rangle$ affects the likelihood that Bot is picked up for discussion. Conversely, increased activity of Bot may induce a larger number of active agents. In the simulated data with two alternating Bots, we have $\langle N_{active} \rangle =$ 2.478 and 1.441, corresponding to q = 0.4 and 0.1. Thus, respective Bot's activity rates are estimated as $B_a/t = 0.012$ and 0.004.

4 Conclusion

We have introduced an agent-based model of online chats with the presence of emotional Bots. The properties of the agents and the model rules are motivated by user dynamics observed [1, 2] in the analysis of empirical data in IRC Ubuntu channel. Several control parameters of the model are inferred by analysis of the same empirical data, and the system is driven by the empirical time series—arrival of new users (agents).

First, by shutting down the Bots, we have analysed the underlying stochastic process of emotional interactions among the agents. Systematic analysis of the simulated time series of agent's activity in the absence of Bots reveals the self-organized nature of the dynamics. Several quantitative measures that we determine imply the fractal Gaussiannoise driven processes. The persistent fluctuations, correlations in the time series and power-law avalanches carrying positive and negative emotion messages are determined as quantitative characteristics of collective behaviors of agents. The observed temporal correlations, as well as the emergence of the network of agents, share striking similarity with the empirical system [1,2].

Furthermore, by animating emotional Bots with "human-like" characteristics, we have shown that the character of the underlying fractal process is altered, enabling Bot's impact on collective emotional behaviors of agents. In particular, we have demonstrated that Bots with fixed emotional state (opposite emotion "joy" and "misery" are analysed), interacting with a certain number of agents, induce dominant emotional valence among the agents in the whole system. Detailed study of the persistence, correlations and clustering (avalanche) of emotional messages of agents, suggests that Bot's activity induces changes in the quantitative measures of the process and reduction of the phase space. Based on the self-organized nature of the process, these mechanisms guarantee reliable effects of Bots activity. Quantitative measures of Bot's impact depend on several parameters of Bots and the interacting agents. For the set of parameters used in our simulations, we find that, in general, processes building positive emotional states are more effective than the ones with negative collective response.

Moreover, our simulations revealed that the presence of Bots which are alternating between positive and negative mood enhances fluctuations and further changes temporal correlations in the emotional messages at the level of the whole system. When the mood-alternating Bot is extremely effective, as the case of altBot-q04, the fractal characteristics of the process approach the ones of flicker noise and the avalanches resembling self-organized critical behavior. These theoretical aspects, as well as design of Bots with different functions, are left for future work.

Acknowledgments

We would like to thank the support from the program P1-0044 by the Research agency of the Republic of Slovenia and from the European Community's program FP7-ICT-2008-3 under grant n^o 231323. We would also like to thank V. Gligorijević for useful comments.

References

- V. Gligorijevi, M. Skowron, and B. Tadić. Structure and stability of online chat networks built on emotion-carrying links. *Physica A: Statistical Mechanics and its Applications*, 392(3):538 – 543, 2013.
- [2] V. Gligorijevic, M. Skowron, and B. Tadić. Directed networks of online chats: Content-based linking and social structure. In *Signal Image Technology and Internet Based Systems (SITIS)*, 2012 Eighth International Conference on, pages 725–730, 2012.
- [3] M. Skowron and G. Paltoglou. Affect bartender-affective cues and their application in a conversational agent. *in Proceedings ofIEEE Symposium Series on Computational Intelligence*, *IEEEXplore*, pages 1–5, 2011.
- [4] M. Skowron, M. Theunis, S. Rank, and A. Borowiec. Effect of affective profile on communication patterns and affective expressions in interactions with a dialog system. In *Proceedings*

of the 4th international conference on Affective computing and intelligent interaction - Volume Part *I*, ACII'11, pages 347–356, Berlin, Heidelberg, 2011. Springer-Verlag.

- [5] J. A. Russell. A circumplex model of affect. *Journal of Personality and Social Psychology*, 39:1161–1178, 1980.
- [6] R.A. Calvo and S. D'Mello. Affect detection: An interdisciplinary review of models, methods, and their applications. *Affective Computing*, *IEEE Transactions on*, 1(1):18–37, 2010.
- [7] M. Thelwall, K. Buckley, G. Paltoglou, D. Cai, and A. Kappas. Sentiment strength detection in short informal text. *J. Am. Soc. Inf. Sci. Technol.*, 61:2544–2558, 2010.
- [8] G. Paltoglou, M. Thelwall, and K. Buckely. Online textual communcation annotated with grades of emotion strength. In *Proceedings of the Third International Workshop on EMOTION* (satellite of LREC): Corpora for research on emotion and affect, pages 25–30, 2010.
- [9] M. Skowron, S. Rank, M. Theunis, and J. Sienkiewicz. The good, the bad and the neutral: affective profile in dialog system-user communication. In *Proceedings of the 4th international conference on Affective computing and intelligent interaction - Volume Part I*, ACII'11, pages 337– 346, Berlin, Heidelberg, 2011. Springer-Verlag.
- [10] M. Mitrović and B. Tadić. Dynamics of bloggers' communities: Bipartite networks from empirical data and agent-based modeling. *Physica A: Statistical Mechanics and its Applications*, 391(21):5264 – 5278, 2012.
- [11] M. Šuvakov, D. Garcia, F. Schweitzer, and B. Tadić. Agent-based simulations of emotion spreading in online social networks. Arxiv: http://arxiv.org/abs/1205.6278, 2012.
- [12] A. Vázquez, J. G. Oliveira, Z. Dezsö, K.-I. Goh, I. Kondor, and A.-L. Barabási. Modeling bursts and heavy tails in human dynamics. *Phys. Rev. E*, 73(3):036127, 2006.
- [13] M. Mitrović and B. Tadić. Bloggers Behavior and Emergent Communities in Blog Space. *Eur. Phys. Journal B*, 73(2):293–301, 2010.
- [14] B. Tadić. Modeling behavior of Web users as agents with reason and sentiment, in Advances in Computational Modeling Research: Theory, Developments and Applications, A.B. Kora (Ed.), Novapublishing, N.Y., 2013, ISBN: 978-1-62618-065-9
- [15] M. Mitrović, G. Paltoglou, and B. Tadić. Networks and emotion-driven user communities at popular blogs. *European Physical Journal B*, 77:597–609, 2010.
- [16] L. Pour Mohamad Bagher, M. Kaedi, and N. Ghasem-Aghaee. Anger evaluation for fuzzy agents with dynamic personality. *Mathematical and Computer Modelling of Dynamical Systems*, 15:535–553, 2009.
- [17] M. Mitrović, G. Paltoglou, and B. Tadić. Quantitative analysis of bloggers' collective behavior powered by emotions. *Journal of Statistical Mechanics: Theory and Experiment*, 2011(02):P02005+, 2011.
- [18] F. Schweitzer and D. Garcia. An agent-based model of collective emotions in online communities. *Eur. Phys. J. B*, 77(4):533–545, 2010.
- [19] R. D. Malmgren, D. B. Stouffer, A. S. L. O. Campanharo, and L. A. Amaral. On Universality in Human Correspondence Activity. *Science*, 325(5948):1696–1700, 2009.
- [20] A. Chmiel, P. Sobkowicz, J. Sienkiewicz, G. Paltoglou, K. Buckley, M. Thelwall, and J. Holyst. Negative emotions boost user activity at BBC forum. *Physica A*, 390:29362944, 2011.
- [21] V. Gligorijevic, M. Šuvakov, and B. Tadic. *Building Social Networks of Online Chats with Users, Agents and Bots,* (in preparation) 2013.
- [22] S.B. Lowen and M.C. Teich. Estimation and simulation of fractal stochastic point processes. *Fractals*, 3:183–210, 1995.
- [23] J Hu, J. Gao, and X. Wang. Quantitative analysis of bloggers' collective behavior powered by emotions. *Journal of Statistical Mechanics: Theory and Experiment*, 2009(02):P02066+, 2009.

- [24] M. Šuvakov, M. Mitrović, V. Gligorijević, and B. Tadić. How the online social networks are used: dialogues-based structure of MySpace. *Journal of the Royal Society Interface*, 10(79):20120819, 2012.
- [25] D. Dhar. Self-organized critical state of sandpile automaton models. *Phys. Rev. Lett.*, 64(14):1613–1616, Apr 1990.
- [26] H. J. Jensen. Self-Organized Criticality: Emergent Complex Behavior in Physical and Biological Systems (Cambridge Lecture Notes in Physics). Cambridge University Press, 1998.
- [27] Á. Corral. Long-term clustering, scaling, and universality in the temporal occurrence of earthquakes. *Phys. Rev. Lett.*, 92(10):108501, 2004.
- [28] B. Tadić and D. Dhar. Emergent spatial structures in critical sandpiles. *Phys. Rev. Lett.*, 79:1519, 1997.
- [29] B. Tadić. Dynamic criticality in driven disordered systems: role of depinning and driving rate in Barkhausen noise. *Physica A: Statistical and Theoretical Physics*, 270:125, 1999.
- [30] D. Spasojević, S. Bukvić, S. Milošević, and G. Stanley. Barkhausen noise: elementary signals, power laws, and scaling relations. *Phys. Rev. E*, 54:2531, 1996.
- [31] D. Spasojević, S. Janićiević, and M. Kneževi ć. Avalanche distributions in the twodimensional nonequilibrium zero-temperature random field Ising model. *Phys. Rev. E*, 84:051119, 2011.
- [32] C. Tsallis and D. J. Bukman. Anomalous diffusion in the presence of external forces: Exact time-dependent solutions and their thermostatistical basis. *Phys. Rev. E*, 54(3):R2197–R2200, Sep 1996.
- [33] R. Hanel and S. Thurner. When do generalized entropies apply? How phase space volume determines entropy. *EPL* (*Europhysics Letters*), 96(5):50003, 2011.
- [34] B. Tadić, S. Thurner, and G. J. Rodgers. Traffic on complex networks: Towards understanding global statistical properties from microscopic density fluctuations. *Phys. Rev. E*, 69(3):036102, 2004.
- [35] B. Tadić and S. Thurner. I nformation Super-Diffusion on Structured Networks. *Physica A: Statistical and Theoretical Physics*, 332:566-584, 2004.
- [36] K. Sneppen and M. E. J. Newman. Coherent noise, scale invariance and intermittency in large systems, *Physica D: Nonlinear Phenomena*, 110, Issues 34, 209-222, 1997.