Waiting Time Distributions for the Transport through a Quantum Dot Tunnel Coupled to One normal and One superconducting lead

Leila Rajabi, Christina Pöltl,* and Michele Governale[†]
School of Chemical and Physical Sciences and MacDiarmid Institute for Advanced Materials and Nanotechnology,
Victoria University of Wellington, P.O. Box 600, Wellington 6140, New Zealand
(Dated: September 19, 2018)

We have studied the waiting time distributions (WTDs) for subgap transport through a single-level quantum dot tunnel coupled to one normal and one superconducting lead. The WTDs reveal the internal dynamics of the system, in particular, the coherent transfer of Cooper pairs between the dot and the superconductor. The WTDs exhibit oscillations that can be directly associated to the coherent oscillation between the empty and doubly occupied dot. The oscillation frequency is equal to the energy splitting between the Andreev bound states. These effects are more pronounced when the empty state and double-occupied state are in resonance.

PACS numbers: 74.45.+c, 73.63.Kv, 72.70.+m

Introduction— Electron transport in mesoscopic conductors is an inherently stochastic process [1] and in order to fully characterize it, it is necessary to study the statistics of the transport events [2]. A well established theoretical tool is the full counting statistics (FCS) [3– 13. The FCS is usually defined in the long-time limit, when the time interval during which transport events are counted is long enough that many particles have passed through the system. The long-time FCS describes fully zero-frequency transport quantities, such as the average current, the zero-frequency noise, and higher-order current cumulants. Only recently, the FCS has been extended to the finite frequency domain [10–13]. Another tool that has recently been employed to characterize mesoscopic transport is the distribution of delay times between subsequent transport events, the waiting time distribution (WTD) [14–19]. When memory effects can be neglected, the WTDs can be used as a theoretical tool to evaluate the zero-frequency FCS [14, 17]. However, their utility lay in the fact that they are particularly suited to study the short-time behaviour of the system. This is particularly important for systems that have internal dynamics. For this reason, WTDs have been employed to study double-quantum dots [14–16, 19], where coherent oscillations between states localized in the different dots can occur. Quantum dots contacted with superconducting leads [20, 21] can show an interesting dynamics due to the coherent exchange of Cooper pairs between the dot and the superconductors. In this particular case, the coherent oscillations occur between dot states with different particle numbers. The microscopic mechanism underlying this effect is Andreev reflection [22, 23], which leads to the appearance of subgap resonances in the density of states, so called Andreev bound states, which have been measured by means of transport spectroscopy [24, 25]. In a quantum dot with Coulomb repulsion that is tunnel coupled strongly to a superconducting lead and weakly to a normal lead, a finite pair amplitude can be induced in the dot, which is facilitated by

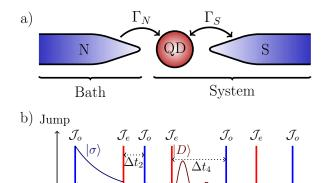


Figure 1. (a) Schematic setup: quantum dot (QD) tunnel coupled to one normal lead (N) with tunnel-coupling strength Γ_N and one superconducting lead (S) with tunnel-coupling strength Γ_S . Superconducting lead and QD are considered as a combined hybrid system. The normal lead is model as an electron bath. (b) Time line with jumps processes, a jump \mathcal{J}_0 to the single-occupation sector always has to be followed by a jump \mathcal{J}_e to the even-occupation sector. The general waiting time $w(\tau)$ is the distribution of all Δt_m , $m \in \mathbb{N}$. In the exemplary sequence of jumps shown, the waiting time matrix entries $w_{e,o}(t)$ and $w_{o,e}(t)$ are the distribution of all Δt_{2m-1} and Δt_{2m} . The two curves in time intervals Δt_1 and Δt_4 , are sketches of the WTDs.

the nonequilibrium due to finite applied voltages [26–28]. Such a pair amplitude, describes the coherent exchange of Cooper pairs between the dot and the superconductor and should also be visible in the WTDs. In the present Letter, we calculate the WTDs for a single-level quantum dot tunnel coupled to one normal and one superconducting lead in the unidirectional transport regime, see Figure 1(a). We find that the WTDs show oscillations which are a signature of the coherent transfer of Cooper pairs back and forth between dot and superconductor. Finally, we discuss possible ways to measure the WTDs without destroying the coherent oscillations in the quantum dot.

Model—Since we are interested in the subgap Andreev

transport between the QD and the superconductor rather than in quasiparticle transport, we assume the superconducting gap to be large. In this limit, the dot in proximity to the superconductor is described by the effective Hamiltonian [28, 29]

$$H_{\text{eff}} = \varepsilon \sum_{\sigma} d_{\sigma}^{\dagger} d_{\sigma} + U n_{\uparrow} n_{\downarrow} - \frac{\Gamma_{S}}{2} (d_{\uparrow}^{\dagger} d_{\downarrow}^{\dagger} + d_{\downarrow} d_{\uparrow}), \quad (1)$$

with $d_{\sigma}^{\dagger}(d_{\sigma})$ the creation (annihilation) operator of an 0.005 $\stackrel{>}{\otimes}$ electron with spin $\sigma=\uparrow$. L in the dot as 1 sponding number operator. The single particle energy ε is assumed to be independent of the spin and U denotes the on site Coulomb repulsion. The last term in the Hamiltonian Eq. (1) is due to the coupling to the superconducting lead and accounts for the coherent tunneling of Cooper pairs in and out of the dot. The prefactor Γ_S is the coupling strength between the dot and the superconducting lead. The eigenstates of $H_{\rm eff}$ with an odd number of electrons are the singly-occupied dot states $|\sigma\rangle = d_{\sigma}^{\dagger}|0\rangle$ with energies ε , where $|0\rangle$ is the empty-dot state. Those with an even number of electrons are the Andreev-bound states $|\pm\rangle = \frac{1}{\sqrt{2}}\sqrt{1 \mp \frac{\delta}{2\varepsilon_A}}|0\rangle \mp \frac{1}{\sqrt{2}}\sqrt{1 \pm \frac{\delta}{2\varepsilon_A}}|D\rangle$, with eigenenergies $\varepsilon_{\pm}=\delta/2\pm\varepsilon_{A}$, where $|D\rangle=d_{\uparrow}^{\dagger}d_{\downarrow}^{\dagger}|0\rangle$. Here, $\delta = 2\varepsilon + U$ is the detuning between empty and doubleoccupied state, and $2\varepsilon_A = \sqrt{\delta^2 + \Gamma_S^2}$ is the splitting between $|+\rangle$ and $|-\rangle$. The normal lead is described by $H_N = \sum_{k\sigma} \varepsilon_{Nk} c^{\dagger}_{Nk\sigma} c_{Nk\sigma}$, where $c^{\dagger}_{Nk\sigma} (c_{Nk\sigma})$ is the creation (annihilation) operator of an electron with quantum number k and energy ε_{Nk} . The electron distribution in the normal lead is the Fermi function $f(\omega) =$ $(e^{\beta(\omega-\mu)}+1)^{-1}$ where μ is the chemical potential and $\beta = (k_B T)^{-1}$, with T being the temperature and k_B the Boltzman's constant. The proximised dot is coupled to the normal lead by means of the tunneling Hamiltonian $H_T = \sum_{k\sigma} V_N c_{Nk\sigma}^{\dagger} d_{\sigma} + \text{H.c.}$, where V_N is the tunneling amplitude. We define the tunneling coupling strength $\Gamma_N = 2\pi\nu_N |V_N|^2$, where ν_N is the density of states in the normal lead, which is assumed to be constant. We trace out the reservoir degrees of freedom of the normal lead to obtain a generalized master equation [8, 27, 30] for the reduced density matrix of the system, ρ . Since the waiting times are defined for unidirectional transport, we set the chemical potential of the normal lead to be much larger than all relevant energy scale of the system (apart from the superconducting gap). In first order, in the coupling strength $\Gamma_{\rm N}$, the generalised master equation is Markovian and in Liouville space, it can be written [6, 10] as $\dot{\rho} = \mathcal{W} \rho$, where \mathcal{W} is the Liouvillian or kernel.

Introducing a counting field χ [3, 4, 6, 8, 12] which counts the electrons tunneling out of the normal lead into the proximised dot, we can write the counting-field dependent equations of motion as $\dot{\rho}(\chi) = (W_0 + e^{-i\chi}\mathcal{J})\rho(\chi)$, where \mathcal{J} is the jump operator describing the particles tunneling into the system from the normal lead. The kernel W_0 describes the dynamics of the sys-

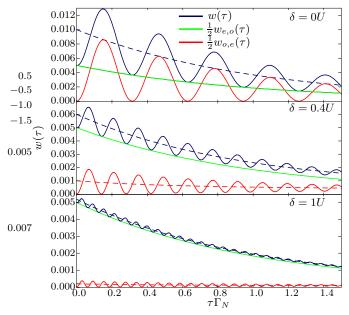


Figure 2. The waiting time distributions $w_{\rm e,o}(\tau)$, $w_{\rm o,e}(\tau)$, and $w(\tau)$ for $\delta=0U$, 0.4U, 1U. For ease of visualization, $w_{\rm e,o}(\tau)$, $w_{\rm o,e}(\tau)$ have been multiplied by a factor 1/2. For comparison, the dashed curves for $w_{\rm o,e}(\tau)$ and $w(\tau)$ are computed without the inclusion of the off diagonal elements of the reduced density matrix between the Andreev bound states. Parameters: $\Gamma_N=0.01U$ and $\Gamma_S=0.2U$.

tem in interaction with the bath without the jumps and contains both terms in zeroth and first order in Γ_N . The explicit expression for the kernel \mathcal{W}_0 and the jump operator \mathcal{J} can be found in the Supplementary information.

Results— The waiting time distribution, that is the probability distribution, for two subsequent jumps to be separated by the time interval τ when the system is initially in the stationary state described by ρ_S , is given by the expression[14–16, 19]:

$$w(\tau) = \frac{\text{Tr}[\mathcal{J}e^{W_0\tau}\mathcal{J}\rho_S]}{\text{Tr}[\mathcal{J}\rho_S]}.$$
 (2)

The system under consideration is a multireset system, since it can host more than a single excess electron. For a multireset system, in order to be able to recover the long-time FCS, one identifies different types of jumps and defines a matrix $W(\tau)$ [14] with elements $w_{k,l}$:

$$w_{k,l}(\tau) = \frac{\text{Tr}[\mathcal{J}_k e^{\mathcal{W}_0 \tau} \mathcal{J}_l \rho_S]}{\text{Tr}[\mathcal{J}_l \rho_S]},$$
 (3)

and $\mathcal{J} = \sum_k \mathcal{J}_k$. The entries of the waiting time matrix are WTDs for a jump of the type \mathcal{J}_k given that the last jump was of the type \mathcal{J}_l . For the hybrid system under consideration we define two different jumps: \mathcal{J}_o which describes jumps from the Andreev bound states $|\pm\rangle$ (evenoccupation sector) to the single-occupied states $|\sigma\rangle$ (oddoccupation sector) and \mathcal{J}_e describing the opposites process. An example of sequence of jumps for our system is

shown in panel b) of Fig. 1; notice that the jumps $\mathcal{J}_{\rm o}$ and $\mathcal{J}_{\rm e}$ alternate regularly. The waiting time matrix in our case has the dimension 2. Instead of working in the time domain, we find more convenient to express our results in Laplace space; the Laplace transform of an arbitrary function $g(\tau)$ is defined as $\hat{g}(z) = \int_0^\infty d\tau e^{-z\tau} g(\tau)$. Since in our system, subsequent jumps of the same type are impossible, we find $\hat{w}_{\rm e,e}(z) = \hat{w}_{\rm o,o}(z) = 0$. The off diagonal elements are given by

$$\hat{w}_{\text{o,e}}(z) = \frac{\Gamma_N \Gamma_S^2 (\Gamma_N + z)}{\Gamma_N^2 \Gamma_S^2 + z^2 \alpha_2 + 2z \Gamma_N \alpha_1 + 4z^3 \Gamma_N + z^4}, \quad (4a)$$

$$\hat{w}_{e,o}(z) = \frac{\Gamma_N}{\Gamma_N + z},\tag{4b}$$

with $\alpha_1 = \delta^2 + \Gamma_N^2 + \Gamma_S^2$, $\alpha_2 = \delta^2 + 5\Gamma_N^2 + \Gamma_S^2$. Here, it is important to emphasize that in order to describe correctly the short-time dynamics of the system, it is necessary to include the off diagonal elements of the reduced density matrix between the Andreev bound states, which we refer to as the *coherences*. Since in the hybrid system a jump to the single-particle sector $|\sigma\rangle$ has to be followed by a jump to the $|\pm\rangle$ sector and vice versa, the general waiting time of Eq. (2) reads $w(\tau) = \frac{1}{2} \left(w_{\rm e,o}(\tau) + w_{\rm o,e}(\tau) \right)$.

The waiting time $w_{\mathrm{e,o}}(\tau)$ is given by the expression $w_{\mathrm{e,o}}(\tau) = \Gamma_N \exp\left(-\Gamma_N \tau\right)$. This can be easily understood since after a jump \mathcal{J}_{o} , the dot is in a singly-occupied state and, therefore, decoupled from the superconductor. The next jump will then be a Poissonian process with rate Γ_N . The situation is different for $w_{\mathrm{o,e}}(\tau)$. The jump \mathcal{J}_{e} will bring the system from $|\sigma\rangle$ to $|D\rangle$ which is a coherent superposition of the two eigenstates $|+\rangle$ and $|-\rangle$. Therefore we expect coherent oscillations with a frequency that in zeroth order in Γ_N is given by the Andreev-bound state splitting $2\varepsilon_A$. Although we have the full result in Eq. (4), it is still instructive to look at the two limiting cases when the proximity effect is in resonance, $\delta = 0$, and off resonance, $\delta \gg \Gamma_S$. On resonance, $2\varepsilon_A = \Gamma_S$ and the waiting time $w_{\mathrm{s},A}(\tau)$ reduces to

$$w_{\text{o,e}}(\tau)\Big|_{\delta=0} = \frac{\Gamma_N \Gamma_S^2}{\Gamma_S^2 - \Gamma_N^2} e^{-\Gamma_N \tau} \left[1 - \cos\left(\sqrt{\Gamma_S^2 - \Gamma_N^2} \tau\right) \right]$$

$$\approx \Gamma_N e^{-\Gamma_N \tau} \left[1 - \cos(\Gamma_S \tau) \right], \tag{5}$$

where in the second equality we have made use of the fact that $\Gamma_N \ll \Gamma_S$. On the other hand, off resonance, $2\varepsilon_A \approx |\delta|$, we find for short times $\tau \Gamma_N \ll 1$

$$w_{\rm o,e}(\tau) \approx \frac{\Gamma_N \Gamma_S^2}{\delta^2} e^{-\tau \Gamma_N} \left[1 - \cos(|\delta|\tau) \right].$$
 (6a)

and for long times $\tau\Gamma_N\gg 1$

$$w_{\rm o,e}(\tau) \approx \frac{\Gamma_N \Gamma_S^2}{2\delta^2} e^{-\tau \frac{\Gamma_N \Gamma_S^2}{2\delta^2}}.$$
 (6b)

The off resonance long time behaviour is consistent with the picture of Poissonian tunneling of Cooper pairs found

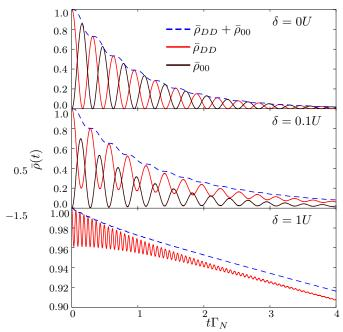


Figure 3. Time evolution of $\bar{\rho}_{DD} + \bar{\rho}_{00}$, $\bar{\rho}_{DD}$ and $\bar{\rho}_{00}$ obtained by the time evolution with the Liouvillian without jumps W_0 when the system is initially prepared in the doubly occupied state for $\delta = 0U$, 0.1U, 1U. Parameters: $\Gamma_N = 0.01U$ and $\Gamma_S = 0.2U$.

in Ref. [28]. The full result for the waiting times $w(\tau)$, $w_{\rm e,o}(\tau)$ and $w_{\rm o,e}(\tau)$ obtained by the inverse Laplace transform of Eq. (4) is shown in Figure 2 for different detunings δ , including intermediate ones. The WTD $w_{\text{o.e}}(\tau)$ always start from zero for $\tau=0$, since after the jump \mathcal{J}_{e} the system is in $|D\rangle$ and any further transport is blocked until the two electrons in the dot are transferred coherently to the superconductor. We notice that, as the detuning increases, the amplitude of the oscillations is suppressed and the frequency of the oscillations is increased. From the discussion above, it is clear that in order to describe the oscillations, it is necessary to include the coherences between the Andreev-bound states. Not including the coherences gives only the exponential behaviour and does not resolve the oscillating terms. This is demonstrated in Figure 2, where we also show $w(\tau)$ and $w_{\text{o,e}}(\tau)$ obtained without the inclusion of the coherences.

In order to understand the features of $w_{\text{o,e}}(\tau)$, we investigated the time evolution of $\bar{\rho}(t) = e^{W_0 t} \rho_D$, that is the evolution of the system without jumps when at t=0, the system is in the doubly occupied state. The quantity $\bar{\rho}(t)$ are the elements of the density matrix under the condition that no jumps have occurred in the time interval t. We use the localised basis for the dot and write $\bar{\rho} = \{\bar{\rho}_{00}, \bar{\rho}_{\uparrow\uparrow}, \bar{\rho}_{\downarrow\downarrow}, \bar{\rho}_{DD}, \bar{\rho}_{D0}, \bar{\rho}_{0D}\}$, with $\bar{\rho}_{\uparrow\uparrow}(t) = \bar{\rho}_{\downarrow\downarrow}(t) = 0$ since no jump has occurred. The time evolution of $\bar{\rho}_{DD}$ and $\bar{\rho}_{00}$ clearly governs the evo-

lution of $w_{\text{o,e}}(\tau)$. Figure 3 shows the time evolution of $\bar{\rho}_{DD} + \bar{\rho}_{00}$, $\bar{\rho}_{DD}$ and $\bar{\rho}_{00}$ for different detunings δ . As the system is initially in the doubly occupied state, we have as initial values $\bar{\rho}_{DD}(t=0) + \bar{\rho}_{00}(t=0) = 1$, $\bar{\rho}_{DD}(t=0) = 1$, and $\bar{\rho}_{00}(t=0) = 0$. All the elements of $\bar{\rho}$ are decaying since the probability of having no jumps decays with time and eventually goes to zero as times goes to infinity [31]. On resonance, the local maxima of $\bar{\rho}_{DD}(t)$ are equal to $\bar{\rho}_{DD}(t) + \bar{\rho}_{00}(t)$ at all times, since the coherent dynamics govern the evolution of $\bar{\rho}$ and the behaviour of the WTDs at all times. This is not the case off resonance in the long-time limit $(t\Gamma_N \gg 1)$, where the coherences are suppressed and the WTDs show only a Poissonian decay, see Eq. (6b).

The waiting time matrix in Laplace space $\hat{W}(z)$ can be used to derive the long-time FCS. In particular, the cumulant generating function is the solution of the equation $\det[e^{i\chi} - \hat{W}(z)] = 0$, that fulfils $z_0(\chi=0) = 0$. We find $z_0 = -\Gamma_N + \frac{\sqrt{\Gamma_N^2 - \delta^2 - \Gamma_S^2 + \sqrt{\left(\delta^2 + \Gamma_N^2 + \Gamma_S^2\right)^2 + 4(e^{-2i\chi} - 1)\Gamma_N^2 \Gamma_S^2}}{\sqrt{2}}$, which reduces in the limit of small Γ_N to the result of Ref. [28] obtained without the inclusion of the coherences

between
$$|\pm\rangle$$
, $z_0 = \Gamma_N \left(\sqrt{\frac{\delta^2 + e^{-2i\chi}\Gamma_S^2}{\delta^2 + \Gamma_S^2}} - 1 \right)$.

We also define the conditional waiting time as

$$w_{C,\xi}(\tau) = \text{Tr}[\mathcal{J}e^{\mathcal{W}_0\tau}\rho_{\xi}],\tag{7}$$

which is the probability distribution for the next jump to happen after the time τ given that the system has been prepared initially in the state $|\xi\rangle$. The conditional waiting time can be used to measure the entries of the waiting-time matrix directly. Since after a jump from the odd sector to the $|\pm\rangle$ sector the system is in the double-occupied state, we have that the conditional waiting time $\hat{w}_{C,|D\rangle}(z)$ is simply $\hat{w}_{C,|D\rangle}(z) = \hat{w}_{\text{o,e}}(z)$. Similarly, we find $\hat{w}_{C,|\sigma\rangle}(z) = \hat{w}_{\text{e,o}}(z)$, with the difference that a single-occupied state has no coherent evolution in time, such that only the next jump changes the system state. The conditional waiting time distribution for the system initially in the empty state is an independent quantity from the entries of the waiting-time matrix and reads

$$\hat{w}_{C,|0\rangle}(z) = \frac{\Gamma_N\left(\left(\Gamma_N+z\right)\left(2z\left(\Gamma_N+z\right)+\Gamma_S^2\right)+2\delta^2z\right)}{\Gamma_N^2\Gamma_S^2+z^2\alpha_2+2z\Gamma_N\alpha_1+4z^3\Gamma_N+z^4}.$$

Figure 4 shows the conditional waiting times for the system being prepared in the empty state $w_{C,|0\rangle}(\tau)$ and the double-occupied state $w_{C,|D\rangle}(\tau)$. Obviously, $w_{C,|D\rangle}(0) = 0$ since the system is in the double-occupied state and transport is blocked, while $w_{C,|0\rangle}(0)$ is at the maximum value since the system is in the empty state and by construction no electron could have tunneled at an earlier time as $\tau = 0$. We also show the curves obtained without inclusion of coherent dynamics.

Finally, we discuss the possibility to measure the WTDs for the system under consideration. The WTDs

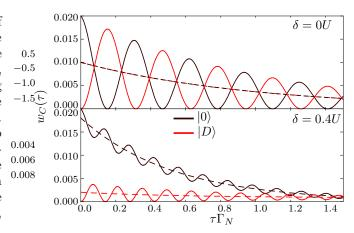


Figure 4. Conditional waiting times $\hat{w}_{C,|0\rangle}(z)$ (system initially empty $|0\rangle$) and $\hat{w}_{C,|D\rangle}(z)$ (system initially double occupied $|D\rangle$) for $\delta=0U$ and $\delta=0.4U$ at $\Gamma_N=20\Gamma_S$. The dashed curves are calculated without the inclusion of the coherent dynamics.

for unidirectional transport though a quantum dot can be measured by monitoring the occupation of the dot by means of a charge detector, e.g., a nearby capacitivelycoupled quantum point contact (QPC) [32–39]. In the present system, the situation is slightly more complex as Cooper pairs oscillate coherently back and forth between the dot and the superconducting lead, and a charge detector would decohere these oscillations. The ideal detector to measure the WTDs in this system is a device that measures whether an unpaired spin is present on the dot. As a model, let us assume that the current in the detector is of the form $I_{det} = i_s(n_{\uparrow} + n_{\downarrow} - 2n_{\uparrow}n_{\downarrow})$. The detector current is equal to i_s if the dot is in the single-occupied state, and it vanishes if the dot is in the even-occupation sector. The detector current as a function of time corresponds to a time trace for the jumps \mathcal{J}_{e} and \mathcal{J}_{o} . The distribution of the length of the time intervals with current i_s is the WTD $w_{e,o}(\tau)$; similarly, the distribution of the length of the time intervals with zero current is the WTD $w_{0,e}(\tau)$. Since such a detector is not able to discriminate between the states $|0\rangle$ and $|D\rangle$, it does not introduce decoherence in the coherent tunneling of Cooper pairs. In order to observe the WTD oscillations, their frequency, approximately Γ_S close to resonance, needs to be within the detector bandwidth. If one considers a state-of-the art QPC charge detector, this requirement is fulfilled by choosing $\Gamma_S \approx 100$ kHz [40]. The coupling to the normal lead should be weaker, for example, $\Gamma_N \approx 10 \text{kHz}$; which is within the limit of current experiments [32, 36]. Temperature will need to be larger than Γ_N but otherwise as small as possible to avoid further decoherence (standard cryogenic temperatures in the range of few tens of mK will be adequate). Realistic parameters for a quantum dot in the single-level regime are: single-particle level spacing of order 10 meV and $U\approx 1$ meV.

Conclusion— In this Letter, we have calculated the

WTDs of a single-level quantum dot coupled to one normal and one superconducting lead in the regime of strong coupling to the superconductor. The WTDs reveal features which are directly related to the Andreev-bound states. In particular, we found that the WTDs oscillate with a frequency equal to the Andreev bound state splitting. The amplitude of the oscillation is maximal when the proximity effect is on resonance and probes the pair amplitude in the dot. The time scales associated to the coherent Cooper pair oscillations do not appear in the zero-frequency FCS. The entries of the waiting-time matrix can be measured directly with a device that senses the presence of an unpaired spin in the dot.

Acknowledgements— We acknowledge fruitful discussions with T. Brandes, M. Büttiker, C. Flindt, J. König, and K. Thomas.

- * E-mail: christina.poeltl@vuw.ac.nz
- † E-mail: Michele.Governale@vuw.ac.nz
- [1] Y. M. Blanter and M. Büttiker, Phys. Rep. 336, 1 (2000).
- [2] Yuli V. Nazarov and Y. M. Blanter, Quantum Transport —Introduction to Nanoscience (Cambridge University Press Cambridge, 2009).
- [3] L. S. Levitov and G. B. Lesovik, JETP Lett. 58(3), 230 (1993).
- [4] L. S. Levitov, H. Lee, and G. B. Lesovik, J. Math. Phys. (N.Y.) 37(10), 4845 (1996).
- [5] W. Belzig and Y. V. Nazarov, Phys. Rev. Lett. 87, 067006 (2001).
- [6] D. A. Bagrets and Y. V. Nazarov, Phys. Rev. B 67, 085316 (2003).
- [7] S. Pilgram, A. N. Jordan, E. V. Sukhorukov, and M. Büttiker, Phys. Rev. Lett. 90, 206801 (2003).
- [8] A. Braggio, J. König, and R. Fazio, Phys. Rev. Lett. 96, 026805 (2006).
- [9] G. Schaller and T. Brandes, Phys. Rev. A 78, 022106 (2008).
- [10] C. Emary, D. Marcos, R. Aguado, and T. Brandes, Phys. Rev. B 76, 161404 (2007).
- [11] C. Flindt, T. Novotný, A. Braggio, M. Sassetti, and A.-P. Jauho, Phys. Rev. Lett. 100, 150601 (2008).
- [12] D. Marcos, C. Emary, T. Brandes, and R. Aguado, New J. Phys. 12(12), 123009 (2010).
- [13] D. Marcos, C. Emary, T. Brandes, and R. Aguado, Phys. Rev. B 83, 125426 (2011).
- [14] T. Brandes, Ann. Phys. (Amsterdam) 17(7), 477 (2008).
- [15] S. Welack, M. Esposito, U. Harbola, and S. Mukamel, Phys. Rev. B 77, 195315 (2008).
- [16] S. Welack, S. Mukamel, and Y. Yan, Europhys. Lett. 85(5), 57008 (2009).
- [17] M. Albert, C. Flindt, and M. Büttiker, Phys. Rev. Lett. 107, 086805 (2011).
- [18] M. Albert, G. Haack, C. Flindt, and M. Büttiker, Phys. Rev. Lett. 108, 186806 (2012).
- [19] K. H. Thomas and C. Flindt, Phys. Rev. B 87, 121405(R) (2013).
- [20] S. De Franceschi, L. Kouwenhoven, C. Schönenberger, and W. Wernsdorfer, Nat. Nanotechnol. 1, 703 (2010).

- [21] A. Martín-Rodero and A. Levy Yeyati, Adv. Phys. 60, 899 (2011).
- [22] P.-G. de Gennes and D. Saint-James, Phys. Lett. 4, 151 (1963).
- [23] A. F. Andreev, Zh. Eksp. Teor. Fiz. 46, 1823 (1964) [Sov. Phys. JETP 19, 1228 (1964)].
- [24] J.-D. Pillet, C. Quay, P. Morfin, C. Bena, A. L. Yeyati, and P. Joyez, Nature Phys. 6, 965 (2010).
- [25] T. Dirks, T. L. Hughes, S. Lal, B. Uchoa, Y.-F. Chen, C. Chialvo, P. M. Goldbart, and N. Mason, Nature Phys. 7, 386 (2011).
- [26] M. G. Pala, M. Governale, and J. König, New J. Phys. 9(8), 278 (2007).
- [27] M. Governale, M. G. Pala, and J. König, Phys. Rev. B 77, 134513 (2008).
- [28] A. Braggio, M. Governale, M. G. Pala, and J. König, Solid State Commun. 151(2), 155 (2011).
- [29] A. V. Rozhkov and D. P. Arovas, Phys. Rev. B 62, 6687 (2000).
- [30] H.-P. Breuer, and F. Petruccione, The Theory of Open Quantum Systems (Oxford University Press, Oxford, 2002).
- [31] Technically this is due to the fact that the dynamics of $\bar{\rho}(t)$ is not trace conserving, as it is not the evolution with the full Liouvillian.
- [32] S. Gustavsson, R. Leturcq, B. Simovič, R. Schleser, T. Ihn, P. Studerus, K. Ensslin, D. C. Driscoll, and A. C. Gossard, Phys. Rev. Lett. 96, 076605 (2006).
- [33] C. Fricke, F. Hohls, W. Wegscheider, and R.J. Haug, Phys. Rev. B 76, 155307 (2007).
- [34] T. Fujisawa, T. Hayashi, R. Tomita, and Y. Hirayama, Science 312, 1634 (2006).
- [35] C. Flindt, C. Fricke, F. Hohls, T. Novotný, K. Netočný, T. Brandes, and R.J. Haug, Proc. Natl. Acad. Sci. U.S.A. 106, 10116 (2009).
- [36] S. Gustavsson, R. Leturcq, M. Studer, I. Shorubalko, T. Ihn, K. Ensslin, D. C. Driscoll, A. C. Gossard, Surf. Sci. Rep. 64, 191 (2009).
- [37] T. Choi, T. Ihn, S. Schön, and K. Ensslin, Appl. Phys. Lett. 100, 072110 (2012).
- [38] N. Ubbelohde, C. Fricke, C. Flindt, F. Hohls, and R. J. Haug, Nat. Commun. 3, 612 (2012).
- [39] L.M.K. Vandersypen, J.M. Elzerman, R.N. Schouten, L.H. Willems van Beveren, R. Hanson, and L.P. Kouwenhoven, Appl. Phys. Lett. 85 (19), 4394 (2004).
- [40] In Ref. [38], a QPC-charge detector with a bandwidth of 300 kHz is experimentally demonstrated.

SUPPLEMENTARY INFORMATION

The generalised master equation for a nanostructure tunnel-coupled to a fermonic bath is in general non Markovian [1, 2]. It becomes Markovian when the coupling to the bath $\Gamma_N = 2\pi \sum_k |V_N|^2 \delta(\omega - \varepsilon_{Nk})$ is taken into account in first order in perturbation theory or in the high-bias limit $(\mu \to \pm \infty)$ when electronic transport is unidirectional. Therefore, for the regime considered here, the kernel is Markovian and the generalised master equation is of Linblad form and can be written as

$$\dot{\rho} = \mathcal{W}\rho = -i[H_S, \rho] + \mathcal{D}(\rho), \tag{S.1}$$

where H_S is the system Hamiltonian, $\mathcal{D}(\rho)$ the Lindblad dissipator and we have set $\hbar = 1$. For the system under consideration, we have $H_S = H_{\text{eff}}$ and in the high bias limit $(\mu \to \infty)$ the dissipator reads

$$\mathcal{D}(\rho) = \sum_{\sigma} \Gamma_N \left(e^{-i\chi} d_{\sigma}^{\dagger} \rho d_{\sigma} - \frac{1}{2} (\rho d_{\sigma} d_{\sigma}^{\dagger} + d_{\sigma} d_{\sigma}^{\dagger} \rho) \right), \tag{S.2}$$

where we have introduced the counting field χ that counts electrons tunneling out of the normal lead. The first part of the dissipator describes a measured change in the number of particles of the normal lead, i.e. a jump event. The second part describes dissipation of the system due to the coupling to the normal lead without jumps. The kernel is then rewritten as $W(\chi) = W_0 + e^{-i\chi} \mathcal{J}$, where \mathcal{J} is the jump operator. We separate the jump operator $\mathcal{J} = \mathcal{J}_e + \mathcal{J}_o$, into a part \mathcal{J}_e describing jumps to the the Andreev-bound states (even) sector and a part \mathcal{J}_o describing jumps to the single-occupied (odd) sector. To make this separation we introduce a different counting field for each type of jump and we rewrite the kernel as

$$W(\chi_e, \chi_o) = W_0 + e^{-i\chi_e} \mathcal{J}_e + e^{-i\chi_o} \mathcal{J}_o.$$
 (S.3)

The kernel takes a simple form in the basis $\{\rho_{00}, \rho_{\uparrow\uparrow}, \rho_{\downarrow\downarrow}, \rho_{DD}, \rho_{D0}, \rho_{0D}\}$, where $\rho_{\xi'\xi} = \langle \xi' | \rho | \xi \rangle$ and the states $|\xi\rangle$ and $|\xi'\rangle$ belong to the localised dot basis $\{|0\rangle, |\uparrow\rangle, |\downarrow\rangle, |D\rangle\}$. With this choice of basis in Liouville space, the kernel reads

$$\mathcal{W}(\chi_o, \chi_e) = \begin{pmatrix}
-2\Gamma_N & 0 & 0 & 0 & \frac{i\Gamma_S}{2} & -\frac{i\Gamma_S}{2} \\
\Gamma_N e^{-i\chi_o} & -\Gamma_N & 0 & 0 & 0 & 0 \\
\Gamma_N e^{-i\chi_o} & 0 & -\Gamma_N & 0 & 0 & 0 \\
0 & \Gamma_N e^{-i\chi_e} & \Gamma_N e^{-i\chi_e} & 0 & -\frac{i\Gamma_S}{2} & \frac{i\Gamma_S}{2} \\
\frac{i\Gamma_S}{2} & 0 & 0 & -\frac{i\Gamma_S}{2} & -i\delta - \Gamma_N & 0 \\
-\frac{i\Gamma_S}{2} & 0 & 0 & \frac{i\Gamma_S}{2} & 0 & i\delta - \Gamma_N
\end{pmatrix} .$$
(S.4)

From Eq (S.4), W_0 and the jump operators \mathcal{J}_e and \mathcal{J}_o can be read off.

For the sake of completeness we also give the expression for the kernel in the basis of the eigenstates of H_{eff} : $\{|\uparrow\rangle, |\downarrow\rangle, |+\rangle|-\rangle\}$. Using the basis $\{\rho_{\uparrow\uparrow}, \rho_{\downarrow\downarrow}, \rho_{--}, \rho_{++}, \rho_{-+}, \rho_{+-}\}$ in Liouville space, we obtain

$$\mathcal{W}(\chi_{o},\chi_{e}) = \begin{pmatrix} -\Gamma_{N} & 0 & \frac{\Gamma_{N}(\delta+2\varepsilon_{A})}{4\varepsilon_{A}}e^{-i\chi_{o}} & -\frac{\Gamma_{N}(\delta-2\varepsilon_{A})}{4\varepsilon_{A}}e^{-i\chi_{o}} & \frac{\Gamma_{N}\Gamma_{S}}{4\varepsilon_{A}}e^{-i\chi_{o}} \\ 0 & -\Gamma_{N} & \frac{\Gamma_{N}(\delta+2\varepsilon_{A})}{4\varepsilon_{A}}e^{-i\chi_{o}} & -\frac{\Gamma_{N}(\delta-2\varepsilon_{A})}{4\varepsilon_{A}}e^{-i\chi_{o}} & \frac{\Gamma_{N}\Gamma_{S}}{4\varepsilon_{A}}e^{-i\chi_{o}} \\ -\frac{\Gamma_{N}(\delta-2\varepsilon_{A})}{4\varepsilon_{A}}e^{-i\chi_{e}} & -\frac{\Gamma_{N}(\delta-2\varepsilon_{A})}{4\varepsilon_{A}}e^{-i\chi_{e}} & -\frac{\Gamma_{N}(\delta+2\varepsilon_{A})}{2\varepsilon_{A}} & 0 & -\frac{\Gamma_{N}\Gamma_{S}}{4\varepsilon_{A}}e^{-i\chi_{o}} \\ \frac{\Gamma_{N}(\delta+2\varepsilon_{A})}{4\varepsilon_{A}}e^{-i\chi_{e}} & \frac{\Gamma_{N}(\delta+2\varepsilon_{A})}{4\varepsilon_{A}}e^{-i\chi_{e}} & 0 & \frac{1}{2}\Gamma_{N}\left(\frac{\delta}{\varepsilon_{A}}-2\right) & -\frac{\Gamma_{N}\Gamma_{S}}{4\varepsilon_{A}} & -\frac{\Gamma_{N}\Gamma_{S}}{4\varepsilon_{A}} \\ -\frac{\Gamma_{N}\Gamma_{S}}{4\varepsilon_{A}}e^{-i\chi_{e}} & -\frac{\Gamma_{N}\Gamma_{S}}{4\varepsilon_{A}}e^{-i\chi_{e}} & -\frac{\Gamma_{N}\Gamma_{S}}{4\varepsilon_{A}} & -\frac{\Gamma_{N}\Gamma_{S}}{4\varepsilon_{A}} & 2i\varepsilon_{A}-\Gamma_{N} & 0 \\ -\frac{\Gamma_{N}\Gamma_{S}}{4\varepsilon_{A}}e^{-i\chi_{e}} & -\frac{\Gamma_{N}\Gamma_{S}}{4\varepsilon_{A}}e^{-i\chi_{e}} & -\frac{\Gamma_{N}\Gamma_{S}}{4\varepsilon_{A}} & -\frac{\Gamma_{N}\Gamma_{S}}{4\varepsilon_{A}} & 0 & -\Gamma_{N}-2i\varepsilon_{A} \end{pmatrix}$$

$$(S.5)$$

This representation of the kernel can also be easily obtained by means of a diagrammatic real-time expansion [3].

^{*} E-mail: christina.poeltl@vuw.ac.nz

[†] E-mail: Michele.Governale@vuw.ac.nz

^[1] H.-P. Breuer and F. Petruccione, The theory of open quantum systems (Oxford University Press, 2002).

^[2] A. Braggio, J. König, and R. Fazio, Phys. Rev. Lett. 96, 026805 (2006).

^[3] D. Futterer, J. Swiebodzinski, M. Governale, and J. König, Phys. Rev. B 87, 014509 (2013).