Experimental Neutron-Induced Fission Fragment Mass Yields of ²³²Th and ²³⁸U at Energies from 10 to 33 MeV

V.D. Simutkin,^{1,*} S. Pomp,¹ J. Blomgren,¹ M. Österlund,¹ R. Bevilacqua,¹ P. Andersson,¹ I.V.

Ryzhov,² G.A. Tutin,² S.G. Yavshits,² L.A. Vaishnene,³ M.S. Onegin,³ J.P. Meulders,⁴ and R. Prieels⁴

¹Division of Applied Nuclear Physics, Department of Physics and Astronomy,

Uppsala University, Box 516, SE-751 20 Uppsala, Sweden

²Khlopin Radium Institute, 2nd Murinski pr. 28, 194021, St. Petersburg, Russia

³Petersburg Nuclear Physics Institute of Russian Academy of Science, 188350, Gatchina, Leningrad district, Russia

⁴FNRS and Institute of Nuclear Physics, Université catholique de Louvain, B-1348 Louvain-la-Neuve, Belgium

(Dated: October 31, 2018)

Development of nuclear energy applications requires data for neutron-induced reactions for actinides in a wide neutron energy range. Here we describe measurements of pre-neutron emission fission fragment mass yields of 232 Th and 238 U at incident neutron energies from 10 to 33 MeV. The measurements were done at the quasi-monoenergetic neutron beam of the Louvain-la-Neuve cyclotron facility CYCLONE; a multi-section twin Frisch-gridded ionization chamber was used to detect fission fragments. For the peak neutron energies at 33, 45 and 60 MeV, the details of the data analysis and the experimental results have been published before and in this work we present data analysis in the low-energy tail of the neutron energy spectra. The preliminary measurement results are compared with available experimental data and theoretical predictions.

I. INTRODUCTION

Emerging nuclear energy applications and nuclear theory require nuclear data on neutron-induced reactions at energies higher than thermal. However, the data on fission fragment mass yields are scarce at neutronenergies above 10 MeV. We have measured neutroninduced fission fragment mass yields of 232 Th and 238 U at the Louvain-la-Neuve neutron beam facility at quasimonoenergetic neutron beams with the peak energies 33, 45, and 60 MeV. The incident neutron energy spectrum consisted of a high-energy peak produced by the 7 Li(p,n)⁷Be reaction and a low-energy tail containing about 50% of all produced neutrons. The measurements results for the peak energies have been published in the Ref. [1]; here we present results from 10 to 33 MeV extracted from the low-energy tail.

II. INSTRUMENT AND METHOD

Comprehensive information about the experiment can be found in Ref. [1] so only a brief overview is given here. A multi-section Frisch-gridded ionization chamber has been used to detect fission fragments and to measure their kinetic energies. The double kinetic energy (2E) method was used to extract fission fragment mass yields. To determine the energy of a non-peak incident neutrons induced fission, we used the time-of-flight (TOF) difference between them and the peak neutrons. Due to a periodic structure of the cyclotron proton beam, experimental fission fragment mass yields suffer from the contribution of low-energy neutrons (up to 10%) from the previous proton bursts. Wrap-around neutron-induced fission fragment mass distributions were calculated with the PYF code(Ref. [2]) at energies above 5 MeV and with the GEF code(Ref. [3]) at energies below 5 MeV.

III. RESULTS

A. EXPERIMENTAL NEUTRON-INDUCED FISSION FRAGMENT MASS YIELDS

To select the intervals of incident neutron energy, we took into consideration the uncertainty $\sigma_{tof}=3$ ns of the incident neutron time-of-flight measurement as well as the incident neutron energy upper and lower limits set by the peak energy of the incident neutron energy spectrum and the cyclotron RF respectively. Incident neutron energy intervals 9-11 MeV, 11-14 MeV, 14-19 MeV, 19-26 MeV, and 26-40 MeV were used for the data analysis. The interval 26-40 MeV with the average energy 33 MeV has also been used for the consistency check of our data

^{*} Corresponding author: vasily.simutkin@physics.uu.se

analysis procedure by comparison with the high-energy peak data at 33 MeV. The measurement results for intervals 9-11 MeV, 14-19 MeV, and 26-40 MeV are shown in Figs. 1 and 2.

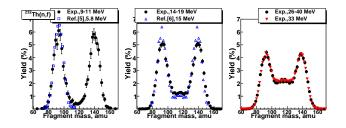


FIG. 1. Experimental pre-neutron emission fission fragment mass yields of ²³²Th for the incident neutron energy intervals 9-11 MeV, 14-19 MeV, and 26-40 MeV (from left to right). The measured results are shown with full symbols, and available experimental data with open symbols. The result for the interval 26-40 MeV is also compared with the measurement result for the high-energy peak at 33 MeV.

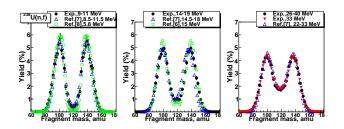


FIG. 2. Experimental pre-neutron emission fission fragment mass yields of 238 U for the incident neutron energy intervals 9-11 MeV, 14-19 MeV, and 26-40 MeV (from left to right). The measured results are shown with full symbols, and available experimental data with open symbols. The result for the interval 26-40 MeV is also compared with the measurement result for the high-energy peak at 33 MeV.

B. SYMMETRIC FISSION PROBABILITY

To parametrize the experimental results, we fitted experimental total kinetic energy-fragment (TKE) vice mass (A) yields Y(A, TKE) with a model function as in Ref. [4]. The fitting results projected on the fragment mass plane are shown in Figs. 3 and 4 in comparison with the measured results.

As one can see from Figs. 1 and 2, symmetric fission probability with the incident neutron energy of 232 Th and 238 U is increased with the incident neutron energy. To quantify this increase, we calculated the contribution of the superlong (SL) mode into Y(A,TKE) yields for each energy interval as well as for high-energy peak neutron energies 33, 45, and 60 MeV. The extracted probability P_{SL} of the SL-mode as a function of the incident neutron energy is shown in Fig 5.

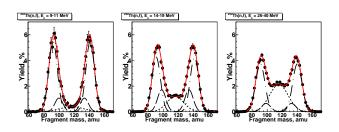


FIG. 3. Fitted experimental pre-neutron emission fission fragment mass yields of 232 Th for the incident neutron energy intervals 9-11, 14-19, and 26-40 MeV (from left to right). Symbols are used for the experimental results, and solid line for the fit. The contributions of different modes are shown with the dash-dash line for the STI mode, the dash-dot line for the STII mode, and the dot-dot line for the SL mode.

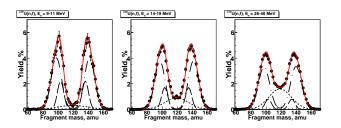


FIG. 4. Fitted experimental pre-neutron emission fission fragment mass yields of 238 U for the incident neutron energy intervals 9-11, 14-19, and 26-40 MeV (from left to right). Symbols are used for the experimental results, and solid line for the fit. The contributions of different modes are shown with the dash-dash line for the STI mode, the dash-dot line for the STII mode, and the dot-dot line for the SL mode.

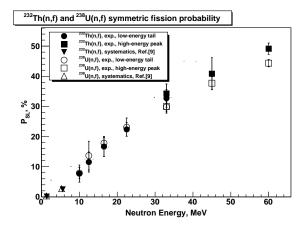


FIG. 5. Symmetric fission probability P_{SL} of ²³²Th and ²³⁸U as a function of the incident neutron energy. The average energy is used for the incident neutron energy intervals. Results for ²³²Th are shown with open symbols, and results for ²³⁸U with full symbols. Circles are used for the low-energy tail data, squares for the high-energy peak data, and triangles for the systematics from Ref. [9].

C. COMPARISON WITH MODEL CALCULATIONS

We have also compared our experimental results with model calculations done with the nuclear codes TALYS 1.4 (Ref. [10]) and GEF 2012/2.4. The calculated fragment mass yields are shown in Figs 6 and 7 as well as the measurement results.

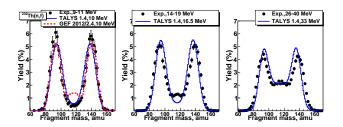


FIG. 6. Experimental pre-neutron emission fission fragment mass yields of 232 Th for the incident neutron energy intervals 9-11, 14-19, and 26-40 MeV (from left to right) in comparison with the TALYS 1.4 (solid line) and GEF 2012/2.4 (dashed line) calculation results.

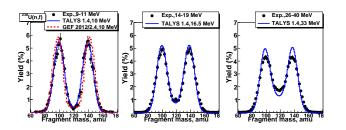


FIG. 7. Experimental pre-neutron emission fission fragment mass yields of 238 U for the incident neutron energy intervals 9-11, 14-19, and 26-40 MeV (from left to right) in comparison with the TALYS 1.4 (solid line) and GEF 2012/2.4 (dotted line) calculation results.

IV. DISCUSSION

The experimental results agree reasonably well with the available experimental results for both 232 Th and 238 U. However, as we can see in Fig. 2, the compared data for 238 U data from Ref. [7] have been measured for the energy interval 22-33 MeV and the average energy 27.5 MeV whereas our data for the energy interval 26-40 MeV and the average energy 33 MeV. The seeming agreement indicates that symmetric fission probability values of 238 U are higher in the work [7] than in our experiment at the same incident neutron energy. This trend was discussed in more detail in Ref. [1].

For the consistency check of the data analysis procedure, we have compared low-energy tail experimental results for the 26-40 MeV energy interval with the highenergy peak data at 33 MeV. As shown in Figs.1 and 2, the agreement is very good for both 232 Th and 238 U which validates the applicability of the method. The results of the fitting of the Y(A,TKE) yields (Fig. 5) also confirm that.

Agreement with the nuclear code TALYS 1.4 is good for 238 U for the 9-11 MeV and 14-19 MeV neutron energy intervals and worse for the 26-40 MeV interval. In the case of 232 Th the agreement is satisfactory for the 9-11 MeV and 26-40 MeV intervals. However, our data and the calculated yields for 232 Th systematically disagree in the position of the heavy fragment mass peak. The agreement with the GEF 2012/2.4 code is better for 238 U for the 9-11 MeV interval than in case of 232 Th. The code GEF 2012/2.4, however, does not take into consideration multi-chance fission and is intended for use at energies below 5 MeV. Also, one has to keep in mind that our data have not been corrected for mass resolution which may modify peak-to-valley ratio of the fragment mass yields.

V. ACKNOWLEDGEMENT

This work was supported in part by the International Science and Technology Center (project 3192) and the European Commission within the Sixth Framework Programme through I3-EURONS (contract no. RII3-CT-2004-506065).

- I.V. Ryzhov, S.G. Yavshits, G.A. Tutin *et al.*, Physical Review C 83, 054603 (2011).
- [2] D.M. Gorodisskiy *et al.*, ANNALS OF NUCLEAR ENERGY 35(2), 238 (2008)
- [3] K.-H. Schmidt, B. Jurado JEFF/DOC REPORT, **1423**) (2012)
- [4] S. Oberstedt, F.-J. Hambsch, F. Vivès NUCLEAR PHYSICS A 644, 289 (1998)
- [5] A.I. Sergachev, V.G. Vorobèva, B.D. Kuzminov et al., YADERNAYA FIZIKA 7(4), 778 (1968)
- [6] F. Gönnenwein, E. Pfeiffer, ZEITSCHRIFT FÜR PHYSIK 207(3), 209 (1967).
- [7] C.M. Zöller, TH Darmstadt, PhD Thesis (1995)
- [8] F. Vivès, F.-J. Hambsch, H. Bax, S. Oberstedt, NUCLEAR PHYSICS A 662, 63 (2000)
- [9] U. Brosa, H.-H. Knitter, Tie-shuan Fan *et al.*, PHYSICAL REVIEW C **59(2)**, 767 (1999)
- [10] A. Koning, S. Hilaire, M. Dujvestijn, PROCEEDINGS OF THE INTERNATIONAL CONFERENCE ON NUCLEAR DATA FOR SCIENCE AND TECHNOLOGY, NICE, 211 (2008)