Velocity-Field Theory, Boltzmann's Transport Equation, Geometry and Emergent Time

Shoichi Ichinose *

June 11, 2021

Laboratory of Physics, School of Food and Nutritional Sciences, University of Shizuoka, Yada 52-1, Shizuoka 422-8526, Japan

Abstract

Boltzmann equation describes the time development of the velocity distribution in the continuum fluid matter. We formulate the equation using the field theory where the *velocity-field* plays the central role. The properties of the fluid matter (fluid particles) appear as the density and the viscosity. *Statistical fluctuation* is examined, and is clearly discriminated from the quantum effect. The time variable is *emer*gently introduced through the computational process step. Besides the ordinary potential, the general velocity potential is introduced. The collision term, for the Higgs-type velocity potential, is explicitly obtained and the (statistical) fluctuation is closely explained. The system is generally *non-equilibrium*. The present field theory model does not conserve energy and is an open-system model. One dimensional Navier-Stokes equation, i.e., Burgers equation, appears. In the latter part of the text, we present a way to directly define the distribution function by use of the geometry, appearing in the energy expression, and Feynman's path-integral.

Key Words : Boltzmann equation; velocity field theory; statistical fluctuation; computational step number; open system; geometry.

^{*}E-mail: ichinose@u-shizuoka-ken.ac.jp

1 Introduction

Boltzmann equation was introduced to explain the second law of the thermodynamics in the dynamical way, in 1872, by Boltzmann. We considers the (visco-elastic) fluid matter and examine the dynamical behavior using the velocity-field theory. The scale size we consider is far bigger than the atomic scale (~ 10^{-10} m) and is smaller than or nearly equal to the optical microscope scale (~ 10^{-6} m). The equation describes the temporal development of the distribution function $f(t, \mathbf{x}, \mathbf{v})$ which shows the probability of a fluid-molecule (particle) having the velocity \mathbf{v} at the space \mathbf{x} and time t.

We reformulate the Boltzmann equation using the field theory of the velocity field $\mathbf{u}(\mathbf{x}, 't')$. Basically it is based on the minimal energy principle. We do not introduce time t. Instead of t, we use the computational step number n. The system we consider consists of the huge number of fluid-particles (molecules) and the physical quantities, such as energy and entropy, are the statistically-averaged ones. It is not obtained by the deterministic way like the classical (Newton) mechanics. We introduce the statistical ensemble by using the well-established field-theory method, the background-field method[6, 7]. Renormalization phenomenon occurs not from the quantum effect but from the statistical fluctuation due to the inevitable uncertainty caused by 1) the step-wise (discrete-time) formulation and 2) the continuum formulation for the space (of the real matter world).

After the development of the string and D-brane theories [8, 9], one general relation, between the 4-dimensional (4D) conformal theories and the 5D gravitational theories, was proposed. The 5D gravitational theories are asymptotically $AdS_5[10, 11, 12]$. The proposal claims the quantum behavior of the 4D theories is obtainable by the classical analysis of the 5D gravitational ones. The development along the extra axis can be regarded as the renormalization flow. This approach (called AdS/CFT) has been providing non-perturbative studies in several branches: quark-gluon plasma physics, heavy-ion collisions, non-equilibrium statistical mechanics, superconductivity, superfluidity [13, 14]. Especially, as the most relevant to the present work, the connection with the hydrodynamics is important [15]. When a black hole is given a perturbation, the effect decays as the relaxation phenomenon. The transport coefficients, such as viscosities, speed of sound, thermal conductivity, are important physical quantities.

The dissipative system we consider is characterized by the dissipation of energy (heat). Even for the particle classical (Newton) mechanics, the notion of energy is somewhat obscure when the dissipation occurs. We consider the movement of a particle under the influence of the friction force, F_{friction} . The emergent energy, $E(x(t), \dot{x}(t))$, during the period $[t_1, t_2]$ can not be written as the following form.

$$\int_{x_1}^{x_2} F_{\text{friction}} \, dx = \left[E(x(t), \dot{x}(t)) \right]_{t_1}^{t_2} = E|_{t_2} - E|_{t_1} \, , \, x_1 = x(t_1) \, , \, x_2 = x(t_2) \, , \, (1)$$

where x(t) is the orbit (path) of the particle. It depends on the path (or orbit) itself. It cannot be written as the form of difference between some quantity (E(t)) at time t_1 and t_2 . In this situation, we realize the time itself should be re-considered when the dissipation occurs. Owing to Einstein's idea of "space-time democracy", we have stuck to the standpoint that space and time should be treated on the equal footing. We present here the *step-wise* approach to the time-development.

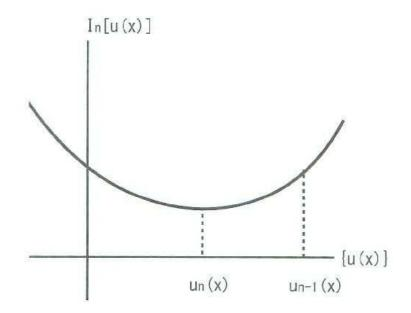
We do not use time variable. Instead we use the computational-process step number n. Hence the *increasing* of the number n is identified as the *time* development. The connection between step n and step n - 1 is determined by the *minimal energy principle*. In this sense, time is "emergent" from the minimal energy principle. The direction of flow (arrow of time) is built in from the beginning. ¹ The usefulness of the step number approach (discrete Morse flow method) is shown in the text. The step-wise treatment makes the 'time' direction manipulation more skillful and fruitful.

In the latter part of this paper, an approach to the statistically- averaging procedure , based on the *geometry* of the mechanical dynamics, is presented.

The content is described as follows. The step-wise dynamical equation is presented in Sec.2. We start with the n-th step energy functional. By regarding n steps as the time t_n , we derive Burgers equation (1 dim Navier-Stokes equation). In Sec.3, the orbit (path) of the fluid particle is explained in this step-wise formalism. The total energy and the energy rate are also explained. The statistical fluctuation is closely explained in Sec.4. Especially the difference from the quantum effect is stressed. Using the path-integral, we take into account the fluctuation effect. Owing to the present velocityfield formalism, we can obtain Boltzmann's equation, as described in Sec.5, up to the collision term. This step-wise approach is applied to the mechanical system in Sec.6. We take a simple dissipative model: the harmonic oscillator with friction. The trajectory is solved in the step-wise way. We find the total energy changes as the step proceeds. From the n-step energy expression we can extract the geometrical structure (the metric) of the trajectory. The metric is used, in Sec.7, to define the *statistical ensemble* of the system of N viscous particles in one space dimension. We propose some models using the geometrically-basic quantities: the length and the area. Conclusion is given in Sec.8. Some appendices are provided to supplement the text. App.A

¹ For a recent review on the nature of time, see ref. [1].

Figure 1: The energy functional $I_n[u(x)]$, (2), of the velocity-field u(x).



treats (1+3) dimensional field theory in this step-wise formalism. App.B is the calculation of the statistical fluctuation effect and it supplements Sec.4. A few simulation results of the frictional harmonic oscillator (Sec.6) are shown in App.C. An additional mechanical model (Spring-Block model) is described with the calculation result in App.D.

2 Emergent Time and Diffusion (Heat) Equation

We consider 1 dimensional viscous fluid , and the velocity field $\{u(x); -\infty < x < \infty\}$ describes the velocity distribution in the 1 dim space. Let us take the following energy functional[2, 3] of the velocity-field u(x),

$$I_n[u(x); u_{n-1}(x), \sigma_{n-1}(x), \tilde{\rho}_{n-1}(x)] = \int dx \{ \frac{\sigma_{n-1}}{2\tilde{\rho}_{n-1}} (\frac{du}{dx})^2 + V(u) + u \frac{dV^1(x)}{dx} + \frac{1}{2h} (u - u_{n-1})^2 \} + I_n^0, \quad V(u) = \frac{m^2}{2} u^2 + \frac{\lambda}{4!} u^4, \\ n = 1, 2, \cdots, \quad u = u(x), \quad u_{n-1} = u_{n-1}(x), \quad \sigma_{n-1} = \sigma_{n-1}(x), \quad \tilde{\rho}_{n-1} = \tilde{\rho}_{n-1}(x), \quad (2)$$

where $u_{n-1}(x)$, $\tilde{\rho}_{n-1}(x)$ and $\sigma_{n-1}(x)$ are the step (n-1) distributions of the velocity, the mass-density and the viscosity respectively. ² u(x) is the general velocity-distribution and becomes $u_n(x)$ by the minimal energy principle. I_n^0 is a 'constant' term which is independent of u(x). Later we will fix it(eq.(23)). m^2 is a parameter with the dimension of the mass density: (the mass of the fluid-particle)/ 2l. The quantity I_n , (2), has the physical dimension of the energy. The velocity potential V(u) has the mass term and the 4-body interaction term. ³ $V^1(x)$ is the (ordinary) position-dependent potential. ⁴ $\frac{dV^1(x)}{dx}$ is the external source (force) in this velocity-field theory. h is a constant which can be regarded as the time-separation for one step. $u_{n-1}(x)$, $\sigma_{n-1}(x)$ and $\tilde{\rho}_{n-1}(x)$ are given distributions at the (n-1)-th step evaluation. The n-th step velocity field $u_n(x)$ is given by the minimal principle of the n-th energy functional $I_n(u)$: $\delta I_n/\delta u(x) = 0$ at $u(x) = u_n(x)$. This approach is called "discrete Morse flows method" [2, 3, 4].

We may restrict the space region as $-l \leq x \leq l$. ⁵ The variation equation $\delta I_n(u) = 0(u(x) \to u(x) + \delta u(x))$ gives

$$\frac{1}{h}(u_n(x) - u_{n-1}(x)) = \frac{d}{dx} \left(\frac{\sigma_{n-1}}{\tilde{\rho}_{n-1}} \frac{du_n}{dx} \right) - \frac{\delta V(u_n)}{\delta u_n} - \frac{dV^1(x)}{dx} \quad ,$$
$$\frac{\sigma_{n-1}}{\tilde{\rho}_{n-1}} \frac{du_n}{dx} \bigg|_{x=-l,l} = 0, \qquad \frac{\delta V(u)}{\delta u} = m^2 u + \frac{\lambda}{3!} u^3 \quad , \qquad (4)$$

where we have replaced the *minimal solution* by u_n . From this definition of

² The 'time'-development term $\mathcal{W}_n(u)$ is generally written as

$$I_n[u(x)] = \int dx \{ \frac{\sigma_{n-1}}{2\tilde{\rho}_{n-1}} (\frac{du}{dx})^2 + V(u) + u \frac{dV^1(x)}{dx} + \mathcal{W}_n(u) \} + I_n^0 \quad ,$$

where $\mathcal{W}_n(u) = \frac{1}{2h} (u - u_{n-1})^2 \quad \text{or} \quad \frac{1}{2h^2} (u - 2u_{n-1} + u_{n-2})^2 \quad .$ (3)

The latter case can be treated in the same way and is given in App.A. Besides the velocity field u(x), the fluid matter density field $\tilde{\rho}(x)$ and the viscosity field $\sigma(x)$ generally appears.

We list the physical dimensions of various quantities. [x]=[l]=L, [u]=L/T, [h]=L/M, $[m^2]=M/L$, $[\lambda]=MT^2/L^3$, $[\sigma]=M^2$, $[\tilde{\rho}]=M/L$, $[I_n]=ML^2T^{-2}$, $[V]=MLT^{-2}$, $[V^1]=MLT^{-1}$. Furthermore we have, $[\sqrt{\lambda\sigma}]=(M/L)^{3/2}T$, $[\sqrt{h^3\lambda\sigma}]=[m^{-3}\sqrt{\lambda\sigma}]=[h\sqrt{\lambda\sigma}/m]=T$. We use the convention: M mass, L length, T time.

³ Generally V(u) is chosen for problem by problem. The form of V(u) (2) is later, in this text, restricted by the renormalizability condition (Sec.4) and this step-flow formulation of the velocity-field theory (Sec.5). In the present paper, we take Higgs potential: $m^2 < 0$, $\lambda > 0$. As for the coupling parameters, generally, the 2-body and 4-body couplings depend on n: $(m^2)_{n-1}$ and λ_{n-1} . Here we consider the simple case, the couplings do not depend on n ('time'-independent). See the explanation after eq.(52).

⁴ As an example, the gravitational weight force is given by $V^1(x) = gx$.

⁵ For the periodic case, u(x) = u(x+2l), $\sigma(x) = \sigma(x+2l)$, $\tilde{\rho}(x) = \tilde{\rho}(x+2l)$ are taken. In the text, we consider the general case. $u_n(x)$, we have the relation:

$$I_n[u_n] \leq I_n[u_{n-1}] \quad . \tag{5}$$

See Fig.1. From the ordinary (continuous time) experience, we expect $I_n[u_n] \leq I_{n-1}[u_{n-1}]$. This relation does not hold. Because $I_n[u_n]$ is the n-step energy of the system, this situation makes the energy calculation more tractable.

The eq. (4) describes the n-th step velocity field $u_n(x)$ in terms of $u_{n-1}(x)$ and vice versa. Hence it can be used for the *computer simulation*.⁶

We here introduce the *discrete time* variable t_n as the step number n of u_n .

$$t_n = nh = n\tau_0 \times \left(\frac{h}{\tau_0}\right) \quad , \quad \tau_0 \equiv h\sqrt{\lambda\sigma_0}/|m| \quad , \quad n = 1, \ 2, \ \cdots$$
$$t_0 \equiv 0 \quad , \qquad (6)$$

where σ_0 (> 0) is the representative value (constant) of the system viscosity and τ_0 is the time unit.⁷ It is useful to define the following quantity A.

$$A \equiv \sqrt{\lambda \sigma_0} / |m| \quad , \quad [A] = \text{TM/L}$$

$$\tilde{t}_n \equiv A \cdot t_n = n\tau_0 \quad , \quad \tau_0 = A \cdot h \quad , \quad [\tilde{t}_n] = [\tau_0] = \text{T} \quad .$$
(7)

The eq.(4) is, in terms of the 'renewed' field u(x,t), expressed as

$$\frac{1}{h}(u(x,t_{n-1}+h)-u(x,t_{n-1})) = \frac{\partial}{\partial x}\left(\frac{\sigma(x,t_{n-1})}{\tilde{\rho}(x,t_{n-1})}\frac{\partial u(x,t_n)}{\partial x}\right) - \frac{\delta V(u(x,t_n))}{\delta u(x,t_n)} - \frac{\partial V^1(x)}{\partial x} \quad , \tag{8}$$

where we use $u(x, t_n) \equiv u_n(x), t_n = t_{n-1} + h$. As $h \rightarrow 0$, we obtain

$$\frac{\partial u(x,t)}{\partial t} = \frac{\partial}{\partial x} \left(\frac{\sigma(x,t)}{\tilde{\rho}(x,t)} \frac{\partial u(x,t)}{\partial x} \right) - \frac{\delta V(u(x,t))}{\delta u(x,t)} - \frac{\partial V^{1}(x)}{\partial x} \quad , \tag{9}$$

where we have replaced both t_n and t_{n-1} by t. This is, when $\sigma/\tilde{\rho}=\text{const}$, 1 dim *diffusion* equation with the potential V(u).

 $^{^{6}}$ The lattice Boltzmann method[5] is the most suitable one.

⁷ Note $[\tau_0]=T$. See the footnote of eq.(2). Generally the time t_n can be introduced by $t_n = f(n)h$ where f(n) is a function of n. The form of f(n) defines the time coordinate. The change of the form is the transformation of the time coordinate. The simple one is f(n) = an + b. In the text f(n) = n is taken. If we take f(n) = -n, the time flow is introduced in the inverse way.

We remind that the variational principle for the n-step energy functional $I_n[u(x)]$ (2), $\delta I_n = I_n[u + \delta u] - I_n[u] = 0$, gives $u_n(x)$ for the given $u_{n-1}(x), \sigma_{n-1}(x)$ and $\tilde{\rho}_{n-1}(x)$. We regard the increase of the step number as the *time development*. ⁸ Taking into account the fact that, at the (n-1)th-step, the matter-particle at the point x flows at the speed of $u_{n-1}(x)$, the energy functional I_n , (2), should be replaced by the following one[2, 3].

$$\tilde{I}_{n}[u(x)] = \int dx \{ \frac{\sigma_{n-1}}{2\tilde{\rho}_{n-1}} (\frac{du}{dx})^{2} + V(u) + u \frac{dV^{1}(x)}{dx} + \frac{1}{2h} (u(x + Ah \ u_{n-1}) - u_{n-1})^{2} \} + \tilde{I}_{n}^{0} ,$$

$$V(u) = \frac{m^{2}}{2} u^{2} + \frac{\lambda}{4!} u^{4}, \quad n = 1, 2, \cdots ,$$

$$u = u(x) , \ u_{n-1} = u_{n-1}(x) , \ \sigma_{n-1} = \sigma_{n-1}(x) , \ \tilde{\rho}_{n-1} = \tilde{\rho}_{n-1}(x) .$$
(10)

Note that $u(x) - u_{n-1}(x)$ in eq.(2) is replaced by $u(x + Ah \ u_{n-1}(x)) - u_{n-1}(x)$. ($\tau_0 = Ah$ is the time difference between 1 step.) For the simple case of no potential, V = 0, and no external force, $\frac{dV^1}{dx} = 0$,

$$J_n[u(x)] = \int dx \{ \frac{\sigma_{n-1}}{2\tilde{\rho}_{n-1}} (\frac{du}{dx})^2 + \frac{1}{2h} (u(x + Ah \ u_{n-1}(x)) - u_{n-1}(x))^2 \} + ' \operatorname{const'}_{,(11)}$$

The above functional is equivalent to $I_n[u(x)]$ with the potential.

$$V(u) = A(u(x) - u_{n-1}(x))u_{n-1}(x)\frac{du(x)}{dx} + O(h) \quad .$$
(12)

where we consider the case of *sufficiently-small h*. Eq.(4) gives us the following equation as the minimal equation for $J_n[u] : \delta J_n[u] = 0^{-9}$

$$\frac{1}{h}(u_n(x) - u_{n-1}(x)) = \frac{d}{dx} X[u_n(x), u_{n-1}(x)] - A \ u_{n-1}(x) \frac{du_n(x)}{dx} ,$$

$$X[u_n(x), u_{n-1}(x)]|_{x=-l,l} = 0 ,$$

$$X[u_n(x), u_{n-1}(x)] = A(u_n(x) - u_{n-1}(x))u_{n-1}(x) + \frac{\sigma_{n-1}}{\tilde{\rho}_{n-1}} \frac{du_n}{dx} .$$
(14)

 8 Time is defined here by the *energy-minimal principle*.

$$\delta J_n = \int dx \{ \frac{\sigma_{n-1}}{\tilde{\rho}_{n-1}} \frac{du}{dx} \frac{d}{dx} (\delta u) + \frac{1}{h} (u - u_{n-1}) \delta u + \delta u \cdot A u_{n-1} \frac{du}{dx} + A u_{n-1} (u - u_{n-1}) \frac{d}{dx} \delta u \} \quad , (13)$$

The first and last terms give the boundary terms in (14).

Hence the step-wise *recursion relation* (4) is corrected as

[Comp 1] $u_n(x)$ Equation

$$\frac{1}{h}(u_n(x) - u_{n-1}(x)) + A \ u_{n-1}(x)\frac{du_n(x)}{dx}$$
$$= \frac{d}{dx}\left(X[u_n(x), u_{n-1}(x)]\right) - \frac{\delta V(u_n)}{\delta u_n} - \frac{dV^1(x)}{dx},$$
$$X[u_n(x), u_{n-1}(x)]|_{x=-l,l} = 0 \quad . \tag{15}$$

This equation is obtained by $(\delta \tilde{I}_n[u]/\delta u)|_{u_n} = 0.$

As done before, let us replace the step number n by the *discrete* time $t_n = nh$. Taking the continuous time limit $(\tau_0 = Ah \rightarrow 0)$, we obtain

$$A\frac{\partial u(x,t)}{\partial \tilde{t}} + Au(x,t)\frac{\partial u(x,t)}{\partial x} = \frac{\partial}{\partial x} \left(\frac{\sigma(x,t)}{\tilde{\rho}(x,t)}\frac{\partial u(x,t)}{\partial x}\right) - \frac{\delta V(u(x,t))}{\delta u(x,t)} - \frac{\partial V^{1}(x)}{\partial x} , \\ \frac{\sigma(x,t)}{\tilde{\rho}(x,t)}\frac{\partial u(x,t)}{\partial x}\Big|_{x=-l,l} = 0 \quad (16)$$

where two continuous times (t and $\tilde{t} = At$) are used: $t_n = nh \to t$ and $\tilde{t}_n = nAh = n\tau_0 \to \tilde{t}(=A t)$ as $n \to \infty$.¹⁰ This is , when $\sigma/\tilde{\rho}=\text{const}$, Burgers equation (with the velocity potential V(u) and the external force $\frac{\partial V^1}{\partial x}$) and is considered to be 1 dimensional Navier-Stokes equation. Note that the non-linear term in the LHS of eq.(16) appears not from the potential (velocity-field interaction) but from the change u(x) in (2) to $u(x + Ahu_{n-1})$ in (10), namely, the consistency between the (space) coordinate x and the velocity field u(x) in the step-flow. The differential operator: $\frac{\partial}{\partial t} + u \frac{\partial}{\partial x} \equiv \frac{D}{Dt}$, appearing in LHS, is called Lagrange derivative. The relations between σ_{n-1} and σ_n , and $\tilde{\rho}_{n-1}$ and $\tilde{\rho}_n$, which describe their step-flow ('time'-development), are given in Sec.5.

The equation (16), for the massless case m = 0, is invariant under the global scale transformation.

$$t \to e^{2\varepsilon}t , \quad x \to e^{\varepsilon}x ,$$

$$\frac{\partial}{\partial x} = \partial_x \to e^{-\varepsilon}\partial_x , \quad \frac{\partial}{\partial t} = \partial_t \to e^{-2\varepsilon}\partial_t ,$$

$$u(x,t) \to e^{-\varepsilon}u(e^{\varepsilon}x, e^{2\varepsilon}t) , \quad \frac{\sigma(x,t)}{\tilde{\rho}(x,t)} \to \frac{\sigma(e^{\varepsilon}x, e^{2\varepsilon}t)}{\tilde{\rho}(e^{\varepsilon}x, e^{2\varepsilon}t)} ,$$

$$V^1(x) \to e^{-2\varepsilon}V^1(e^{\varepsilon}x) , \quad V(u(x,t)) \to e^{-2\varepsilon}V(u(e^{\varepsilon}x, e^{2\varepsilon}t)) \quad (\lambda \to e^{-2\varepsilon}\lambda) \quad (17)$$

¹⁰ The higher-order terms, $-A^2h\frac{\partial}{\partial x}(\frac{\partial u(x,t)}{\partial \tilde{t}}u(x,t))$ in the LHS of the first equation and $Ah\frac{\partial u(x,t)}{\partial \tilde{t}}u(x,t)$ in the LHS of the last equation are ignored.

where ε is the real constant parameter. ¹¹ When it is small : $|\varepsilon| \ll 1$, the variation δu is given by

$$\delta u = \varepsilon \{ -u + x \ \partial_x u + 2t \ \partial_t u \} + O(\varepsilon^2) \quad , \tag{18}$$

For simplicity, we explain in one space-dimension (dim). The generalization to 2 dim and 3 dim is straightforward. Furthermore the ordinary field theory (not using the velocity field but the particle field) is described by this step-wise approach in App.A.

3 Space Orbit (Path) and Total Energy

The space coordinate x always appears in the velocity field $u_n(x)$. We can introduce the n-th step space coordinate x_n as

$$u_n(x_n) = \frac{x_{n+1} - x_n}{\tau_0} , \quad n = 0, 1, 2, \cdots$$
$$x_{n+1} = x_n + \tau_0 u_n(x_n) , \quad (19)$$

where x_0 is a given initial position and $\tau_0 = h\sqrt{\lambda\sigma_0}/|m| = hA$ in eq.(6). We can trace the position of the matter-point, which is at x_0 as the initial (0-th) step, along the step process: x_0, x_1, x_2, \cdots . After N steps, the matter-point reaches the following point.

$$x_N = x_{N-1} + \tau_0 u_{N-1}(x_{N-1}) = x_0 + \tau_0 \sum_{n=0}^{N-1} u_n(x_n) \quad .$$
 (20)

In terms of the continuous time $\tilde{t} = At$,

$$x(T) = x_0 + \int_0^T u(x(t), t) d\tilde{t} \quad , \tag{21}$$

where T = N Ah, $\tilde{t}_n = n Ah = At_n$, $x(t_n) = x_n$, $u(x, t_n) = u_n(x)$. x(t) is the orbit or path of the matter-point, at x_0 initially, "moving" in the N steps.

At the n-th step, the total energy of the system, E_n , is given by

$$E_{n} \equiv \tilde{I}_{n}[u_{n}] \quad , \quad \text{where} \qquad \left. \frac{\delta I_{n}[u]}{\delta u(x)} \right|_{u=u_{n}} = 0 \quad ,$$
$$\tilde{I}_{n}[u] = \int dx \{ \frac{\kappa_{n-1}}{2} (\frac{du}{dx})^{2} + V(u) + u \frac{dV^{1}}{dx} + \frac{1}{2h} (u(x+hAu_{n-1}) - u_{n-1})^{2} \} + \tilde{I}_{n}^{0} ,$$
$$\kappa_{n}(x) \equiv \frac{\sigma_{n}(x)}{\tilde{\rho}_{n}(x)} \quad , \quad u = u(x) \quad , \quad u_{n-1} = u_{n-1}(x) \quad , (22)$$

¹¹ If we consider the mass m here appears in some dynamical way (, for example, through the spontaneous breakdown), $m \to e^{-\varepsilon}m$ makes eq.(16) global scale invariant.

where $\kappa_n = \kappa_n(x)$ is introduced. \tilde{I}_n^0 is taken as

$$\tilde{I}_{n}^{0} = -\int dx \{ u_{n} \frac{dV^{1}}{dx} + \frac{1}{2h} (u_{n}(x + hAu_{n-1}) - u_{n-1})^{2} \} + \int dx \{ \frac{\kappa_{0}}{2} (\frac{du_{0}}{dx})^{2} + V(u_{0}) + u_{0} \frac{dV^{1}}{dx} + \frac{\tilde{\rho}_{0}}{2} u_{0}^{2} \}$$
(23)

The above one (\tilde{I}_n^0) is chosen in such a way that the total energy $E_n = \tilde{I}_n[u_n]$ keeps the initial energy (the second integral of (23)) when the *dissipative* terms, $\frac{\kappa_{n-1}}{2}(\frac{du}{dx})^2$ and V(u), do not appear. $\tilde{I}_n[u_n]$ is the n-th step dissipative energy plus the initial energy.

The system total energy E_n generally *changes* as the step number, n, increases.

$$W(t_n) \equiv \frac{dE(t_n)}{d\tilde{t}_n} = \frac{h}{\tau_0} \frac{dE(t_n)}{dt_n} \equiv \frac{\tilde{I}_{n+1}[u_{n+1}] - \tilde{I}_n[u_n]}{\tau_0} = \frac{1}{\tau_0} \int dx \left\{ \frac{1}{2} \left(\kappa_n (\frac{du_{n+1}}{dx})^2 - \kappa_{n-1} (\frac{du_n}{dx})^2 \right) + V(u_{n+1}) - V(u_n) + (u_{n+1} - u_n) \frac{dV^1}{dx} + \frac{1}{2h} \{ (u_{n+1} + hAu_n \frac{du_{n+1}}{dx} - u_n)^2 - (u_n + hAu_{n-1} \frac{du_n}{dx} - u_{n-1})^2 \} \right\} + \frac{\tilde{I}_{n+1}^0 - \tilde{I}_n^0}{\tau_0}, (24)$$

where $E(t_n) \equiv E_n$ and $W(t_n)$ is the energy rate. From the above formula we get the expression for the energy at $t = Nh = t_N$.

$$E(t_N) = \tilde{I}_N[u_N] = \tilde{I}_{N-1}[u_{N-1}] + \tau_0 W(t_{N-1}) = \tilde{I}_1[u_1] + \tau_0 \sum_{n=1}^{N-1} W(t_n) \quad . (25)$$

When we regard the process of the increasing step-number as the time development, the system generally does *not* conserve energy. ¹² $E(t_n)(= \tilde{I}_n[u_n])$ generally changes step by step. We can physically understand that the increase or decrease of the total system energy is given or subtracted by the *outside (environment)*. The energy functional (10) describes the *open-system* dynamics. When $E(t_n)$ satisfies

$$W(t_n) = \frac{h}{\tau_0} \frac{dE(t_n)}{dt_n} \quad \to \quad W_0(\text{constant}) \quad \text{as } n \to \infty \quad , \tag{26}$$

we say the system finally reaches the *steady* energy-state. 13 For the special case of $W_0=0,$ we say the system finally reaches the *constant* energy-state 14 .

In Sec.6, we treat the $W_0 = 0$ case. As the example of the more general case $(W_0 \neq 0)$, another model is given in App.C.

 $^{^{12}}$ We will numerically confirm the non-conservation later in Sec.6.

¹³ Energy *constantly* comes in or goes out. App.C shows such an example.

¹⁴ Energy does not go out and does not come in.

4 Statistical Fluctuation Effect

We are considering the system of large number of matter-particles, hence the physical quantities, such as energy and entropy, are given by the statistical average. In the present approach, the system behavior $u_n(x) = u(x, t_n)$ is completely determined by eq.(15) when the initial configuration $u_0(x) = u(x, 0)$ is given. We have obtained the solution by the continuous variation $\delta u(x)$ to $\tilde{I}_n[u]$, (10). In this sense, $u_n(x)$ is the 'classical path'. Here we should note that the present formalism is an effective approach to calculate the physical properties of this statistical system. Approximation is made in the following points:

- 1) So far as $h \neq 0$, the *finite time-increment* gives *uncertainty* to the minimal solution $u_n(x)$. This is because we cannot specify the minimum configuration definitely, but can only do it with *finite* uncertainty.
- 2) We do not measure the initial $u_0(x)$. Hence the velocity distribution $u_n(x)$ fluctuates due to the initial condition ambiguity.
- 3) The real fluid matter is made of many micro particles with small but *non-zero size*. The existence of the characteristic particle size gives uncertainty to the minimal solution in this (space-)continuum formalism. Furthermore the particle size is not constant but does distribute in the statistical way. The *shape* of each particle differs. The present continuum formalism has limitation to describe the real situation accurately.
- 4) The system energy generally changes step by step. The present model (10) describes an open-system. It means the present system energetically interacts with the outside. Such interaction is caused by the dissipative term in (10).

We claim the fluctuation, in the present approach, comes *not* from the *quantum effect* but from the *statistics* due to the uncertainty which comes from the *finite* time-separation and the spacial distribution of *size* and *shape* of the content particles.

To take into account this fluctuation effect, we *newly* define the n-th energy functional $\Gamma_n[u(x)] = \Gamma_n[u(x); u_{n-1}(x), \sigma_{n-1}(x), \tilde{\rho}_{n-1}(x)]$ in terms of the original one $\tilde{I}_n[u(x)]$, (10), using the *path-integral*(in the velocity-field). ¹⁵

$$\mathrm{e}^{-\frac{1}{\alpha}\Gamma_n[u_n(x)]} = \int \mathcal{D}q(x) \mathrm{e}^{-\frac{1}{\alpha}\tilde{I}_n[u(x)]}\Big|_{u=u_n+\sqrt{\alpha}q}$$

,

¹⁵ u(x) is a velocity distribution over the space x. Hence this path-integral is the integral (sum) of all possible *distributions*.

$$\tilde{I}_{n}[u(x)] = \int dx \{ \frac{\kappa_{n-1}}{2} (\frac{du}{dx})^{2} + V(u) + u(x) \frac{dV^{1}(x)}{dx} + \frac{1}{2h} (u(x + hAu_{n-1}) - u_{n-1})^{2} \} + \tilde{I}_{n}^{0},$$

$$V(u) = \frac{m^{2}}{2} u^{2} + \frac{\lambda}{4!} u^{4} , \quad \frac{\delta \tilde{I}_{n}[u]}{\delta u(x)} \Big|_{u=u_{n}} = 0 .$$
(27)

In the above path-integral expression, all paths (distributions) $\{u(x); -l \le x \le l\}$ are taken into account.

We are considering the minimal path $u_n(x)$ as the dominant configuration and the small deviation q(x) around it.

$$u(x) = u_n(x) + \sqrt{\alpha}q(x) \quad , \quad |\sqrt{\alpha}q| \ll |u_n| \quad , \quad \frac{\delta I_n[u]}{\delta u}\Big|_{u=u_n} = 0 \quad , \quad (28)$$

In eq.(27) and eq.(28), a *new* expansion parameter α is introduced. ($[\alpha]=[I_n]=ML^2T^{-2}$, $[q] = 1/\sqrt{M}$) As the above formula shows, α should be small. The concrete form should be chosen depending on problem by problem. It should *not* include Planck constant, \hbar , because the fluctuation does not come from the quantum effect. Hence the parameter α should be chosen as

- 1) the dimension is consistent,
- 2) it should have the small scale parameter which characterizes the relevant physical phenomena such as the mean-free path of the fluid particle,
- 3) the precise value should be best-fitted with the experimental data.

The background-field method[6, 7] tells us to do the Taylor-expansion around u_n .¹⁶

$$\tilde{I}_n[u(x)] = \tilde{I}_n[u_n(x) + \sqrt{\alpha}q(x)] = \sum_{l=0}^{\infty} \alpha^{l/2} \frac{q(x)^l}{l!} \left. \frac{\delta^l \tilde{I}_n[u]}{\delta u(x)^l} \right|_{u_n} = \sum_{l=0}^{\infty} S_l[u_n] \quad , (29)$$

Then the n-th energy functional, $\Gamma_n[u(x)]$, is expressed in the perturbed form up to the second order (w.r.t. $\sqrt{\alpha}$).

$$e^{-\frac{1}{\alpha}\Gamma_n[u_n(x)]} = \int \mathcal{D}q(x) \exp(-\frac{1}{\alpha}(S_0 + S_2 + O(q^3))) = e^{-\frac{1}{\alpha}\tilde{I}_n[u_n(x)]} \times$$

¹⁶ The background-field method was originally introduced to *quantize* the gravitational field theory. The geometrical viewpoint is introduced here in the former treatment of the fluid matter. We borrow the method only to define the *statistical* distribution measure. The present 'splitting' is $u = u_n + \sqrt{\alpha}q$, not $u = u_n + \sqrt{\hbar}q$.

$$\int \mathcal{D}q \exp\left[\int dx \left\{-\frac{q(x)^2}{2!} (\frac{\delta}{\delta u(x)})^2 \tilde{I}_n[u]|_{u_n} + O(q^3)\right\}\right] , \quad \frac{\delta}{\delta u(x)} \tilde{I}_n[u]|_{u_n} = 0 ,$$

$$S_0 = \tilde{I}_n[u_n] , \quad S_1 = \int dx q(x) \frac{\delta \tilde{I}_n[u]}{\delta u}\Big|_{u_n} = 0 ,$$

$$\frac{1}{\alpha} S_2 = \frac{q(x)^2}{2!} (\frac{\delta}{\delta u(x)})^2 \tilde{I}_n[u]|_{u_n} = \int dx \left[\frac{\kappa_{n-1}}{2} (\frac{dq}{dx})^2 + (\frac{m^2}{2} + \frac{\lambda}{2}u_n^2)q^2 + \frac{1}{2h}(q + hAu_{n-1}\frac{dq}{dx})^2\right]$$

$$\equiv \int dx \left[\frac{1}{2}\frac{d}{dx}(\kappa_{n-1}q\frac{dq}{dx}) + \frac{1}{2}qDq + O(h)\right] ,$$

$$D \equiv -\frac{d}{dx}\kappa_{n-1}\frac{d}{dx} + \lambda u_n^2 + m^2 + \frac{1}{h} + 2u_{n-1}A\frac{d}{dx} ,$$
(30)

where we make the Gaussian(quadratic, 1-loop) approximation.¹⁷

$$e^{-\frac{1}{\alpha}\Gamma_n[u_n(x)]} = e^{-\frac{1}{\alpha}\tilde{I}_n[u_n(x)]} \times (\det D)^{-1/2} \quad ,$$
$$(\det D)^{-1/2} = \exp\left\{-\frac{1}{2}\operatorname{Tr}\ln D\right\} = \exp\left\{\frac{1}{2}\operatorname{Tr}\int_0^\infty \frac{e^{-\tau D}}{\tau}d\tau + \operatorname{const}\right\} \quad , \quad (31)$$

where τ is called Schwinger's proper time[16]. ($[\tau] = [D^{-1}] = L/M$.)

To rigorously define the inside of the above exponent, we introduce Dirac's abstract state vector |x > and < x|.

$$< x | e^{-\tau D} | y > \equiv G(x, y; \tau) \quad ,$$

$$(\frac{\partial}{\partial \tau} + D) G(x, y; \tau) = 0 \quad , \quad \lim_{\tau \to +0} G(x, y; \tau) = \delta(x - y) \quad ,$$

$$= -\frac{d}{dx} \kappa_{n-1}(x) \frac{d}{dx} + 2u_{n-1} A \frac{d}{dx} - \bar{V}(x) \quad , \quad \bar{V}(x) = -\lambda u_n(x)^2 - m^2 - \frac{1}{h} \quad . (32)$$

 $G(x, y; \tau)$ is called *heat-kernel*[16].

D

In App.B, we evaluate, for the case $\kappa_{n-1} = \epsilon^{-1}(\text{const})$ and A = 0, $\ln(\det D)^{-1/2} = \frac{1}{2} \int_0^\infty d\tau \operatorname{Tr} G(x, y)/\tau = \frac{1}{2} \int_0^\infty d\tau \int_{-l}^l dx \ G(x, x)/\tau$. Up to the first order of \bar{V} , the result is given by

$$\frac{l}{\sqrt{\pi}}\sqrt{\epsilon\Lambda} - \frac{1}{2\sqrt{\pi\epsilon\mu}} \int_{-l}^{l} dz \epsilon (\lambda u_n(z)^2 + m^2 + \frac{1}{h}) \quad , \tag{33}$$

where the infrared cut-off parameter $\mu \equiv \sqrt{\sigma_0}/l$ and the ultraviolet cut-off parameter $\Lambda \equiv h^{-1}$ are introduced. $\epsilon^{-1} \equiv \sigma_0/\tilde{\rho}_0 = 1$. We see the mass $\overline{\rho_0^{-1}} = \frac{1}{2} O(h) = (h/2)u_{n-1}^2(dq/dx)^2$ may be ignored for $h \ll 1$.

parameter m^2 shifts under the influence of the fluctuation.¹⁸

$$m^2 \rightarrow m^2 + \frac{\alpha}{\sqrt{\pi\epsilon\mu}}\epsilon\lambda = m^2 + \alpha\lambda\sqrt{\frac{l\tilde{\rho}_0}{\pi\sigma_0\sqrt{\sigma_0}}}$$
 (34)

And the bottom of the potential shifts as

$$V(u_{min}) \rightarrow V(u_{min}) + \alpha \left\{ \frac{1}{2} \sqrt{\frac{\epsilon \Lambda}{\pi}} - \frac{\epsilon}{2\sqrt{\pi\epsilon\mu}} (m^2 + \frac{1}{h}) \right\}$$
$$= V(u_{min}) + \alpha \sqrt{\frac{\tilde{\rho}_0}{4\pi\sigma_0}} \left\{ \frac{1}{\sqrt{h}} - \sqrt{\frac{l}{\sqrt{\sigma_0}}} (m^2 + \frac{1}{h}) \right\} \quad . \tag{35}$$

The coupling λ is also shifted by the $O(\bar{V}^2)$ correction. ¹⁹ The shift of these parameters corresponds to the *renormalization* in the field theory[18]. In this effective approach, we have *physical* cut-offs μ and Λ which are expressed by the (finite) parameters appearing in the starting energy-functional. When the functional (10) (effectively) works well, all effects of the statistical fluctuation reduces to the simple shift of the original parameters. This corresponds to the *renormalizable* case in the field theory. We consider this case in the following.

5 Boltzmann's Transport Equation

5.1 Distribution function and Boltzmann's transport equation

We use, for simplicity, the original names for the shifted parameters. The step-wise development equation (15), with $\delta V/\delta u = m^2 u + \frac{\lambda}{3!}u^3 + u_{n-1}\frac{du_n}{dx}$ and $V^1 = 0$, is written as

[Comp 1'] $u_n(x)$ Equation

¹⁹ The coupling (λ) shift can be obtained from $O(\bar{V})$ result (35) by assuming the "renormalization" consistently works. Noting $V(u_{min}) = -6m^4/\lambda$, λ should shift as

$$\lambda \quad \to \quad \lambda + \frac{\alpha}{6} (\frac{\lambda}{m^2})^2 \sqrt{\frac{\tilde{\rho}_0}{4\pi\sigma_0}} \frac{1}{\sqrt{h}} \left\{ 1 - \sqrt{\frac{l}{\sqrt{\sigma_0 h}}} \right\}$$

 $^{^{18}}$ This corresponds to renormalization of "mass" m^2 in the field theory. When natural cut-offs (IR and UV) are there in the system model-parameters, the divergences coming from the space integral and the mode summation are effectively expressed by "large" but finite quantities.

$$\frac{1}{h}(u_n(x) - u_{n-1}(x)) = \frac{d}{dx} \left(\kappa_{n-1} \frac{du_n}{dx} + A(u_n(x) - u_{n-1}(x))u_{n-1}(x) \right) -m^2 u_n - \frac{\lambda}{3!} u_n^3 - A u_{n-1} \frac{du_n}{dx} , \quad X[u_n(x), u_{n-1}(x)]|_{x=-l,l} = 0 , X[u_n(x), u_{n-1}(x)] = A(u_n(x) - u_{n-1}(x))u_{n-1}(x) + \frac{\sigma_{n-1}}{\tilde{\rho}_{n-1}} \frac{du_n}{dx} , \quad (36)$$

where $\kappa_n(x) = \sigma_n(x)/\tilde{\rho}_n(x)(\text{eq.}(22))$. When the system reaches the *equilibrium state* after sufficient recursive computation $(n \gg 1)$, we may assume $u_{n-1}(x) = u_n(x) \equiv u^{\infty}(x), \kappa_{n-1}(x) = \sigma_{n-1}(x)/\tilde{\rho}_{n-1}(x) = \kappa^{\infty}(\text{const.}).$ $u^{\infty}(x)$ satisfies

$$\kappa^{\infty} \frac{d^2 u^{\infty}}{dx^2} - m^2 u^{\infty} - \frac{\lambda}{3!} (u^{\infty})^3 - A \ u^{\infty} \frac{du^{\infty}}{dx} = 0 \quad , \quad \kappa^{\infty} \equiv \frac{\sigma^{\infty}}{\tilde{\rho}^{\infty}} \quad . \tag{37}$$

20

Here we introduce the *particle number* density, $\rho_n(x)$.²¹ The *continuity* equation is given by

[Comp 2]
$$\rho_n(x)$$
 Equation

$$\frac{1}{h}(\rho_n(x) - \rho_{n-1}(x)) + \frac{d}{dx}(\rho_{n-1}(x)u_{n-1}(x)) = 0 \quad . \tag{38}$$

This relation defines the step-flow of $\rho_n(x)$.

The distribution function $f_n(x, v)$ is introduced in the following way. The probability for the matter particle in the space interval $x \sim x + dx$ and the velocity interval $v \sim v + dv$, at the step n, is given by

$$\frac{1}{\bar{N}_n} f_n(x,v) dx dv \quad , \quad \bar{N}_n \equiv \int dx dv f_n(x,v) \quad , \tag{39}$$

where \bar{N}_n is the total particle number of the system at the step n.[17] Then the n-th distribution $f_n(x, v)$ and the equilibrium distribution $f^{\infty}(x, v)$ are expressed as

$$u_n(x) = \frac{1}{\rho_n(x)} \int v f_n(x, v) dv \quad , \quad \rho_n(x) = \int dv f_n(x, v),$$
$$u^{\infty}(x) = \frac{1}{\rho_{\infty}(x)} \int v f^{\infty}(x, v) dv \quad ,$$
$$u_n(x) \to u^{\infty}(x) \quad \text{and} \quad f_n(x, v) \to f^{\infty}(x, v) \quad \text{as} \quad n \to \infty \quad , \qquad (40)$$

²⁰ When $\kappa^{\infty} = 1$, a solution is $u^{\infty} = \sqrt{(-3!/\lambda)m^2}$ (constant) for $m^2 < 0$. V(u) is Higgs potential in the velocity-space.

²¹ Here we list the physical dimension of some quantities appearing in this section. [x]=L, $[u_n]=[v]=L/T$, $[k_B\mathcal{T}]=ML^2/T^2$, $[\rho_n(x)]=L^{-1}$, $[\tilde{\rho}_n(x)]=ML^{-1}$, $[f_n]=T/L^2$, $[P_n]=ML/T^2$, $[q_n]=ML^2/T^3$.

where $u^{\infty}(x)$ is the *equilibrium* velocity distribution. The expression $u_n(x)$ in eq.(40) guarantees the *momentum conservation* at each point, x.

$$0 = \tilde{\rho}_n(x) \int dv (v - u_n(x)) f_n(x, v) \quad .$$

$$\tag{41}$$

The recursion relation (36) is expressed, in terms of the distribution functions, as

$$\frac{1}{h} \left[\tilde{f}_n(x+hA \ u_{n-1}(x), v) - \tilde{f}_{n-1}(x, v) \right] = \frac{1}{h} \left[\tilde{f}_n(x+hA \ u_{n-1}(x), v) - \tilde{f}_{n-1}(x, v) \right] = \frac{1}{h} \left[\tilde{f}_n(x, v) - \frac{\lambda}{h} \tilde{f}_n(x, v) u_n(x)^2 \right],$$
$$\tilde{f}_n(x, v) \equiv \frac{f_n(x, v)}{\rho_n(x)}, \ u_n(x) = \frac{1}{\rho_n(x)} \int v f_n(x, v) dv, \ \kappa_{n-1}(x) = \frac{\sigma_{n-1}(x)}{\tilde{\rho}_{n-1}(x)}.$$
(42)

This is the *Boltzmann's transport equation* for the 2-body and 4-body velocityinteractions (Higgs-type velocity potential)[17]. We can express the step-wise expression (42) in the continuous time t form as in Sec.2. This is the integrodifferential equation for $f_n(x, v)$. The right hand side (RHS) of the top equation of (42) is called the *collision term*.²²

We now introduce some physical quantities used in the non-equilibrium statistical mechanics. The entropy S_n and the total particle-number \bar{N}_n are defined by

$$S_n \equiv -k_B \int dv \int dx f_n(x, v) \ln f_n(x, v) \quad ,$$

$$\bar{N}_n = \int dx \rho_n(x) = \int dx \int dv f_n(x, v) \quad , \qquad (43)$$

where k_B is Boltzmann's constant. Another physical quantities will be presented.

Besides the particle-number density $\rho_n(x)$, we already have introduced the mass density $\tilde{\rho}_n(x)$ at step n. We here consider the case of one kind particle.

$$\frac{\tilde{\rho}_n(x)}{\rho_n(x)} = m_1 \ (\text{ constant }) \quad , \tag{44}$$

where m_1 is the particle mass. ²³ In this case the total mass at the step n, M_n , is given by

$$M_n \equiv \int dx \ \tilde{\rho}_n(x) = m_1 \int dx \ \rho_n(x) = m_1 \bar{N}_n \quad . \tag{45}$$

²² The lattice Boltzmann method[5] is the computer algorithm to determine the distribution function $f_n(x, v)$ using Boltzmann's transport equation (42).

²³ For k kinds particles, we introduce ρ_n and $\tilde{\rho}_n$ fields for each one: $\{\rho_n^i, \tilde{\rho}_n^i \mid i = 1, 2, \dots, k\}$ with the relation $\tilde{\rho}_n^i(x)/\rho_n^i(x) = m_i$.

The temperature distribution $\mathcal{T}_n(x)$, the heat current distribution $q_n(x)$ and the pressure $P_n(x)$ are given by

$$\frac{1}{2}k_B \mathcal{T}_n(x) \equiv \frac{1}{\rho_n(x)} \int dv \frac{m_1}{2} (v - u_n(x))^2 f_n(x, v) \quad ,$$
$$q_n(x) \equiv \int dv \frac{m_1}{2} (v - u_n(x))^3 f_n(x, v) \quad ,$$
$$P_n(x) \equiv m_1 \int dv (v - u_n(x))^2 f_n(x, v) = k_B \rho_n(x) \mathcal{T}_n(x) \quad , \tag{46}$$

where k_B is Boltzmann's constant.²⁴

In this subsection, $\mathcal{T}_n(x), q_n(x), P_n(x)$ and S_n are introduced using the distribution function $f_n(x, v)$. Another definition is given in the next subsection.

5.2 Viscosity, heat conductivity and renormalization

Using the transport equation (42) which $f_n(x, v)$ satisfies, we expect the following two equations are satisfied. The first one is the rephrasing of the Navier-Stokes equation (36).

[Comp 3]
$$P_n(x)$$
 or $\mathcal{T}_n(x)$ Equation

$$\frac{1}{h}(u_n(x) - u_{n-1}(x)) + A u_{n-1}\frac{du_n}{dx} = -\frac{1}{\tilde{\rho}_n(x)}\frac{dP_n(x)}{dx} \quad . \tag{47}$$

The second one is the energy equation.

$$[\text{Comp 4}] \quad q_n(x) \text{ Equation}$$

$$\frac{1}{2}\rho_n(x)k_BA\{\frac{1}{h\cdot A}(\mathcal{T}_n(x) - \mathcal{T}_{n-1}(x)) + u_{n-1}\frac{d\mathcal{T}_n}{dx}\} = -\frac{dq_n(x)}{dx} - P_n(x)\frac{du_n(x)}{dx} \quad (48)$$

where $\mathcal{T}_n = P_n/k_B\rho_n$ is defined in (47). We explain how the above two relations, (47) and (48), are valid.

We define n-th viscosity $\sigma_n(x)$ by the following equation.

[Comp 5] $\sigma_n(x)$ Equation

$$P_n(x) = -\sigma_n(x)\frac{du_n}{dx} \quad . \tag{49}$$

²⁴ The last equation $P_n(x) = k_B \rho_n(x) \mathcal{T}_n(x)$ is the equation of state, which is here valid by their definition.

This gives the step-flow of $\sigma_n(x)$ because other two components $(P_n \text{ and } du_n/dx)$ are already determined by $\sigma_{n-1}(x)$.²⁵ Then the RHS of eq.(47) is written as

$$-\frac{1}{\tilde{\rho}_n(x)}\frac{dP_n(x)}{dx} = \kappa_n(x)\frac{d^2u_n}{dx^2} + \frac{1}{\tilde{\rho}(x)}\frac{d\sigma_n(x)}{dx}\frac{du_n}{dx} \quad .$$
(50)

The LHS of eq.(47) is written, using Navier-Stokes equation (36), as

$$\frac{1}{h}(u_n(x) - u_{n-1}(x)) + A \ u_{n-1}\frac{du_n}{dx} = \frac{1}{h}\left(u_n(x) - u_{n-1}(x)\right) + A \ u_{n-1}\frac{du_n}{dx} = \frac{1}{h}\left(u_n(x)$$

Generally we have some cases about the two quantities (50) and (51).

Case W1: The two quantities coincide. In this case, the present theory is *well-defined*. There is no problem.

Case W2: The 2 quantities differ, but they can be equal by changing the two constants, m^2 and λ . Namely,

$$\kappa_n(x)\frac{d^2u_n}{dx^2} + \frac{1}{\tilde{\rho}_n(x)}\frac{d\sigma_n(x)}{dx}\frac{du_n}{dx} = \frac{d}{dx}\left\{\kappa_{n-1}\frac{du_n}{dx} + A'(u_n - u_{n-1})u_{n-1}\right\} - m'^2u_n - \frac{\lambda'}{3!}u_n^3 \quad , \quad A' = \frac{\sqrt{\lambda'\sigma_0}}{|m'|} \quad .(52)$$

By identifying m^2 and λ by $(m^2)_{n-1}$ and λ_{n-1} , and $m^{2'}$ and λ' by $(m^2)_n$ and λ_n , the above equation defines the *step-flow* of the two constants $(m^2)_n$ and λ_n . We can regard this flow as the *renormalization* flow by identifying the step-flow with *thermalization* to the equilibrium state.²⁶

Case W1 is the special case of W2, namely, n('time')-independent one. We call the both cases *well-defined* theory. We call other cases, where eq.(47) is not valid, *ill-defined* theory. The validity check of eq.(47) selects the present model, (10), well-defined or not.

²⁵ When $\sigma_n(x)$, defined by eq.(49), is expressed as $\sigma_n(x) = F(du_n/dx)$, the present fluid has different names depending on the form of F.

¹⁾ $F=\mu(\text{const})$, Newtonian; 2) $F\propto (du_n/dx)^{n-1}$ (n > 1), Dilatant; 3) $F\propto (du_n/dx)^{n-1}$ (n < 1), Quasi-viscous. In the present treatment, both $P_n(x)$ and du_n/dx are already obtained at this stage, so the form of $F(du_n/dx)$ is here derived, not assumed.

²⁶ We regard the change $(m^2)_{n-1} \to (m^2)_n, (\lambda)_{n-1} \to (\lambda)_n$ as the renormalization along the step-flow ('time' development). The consistent model generally has the renormalization both in the space-distribution (34) and in the 'time' development.

Next we explain how eq.(48) is valid in the well-defined case. Noting the heat current $q_n(x)$ is, in the expression (46), the higher-moment of the distribution $f_n(x, v)$ than the pressure $P_n(x)$, we newly define the heat conductivity $\omega_n(x)$ in the same way as (49).

[Comp 6] $\omega_n(x)$ Equation

$$q_n(x) = \omega_n(x) \frac{d\mathcal{T}_n}{dx} \quad . \tag{53}$$

²⁷ Noting the equation of state $P_n(x) = k_B \rho_n(x) \mathcal{T}_n(x)$ (46), eq.(48) is written as

$$\frac{1}{2}\left\{\frac{1}{h}\left(P_n - \frac{\rho_n}{\rho_{n-1}}P_{n-1}\right) + u_{n-1}\frac{dP_n}{dx} - u_{n-1}\frac{d\rho_n}{dx}\frac{P_n}{\rho_n}\right\} = -\frac{dq_n(x)}{dx} - P_n(x)\frac{du_n(x)}{dx} \quad .(54)$$

Using the relations, $P_n = -\sigma_n \times du_n/dx$ and $q_n = \omega_n \times d\mathcal{T}_n/dx$, we obtain the differential equation for $\omega_n(x)$ as

[Comp 7] Eq.(48) Check Equation

$$\frac{d}{dx}(\omega_n \frac{d\mathcal{T}_n}{dx}) = \frac{1}{2} \left\{ \frac{1}{h} \left(\sigma_n \frac{du_n}{dx} - \frac{\rho_n}{\rho_{n-1}} \sigma_{n-1} \frac{du_{n-1}}{dx} \right) + u_{n-1} \frac{d}{dx} \left(\sigma_n \frac{du_n}{dx} \right) - u_{n-1} \frac{d\rho_n}{dx} \frac{\sigma_n}{\rho_n} \frac{du_n}{dx} \right\} + \sigma_n \left(\frac{du_n(x)}{dx} \right)^2 \quad .$$
(55)

This differential equation determines $\omega_n(x)$ with no use of $q_n(x)$. Hence eq.(55) fixes $\omega_n(x)$ independently of eq.(53). The (numerical) equality check of $\omega_n(x)$ obtained from both equations is the validity check of eq.(48). When the equality do hold or do not, we call the present model, (10), well-defined or *ill-defined* respectively.

In this section, we presents how to calculate ρ_n (38), $P_n = k_B \rho_n \mathcal{T}_n$ (47), q_n (48), σ_n (49), ω_n (53) with no use of the distribution function $f_n(x, v)$. We can do the numerical simulation of them.

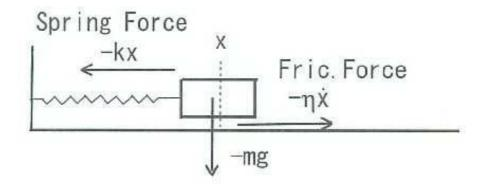
In the remaining sections, we present an alternative approach to the distribution function $f_n(x, v)$.

6 Classical and Quantum Mechanics and Its Trajectory Geometry

We can treat the classical mechanics and its quantization (the quantum mechanics, not the quantum field theory) in the same way. In this case, the

²⁷ The heat conductivity $\omega_n(x)$ appears here for the first time. We do not have this quantity in the starting energy expression eq.(10). In this point, the heat conductivity differs from the viscosity $\sigma_n(x)$. σ is the basic physical quantity which characterize the present system, while ω is the derived quantity from other basic ones.

Figure 2: The harmonic oscillator with friction, (58).



model is simpler than the previous case (space-field theory) and we can see the *geometrical structure* clearly. Let us begin with the energy function of a system variable, x, (1 degree of freedom). For example the *position* (in 1 dimensional space) of the harmonic oscillator with friction. We take the following *n*-th energy function to define the step flow.

$$K_n(x) = V(x) + \frac{\eta}{2h}(x - x_{n-1})^2 + \frac{m}{2h^2}(x - 2x_{n-1} + x_{n-2})^2 + K_n^0 \quad , \quad (56)$$

where V(x) is the general potential and K_n^0 is a constant which does not depend on x. For the harmonic oscillator $V(x) = kx^2/2$ where k is the spring constant. η is the viscosity and m is the particle mass.²⁸ We assume x_{n-1} and x_{n-2} are given values. As in Sec.2, the n-th step position x_n is given by the minimal principle of the n-th energy function $K_n(x)$: $\delta K_n = 0, x \to x + \delta x$.

$$\left. \frac{\delta V}{\delta x} \right|_{x=x_n} + \frac{\eta}{h} (x_n - x_{n-1}) + \frac{m}{h^2} (x_n - 2x_{n-1} + x_{n-2}) = 0 \quad , \tag{57}$$

This is the recursion relation among three quantities, x_n , x_{n-1} and x_{n-2} .²⁹ With the time t_n (6), the continuous limit $(h \to 0)$ gives us

$$\frac{dV(x)}{dx} + \eta \frac{dx}{dt} + m \frac{d^2x}{dt^2} = 0 \quad , \tag{58}$$

²⁸ Here we list the dimension of parameters and variables in this section. $[x]=[x_n]=L$, $[v]=[v_n]=L/T$, $[t]=[t_n]=T$, $[q]=T^{1/2}M^{-1/2}$, $[\hbar]=ML^2/T$, [m]=M, $[\eta]=M/T$, [h]=T, $[K_n]=[V]=ML^2/T^2$, $[k]=M/T^2$, $[\sqrt{\eta h}]=M^{1/2}$, $[\sqrt{mh^2}]=M^{1/2}T$. Some ones, such as t, m, h, q and V, appearing before this section have different dimensions in this section. ²⁹ Simulation results of this equation is later given.

²⁰

where $t_n = nh \rightarrow t$, $x_n = x(t_n) \rightarrow x(t)$, $(x_n - x_{n-1})/h = dx/dt|_{t_n} \rightarrow dx/dt$, $(x_n - 2x_{n-1} + x_{n-2})/h^2 = d^2x/dt^2|_{t_n} \rightarrow d^2x/dt^2$. For the case of $V = kx^2/2$, this is the harmonic oscillator with the friction η . See Fig.2. This is a simple dissipative system.³⁰

The recursion relation (57) gives us, for the initial data x_0 and x_1 , the series $\{x_n = x(t_n) | n = 0, 1, 2, \dots\}$. This is the classical 'path'. The fluctuation of the path comes from the *uncertainty principle* of the *quantum mechanics* in this case. (We are treating the system of 1 degree of freedom. No statistical procedure is necessary.) In the quantum effect, the energy uncertainty grows as $\Delta t \cdot \Delta E \geq \hbar$. Hence the path x_n , obtained by the recursion relation (57), has quantum uncertainty. As in Sec.4, we can generalize the n-th energy function $K_n(x)$, (56), to the following one $\Gamma(x_{n-1}, x_{n-2})$ in order to take into account the quantum effect.

$$e^{-\frac{1}{\hbar}h\Gamma(x_{n-1},x_{n-2})} = \int_{-\infty}^{\infty} dx \ e^{-\frac{1}{\hbar}hK_n(x)} \quad ,$$

$$K_n(x) = V(x) + \frac{\eta}{2h}(x - x_{n-1})^2 + \frac{m}{2h^2}(x - 2x_{n-1} + x_{n-2})^2 + K_n^0 \quad . \tag{59}$$

We can evaluate the *quantum* effect by the expansion around the classical value $x_n : x = x_n + \sqrt{\hbar} q$ where \hbar is Planck constant.³¹

$$e^{-\frac{1}{\hbar}h\Gamma(x_{n};x_{n-1},x_{n-2})} = \int dx \ e^{-\frac{1}{\hbar}hK_{n}(x)} = \int dq \ e^{-\frac{1}{\hbar}hK_{n}(x_{n}+\sqrt{\hbar}q)} ,$$

$$\frac{\delta K_{n}}{\delta x}\Big|_{x=x_{n}} = \frac{\delta V}{\delta x}\Big|_{x=x_{n}} + \frac{\eta}{h}(x_{n}-x_{n-1}) + \frac{m}{h^{2}}(x_{n}-2x_{n-1}+x_{n-2}) = 0 ,$$

$$\Gamma_{n} \equiv \Gamma(x_{n};x_{n-1},x_{n-2}) = K_{n}(x_{n}) + \frac{\hbar}{2h}\ln(k+\frac{\eta}{h}+\frac{m}{h^{2}}) , \quad (60)$$

where the final expression is for the oscillator model: $V = kx^2/2$. The quantum effect does not depend on the step number n. It means the quantum effect contributes to the energy as an additional fixed constant at each step.

The energy rate is obtained as

$$h\frac{dK(t_n)}{dt_n} \equiv K_{n+1}(x_{n+1}) - K_n(x_n) = \Gamma_{n+1} - \Gamma_n \equiv h\frac{d\Gamma(t_n)}{dt_n}$$

$$\tilde{\rho}_0 \frac{\delta V(u(x,t))}{\delta u(x,t)} - \sigma_0 \frac{\partial^2 u(x,t)}{\partial x^2} + \tilde{\rho}_0 \frac{\partial u(x,t)}{\partial t} = 0 \quad ,$$

where we notice the friction term in eq.(58) corresponds to the dissipative term in eq.(9). ³¹ Do not confuse \hbar (Planck constant/ 2π) with h (1 step time-interval).

³⁰ The eq. (58) is compared with the eq. (9) for the case of the no external force (and $\sigma = \sigma_0(\text{const}), \tilde{\rho} = \tilde{\rho}_0(\text{const})$):

$$= V(x_{n+1}) - V(x_n) + \frac{\eta}{2h} \{ (x_{n+1} - x_n)^2 - (x_n - x_{n-1})^2 \} + \frac{m}{2h^2} \{ (x_{n+1} - 2x_n + x_{n-1})^2 - (x_n - 2x_{n-1} + x_{n-2})^2 \} K_{n+1}^0 - K_n^0 \quad .$$
 (61)

The present system is again an open system, and the energy generally changes.

In terms of the position difference $x_n - x_{n-1} \equiv \Delta x_n$ and the velocity difference $(x_n - 2x_{n-1} + x_{n-2})/h \equiv v_n - v_{n-1} \equiv \Delta v_n$, we can rewrite the energy at *n*-step and read the *metric* as follows.³²

$$K_n(x_n) = V(x_n) + \frac{\eta}{2h}(x_n - x_{n-1})^2 + \frac{m}{2h^2}(x_n - 2x_{n-1} + x_{n-2})^2 + K_n^0$$

= $\frac{1}{h^2} \{V(x_n)(\Delta t)^2 + \frac{\eta h}{2}(\Delta x_n)^2 + \frac{mh^2}{2}(\Delta v_n)^2\} + K_n^0$, (62)

where h (time increment) in the first term within the round brackets is replaced by Δt . This shows us the metric for the n-step energy function is given by

$$(\Delta s_n)^2 \equiv 2h^2 (K_n(x_n) - K_n^0) = 2V (x_n' / \sqrt{\eta h}) (\Delta t)^2 + (\Delta x_n')^2 + (\Delta v_n')^2 ,$$

$$x_n' \equiv \sqrt{\eta h} x_n , \quad v_n' \equiv \sqrt{m h^2} v_n ,$$
(63)

where, for the oscillator model, $V(x_n'/\sqrt{\eta h}) = (k'/2)x_n'^2$, $k' \equiv k/\eta h$. Eq.(63) shows the energy-line element Δs^2 in the (t, x_n', v_n') space. ³³ Note that the above metric is along the path $x_n = x(t_n)$, $v_n = v(t_n) = (x(t_n) - x(t_{n-1}))/h$ given by (57). The metric is used, in the next section, as the geometrical basis for fixing the statistical ensemble.

We define the system energy $\underline{\text{SysE}}_n$, the dissipative energy $\underline{\text{DisE}}_n$ and the constant K_n^0 as follows.

$$\underline{\text{SysE}}_{n} = \frac{1}{m} V(x_{n}) + \frac{1}{2h^{2}} (x_{n} - 2x_{n-1} + x_{n-2})^{2} , \quad \underline{\text{DisE}}_{n} = \frac{\eta}{2hm} (x_{n} - x_{n-1})^{2} ,$$
$$K_{n}^{0} = 0 , \quad K_{n}(x_{n}) = m \underline{\text{SysE}}_{n} + m \underline{\text{DisE}}_{n} \quad .(64)$$

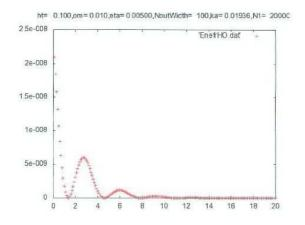
<u>DisE</u>_n expresses the hysteresis (non-Markovian) energy at the n-th step. We can obtain the dynamical energy (the potential energy plus the kinetic energy) $DynE_n$ as

$$\underline{\text{DynE}}_{n} = \frac{1}{m} V(x_{n}) + \frac{1}{2h^{2}} (x_{n} - x_{n-1})^{2} \quad .$$
(65)

 $^{32} v_n \equiv (x_n - x_{n-1})/h = \Delta x_n/h$

 $^{^{33}}$ In eq.(63), the first term shows the potential part, the second one the kinetic part and the third one a new term. In ref.[19] and ref.[20], the hysteresis term appears as a new one.

Figure 3: The dissipative energy $\underline{\text{DisE}}_n$, (64), of the frictional harmonic oscillator Fig.2 with the parameters (66).



For the special case of the following, we list the simulation results here and in App.C. The horizontal axis is $t_n \omega = nh\omega$.

$$h = 0.1$$
, $\omega = \sqrt{k/m} = 0.01$, $\eta' = \eta/m = 0.005$ (Elasticity dominate),
 $0 \le t_n \omega = nh\omega \le 20$, total step no = 20000. (66)

The movement x_n and the velocity distribution $v_n = (x_n - x_{n-1})/h$ are shown in App.C. The dissipative energy $\underline{\text{DisE}}_n$ and the system energy $\underline{\text{SysE}}_n$ are shown in Fig.3 and Fig.4 respectively. They are , in the oscillatory way, damping. The dynamical energy $\underline{\text{DynE}}_n$ is shown in Fig.5. It damps, not in the oscillatory way but in the stick-slip way.

An advantageous point of the step-wise solution (57) over the analytic one of (58), is that we need *not* treat the 3 cases, $4k/m > \eta^2/m^2$ (elasticity dominate), $4k/m < \eta^2/m^2$ (viscosity dominate) and $4k/m = \eta^2/m^2$ (resonant), separately. This is because (57) is linear with repect to (w.r.t.) x_n , whereas (58) is the second-order equation w.r.t. d/dt.

7 Statistical Ensemble, Geometry and Initial Condition

In this section, we consider a statistical ensemble of the classical mechanical system taken in the previous section. Namely, we take N 'copies' of the

Figure 4: The system energy \underline{SysE}_n , (64), of the frictional harmonic oscillator Fig.2 with the parameters (66).

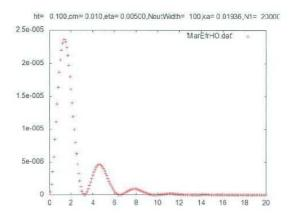


Figure 5: The dynamical energy $\underline{\text{DynE}}_n$, (65), of the frictional harmonic oscillator Fig.2 with the parameters (66).

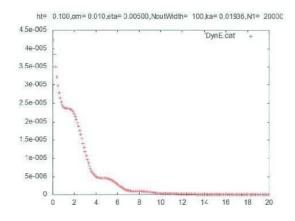
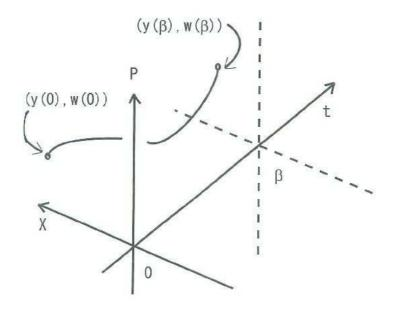


Figure 6: The path $\{(y(t), w(t), t) | 0 \le t \le \beta\}$ of line in 3D bulk space (X,P,t).



classical model and regard them as a set of (1 dimensional) particles, where the dynamical configuration distributes in the probabilistic way. N is a large number. ³⁴ The set has N degrees of freedom: x_1, x_2, \dots, x_N . As the physical systems, (1 dimensional) viscous gas and viscous liquid are examples. ³⁵ Each particle obeys the (step-wise) Newton's law (57) with different *initial* conditions. N is so large that we do not or can not observe the initial data. Usually we do not have interest in the trajectory of every particle and do not observe it. We have interest only in the macroscopic quantities such as total energy and total entropy. The N particles (fluid molecules) in the present system are "moderately" interacting each other in such a way that each particle almost independently moves except that energy is exchanged.

As the statistical ensemble, we adopt the Feynman's idea of "path-integral" [21, 22, 23, 24, 25, 26, 20, 19]. We take into account all possible paths $\{y_n\}$. $\{y_n\}$ need not satisfy (57) nor certain initial condition. As the *measure* for the summation (integral) over all paths, we propose the following ones based

³⁴ For example, $N \sim 10^{23}$. We are modeling the many-body (N: large) system by the statistical collection (ensemble) of many copies of one-body system (57) or (58).

 $^{^{35}}$ We are considering N-body problem where each particle moves (fluid flows) with moderate friction. We approach it using the effective 1-body energy function (56).

on the geometry of (63). As the first measure, we construct it in terms of the *length*, using the "Dirac-type" metric [20, 19].

$$(ds^{2})_{D} \equiv 2V(X)dt^{2} + dX^{2} + dP^{2} - \text{on-path}(X = y(t), P = w(t)) \rightarrow (2V(y) + \dot{y}^{2} + \dot{w}^{2})dt^{2} ,$$

$$L_{D} = \int_{0}^{\beta} ds|_{on-path} = \int_{0}^{\beta} \sqrt{2V(y) + \dot{y}^{2} + \dot{w}^{2}}dt = h\sum_{n=0}^{\beta/h} \sqrt{2V(y_{n}) + \dot{y}_{n}^{2} + \dot{w}_{n}^{2}} ,$$

$$d\mu = e^{-\frac{1}{\alpha}L_{D}}\mathcal{D}y\mathcal{D}w , \quad e^{-\beta F} = \int \prod_{n} dy_{n}dw_{n}e^{-\frac{1}{\alpha}L_{D}} , (67)$$

where α is a parameter with the dimension of length ($[\alpha]=L$) and $V(X) = (k/2)X^2$. See Fig.6. As explained in Sec.4, it is appropriately chosen problem by problem. β is introduced to restrict the *t*-region ($0 \le t \le \beta$) and, in this context, should be regarded as a part of the choice of the ensemble. β plays the role of the inverse temperature. ³⁶ Among all possible paths $\{y_n\}$, the minimal length ($\delta L_D = 0$) solution, (57), gives the dominant path $\{x_n\}$.

The second choice is constructed using the "Standard-type" metric.

$$(ds^{2})_{S} \equiv \frac{1}{dt^{2}} [(ds^{2})_{D}]^{2} - \text{on-path}(X = y(t), P = w(t)) \rightarrow (2V(y) + \dot{y}^{2} + \dot{w}^{2})^{2} dt^{2} ,$$
$$L_{S} = \int_{0}^{\beta} ds|_{on-path} = \int_{0}^{\beta} (2V(y) + \dot{y}^{2} + \dot{w}^{2}) dt = h \sum_{n=0}^{\beta/h} (2V(y_{n}) + \dot{y}_{n}^{2} + \dot{w}_{n}^{2}) ,$$
$$d\mu = e^{-\frac{1}{\alpha}L_{S}} \mathcal{D}y \mathcal{D}w , \ e^{-\beta F} = \int \prod_{n} dy_{n} dw_{n} e^{-\frac{1}{\alpha}L_{S}} = (\text{const}) \int \prod_{n} dy_{n} e^{-\frac{h}{\alpha}(2V(y_{n}) + \dot{y}_{n}^{2})} ,$$
(68)

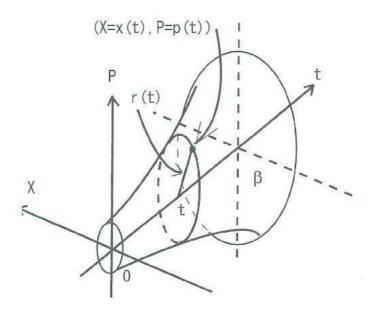
where we should notice $dt \ (= h > 0)$ is non-zero. In both cases above we take the metric of the 3 dimensional (bulk) space-time (X, P, t), which is consistently chosen with the trajectory metric (63). Note that the standard case has the same expression as the free energy (trace of the *density matrix*) expression in the Feynman's textbook[27].

Another choice of path is making use of *surfaces* instead of *lines*. Let us consider the following 2 dim surface in the 3 dim manifold (X, P, t). Assuming \mathbb{Z}_2 invariance both in X and in P, the general one is

$$\frac{X^2}{a(t)^2} + \frac{P^2}{b(t)^2} = 1 \quad , \quad 0 \le t \le \beta \quad , \tag{69}$$

³⁶ $\beta/h = N$ should be an (large) integer. The increment h is the (inverse) temperature unit as well as the time unit. From the dimensional analysis $k_B^{-1}\eta \tilde{l}^2/\beta$ corresponds to the temperature. Here k_B is Boltzmann's constant and $\eta \tilde{l}^2 \equiv \hbar'$ is the combination of the friction coefficient η and some length scale \tilde{l} ($[\tilde{l}]$ =L) such as the mean free path of the fluid particle. Note that \hbar' has the same dimension as \hbar . $[\hbar']=[\hbar]=ML^2/T$.

Figure 7: The two dimensional surface, (69), in 3D bulk space (X,P,t).



where a(t) and b(t) are arbitrary (positive) functions of t. We take $a(t) = b(t) \equiv r(t)$ for simplicity. See Fig.7. By varying the form of $\{r(t) : 0 \leq t \leq \beta\}$, we obtain different surfaces. Regarding each of them as a path used in the Feynman's path-integral, we obtain the following statistical ensemble. First the *induced metric* g_{ij} on the surface (69) is given as

$$(ds^{2})_{D}\Big|_{\text{on-path}} = 2V(X)dt^{2} + dX^{2} + dP^{2}\Big|_{\text{on-path}} = \sum_{i,j=1}^{2} g_{ij}dX^{i}dX^{j} ,$$
$$(g_{ij}) = \begin{pmatrix} 1 + \frac{2V}{r^{2}r^{2}}X^{2} & \frac{2V}{r^{2}r^{2}}XP \\ \frac{2V}{r^{2}r^{2}}PX & 1 + \frac{2V}{r^{2}r^{2}}P^{2} \end{pmatrix} , (70)$$

where $(X^1, X^2) = (X, P)$. Then the *area* of the surface (69) is given by

$$A = \int \sqrt{\det g_{ij}} d^2 X = \int \sqrt{1 + \frac{2V}{\dot{r}^2}} dX dP \quad . \tag{71}$$

We consider all possible surfaces of (69). The statistical distribution is, using the area A, given by

$$e^{-\beta F} = \int_0^\infty d\rho \int_{r(0)} \rho \prod_t \mathcal{D}X(t)\mathcal{D}P(t)e^{-\frac{1}{\alpha}A} \quad . \tag{72}$$
$$r(\beta) = \rho$$

In relation to Boltzmann's equation (Sec.5), we have directly defined the distribution function f(t, x, v) using the geometrical quantities in the 3 dim bulk space. Three statistical ensembles are proposed. In order to select which one is the most appropriate, it is necessary to *numerically* evaluate the models with the proposed ensembles and compare the result with the real data appearing both in the natural phenomena and in the laboratory experiment.

In App.D, another model called "Spring-Block" model is explained. This is the simplified model of the earthquake. The same thing in this section is valid by taking the potential V(X) as

$$V(X) = \frac{k'}{2}X^2 + (\bar{l}' - \bar{V}'t)k'X , \ k' = \frac{k}{\eta h} , \ \bar{l}' = \sqrt{\eta h}\bar{l} , \ \bar{V}' = \sqrt{\eta h}\bar{V} .$$
(73)

8 Conclusion

We have presented the field theory approach to Boltzmann's transport equation. The collision term is explicitly obtained. Time is *not* used, instead the step number n plays the role. We have presented the n-th energy functional (10) which gives the step n configuration $u_n(x)$ from the minimal energy principle. We regard the step flow (the increase of n) as the evolution of the system, namely, *time-development*. Burgers (Navier-Stokes) equation is obtained by identifying time t as nh (6). Fluctuation effect due to the micro structure and micro (step-wise) movement is taken into account by generalizing the *n*-th energy functional $\tilde{I}_n[u(x)]$, (10), to $\Gamma[u(x); u_{n-1}(x)]$, (27), where the classical path $u_n(x)$ is dominant but all possible paths are taken into account (path-integral). *Renormalization*, due to the statistical fluctuation, is explicitly done. The total energy generally does not conserve. The system is an open one, namely, the energy comes in from or go out to the outside. In the latter part of the text, we have presented a direct approach to the distribution function $f_n(x, v)$ based on the geometry emerging from the mechanical (particle-orbit) dynamics. We have examined the *dissipative* system using the *minimal (variational) principle* which is the key principle in the standard field theory [28].

9 Appendix A (3+1)D Scalar Field Theory

3+1 dimensional scalar field is here treated in the present step-wise formalism. We start with the following *n*-th step energy functional.

$$I_n[\phi(\mathbf{x})] = \int d^3x \{ \frac{1}{2} (\nabla \phi)^2 + V(\phi) + \frac{1}{2h^2} (\phi - 2\phi_{n-1} + \phi_{n-2})^2 \} \quad n = 2, 3, \cdots ,$$

$$V(\phi) = \frac{m^2}{2}\phi^2 + \frac{\lambda}{4!}\phi^4 \quad , \quad \phi = \phi(\mathbf{x}) \; , \; \phi_{n-1} = \phi_{n-1}(\mathbf{x}), \; \phi_{n-2} = \phi_{n-2}(\mathbf{x}) \quad , (74)$$

where ϕ_{n-2} and ϕ_{n-1} are given. (**x**) = (x_1, x_2, x_3) is the 3 dimensional spacial coordinates. The step *n* configuration $\phi_n(\mathbf{x})$ is defined to be the energy minimal one.

$$\frac{\delta I_n}{\delta \phi}\Big|_{\phi=\phi_n} = -\nabla^2 \phi_n + \frac{\delta V}{\delta \phi}\Big|_{\phi=\phi_n} + \frac{1}{h^2}(\phi_n - 2\phi_{n-1} + \phi_{n-2}) = 0 \quad ,$$
$$\frac{\delta V}{\delta \phi} = m^2 \phi + \frac{\lambda}{3!}\phi^3 \quad . \tag{75}$$

Using the step-time notation: $\phi_n(\mathbf{x}) \equiv \phi(\mathbf{x}, t_n), t_n = nh$, we obtain, in the continuous time limit $h \to +0$,

$$(\partial_t^2 - \nabla^2 + m^2)\phi + \frac{\lambda}{3!}\phi^3 = 0$$
 . (76)

This is the (3+1) dim ϕ^4 scalar field equation.

10 Appendix B Calculation of Fluctuation Effect

In Sec.4, we have developed the method of calculating the statistical fluctuation occurring in the (1-dim) viscous fluid matter. The background-field method is taken. At the 1-loop approximation, the key quantity to calculate the energy functional $\Gamma[u(x)]$ is the *heat-kernel* $G(x, y; \tau)$ given by (see eq.(32))

$$< x|\mathrm{e}^{-\tau D}|y\rangle \equiv G(x,y;\tau) \quad ,$$
$$(\frac{\partial}{\partial \tau} + D)G(x,y;\tau) = 0 \quad , \quad \lim_{\tau \to +0} G(x,y;\tau) = \delta(x-y) \quad ,$$
$$D = -\epsilon^{-1}\frac{\partial^2}{\partial x^2} + 2u_{n-1}(x)A\frac{d}{dx} - \bar{V}(x) \quad , \quad \bar{V}(x) = -\lambda u_n(x)^2 - m^2 - \frac{1}{h} \quad ,(77)$$

where $|x\rangle$ and $\langle x|$ are Dirac's abstract state vectors. $\epsilon \equiv \tilde{\rho}_0/\sigma$ is explicitly written to show the dimension consistency. We take A = 0 in this appendix. In the text, we take $\epsilon = 1$. For the calculation, in this appendix, we change the scale of τ and D as follows.

$$\tau \rightarrow \frac{\tau}{\epsilon} = \tilde{\tau} , \quad D \rightarrow \epsilon D = \tilde{D} ,$$

$$\tilde{D} = -\frac{\partial^2}{\partial x^2} - \epsilon \bar{V}(x) , \quad [\tilde{\tau}] = L^2 , \quad [\tilde{D}] = L^{-2} , \quad [\epsilon] = 1/LM .$$
(78)

In the following within this appendix, for simplicity we omit the symbol of 'tilde'.

The kernel is formally solved as

$$G(x,y;\tau) = G_0(x-y;\tau) + \int dz \int_0^\tau d\omega S(x-z;\tau-\omega)\epsilon \bar{V}(z)G(z,y;\omega) \quad (79)$$

where $G_0(x-y;\tau)$ and the (heat-)propagator $S(x-y;\tau)$ are given by

$$G_0(x-y;\tau) = \int_{-\infty}^{\infty} \frac{dk}{2\pi} e^{-k^2\tau + ik(x-y)} = \frac{1}{\sqrt{4\pi\tau}} e^{-\frac{(x-y)^2}{4\tau}} , \quad \tau > 0 \quad ,$$

$$(x-y;\tau) = \int \int_{-\infty}^{\infty} \frac{dk}{2\pi} \frac{dk^0}{2\pi} \frac{\exp\{-ik^0\tau + ik(x-y)\}}{-ik^0 + k^2} = \theta(\tau)G_0(x-y;\tau) \quad .(80)$$

They satisfy

S

$$(\frac{\partial}{\partial \tau} - \frac{\partial^2}{\partial x^2})G_0(x - y; \tau) = 0 \quad , \quad \tau > 0 \quad , \quad \lim_{\tau \to +0} G_0(x - y; \tau) = \delta(x - y) \quad , \\ (\frac{\partial}{\partial \tau} - \frac{\partial^2}{\partial x^2})S(x - y; \tau) = \delta(\tau)\delta(x - y) \quad , \quad \lim_{\tau \to +0} S(x - y; \tau) = \delta(x - y) \quad . (81)$$

Up to the first order of \bar{V} ,

$$G(x,x;\tau) = \frac{1}{\sqrt{4\pi\tau}} + \int dz \int_0^\tau d\omega S(x-z;\tau-\omega)\epsilon \bar{V}(z)G_0(z-x;\omega) + O(\bar{V}^2) \quad .(82)$$

The second term is evaluated as

$$\int dz \int_0^\tau d\omega G_0(x-z;\tau-\omega)\epsilon \bar{V}(z)G_0(z-x;\omega) = \int dz \int_0^\tau d\omega \frac{1}{4\pi} \frac{1}{\sqrt{(\tau-\omega)\omega}} \epsilon \bar{V}(z) \exp\{-\frac{\tau}{4(\tau-\omega)\omega}(x-z)^2\} \quad .$$
(83)

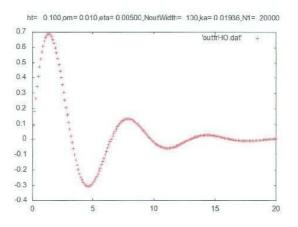
Finally the contribution to $\ln(\det D)^{-1/2} = \frac{1}{2} \int_0^\infty (d\tau/\tau) \operatorname{Tr} G(x, y; \tau) = \frac{1}{2} \int_0^\infty (d\tau/\tau) \int_{-l}^l dx G(x, x; \tau)$ is evaluated as

$$\frac{1}{2} \int_0^\infty d\tau \frac{1}{2} \frac{1}{\sqrt{\tau\pi}} \int dz \epsilon \bar{V}(z) = \frac{1}{4\sqrt{\pi}} \int_0^{\epsilon^{-1}\mu^{-1}} \tau^{-1/2} d\tau \int dz \epsilon \bar{V}(z) = \frac{l}{\sqrt{\pi}} \sqrt{\epsilon\Lambda} - \frac{1}{2\sqrt{\pi\epsilon\mu}} \int_{-l}^l dz \epsilon \left(\lambda u_n(z)^2 + m^2 + \frac{1}{h}\right) \quad , \qquad (84)$$

where the infrared cut-off parameter $\mu \equiv \sqrt{\sigma}/l$ and the ultraviolet cut-off parameter $\Lambda \equiv h^{-1}$ are introduced.³⁷

³⁷ The dimensions of these parameters are $[\mu] = [\Lambda] = M/L$. The space-integral part $(\int dx \cdots)$ in (84) is evaluated as $\int_{-l}^{l} dx \exp\{-(\tau/4(\tau-\omega)\omega)(x-z)^2\} \sim \int_{-\infty}^{\infty} dx \exp\{''\} = 2\sqrt{\pi(\tau-\omega)\omega/\tau}$ where *l* is safely extended to infinity.

Figure 8: The movement x_n , (57), of the frictional harmonic oscillator Fig.2 with the parameters (66) (Elasticity dominate). The step-wise solution reproduces the analytic solution (85).



11 Appendix C Simulation of Frictional Harmonic Oscillator

In Sec.6, we take the frictional harmonic model Fig.2. Some simulation results (Fig.3, Fig.4, Fig.5) are shown there. In this appendix, we show additional results.

The step-wise solution (57), x_n , is shown in Fig.8. It reproduces the analytic solution.

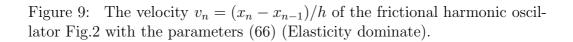
$$x(t) = e^{-\eta' t/2} \sin(\sqrt{4\omega^2 - \eta'^2} t/2) \quad ,$$

$$0 \le t \le 2000 \quad , \quad x(0) = 0 \quad , \quad \dot{x}(0) = \sqrt{4\omega^2 - \eta'^2}/2 = (1.94 \times 10^{-2})/2 \quad .(85)$$

The velocity $v_n = (x_n - x_{n-1})/h$ is shown in Fig.9. The sum of the system energy <u>SysE</u>_n (Fig.4) and the dissipative energy <u>DisE</u>_n (Fig.3) is shown in Fig.10.

12 Appendix D Spring-Block Model

In Sec.6, the movement of the harmonic oscillator with friction was examined. Here we treat the movement of a block which is pulled by the spring which moves at the constant speed \bar{V} . See Fig.11. The block moves on the surface



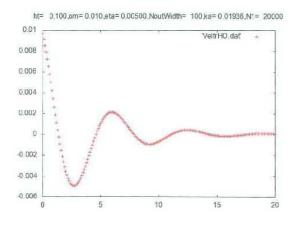


Figure 10: The system energy (\underline{SysE}_n , Fig.4) plus the dissipative energy (\underline{DisE}_n , Fig.3) of the frictional harmonic oscillator Fig.2 with the parameters (66) (Elasticity dominate).

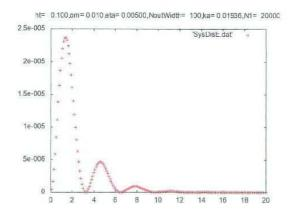
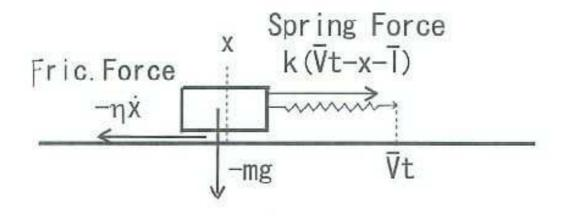


Figure 11: The spring-block model, (88).



with friction. We take the following n-th energy function to define the step flow.

$$K_n(x) = V(x) - hnk\bar{V}x + \frac{m}{2h^2}(x - 2x_{n-1} + x_{n-2})^2 + \frac{\eta}{2h}(x - x_{n-1})^2 + K_n^0 \quad ,$$
$$V(x) = \frac{kx^2}{2} + k\bar{l}x \quad ,(86)$$

where η is the friction coefficient and m is the block mass. The potential V(x) has two terms: one is the harmonic oscillator with the spring constant k, and the other is the linear term of x with a new parameter \bar{l} (the natural length of the spring). \bar{V} is the velocity (constant) with which the front-end of the spring moves. K_n^0 is a constant which does not depend on x. It will be fixed later. The *n*-th step x_n is determined by the energy minimum principle: $\delta K_n(x)|_{x=x_n} = 0$.

$$\frac{k}{m}(x_n + \bar{l} - nh\bar{V}) + \frac{\eta}{m}\frac{1}{h}(x_n - x_{n-1}) + \frac{1}{h^2}(x_n - 2x_{n-1} + x_{n-2}) = 0 \quad \text{or}$$

$$x_n = \frac{\omega^2(-\bar{l} + nh\bar{V}) + \frac{\eta'}{h}x_{n-1} + \frac{1}{h^2}(2x_{n-1} - x_{n-2})}{\omega^2 + \frac{\eta'}{h} + \frac{1}{h^2}}, \ \omega \equiv \sqrt{\frac{k}{m}}, \ \eta' \equiv \frac{\eta}{m} \quad .(87)$$

For the continuous limit: $h \to 0, nh = t_n \to t, (x_n - x_{n-1})/h \to \dot{x}, (x_n - 2x_{n-1} + x_{n-2})/h^2 \to \ddot{x}$, the above recursion relation reduces to the following

differential equation.³⁸

$$m\ddot{x} = k(\bar{V}t - x - \bar{l}) - \eta\dot{x} \quad . \tag{88}$$

We keep the step-wise approach. The system energy given by $K_n(x_n)$. Taking the constant term K_n^0 as

$$K_n^0 = -V(x_n) - \frac{m}{2h^2}(x_n - 2x_{n-1} + x_{n-2})^2 + hnk\bar{V}x_n + V(x_0) + \frac{m}{2h^2}(x_1 - x_0)^2, (89)$$

the energy is given as

$$K_n(x_n) = \frac{\eta}{2h}(x_n - x_{n-1})^2 + V(x_0) + \frac{m}{2h^2}(x_1 - x_0)^2 \quad , \tag{90}$$

This is the same as (65). We have taken the constant term K_n^0 , (89), in such a way that the system keeps the constant energy when the energy dissipation does not occur. The first three terms in (89) comes from the following relation derived from (88).

$$\left[\frac{m}{2}\dot{x}^{2} + \frac{k}{2}x^{2} + k\bar{l}x\right]_{0}^{t} + \left[-k\bar{V}xt\right]_{0}^{t} + \int_{0}^{t}(\eta\dot{x}^{2} + k\bar{V}x)dt = 0 \quad . \tag{91}$$

We use the equation : $\int_0^t (-k\bar{V}\dot{x}t)dt = \left[-k\bar{V}xt\right]_0^t + \int_0^t (k\bar{V}x)dt$. The terms bracketed above correspond to the first three terms in $K_n(x_n)$ which is obtained by taking $x = x_n$ in (86). Those terms are regarded as Markovian and canceled by the first three terms in (89).

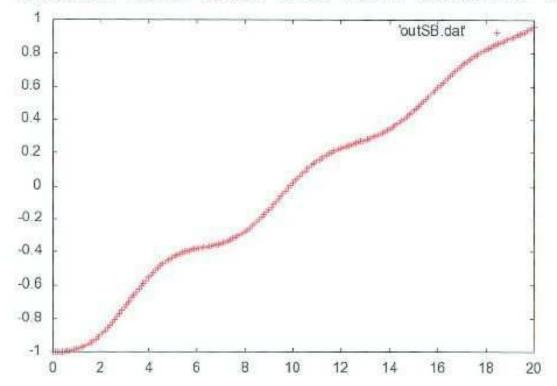
The graphs of movement $(x_n, \text{eq.}(87))$ and energy change $(K_n(x_n), \text{eq.}(90))$ are shown in Fig.12 and Fig.14 respectively. The velocity change $(v_n \equiv (x_n - x_{n-1})/h)$ is also shown in Fig.13. From the graphs, we see this system does the *stick-slip* motion. The stick regions correspond to the neighbor of the local minimums in the velocity change Fig.13. The system oscillates periodically in the velocity (Fig.13) and in the energy (Fig.14). The oscillation amplitudes decay as the step goes (relaxation). Finally the system reaches the steady energy-state as $n \to \infty$, (26).

13 Acknowledgment

This work has finished during the author's stay in DAMTP, Cambridge. He thanks all members for the hospitality, especially G. W. Gibbons for

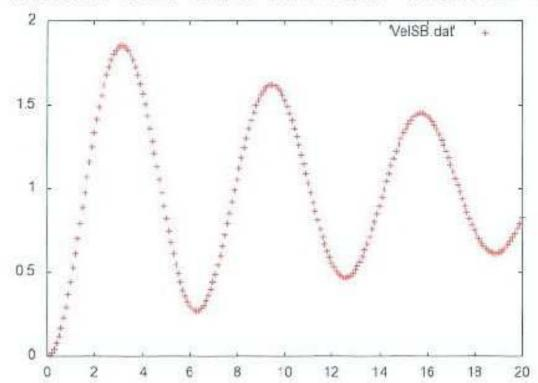
 $^{^{38}}$ This equation is called spring-block model and is used to explain some aspects (stick-slip motion, etc) of the earthquake[29].

Figure 12: Spring-Block Model, Movement (87), $h=0.0001, \omega = \sqrt{k/m}=10.0, \eta' = \eta/m=1.0, \bar{V}=1.0, \bar{l}=1.0$, total step no =20000. The horizontal axis is $n \times h \times \omega$. The step-wise solution (87) correctly reproduces the analytic solution: $x(t) = e^{-\eta' t/2} \bar{V} \{ (\eta'^2/2\omega^2 - 1)(\sin \Omega t)/\Omega + (\eta'/\omega^2) \cos \Omega t \} - \bar{l} + \bar{V}(t - \eta'/\omega^2)$, $\Omega = (1/2)\sqrt{4\omega^2 - \eta'^2} = 9.99$, $0 \le t \le 2$, $x(0) = -\bar{l}, \dot{x}(0) = 0$.



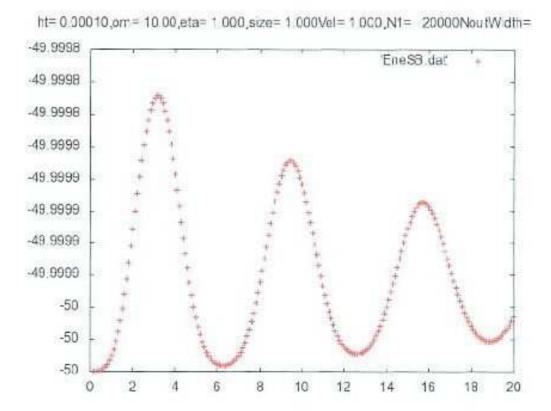
ht= 0.00010.om= 10.00.eta= 1.000.size= 1.000Vel= 1.000.N1= 20000NoutWidth= 100

Figure 13: Velocity $(x_n - x_{n-1})/h \equiv v_n$, $h=0.0001, \omega = \sqrt{k/m} = 10.0, \eta' = \eta/m = 1.0, \bar{V} = 1.0, \bar{l} = 1.0$, total step no =20000.



ht= 0 00010,pm= 10.00,eta= 1 000,s ze= 1.000Vel= 1.000,N*= 20000NputWidth= 100

Figure 14: Spring-Block Model, Energy Change (90), $h=0.0001, \omega = \sqrt{k/m}=10.0, \eta' = \eta/m=1.0, \bar{V}=1.0, \bar{l}=1.0$, total step no =20000.



comments about this work. He also thanks N. Kikuchi (Keio Univ., Japan) for introducing his theory[2]. The present research starts from it. Finally the author thanks K. Mori (Saitama Univ., Japan) for the continual advices about mathematics and physics which leads to this work. This research project is financially supported by University of Shizuoka. (March 2013)

The content is now improved and was reported in some workshops and conferences[30].

References

- G. W. Gibbons, "The emergent nature of time and the complex numbers in quantum cosmology", The Arrows of Time, Fundamental Theories of Physics Vol.172, Houghton et al (eds.), pp 107-146, Springer 2012. arXiv: 1111.0457
- [2] N. Kikuchi, An approach to the construction of Morse flows for variational functionals in "Nematics-Mathematical and Physical Aspects", eds. J. -M. Coron, J. -M. Ghidaglia and Hélein, NATO Adv. Sci. Inst. Ser. C: Math. Phys. Sci. 332, Kluwer Acad. Pub., Dordrecht-Boston-London, 1991, p195-198
- [3] N. Kikuchi, A method of constructing Morse flows to variational functionals. Nonlin. World 131(1994)
- [4] L. Ma and I. Witt, arXiv: 1203.2225[math.DG] "Discrete Morse flow for Ricci flow and porous media equation"
- [5] S. Succi, "The Lattice Boltzmann Equation", Oxford University Press Inc., New York, 2001
- [6] B. S. DeWitt, Phys. Rev. **162**, 1195, 1239(1967)
- [7] G. 't Hooft, Nucl.Phys.**B62**(1973)444
- [8] M. B. Green, J. H. Schwartz and E. Witten, Superstring theory, Vol.I and II, Cambridge Univ. Press, c1987, Cambridge
- [9] J. Polchinski, STRING THEORY, Vol.I and II, Cambridge Univ. Press, c1998, Cambridge
- [10] J.M. Maldacena, Adv.Theor.Math.Phys.2(1998)231 [Int. J. Theor. Phys.38(1999)1113], arXiv:hep-th/9711200

- [11] S. S. Gubser, I. R. Klebanov and A. M. Polyakov, Phys.Lett.B428(1998)105, arXiv:hep-th/9802109
- [12] E. Witten, Adv. Theor. Math. Phys. 2(1998)253, arXiv:hep-th/9802150
- [13] M. Natsuume, AdS/CFT Duality User Guide (Lecture Notes in Physics), Springer, c2015
- [14] M. Ammon and J. Erdmenger, Gauge/Gravity Duality: Foundations and Applications, Cambridge University Press, c2015
- [15] M. Natsuume, Prog. Theor. Phys. Suppl. 174: 286(2008), arXiv:0807.1394[nucl-th]
- [16] J. Schwinger, Phys.Rev.82(1951)664
- [17] M.L. Bellac, F. Mortessagne and G.G. Batrouni, "Equilibrium and Non-Equilibrium Statistical Thermodynamics", Cambridge Univ. press, Cambridge, 2004
- [18] S. Weinberg, "The Quantum Theory of Fields I", Cambridge Univ. press, Cambridge-New York-Melbourne, 1995, p499
- [19] S. Ichinose, J.Phys:Conf.Ser.258(2010)012003, arXiv:1010.5558, Proc. of Int. Conf. on Science of Friction 2010 (Ise-Shima, Mie, Japan, 2010.9.13-18).
- [20] S. Ichinose, arXiv:1004.2573, "Geometric Approach to Quantum Statistical Mechanics and Minimal Area Principle", 2010, 28 pages.
- [21] S. Ichinose, Prog. Theor. Phys. 121 (2009) 727, arXiv:0801.3064v8 [hep-th].
- [22] S. Ichinose, "Casimir Energy of 5D Warped System and Sphere Lattice Regularization", arXiv:0812.1263[hep-th], US-08-03, 61 pages.
- [23] S. Ichinose, "Casimir Energy of AdS5 Electromagnetism and Cosmological Constant Problem", Int.Jour.Mod.Phys.24A(2009)3620, Proc. of Int. Conf. on Particle Physics, Astrophysics and Quantum Field Theory: 75 Years since Solvay (Nov.27-29, 2008, Nanyang Executive Centre, Singapore), arXiv:0903.4971
- [24] S. Ichinose, J. Phys. : Conf.Ser.222(2010)012048. Proceedings of First Mediterranean Conference on Classical and Quantum Gravity (09.9.14-18, Kolymbari, Crete, Greece). arXiv:1001.0222[hep-th]

- [25] S. Ichinose, "New Regularization in Extra Dimensional Model and Renormalization Group Flow of the Cosmological Constant", Proceedings of the Int. Workshop on 'Strong Coupling Gauge Theories in LHC Era'(09.12.8-11, Nagoya Univ., Nagoya, Japan) p407, eddited by H. Fukaya et al, World Scientific. arXiv:1003.5041[hep-th]
- [26] S. Ichinose, J. Phys. : Conf.Ser.384(2012)012028, Proceedings of DSU2011 (2011.9.26-30, Beijin, China). arXiv:1205.1316[hep-th]
- [27] R.P. Feynman, "Statistical Mechanics", W.A.Benjamin, Inc., Massachusetts, 1972
- [28] W. Yourgrau and S. Mandelstam, "Variational Principles in Dynamics and Quantum Theory", Dover Publications, Inc., New York, 1952, 1968, 1979
- [29] S. Ichinose, "Non-equilibrium Statistical Approach to Friction Models", Tribology International (Elsevier), in press. arXiv:1404.6627
- [30] S. Ichinose, JPS Conf.Proc. 1, 013103(2014), Proc. of the 12th Asia Pacific Phys. Conf., arXiv:1308.1238(hep-th)