A Diffusion Process on Riemannian Manifold for Visual Tracking

Marcus Chen, Cham Tat Jen, Pang Sze Kim, Alvina Goh


Abstract—Robust visual tracking for long video sequences is a research area that has many important applications. The main challenges include how the target image can be modeled and how this model can be updated. In this paper, we model the target using a covariance descriptor, as this descriptor is robust to prochanges, that commonly occur in visual tracking. We model introduce a new dynamical model for the template update using a descriptors lie in. This is done using log-transformed space of the semidefinite matrices. Modeling template variations and poses the uncertainties relating to the kinematic states and the temp posterior distribution of the kinematic states and the template is approach can be robust to changes in illumination, poses and outperformed the current state-of-the-art algorithm - the increwhen a target underwent fast poses changes and also maintain Index Terms—Tracking, Particle filtering, Template update, Ger space.
 INTRODUCTION
 Visual tracking is an important vision research topic that has many applications, ranging from motion-based recognition [7], surveillance [18], humanusing a covariance descriptor, as this descriptor is robust to problems such as pixel-pixel misalignment, pose and illumination changes, that commonly occur in visual tracking. We model the changes in the template using a generative process. We introduce a new dynamical model for the template update using a random walk on the Riemannian manifold where the covariance descriptors lie in. This is done using log-transformed space of the manifold to free the constraints imposed inherently by positive semidefinite matrices. Modeling template variations and poses kinetics together in the state space enables us to jointly quantify the uncertainties relating to the kinematic states and the template in a principled way. Finally, the sequential inference of the posterior distribution of the kinematic states and the template is done using a particle filter. Our results shows that this principled approach can be robust to changes in illumination, poses and spatial affine transformation. In the experiments, our method outperformed the current state-of-the-art algorithm - the incremental Principal Component Analysis method [34], particularly when a target underwent fast poses changes and also maintained a comparable performance in stable target tracking cases.

Index Terms—Tracking, Particle filtering, Template update, Generative Template Model, Riemannian manifolds, log-transformed

based recognition [7], surveillance [18], human-不 computer interaction [10], etc. It also covers many aspects of computer vision problems, such as target feature representation [46], feature selection [9], and feature learning [15]. Even though it has been actively researched for decades, many challenges remain espe-cially with changes in target poses and appearance, and illumination in a long video sequence. Figure 1 shows two simple examples of how a target can vary over a short time interval. Often these challenges are common and require a good solution in order for long stable tracking in many real life tasks. There are generally three common approaches to deal with target appearance variations. First is to use robust or invariant target features such as scale invariant feature transformation and color histogram [3]. However, as shown by Figure 1, target appearance can change significantly over time, and end up totally different from the starting frame due to variations in target poses and image illumination. The second approach is to employ a complete set of possible target models [4], aiming to model possible target variations.

Fig. 1. Target patches for successive 871 frames, from #1, 31, ...871 from 2 video sequences. Target changes in both illumination, poses, appearances even after being affine warped to a standard size.

However, this requires learning of the target model 26 in advance and can hardly be scalable. Finally, the 27 last approach is to update the template gradually 28 as it evolves. Note that in this paper, we loosely 29 use the term template for target representation, and 30 do not strictly limit to the image patches. There are 31



[•] Marcus Chen and Cham Tat Jen are with the Department of School of Computer Engineering, Nanyang Technological University, is with the Department.

Pang Sze Kim and Alvina Goh are with DSO National Laboratories, Singapore.

several choices for a target template found in the
literature. For example, [38] uses the histogram of
oriented gradients, while [3] uses the color histogram,
[45] L1 sparse representation, [23] active appearance
model, [34] principal subspace of image patches, and
[31] features covariance.

The template update problem can be expressed mathematically as Eqn. (1).

49

$$\overline{T_t} = f\left(T_t, \overline{T_{t-1}}\right) \tag{1}$$

where $T_t, \overline{T_t}, t \in [1, 2, ...]$ are the estimated and up-42 dated templates respectively at time t. However, as 43 shown in [23], target template updating is a challeng-44 ing task. According to [23], if the template was not 45 updated at all, the template would become outdated 46 47 shortly and cannot be used for matching as the target appearance would have undergone changes tempo-48 rally. On the other hand, update at every frame would 49 result in accumulation of small errors, and eventually 50 a template drift and loss target information. 51

Recognizing the importance of template update, 52 many methods have been proposed. One common 53 and intuitive approach is to use linear updating func-54 tion in the respective feature spaces, such as [31] 55 on the covariance manifold. This will smoothen the 56 changes between the estimated Template and updated 57 template. Similarly, Kalman filter has also been used 58 in [25] to track template features variables, but not 59 target trajectory. On the other hand, there are three 60 well-known template update algorithms in the litera-61 ture, namely template alignment [23], Online Expec-62 tation and Maximization (EM) [19], and incremental 63 subspace method [34]. Here, we briefly survey these 64 three algorithms. 65

In template alignment method, [23] proposes a 66 heuristic but robust criteria to decide whether to 67 update the template at time t. The basic idea is to 68 keep the starting template to correct the drift of the 69 estimated template. The latest estimated template is 70 first matched to the previous updated template. It is 71 then warped before checking with the first template. 72 For a small template displacement, this method works 73 74 very well. However, by imposing alignment between the latest template and the first template, this method 75 inherently limit target poses changes to a warping 76 model. 77

The online EM method [19] employs a mixture of 78 three template distributions to account for template 79 variations, namely, long term stable template, interframe 80 variational template, and outlier template. These tem-81 plates model stable appearance of target, interframe 82 changes in appearance of poses, and occlusion or 83 outliers respectively. Employing a Gaussian mixture 84 model, parameters and membership are estimated on 85 the fly using online EM. In this framework, each pixel 86 in the target patches is assumed to be independent 87 and consequently more stable pixels tend to gain more weights in the similarity measure. This coulds gradually drift the template in the presence of more ⁹⁰ stable background pixels. ⁹¹

The third algorithm is to represent the target in 92 its eigenspace, proposed by [34]. The posterior es-93 timates of the template are collected over an inter-94 val, and these estimates are then analyzed online 95 through an Incremental Principal Component Anal-96 vsis method(IPCA). This method can capture changes 97 in template variation in eigenbases. The mean of the posterior estimates are also kept as stable templates. 99 The authors have tested IPCA with various video 100 sequences, and demonstrated its great robustness to 101 the template variations due to pose changes and illu-102 mination changes. Figure 2 illustrates an incremental 103 update of eigenbases and means. The images in the 104 3^{rd} row show how the eigenbases evolve over time. 105 It has been shown in the paper that the updated 106 templates could almost reconstruct the original im-107 age samples over the sequence, reflecting the ability 108 of the eigenbases to model temporal variations. Al-109 though IPCA is often very robust and can track target 110 very accurately even in noisy, low contrast image 111 sequences, IPCA falls short when the target undergoes 112 fast pose changes and dramatic illumination changes 113 as stated on the paper. This may be because PCA 114 inherently assumes that the target templates over time 115 are from a Gaussian distribution. In abrupt changes 116 in poses and illumination, this assumption does not 117 hold. The unimodal distribution also requires good 118 pixel-wise alignment between the posterior estimate 119 and eigenbases, otherwise uncertainties in template 120 alignment would contribute to template variance and 121 may lead to non-informative basis. A good example 122 from the paper is shown in Figure 2. One can see 123 that from frames #600 to #636, the eigenbases are not 124 representative anymore and the tracker loses track of 125 the target.



(a) Representative (b) Eigenbases of (c) Eigenbases are not eigenbases misaligned target representative regions

Fig. 2. Results of incremental subspace method on the Sylvester sequence. Pixel-wise misalignment could render eigenbasis non-representative. The 1^{st} row are the sample frames. The 2^{nd} row images are the current sample mean, tracked region, reconstructed image, and the reconstruction error respectively. The 3^{rd} and 4^{th} rows are the top 10 principal eigenbases.

So far, most of the current state-of-the-art algo-127 rithms update templates in an out-of-chain manner, 128 by assuming the posterior estimate is "good enough" 129 for template update with pixel-wise alignment. If the 130 target poses posterior estimate is inaccurate or there 131 is a mis-alignment between the estimated and last 132 updated template, the update methods will gradually 133 drift. On the other hand, if the template update is not 134 good, then the posterior estimate of target poses is 135 unlikely to be accurate. These coupled dual problems 136 often render these methods unable to track well when 137 the targets undergo fast changes in poses or non-rigid 138 transformation. However, robustness to fast target 139 poses has many real life applications such as human 140 141 tracking, maritime target tracking, etc.

To solve these dual problems faced by the exist-142 ing state-of-the-art algorithms, [8] introduces a novel 143 approach to simultaneously quantify these two uncer-144 tainties by including both of them into the state space 145 of a Bayesian framework, instead of just target poses 146 in the exist methods. In this manner, no posterior 147 estimate is used for updating, instead better matched 148 multiple hypothesized templates are propagated au-149 tomatically. 150

Paper contributions. To the best of our knowledge, 151 almost all the state-of-art algorithms use out-of-chain 152 template updating methods. That is to say, the up-153 dating of template model is done after obtaining the 154 posterior estimate of the targets position. In this paper, 155 we propose a method to update target model in 156 tandem with the target kinematics. In other words, 157 we model the target template as a part of the state 158 space. We choose the covariance descriptor for the 159 target descriptor as it is more robust to problems 160 such as pixel-pixel misalignment and changes in pose 161 and illumination. Since positive definite covariance 162 matrices form a Riemannian manifold, we model the 163 target template model variation by a random walk 164 on the covariance Riemannian manifold. We propose 165 a novel superior template propagation mechanism in 166 the log-transformed space of the manifold to free the 167 constraints imposed inherently by positive semidef¹⁸ 168 nite matrices, leading to a greater ability in dealing 169 with template variations. Our resultant method out-170 performs the state-of-the-art Incremental PCA algo-171 rithm [34] in dealing with fast moving and changing 172 targets, as will be clearly shown in the experiments 173 section. 174

The paper is organized as follows: Section 2 gives 175 a brief introduction to both covariance descriptors 176 and Riemannian manifold, Section 3 gives a Bayesian 177 formulation of simultaneous inference of both target 178 kinetics and template posterior distribution, Section 4 179 analyzes the template generative process. In Section 180 5, we empirically compare our results with IPCA and 181 give a short discussion. Finally, section 6 concludes 182 this paper.

2 TARGET COVARIANCE DESCRIPTOR

In this section, we explain the motivation of using co-185 variance descriptor and its operation on Riemannian 186 manifold. 187

2.1 **Covariance Descriptor**

A covariance descriptor is defined as follows:

$$C = \frac{1}{N-1} \sum_{i=1}^{N} \left(f(i) - \bar{f} \right) \left(f(i) - \bar{f} \right)^{T}$$
(2) 190

where f is a feature vector, $\bar{f} = \frac{1}{N} \sum_{i=1}^{N} (f(i))$ is the mean of the feature vector over N pixels in the target region. In this paper, we use the following 9-193 dimensional feature vector: 194

$$f(i) = \begin{bmatrix} x_w, y_w, I(x_w, y_w), |I_{x_w}|, |I_{y_w}|, \sqrt{I_{x_w}^2 + I_{y_w}^2}, \\ |I_{x_w}|, |I_{$$

$$\arctan \frac{|I_{x_w}|}{|I_{y_w}|}, |I_{xx_w}|, |I_{yy_w}|$$
 . (3) 196
197

They are x, y coordinates, pixel intensity, x, y directional intensity gradients, gradient magnitude and 199 angle, and second order gradients respectively. w200 denotes that these features are extracted after warping 201 image patches to a standard size. 202

Since its proposed use in human detection [40], 203 covariance descriptor has gained popularity for many 204 applications, such as face recognition [26], license 205 plate detection [30], and tracking [31], [45]. Some main 206 advantages of choosing the covariance descriptor [42] 207 to model the template include its lower dimensional-208 ity of $\frac{1}{2}(d^2 + d)$ (45 in this paper as d = 9), compared 209 to its number of target pixels $(32 \times 32 = 1024$ in this 210 paper), its ability to fuse multiple possibly correlated 211 features, and its robustness to match targets in differ-212 ent views and poses. 213

By its definition, covariance matrix is clearly a posi-214 tive semi-definite matrix, which lies on a Riemannian 215 manifold. We will now briefly explain some basic 216 operations on the Riemannian manifold. 217

2.2 **Riemannian Manifold**

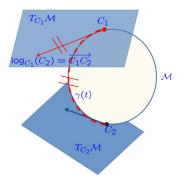


Fig. 3. The geodesic distance is the norm of a vector on the tangent space $T_{C_1}\mathcal{M}$ of at point C_1 on the manifold \mathcal{M}

188 189

184

191 192

TABLE 1 Operations in Euclidean and Riemannian spaces

Euclidean space	Riemannian manifold
$C_j = C_i + \overrightarrow{C_i C_j}$	$C_j = \exp_{C_i}(\overrightarrow{C_i C_j})$
$\overrightarrow{C_i C_j} = C_j - C_i$	$\overrightarrow{C_i C_j} = \log_{C_i}(C_j)$
$\operatorname{dist}(C_i, C - j) = \ C_j - C_i\ $	$\operatorname{dist}(C_i, C_j) = \ \overrightarrow{C_i C_j}\ _{C_i}$

A Riemannian manifold \mathcal{M} is a differential manifold and each of its tangent space $T_{C_i}\mathcal{M}$ has a metric function g which defines the dot products between any two tangent vectors y_k, y_l . The covariance descriptor is a point on the manifold \mathcal{M} , the following operations can be applied to it. The Riemannian metric:

$$\{y_k, y_l\}_{C_i} = \operatorname{trace}\left(C_i^{\frac{1}{2}} y_k C_i^{-1} y_l C_i^{-\frac{1}{2}}\right).$$
(4)

221

23 23

The exponential map $\exp_{C_i} : T_{C_i}\mathcal{M} \to \mathcal{M}$, takes a tangent vector at point C_i and maps to another point C_i :

$$C_{j} = \exp_{C_{i}}(y) = C_{i}^{1/2} \exp\left(C_{i}^{-\frac{1}{2}}yC_{i}^{-\frac{1}{2}}\right)C_{i}^{\frac{1}{2}}, \quad (5)$$

The inverse of the exponential map is the logarithm map, which takes a starting point C_i and destination C_i , maps to the tangent vector y at point C_i .

235
$$y = \log_{C_i} C_j = C_i^{\frac{1}{2}} \log \left(C_i^{-\frac{1}{2}} C_j C_i^{-\frac{1}{2}} \right) C_i^{\frac{1}{2}}.$$
 (6)

Finally, the distance between two covariance matrices C_i and C_j is given as:

²³⁹
$$d(C_i, C_j) = \sqrt{\sum_{k=1}^d \ln^2 \lambda_k (C_i, C_j)},$$
 (7)

where $\lambda_k (C_i, C_j)$ are the generalized eigenvalues of C_i and C_j . That is, $\lambda_k C_i v_k - C_j v_k = 0$, and d is the dimension of the covariance matrices.

Note that $\exp_{C_i}(\cdot)$ and $\log_{C_i}(\cdot)$ are maps on the Riemannian manifold, whereas $\exp(\cdot)$ and $\log(\cdot)$ denote the normal matrix exponential and logarithmic operations. Both $\exp_{C_i}(y)$ and tangent vector y are both $d \times d$ matrices in this paper.

249 2.3 Motivation of Manifold Modeling

High dimensional image data often lies in low di-250 mensional manifold. For an example, a collection of 251 rotated handwriting zeros in Figure 4 lie in a dimen-252 sion of $28 \times 28 = 784$ using vectorized representation, 253 but have only one rotational parameter. Popular di-254 mensional reduction methods such as ISOMAP [39], 255 eigenmap [2], LLE [35] model data using manifold 256 structures. In visual tracking, the target patches in 257 the image sequence are implicitly bounded by the 258 target's degree of freedom captured by images, such 259 as rotation, translation, scaling etc. These implicit 260 parameters modeled using low dimensional manifold 261 could capture image distance. The simplest and yet




Fig. 4. A collection of rotated handwriting zeros by the angle of 45^0 each time.

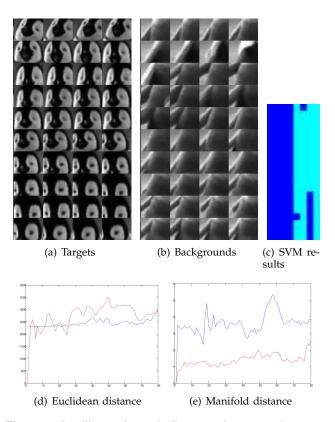


Fig. 5. An illustration of distance between images can be better modeled on a manifold, a sequence of dancing penguin from youtube. In (d), Euclidean distance between targets is larger than the distance between target and background; and not on the manifold space. Furthermore, in (e), SVM cannot linearly separate the targets from backgrounds in vectorized Euclidean space.

most popular distance measure between images is Euclidean distance between the vectorized images. A simple example of the head of dancing penguin from youtube is adopted to illustrate in Figure 5 that the manifold of covariance descriptor can model the image distance better and can separate target patches from the background better. Using Euclidean distance, take distance between target patches and first target

345

patch could be larger than the one between the background and the first target patch. Furthermore, a test
of support vector machine using linear kernel showed
that some background patches are classified into the
target patches. On the other hand, the separation
between target patches and background patches were
separated shown in Figure 5e.

278 **3 BAYESIAN FRAMEWORK**

In this section, we use a standard Bayesian framework
[33] to formulate tracking of both template and kinetics as follows:

262
$$P(C_t, \mathbf{s}_t | z_{1:t}) \propto P(z_t | C_t, \mathbf{s}_t) \int P(\mathbf{s}_t, C_t | \mathbf{s}_{t-1}, C_{t-1})$$

263 $P(C_{t-1}, \mathbf{s}_{t-1} | z_{1:t-1}) d\mathbf{s}_{t-1} dC_{t-1},$ (8)

where z_t is the measurement, \mathbf{s}_t is the kinetic state variables, C_t is the covariance descriptor, $P(C_t, \mathbf{s}_t | z_{1:t})$ is the posterior probability of target template and pose given the measurement, $P(z_t | C_t, \mathbf{s}_t)$ is the observational model, and $P(\mathbf{s}_t, C_t | \mathbf{s}_{t-1}, C_{t-1})$ is the dynamical model. They are further elaborated in the following subsections.

292 3.1 Dynamical Model

The state space in our paper includes both target kinetic variables s_t and template covariance descriptor C_t . The state variables are defined in Eqns. (9) and (10), and we would like to estimate them through the Bayesian framework in Eqn.(8). These state variables are propagated from time t - 1 to t through a dynamical model $P(\mathbf{s}_t, C_t | \mathbf{s}_{t-1}, C_{t-1})$.

300
$$\mathbf{s}_t = [x_t, y_t, \dot{x}_t, \dot{y}_t, h_t, \theta_t],$$
 (9)

$$C_{t} = \operatorname{cov}(x_{w}, y_{w}, I(x_{w}, y_{w}), |I_{x_{w}}|, |I_{y_{w}}|, \operatorname{arctan} \frac{|I_{y_{w}}|}{|I_{x_{w}}|}, \sqrt{I_{x_{w}}^{2} + I_{y_{w}}^{2}}, |I_{xx_{w}}|, |I_{yy_{w}}| \right),$$
(10)

where x_t, y_t are the spatial coordinates of the target 304 center position at time t, \dot{x}_t , \dot{y}_t are the velocities, h_t 305 is the scaling factor, and θ_t is the orientation. x_w, y_w 306 are the coordinates of a pixel on the standard target 307 patch warped from $x_t, y_t, I(x_w, y_w)$ is the pixel inten-308 sity and $\{I_{x_w}, I_{y_w}\}$ are the patch intensity gradients, 309 $\{I_{xx_w}, I_{yy_w}\}$ are the second order gradients. Assuming 310 independence between kinetic variables and covari-311 ance, we model the joint dynamics as follows: 312

313
$$P(\mathbf{s}_t, C_t | \mathbf{s}_{t-1}, C_{t-1}) = P(\mathbf{s}_t | \mathbf{s}_{t-1}) P(C_t | C_{t-1}),$$
 (11)

$$\mathbf{s}_t = k(\mathbf{s}_{t-1}) + u_t,$$

$$C_t = \exp_{C_{t-1}}(n_t).$$
 (13)

k is the kinetic model and we use a near constant velocity linear model $k(\mathbf{s}_{t-1}) = A\mathbf{s}_{t-1}$. u_t is generated with an interacting Gaussian models with a jumping probability of [0.9, 0.1] to model sudden changes in target poses. As for template dynamical models $n_t \in T_{C_i}\mathcal{M}$ is a random process on the tangent plane of manifold \mathcal{M} . An example of this could be the Brownian motion process as described by [17]. In this paper, we choose to model the template dynamical model in log-transformed space of the manifold as follows: 327

$$C_t = \exp(\log(C_{t-1}) + w_t)$$
(14) 328

where
$$w_t \sim N(0, \Sigma), \ \Sigma_{i,j} = \Sigma_{j,i} \sim N\left(0, \sigma_{i,j}^2\right)$$
 32

$$P(\log(C_t)) \propto \exp\left(-\frac{1}{2} \sum_{i \le j, i, j \in [1,d]} \frac{w_t(i,j)^2}{\sigma_{i,j}^2}\right) \quad (15) \quad {}_{33}$$

where w_t is simply a random symmetric matrices and 332 $N(0, \sigma_{i,j}^2), i, j \in [1, d]$ are normal distributions. Ac-333 cording to [1], the matrix exponential function maps a 334 symmetric matrix to its corresponding positive semi-335 definite, $exp : Sym(d) \rightarrow Sym^+(d)$, and it is one-to 336 one mapping. As such, the generated samples of C_t 337 is always a positive semi-definite (PSD) matrix. This 338 frees the inherent constraints of positive eigenvalues 339 in a PSD matrix. This distribution may be considered 340 as a log-normal distribution of the PSD matrices as 341 defined in [36]. 342

$$C_t^{-1}C_{t-1} = \exp(-\log(C_{t-1}) - w_t)\exp(\log(C_{t-1}))$$
(16) 343
= $\exp(-w_t)$ 344

Generalized Eigenvalues:

 λ_k

(12)

$$C_{t}v - C_{t-1}v = 0$$

$$C_{t}^{-1}C_{t-1}v = \lambda_{k}v$$

$$exp(-w_{t})v = \lambda_{k}v$$

$$d(C_{t-1}, C_{t}) = \left[\sum_{k=1}^{d} \left[\ln^{2}\lambda_{k} \left(exp(-w_{t})\right)\right]\right]^{1/2} \quad (17) \quad {}^{346}$$

$$= \left[\sum_{k=1}^{d}\lambda_{k}^{2}(w_{t})\right]^{1/2}, if \quad \exists w_{t}^{-1}$$

347

In this paper, for d = 9, w_t 's eigenvalues $\lambda_1(w_t) \geq 348$ $\lambda_2(w_t) \geq ... \geq \lambda_9(w_t)$ can be bounded according 349 to [47], assuming the entries of the noise matrix are 350 bounded by [a, b], i.e. $a \leq w_t(i, j) \leq b$: 351

$$\lambda_{9}(w_{t}) \geq \begin{cases} \frac{1}{2} \left(9a - \sqrt{a^{2} + 80b^{2}}\right) & |a| < b\\ 9a & \text{otherwise.} \end{cases}$$
(18) 352

$$\lambda_1(w_t) \le \begin{cases} \frac{1}{2} \left(9b + \sqrt{a^2 + 80b^2}\right) & |a| < b \\ 9b & \text{otherwise.} \end{cases}$$
(19)

In other words, the eigenvalues are roughly within an order of magnitude of $\max(\sigma_{i,j})$ for this random process. In this way, the template diffusion spread on the manifold can be easily managed by choosing an **a**ppropriate $\max(\sigma_{i,j})$ in w_t .

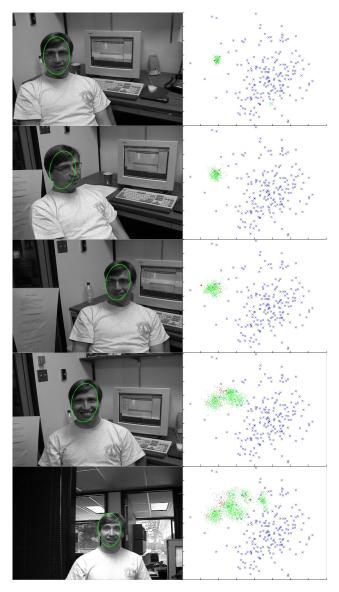


Fig. 6. Evolution of template and generated templates, frame #1, 101, 201, 501, 801, Green cross: top 10 similar generated templates, Red: ground truth, Blue cross: the background.

360 3.2 Observation Model

The observation model $P(z_t|C_t, \mathbf{s}_t)$ measures the likelihood of a target given target poses and template values, it is modeled as follows:

$$P(z_t|C_t, \mathbf{s}_t) \sim N(0, \sigma^2), \tag{20}$$

 $z_t = d(C_t, C_t^*),$

36

366

$$C_t^* = g(\mathbf{s}_t, \operatorname{Image}),$$

³⁶⁷
₃₆₈
$$P(z_t|C_t, \mathbf{s}_t) \propto \exp(-\frac{1}{2\sigma^2}d^2)$$
 (21)

Here, $d(C_t, C_t^*)$ is given by Eqn. (7). g is the covariance computation operator; g takes the kinetic value s_t of each particle at time t, warps the region to a standard size (in this paper, 32×32) before computing covariance.

3.3 Overall Framework

We use a standard particle filter to do sequential inference. The particle filter [5], [33], [16] represents the distribution of state variables by a collection of samples and their weights. The advantage of using a particle filter is that it can deal with non-linear system and multi-modal posterior. The algorithm of the particle filter is as follows: 381

- 1) Initialization. The particle filter is initialized with a known realization of target state variables. This includes the target initial state values. Covariance of the target C_0 , i.e. initial template is extracted for comparison later. The parameters of covariance generative process. i.e. template dynamical model are also determined. 382
- Propagation. Each particle is propagated according to the propagation model in Eqns. (12) and (14). Both kinetic variables and template are generated through these random processes.
- 3) Measure the likelihood. At each particle *i*, the covariance descriptor $C_t^*(i)$ extracted is compared to its corresponding template $C_t(i)$. The likelihood of the particle is then estimated as given in Eqn. (21).
- 4) Posterior estimation. The posterior estimate gives the estimate of the current target state, given all its previous information and measurements. This could be maximum a posteriori probability estimate or minimum mean square error estimate (MMSE). In this paper, we use MMSE.
- 5) **Resampling**. To avoid any degeneracies, resampling is conducted to redistribute the weight of particles. 405
- 6) Loop. Repeat the process from step 2 to 5 as time progresses. 408

4 ANALYSIS OF TEMPLATE GENERATIVE 410 PROCESS

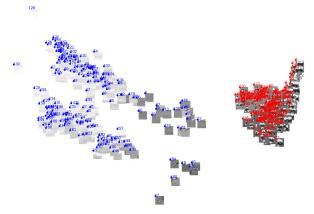


Fig. 7. Visualization of target in "soccer" sequences on the covariance manifold, Red:target patches, Blue: background patches.

463

473

In this section, we show that the covariance descriptor is a good representation of the target as well as the motivation behind performing a random walk as given in Section 3.1. Two reasonable criteria for a good target representation are as follows:

• there is clear separation of target and background.

To help visualize the distribution of target covariance 421 matrices on the manifold, we use multidimensional 422 scaling [21] to construct a visualization of the dis-423 tribution of the covariance matrices. The distance 424 matrix is constructed using Riemannian distance as 125 given in Eqn.(7). The visualization shows the relative 426 positions of targets (red) and backgrounds(blue). Vi-427 sualizing the PETS 2003 Soccer sequence and Dudek 428 Face sequence in Figures 7 and 6, we noticed that 429 our representation of the targets tended to cluster 430 together as they evolved gradually. This evolution is 431 smoother and easier to model on the manifold as com-432 pared to the evolution of its original feature values at 433 each pixel. This observation motivated us to model 434 the template variations by using a random walk on 435 the Riemannian manifold. Based on Eqns.(12) and 436 (14), Figure 6 illustrates a realization of the random 437 walk. This shows that our template dynamical model 438 can model the actual target appearance variations. 439 Changes in facial expression and face poses cause 440 covariance template (shown as red points) to evolve 441 slowly on the manifold, and they are well modeled 442 by the generated covariances on the manifold (shown 443 as green points). 444

445 **5** EXPERIMENTS AND RESULTS

446 5.1 Experimental data

We tested our algorithm on some of popular tracking
datasets, David Ross's sequences including plush toy
(toy Sylv), toy dog, david, car 4sequences from his
website, Dudek Face sequences, and vehicle tracking sequences from PETS2001, soccer sequence from
PETS2003. The test data information is tabulated in
Table 2.

454 5.2 Performance measure

As spelled out in [22], a good measure should include both overall tracking and goodness of track. This paper uses the ratio between on-track length and sequence length to capture the performance of overall tracking, and on-track accuracy for goodness of track. Define tracking errors as: $e_x(t) = ||g_x(t) - x(t)||, e_y(t) =$ $||g_y(t) - y(t)||$, where $e_x(t), e_y(t), g_x(t), g_y(t)$ are the errors in x, y and ground truth in x, y at time st_5 respectively.

$$\gamma_{ontrack} = \frac{1}{2} \left(\frac{e_x(t)}{H_x(t)} + \frac{e_y(t)}{H_y(t)} \right) \le 1$$
(22) 46

$$r_{ontrack} = \frac{\gamma_{ontrack}}{l} \tag{23} \quad 469$$

$$rms_{ontrack} = \sqrt{\left(\frac{e_x(t)}{H_x(t)}\right)^{1/2} + \left(\frac{e_y(t)}{H_y(t)}\right)^{1/2}} \qquad (24) \quad {}^{466}_{467}$$

 $H_x(t), H_y(t)$ are the ground truth target size at time t. In this work, ground truth on the target center is manually annotated, the target size is assumed to as those of the first frame (this may not be applicable to frames with a large change in target size). 470

5.3 Results and discussion

We compared our method with the current state-474 of-the-art algorithm, the incremental PCA (IPCA) 475 method by David et al [34]. Our results are shown 476 in red and the IPCA in green from Figures 9 to 15. 477 In PLUSH TOY SYLV sequences shown in Figure 478 9, the IPCA failed to recover tracking from frame #609 479 when it locked onto the background, which looks 480 more similar to the upright SYLV. Fast poses changes 481 around frame #609 caused the IPCA eigenbases non-482 representative as shown in Figure 4. 483

Similarly, in Figure 10, the IPCA failed to follow 484 through when target underwent a fast motion towards 485 the frame #1351. This shortcoming of the IPCA is 486 better reflected in Soccer Sequences of PETS2003. the 487 IPCA started to drift off from frame #628 shown in 488 Figure 11 when the player moved his legs fast, and 489 lost track shortly. In the same sequence in Figure 12, 490 the IPCA found it hard to track the opposite team 491 players who wore dark clothes after a short occlusion 492 at frame #285. 493

In Figure 13, Dudek Face sequences, both methods 494 perform well despite of his rich facial expressions, 495 which have more effects on our covariance descriptor. 496 In the more stable vehicle sequence from PETS2001 497 in Figure 14, again both methods could track well. 498 Figure 15 shows an example of a car sequence, in 499 which our method did not perform satisfactorily. Our 500 method locked onto the background whereas the 501 IPCA showed robustness to the illumination changes. 502 The possible explanation is that our template dynam-503 ics was unable to account for this dramatic and non-504 smooth transition of the template when the car went 505 into a shadowed region. Also, a closer look showed 506 that the IPCA eigenbasis looked similar to the target 507 template in shadows. 508

The overall tracking performance on the test cases is summarized in Figure 8. Note that images sequences of Sylv, PETS2001 and soccer player 4 have targets out of the images, this explained the small track duration performance. Nevertheless, our method shown in red generally had longer track length. On the hand, given frames that were on

TABLE 2 Test Sequences

Test sequences	Source	No. of frames	Characteristics
Plush Toy (Toy Sylv)	David Ross	1344	fast changing, 3D Rotation, Scaling, Clutter, large movement
Toy dog	David Ross	1390	fast changing, 3D Rotation, Scaling, Clutter, large movement
Soccer player 1 Soccer player 2 Soccer player 3	PETS 2003	1000	Fast changing, white team, good contrast with background, occlusion
Soccer player 3			Fast changing, gray(red) team, poor contrast with background, occlusion
Dudek Face Sequence	A.D. Jepson	1145	Relatively stable, occlusion, 3D rotation
Truck	PETS 2001	200	relatively stable, scaling
David	David Ross	503	relatively stable 2D rotation
Car 4	David Ross	640	Relatively stable, scaling, shadow, specular effects

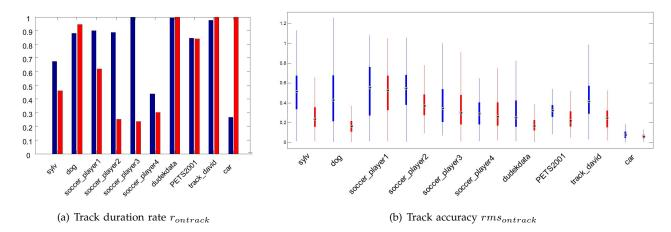


Fig. 8. The results statistics, our results in blue, IPCA in red.

track for both trackers, IPCA showed better track
accuracy shown in Figure 8b. For the sequences with
frequent changes in target appearance such as soccer sequences, the track goodness was comparable.
The video sequences may be found on the website,
http://www.youtube.com/watch?v=KaSrVbGyvq4.

522 **Discussion**. In stable tracking cases, good pixel-wise alignment enabled the IPCA to track very well. The 523 IPCA was generally very robust to blurring, even illu-524 mination changes, as eigenbasis tended to encompass 525 these changes. In other words, some eigenbasis looked 526 similar to blurred or illumination-changed templates. 527 The distance measure in the IPCA uses a norm of all 528 corresponding pixels difference; as such, it tends to be 529 very stable and well aligned in the stable target cases. 530 On the other hand, it is likely to favor the relatively 531 stable regions in the target. When such regions are too 532 similar to the background and target poses changes 533 at the same time, then the IPCA may lose track very 534 quickly in the Soccer Sequence in Figure 12. On the 535 other hand, our method uses covariance of gradients 536 and intensity; the template feature descriptor is much 537 smaller in dimension. This may cause our method 538 slightly less precise than the IPCA shown in Figure 539 10, which our method did not match to pixel accuracy. 540 Figure15, our method lost track when the vehicle 541 entered the shadowed region, because the both gram dients and intensity changed significantly and for an 543 interval. 544

Although our method was slightly not as precise 545 in the stable cases, it gain much more flexibility in the non-stable tracking scenarios. In the cases of non-547 rigid or fast motion of targets, mis-alignment in the 548 posterior estimate (the new template sample to add 549 to the eigen space in the IPCA) and eigenbases may 550 accumulate over a short interval and consequently 551 render eigenbases non-representative at all. This in-552 evitably leads to loss in tracking. Our method could 553 deal with these scenarios a lot better for two rea-554 sons. Firstly, the template descriptor did not require 555 pixel-wise alignment and is robust to mis-alignment. 556 Secondly, the generative process could accommodate 557 multiple hypothesis of the template on the covariance 558 Riemannian manifold, and it automatically selects the 559 better hypothesis as the target template evolves as 560 shown in Figure 6. 561

However, there are some limitations in our algorithm. One of them is to the need to careful choose a suitable region for tracking. Since we used the published features such as intensity and gradients, and second order gradients for covariance, these features are sensitive to specular effects, dark shadows as shown in Figure 15. It is also important to choose a_2 target region with fairly good gradients varia-




Fig. 9. Tracking results on PLUSH TOY SYLV sequences, frame #133, 594, 609, 613, 957, 1338, Green: IPCA, Red: our results. The IPCA failed to recover track from frame # 609.

tions, otherwise the covariance descriptor may be illconditioned consequently affecting both eigenvalues
estimation and distance measurements in Equation
(7).

574 6 CONCLUSION

In this paper, we have proposed a new method to 575 update target model in tandem with the target kine-576 matics. More precisely, we have developed a gener-577 ative template model in a principled way within a 578 Bayesian framework. A novel template propagation 579 mechanism in the log-transformed space of the co-580 variance manifold to free the constraints inherently 581 imposed by positive definite matrices. We have shown 582 that the simple generative process can allow template 583 to evolve naturally with target appearance variation. 584 It is hoped that by jointly quantifying the uncertainties 585 of the target kinematics and template, we are able to 586 achieve more robust visual tracking. We have chosen 587 the covariance descriptor as the target representation. 588 We have modeled the target template model dynamic 589 using a random walk on the covariance Riemannian 590 manifold. Our template dynamic model is an example 591 of a diffusion process on the covariance Riemannian 592 manifold. In the experiments, our algorithm outper-593 formed with the current state-of-the-art algorithm 594 IPCA particularly when the target underwent a fast 595 and non-rigid poses changes, and also maintained a 596 comparable performance when the target was more 597 stable. Some future work includes automatic selections 598 of covariance features that are more robust to a sud-599 den dramatic change in illuminations. 600

Future work includes addressing a number of questions such as how should the diffusion speed be adjusted and can the diffusion process be better constrained. Another area of work is to deal with illumination changes in the manifold generative process. In order to improve the goodness of track, a more discriminative target descriptor is to be explored.




Fig. 10. Tracking results on toy dog sequences, frame #1, 450, 715, 1014, 1271, 1351, Green: IPCA, Red: our results. The IPCA was slightly more localized in stable case, but failed to follow through when the target underwent a fast motion towards frame #1351.




Fig. 11. Tracking results on soccer sequences, frame #246, 628, 630, 661, 686, 996, Green: IPCA, Red: our results. The IPCA started to drift off from frame #628 when the player's legs moved fast, and lost track shortly.




Fig. 12. Tracking results on soccer sequences, frame #10, 15, 122, 248, 285, 360, Green: IPCA, Red: our results. The IPCA started to drift off from frame #15 due to low contrast between the target and the background.

ACKNOWLEDGMENTS

We would like to thank DSO National Laboratories, 609 Singapore for partially sponsoring this work, and 610 David Ross for sharing the test sequences. 611

612

REFERENCES

 V. Arsigny, P. Fillard, X. Pennec, N. Ayache, et al. Geometric means in a novel vector space structure on symmetric positivedefinite matrices. *SIAM Journal on Matrix Analysis and Applications*, 29(1):328, 2008.



Fig. 13. Tracking results on DUDEK FACE sequences, frame #1, 361, 459, 605, 795, 1095, Green: IPCA, Red: our results. Both results were comparable despite of his rich facial expressions, which had more effects on our covariance descriptor.



Tracking results on PETS2001 vehicle se-Fig. 14. quences, frame #1, 25, 50, 75, 100, 125, Green: IPCA, Red: our results. Both results were comparable.



Fig. 15. Tracking results on car sequences, frame #1, 132, 150, 168, 184, 227, Green: IPCA, Red: our results. The IPCA performed better, was robust to illumination changes, but our method mainly used template gradients, which changed dramatically due to shadow and lack of reflection of the car plate. At frame #227, the arrow sign might look too similar to the target in gradients.

- M. Belkin and P. Niyogi. Laplacian eigenmaps for dimension-[2] ality reduction and data representation. Neural computation, 15(6):1373–1396, 2003.
- [3] S. Birchfield. Elliptical head tracking using intensity gradients and color histograms. In CVPR, pages 232-, 1998.

620

621

622

623

624

625

626

627

631

- [4]M. Black and A. Jepson. Eigentracking: Robust matching and tracking of articulated objects using a view-based representation. IJCV, 26(1):63-84, 1998.
- O. Cappe, S. Godsill, and E. Moulines. An overview of [5] existing methods and recent advances in sequential monte carlo. Proceedings of the IEEE, 95(5):899 –924, May 2007.
- P. C. Cargill, C. U. Rius, D. M. Quiroz, and A. Soto. [6] Per-628 formance evaluation of the covariance descriptor for target 629 detection. In Chilean Computer Science Society (SCCC), 2009 630 International Conference of the, pages 133-141, nov 2009.

- [7] C. Cedras and M. Shah. Motion-based recognition a survey. Image and Vision Computing, 13(2):129–155, 1995.
- [8] M. Chen, S. Pang, T. Cham, and A. Goh. Visual tracking with generative template model based on riemannian manifold of covariances. In Information Fusion (FUSION), 2011 Proceedings of the 14th International Conference on, pages 1-8. IEEE, 2011.
- [9] Ř. Collins, Y. Liu, and M. Leordeanu. Online selection of discriminative tracking features. PAMI, 27(10):1631-1643, 2005.
- [10] R. Cowie, E. Douglas-Cowie, N. Tsapatsoulis, G. Votsis, S. Kollias, W. Fellenz, and J. Taylor. Emotion recognition in human-computer interaction. Signal Processing Magazine, IEEE, 18(1):32-80, 2001.
- [11] N. Dalal and B. Triggs. Histograms of oriented gradients for human detection. In CVPR, volume 1, pages 886 -893 vol. 1, June 2005
- [12] P. T. Fletcher and S. Joshi. Riemannian geometry for the statistical analysis of diffusion tensor data. Signal Processing, 87(2):250 - 262, 2007
- [13] W. Forstner and B. Moonen. A metric for covariance matrices. Technical report, Dept. of Geodesy and Geoinformatics, Stuttgart University, 1999.
- [14] A. Goh, C. Lenglet, P. Thompson, and R. Vidal. A nonparametric riemannian framework for processing high angular resolution diffusion images (hardi). In CVPR, pages 2496 -2503, june 2009.
- M. Grabner, H. Grabner, and H. Bischof. Learning features for [15] tracking. In CVPR, pages 1-8. IEEE, 2007.
- [16] M. Isard and A. Blake. CONDENSATION conditional density propagation for visual tracking. *IJCV*, 29:5–28, 1998. [17] K. Ito. The brownian motion and tensor fields on riemannian
- manifold. Kiyosi Itō selected papers, page 298, 1987.
- [18] O. Javed and M. Shah. Tracking and object classification for automated surveillance. ECCV 2002, pages 439-443, 2006.
- [19] A. Jepson, D. Fleet, and T. El-Maraghi. Robust online appearance models for visual tracking. PAMI, 25(10):1296 - 1311, oct 2003.
- [20] T. Kaneko and O. Hori. Template update criterion for template matching of image sequences. In Pattern Recognition, 2002. Proceedings. 16th International Conference on, volume 2, pages 1-5. IEEE, 2002.
- [21] J. Kruskal. Multidimensional scaling by optimizing goodness of fit to a nonmetric hypothesis. Psychometrika, 29(1):1-27, 1964.
- [22] V. Manohar, P. Soundararajan, H. Raju, D. Goldgof, R. Kasturi, and J. Garofolo. Performance evaluation of object detection and tracking in video. Computer Vision-ACCV 2006, pages 151-161, 2006.
- [23] I. Matthews, T. Ishikawa, and S. Baker. The template update problem. PAMI, 26:810-815, 2004.
- [24] D. McKeown Jr and J. Denlinger. Cooperative methods for road tracking in aerial imagery. In Computer Vision and Pattern Recognition, 1988. Proceedings CVPR'88., Computer Society Conference on, pages 662–672. IEEE, 1988. [25] H. Nguyen, M. Worring, and R. Van Den Boomgaard. Occlu-
- sion robust adaptive template tracking. In ICCV, volume 1, pages 678–683. İEEE, 2001. [26] Y. Pang, Y. Yuan, and X. Li. Gabor-based region covariance
- matrices for face recognition. Circuits and Systems for Video Technology, IEEE Transactions on, 18(7):989–993, 2008.
- [27] X. Pennec. Intrinsic statistics on riemannian manifolds: Basic tools for geometric measurements. J. Math. Imaging Vis., 25:127-154, July 2006.
- [28] X. Pennec, P. Fillard, and N. Ayache. A riemannian framework for tensor computing. IJCV, 66:41-66, 2006.
- [29] F. Porikli. Integral histogram: a fast way to extract histograms
- 617 in cartesian spaces. In CVPR, volume 1, pages 829 – 836 vol. 618 1.2005
- [30] F. Porikli and T. Kocak. Robust license plate detection using covariance descriptor in a neural network framework. In Video and Signal Based Surveillance, 2006. AVSS'06. IEEE International Conference on, pages 107–107. IEEE, 2006. [31] F. Porikli, O. Tuzel, and P. Meer. Covariance tracking using
- model update based on lie algebra. In CVPR, volume 1, pages 728 – 735, june 2006.
- Y. Rathi, A. Tannenbaum, and O. Michailovich. Segmenting [32] images on the tensor manifold. In CVPR, pages 1-8, june 2007.
- [33] B. Ristic, S. Arulampalam, and N. Gordon. Beyond the Kalman Filter: Particle Filters for Tracking Applications. Artech House, 2004
- [34] D. Ross, J. Lim, R.-S. Lin, and M.-H. Yang. Incremental

635

636

637

638

639

640

641

Learning for Robust Visual Tracking. *IJCV*, 77(1):125–141, 2008/5
 S. Roweis and L. Saul. Nonlinear dimensionality reduction by locally linear embedding. *Science*, 290(5500):2323–2326, 2000.

- [36] A. Schwartzman. Random ellipsoids and false discovery rates:
 Statistics for diffusion tensor imaging data. PhD thesis, Stanford
 University, 2006.
- [37] M. B. Stégmann. Object tracking using active appearance models. Proc. 10th Danish Conference on Pattern Recognition and Image Analysis, pages 54–60, 2001.
 [38] F. Suard, A. Rakotomamonjy, A. Bensrhair, and A. Broggi.
- [38] F. Šuard, A. Rakotomamonjy, A. Bensrhair, and A. Broggi.
 Pedestrian detection using infrared images and histograms of
 oriented gradients. In *Intelligent Vehicles Symposium*, 2006 IEEE,
 pages 206–212. Ieee, 2006.
 [39] J. Tenenbaum, V. De Silva, and J. Langford. A global geometric
- [39] J. Tenenbaum, V. De Silva, and J. Langford. A global geometric framework for nonlinear dimensionality reduction. *Science*, 290(5500):2319–2323, 2000.
- [40] O. Tuzel, F. Porikli, and P. Meer. Region covariance: A fast descriptor for detection and classification. *ECCV*, pages 589–600, 2006.
- [41] O. Tuzel, F. Porikli, and P. Meer. Region Covariance: A Fast Descriptor for Detection and Classification. In A. Leonardis, H. Bischof, and A. Pinz, editors, *ECCV 2006*, volume 3952 of *Lecture Notes in Computer Science*, pages 589–600. Springer Berlin / Heidelberg, 2006.
- [42] O. Tuzel, F. Porikli, and P. Meer. Human detection via classification on riemannian manifolds. In *CVPR*, pages 1 – 8, june 2007.
- 739 [43] O. Tuzel, F. Porikli, and P. Meer. Pedestrian detection via classification on riemannian manifolds. *PAMI*, 30(10):1713 – 1727, oct. 2008.
- [44] G. Wang, Y. Liu, and H. Shi. Covariance tracking via geometric
 particle filtering. In *Intelligent Computation Technology and Automation, 2009. ICICTA '09. Second International Conference* volume 1, pages 250 –254, 2009.
- on, volume 1, pages 250 –254, 2009.
 [45] Y. Wu, H. Ling, E. Blasch, L. Bai, and G. Chen. Visual tracking based on log-euclidean riemannian sparse representation.
 Advances in Visual Computing, pages 738–747, 2011.
- Advances in Visual Computing, pages 738–747, 2011.
 [46] A. Yilmaz, O. Javed, and M. Shah. Object tracking: A survey.
 ACM Comput. Surv., 38(4), 2006.
- [47] X. Zhan. Extremal eigenvalues of real symmetric matrices
 with entries in an interval. *SIAM journal on matrix analysis* and applications, 27(3):851–860, 2006.

Marcus Chen is a PhD student in the School of Computer Engineering, Nanyang Technological University, and member of technical staff in DSO National Laboratories. He received his B.S. in Electrical and Computer Engineering with university honours in 2007 from Carnegie Mellon University, and M.S. in Eletrical Engineering from Stanford University in 2008.

Dr. Cham Tat Jen is an Associate Professor in the School of Com-760 puter Engineering, Nanyang Technological University, and Director 761 of the Centre for Multimedia & Network Technology (CeMNet). He 762 received his BA in Engineering with triple first class honours in 1993 763 764 and his PhD in 1996, both from the University of Cambridge, during which he was awarded the Loke Cheng-Kim Foundation Scholarship, 765 the Alexandria Prize, the Engineering Members Prize as well as the 766 St Catharines College Senior and Research Scholarships. Tat-Jen 767 was subsequently conferred a Jesus College Research Fellowship in 768 Science in 1996-97. From 1998 to 2001, he was a research scientist 769 at DEC/Compaq CRL in Cambridge, MA, USA, where his experience 770 included technology transfer to product groups and showcasing 771 research work to Hollywood studios. After joining NTU in 2002, he 772 was concurrently a Faculty Fellow in the Singapore-MIT Alliance 773 Computer Science Program in 2003-2006. 774

Dr. Pang Sze Kim is a principal member of technical staff and ourrently is the head of Signal Processing Laboratorie at DSO National Laboratories. Sze Kim obtained his Ph.D. from University of Cambridge.

777 778

DR. Alvina Goh obtained her Ph.D. from the Department of Biomed-
ical Engineering at the Johns Hopkins University in May 2010.
Currently, she is a researcher at the DSO National Labs and an
adjunct assistant professor in the Department of Mathematics at
the National University of Singapore. Her research interests include
machine learning, computer vision, and medical imaging.779780
781
782783