Feasibility of interference alignment for the MIMO interference channel

Guy Bresler, Dustin Cartwright, David Tse, Fellow, IEEE

Abstract—We study vector space interference alignment for the MIMO interference channel with no time or frequency diversity, and no symbol extensions. We prove both necessary and sufficient conditions for alignment. In particular, we characterize the feasibility of alignment for the symmetric three-user channel where all users transmit along d dimensions, all transmitters have M antennas and all receivers have N antennas, as well as feasibility of alignment for the fully symmetric (M=N) channel with an arbitrary number of users.

An implication of our results is that the total degrees of freedom available in a K-user interference channel, using only spatial diversity from the multiple antennas, is at most 2. This is in sharp contrast to the $\frac{K}{2}$ degrees of freedom shown to be possible by Cadambe and Jafar with arbitrarily large time or frequency diversity.

Moving beyond the question of feasibility, we additionally discuss computation of the number of solutions using Schubert calculus in cases where there are a finite number of solutions.

Index Terms—interference channel, interference alignment, feasibility of alignment, algebraic geometry

I. INTRODUCTION

Interference is a key bottleneck in wireless communication networks of all types: whenever spectrum is shared between multiple users, each user must deal with undesired signals. Cellular networks in densely populated areas, for example, are severely limited by interference. To address this problem, the research community as well as the wireless communications industry

A portion of this work was presented at the Information Theory Workshop (ITW) [1] and the Allerton conference [2], both in 2011.

G.B. and D.T. have been supported by the Center for Science of Information (CSoI), and NSF Science and Technology Center, under grant agreement CCF-0939370. D.C. began work on this project while he was a postdoc at the Mittag-Leffler institute during the program on "Algebraic geometry with a view towards applications." Since then, he has been supported by NSF grant DMS-1103856.

G.B. is currently at LIDS, Dept. of EECS, MIT. Most of the work in this paper was done when he was at UC Berkeley. (email: gbresler@mit.edu)

D.C. is currently at the Dept. of Mathematics, Yale. (email: dustin.cartwright@yale.edu)

D.T. is at Wireless Foundations, Dept. of EECS, UC Berkeley. (email: dtse@eecs.berkeley.edu)

have invested a great deal of effort in trying to develop efficient communication schemes to deal with interference. Nevertheless, the current state-of-the-art systems rely on two basic approaches: either orthogonalizing the communication links across time or frequency, or sharing the same resource while treating other users' signals as noise. If there are K co-located users, these approaches result in a fraction 1/K of the total resource being available to each user: performance severely degrades as the number of users increases. Interference alignment is one recent development (among others, such as hierarchical MIMO [3]) that has opened the possibility of significantly better performance in interference-limited communications than traditionally thought possible.

The basic idea of interference alignment is to align, or overlap, multiple interfering signals at each receiver in order to reduce the effective interference. Interference alignment has been used in the index coding literature since the late 90's, seemingly for the first time by Birk and Kol [4]. For wireless communication, interference alignment was used by Maddah-Ali et al. [5] and made more explicit by Jafar and Shamai [6], both for the multiple-input multiple-output (MIMO) X channel. But the extent of the potential benefit of interference alignment was first observed by Cadambe and Jafar [7] in application to the K-user interference channel, when they showed that for time-varying or frequency selective channels with unbounded diversity, $\frac{K}{2}$ total degrees of freedom are achievable using a basic linear precoding scheme. In other words, somewhat amazingly, each user gets the same degrees of freedom as with only two users in the system, independent of the total number of users K. The number of degrees of freedom in a system, defined later, is given by the total capacity normalized by the capacity of a single point-to-point link, in the limit of high signal-to-noise ratios (SNR).

The $\frac{K}{2}$ result of Cadambe and Jafar requires *un-bounded* channel diversity, and it is unclear what the implication is for real systems with *finite* channel diversity. Despite major effort by researchers over the last six or so years, little is known about how diversity affects the ability to align interference. Partial progress in this direction includes [8] for the three-user channel, as well

as [9] for single-beam strategies.

Many practical systems are also equipped with multiple antennas and thus have *spatial diversity*. Multiple antennas are known to greatly increase the degrees of freedom of point-to-point systems. In this paper we focus on how spatial diversity helps to deal with interference by studying interference alignment for the MIMO interference channel. In order to focus on the effect of spatial diversity, we assume there is no time or frequency diversity, i.e., the channel is constant over time and frequency. For technical reasons we additionally restrict attention to strategies making use of a single time-slot (no symbol extensions).

Because [7] uses linear (vector space) precoding, we attempt to simplify matters by restricting to the class of such vector space schemes (defined carefully in Sec. II). Our first results are for the symmetric three user channel. We prove a necessary condition for alignment and give a constructive achievable vector space strategy. These together characterize the feasibility of alignment for d signaling dimensions per user in a symmetric system with M antennas at the transmitters and N antennas at the receivers. The arguments require only basic linear algebra.

Next we generalize to an arbitrary number of users. The arguments make use of tools from algebraic geometry to analyze the bilinear equations arising from the alignment conditions. We first prove a general necessary condition. We subsequently show using Schubert calculus that if M = N and all transmitters use d signaling dimensions, then the necessary condition is also sufficient. Schubert calculus is a system for computing the number of solutions to various enumerative problems on algebraic varieties such as Grassmannians. The framework gives an explicit (albeit complicated) combinatorial rule for counting the number of alignment solutions, and in principle allows to check directly if alignment is generically feasible. How to perform this verification is not obvious in general; we argue that the number of solutions is positive in the aforementioned symmetric case.

The rest of the paper is outlined as follows. In Section II we introduce the MIMO interference channel model and formulate the alignment feasibility problem. Section III contains an overview of the main results and comparison with related works. Section IV derives necessary conditions for alignment, and Section V gives sufficient conditions. Finally, Section VI discusses computing the number of alignment solutions as well as how to compute the solutions themselves, and Section VII gives some concluding remarks.

II. THE MIMO INTERFERENCE CHANNEL

The K-user MIMO interference channel has K transmitters and K receivers, with transmitter i having M_i antennas and receiver i having N_i antennas. For $i=1,\ldots,K$, receiver i wishes to obtain a message from the corresponding transmitter i. The remaining signals from transmitters $j\neq i$ are undesired interference. The channel is assumed to be constant over time, and at each time-step the input-output relationship is given by

$$\mathbf{y}_i = \mathbf{H}^{[ii]} \mathbf{x}_i + \sum_{1 \le j \le K \atop j \ne i} \mathbf{H}^{[ij]} \mathbf{x}_j + \mathbf{z}_i, \quad 1 \le i \le K. \quad (1)$$

Here for each user i we have $\mathbf{x}_i \in \mathbb{C}^{M_i}$ and $\mathbf{y}_i, \mathbf{z}_i \in \mathbb{C}^{N_i}$, with \mathbf{x}_i the transmitted signal, \mathbf{y}_i the received signal, and $\mathbf{z}_i \sim \mathcal{CN}(0,I_{N_i})$ is additive isotropic white Gaussian noise. The channel matrices are given by $\mathbf{H}^{[ij]} \in \mathbb{C}^{N_i \times M_j}$ for $1 \leq i,j \leq K$; for the rest of the paper, we assume that the $\mathbf{H}^{[ij]}$ are generic, meaning that their entries lie outside of an algebraic hypersurface depending only on the parameters d_i, M_i , and N_i . If the entries are randomly chosen from some non-singular probability distribution, this will be true with probability 1. Additionally, each user obeys an average power constraint, $\frac{1}{T} \operatorname{E}(||\mathbf{x}_i^T||^2) \leq P$ for a block of length T.

We restrict the class of coding strategies to (linear) vector space strategies. In this context, degrees-of-freedom has a simple interpretation as the dimensions of the transmit subspaces, described in the next paragraph. However, note that one can more generally define the degrees-of-freedom region in terms of an appropriate high transmit-power limit $P \to \infty$ of the Shannon capacity region C(P) normalized by $\log P$ ([5], [7]). In that general framework, it is well-known and straightforward that vector space strategies give a concrete non-optimal achievable strategy with rates

$$R_i(P) = d_i \log(P) + O(1), \quad 1 \le i \le K.$$

Here d_i is the dimension of transmitter i's subspace and P is the transmit power.

The transmitters encode their data using vector space precoding. Suppose transmitter j wishes to transmit a vector $\hat{x}_j \in \mathbb{C}^{d_j}$ of d_j data symbols. These data symbols are modulated on the subspace $U_j \subseteq \mathbb{C}^{M_j}$ of dimension d_j , giving the input signal $\mathbf{U}_j\hat{x}_j$, where \mathbf{U}_j is a $M_j \times d_j$ matrix whose columns give a basis of U_j . This signal is observed by receiver i through the channel as $\mathbf{H}^{[ij]}\mathbf{U}_j\hat{x}_j$. The dimension of the transmit space, d_j , determines the number of data streams, or degrees-of-freedom, available to transmitter j. With this restriction

to vector space strategies, the output for receiver i is given by

$$\mathbf{y}_i = \sum_{1 \le j \le K} \mathbf{H}^{[ij]} \mathbf{U}_j \hat{x}_j + \mathbf{z}_i , \quad 1 \le i \le K . \quad (2)$$

The desired signal space at receiver i is thus $\mathbf{H}^{[ii]}U_i$, while the interference space is the span of the undesired subspaces, i.e., $\sum_{j\neq i} \mathbf{H}^{[ij]}U_j$.

In the regime of asymptotically high transmit powers, in order that decoding can be accomplished we impose the constraint at each receiver i that the desired signal space $\mathbf{H}^{[ii]}U_i$ is complementary to the interference space $\sum_{j\neq i}\mathbf{H}^{[ij]}U_j$. Equivalently, receiver i must have a subspace V_i (onto which it can project the received signal) with $\dim V_i = \dim U_i$ such that

$$\mathbf{H}^{[ij]}U_j \perp V_i, \quad 1 \le i, j \le K, \quad i \ne j,$$
 (3)

and

$$\dim(\operatorname{Proj}_{V_i}\mathbf{H}^{[ii]}U_i) = \dim U_i. \tag{4}$$

Here, $\mathbf{H}^{[ij]}U_j \perp V_i$ means that the two vector spaces are orthogonal with respect to the standard Hermitian form on \mathbb{C}^{N_i} . Equivalently, if we write \mathbf{V}_i and \mathbf{U}_j for matrices whose columns form bases for V_i and U_j respectively, then orthogonality means that all entries of the matrix $\mathbf{V}_i^{\dagger}\mathbf{H}^{[ij]}\mathbf{U}_j$ are zero, where \mathbf{V}_i^{\dagger} denotes the Hermitian transpose.

If each direct channel matrix $\mathbf{H}^{[ii]}$ has generic (or i.i.d. continuously distributed) entries, then the second condition (4) is satisfied assuming $\dim V_i = d_i$ for each i. This is because the set of channels for which condition (4) is *not* satisfied obeys a determinant equation and is therefore contained in an algebraic hypersurface (algebraic set of codimension 1). This can be easily justified—see [10] for some brief remarks. Hence we focus on condition (3).

Our goal in this paper is to determine when interference alignment is feasible: given a number of users K, numbers of antennas M_1, \ldots, M_K and N_1, \ldots, N_K , and desired transmit subspace dimensions d_1, \ldots, d_K , does there exist a choice of subspaces U_1, \ldots, U_K and V_1, \ldots, V_K with dim $U_i = \dim V_i = d_i$ satisfying (3)?

III. MAIN RESULTS

As discussed in the previous section, for vector space strategies the alignment problem reduces to finding vector spaces $U_i \subset \mathbb{C}^{M_i}$ and $V_i \subset \mathbb{C}^{N_i}$ where $\dim U_i = \dim V_i$ is denoted d_i , such that

$$\mathbf{H}^{[ij]}U_j \perp V_i, \quad 1 \le i, j \le K, \quad i \ne j,$$
 (5)

where the matrix $\mathbf{H}^{[ij]} \in \mathbb{C}^{N_i \times M_j}$ represents the channel between transmitter j and receiver i. We again emphasize that the $\mathbf{H}^{[ij]}$ are assumed to be generic.

Our goal is to maximize the signal dimensions d_i subject to the constraint that there exist vector spaces satisfying (5). Yetis et al. [11] proposed comparing the number of variables and equations in the system of bilinear equations (5) in order to determine when it has solutions, and justified this using Bernstein's Theorem in the case that $d_i = 1$ for all i. Our first result makes this intuition precise by showing that the feasible solutions are an algebraic variety of the "expected" dimension, when the channel matrices are generic. Thus, we have the following necessary condition for interference alignment:

Theorem 1. Fix an integer K and integers d_i , M_i , and N_i for $1 \le i \le K$ and suppose the channel matrices $\mathbf{H}^{[ij]}$ are generic. If, for any subset $A \subset \{1, \dots, K\}$, the quantity

$$t_A = \sum_{i \in A} (d_i(N_i - d_i) + d_i(M_i - d_i)) - \sum_{i,j \in A, i \neq j} d_i d_j.$$

is negative, then there are no feasible strategies. Moreover, if there are feasible strategies, then $t_{\{1,...,K\}}$ is the dimension of the variety of solutions.

The constraint on $t_{\{1,\dots,K\}}$ was obtained independently and simultaneously by Razaviyayn et al. [12].

The dimension of the variety of solutions is important, because when multiple strategies are feasible, we may wish to optimize over the feasible strategies according to some other criterion, such as the robustness of the system.

The necessary condition from Theorem 1 is not sufficient. One, almost trivial, requirement for there to even exist vector spaces is that $d_i \leq M_i$ and $d_i \leq N_i$ for each i. Similarly, by looking at the total capacity of two transmitters and one receiver, we have the following constraint, which is also implied by combining the information-theoretic arguments of [13] and [14].

Theorem 2. For any distinct indices i, j, and k, the feasibility of interference alignment requires

$$d_i + d_i + d_k \leq \max(N_i, M_i + M_k)$$

Symmetrically, Theorem 2 also holds with the roles of M and N reversed. Moreover, this result extends to chains of transmitters and receivers longer than three, at least when the transmit and receive dimensions are identical. To do so, rather than three indices i, j, and k from Theorem 2, we use a sequence of indices such that each consecutive triple of indices is distinct. Again, Theorem 3 also applies with M and N reversed.

Theorem 3. Fix a non-negative integer r and let i_1, \ldots, i_{r+2} be a sequence of indices, such that each consecutive triple consists of three distinct indices, i.e.,

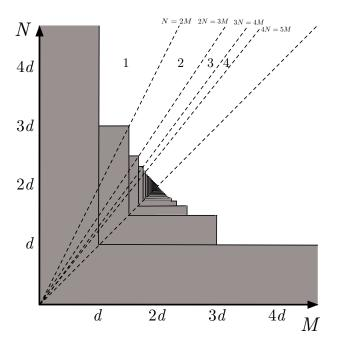


Fig. 1. For a fixed value of d, the feasible region in the M,N plane is white while the infeasible region is shaded. The labels $1,2,3,4,\ldots$ indicate the maximum length of alignment paths for M,N in the corresponding region.

 $i_j \neq i_{j+1}$ for $1 \leq j \leq r+1$ and $i_j \neq i_{j+2}$ for $1 \leq j \leq r$. Also, assume that if $i_j = i_{j'}$ then $i_{j+1} \neq i_{j'+2}$.

Suppose that N_{i_j} is the same for all $1 \le j \le r$, which we denote N, and similarly $M_{i_j} = M$ for $2 \le j \le r+2$. In order for interference alignment to be feasible, we must have:

$$\sum_{j=1}^{r} d_{i_j} + \sum_{j=2}^{r+2} d_{i_j} \le \max(rN, (r+1)M)$$

When r is positive, we can rewrite the left-hand side:

$$d_{i_1} + d_{i_{r+1}} + d_{i_{r+2}} + 2\sum_{i=2}^{r} d_{i_r} \le \max(rN, (r+1)M)$$

The condition on the indices i_j in Theorem 3 is somewhat technical, but the simplest choice is to have i_1, \ldots, i_{r+2} cycle through three distinct values. Indeed, in the case of 3 users such a cycle is the only possible sequence and we obtain the following simplification.

Corollary 4. Suppose that K = 3 and that $N_1 = N_2 = N_3 = N$ and $M_1 = M_2 = M_3 = M$. If interference alignment is feasible, then for any positive integer r,

$$d_1 + d_{r+1} + d_{r+2} + 2\sum_{j=2}^{r} d_r \le \max(rN, (r+1)M),$$

where for i > 3, we define d_i to be $d_{\bar{i}}$, where \bar{i} is the remainder of i when divided by 3.

Of course, Corollary 4 also holds for any reordering of the three users. Moreover, if we assume that the transmit dimensions d_i are all equal to some fixed d, then the infeasible parameters correspond to the shaded areas of Figure 1. In fact, as shown by our next theorem, in this symmetric case we have completely characterized the feasible region.

Theorem 5. Let K = 3 and without loss of generality, let us assume that $N \ge M$. Then interference alignment is feasible if and only if for each r > 0,

$$(2r+1)d \le \max(rN, (r+1)M)$$
. (6)

Moreover, if, in addition, N+M=4d, then there is a unique solution if N>M and there are $\binom{2d}{d}$ solutions if N=M=2d.

The sufficiency of these conditions has also been independently shown by Amir et al. [15], but only in the zero-dimensional case, when N+M=4d. Also independently and simultaneously, Wang et al. [16] have obtained results very similar to Theorem 5. Their necessary condition (which matches the one in Theorem 5) is information-theoretic, and thus, unlike ours, is not limited to linear strategies, constant channels, or no symbol-extensions. The linear achievability result of [16] also matches Theorem 5.

Theorem 5 is constructive in the sense that the solutions can be obtained from basic operations in linear algebra. The reason that the K=3 case is easy to analyze is that the constraints (5), which always link a pair of vector space choices, form a cycle in the case of K=3. This cycle allows alignment strategies to be constructed from alignment paths, as was also observed by [16] (and previously in [8] for the three-user interference channel with either time or frequency diversity). When there are more users, we nonetheless have a sufficiency condition in the case when N=M:

Theorem 6. Suppose that $K \geq 3$ and that $d_i = d$ and $M_i = N_i = N$ for all users i. Then, for generic channel matrices, there is a feasible strategy if and only if $2N \geq (K+1)d$.

A very similar theorem was also obtained by Razaviyayn et al. [12] for the case that d divides N. They found a distinct, but overlapping, set of parameters for which they could characterize feasibility.

Theorem 7 (Theorem 2 in [12]). Suppose that $d = d_i$ for all i and that M_i and N_i are divisible by d for all i. Then interference alignment is possible if and only if the quantities t_A from Theorem 1 are non-negative for all subsets A.

Rearranging the inequality of Theorem 6, we have that the number of transmit dimensions satisfies $d \leq \frac{2N}{K+1}$.

Corollary 8 (Fully symmetric achievable dof). *The maximum normalized dof is given by*

$$\max \, dof = \frac{K}{N} \left| \frac{2N}{K+1} \right| \le 2 \frac{K}{K+1} \le 2.$$

In sharp contrast to the $\frac{K}{2}$ total normalized dof achievable for infinitely many parallel channels in [7], for the MIMO case we see that at most *two* dof (normalized by the single-user performance of N transmit dimensions) are achievable for any number of users K and antennas N. The difference is due to the structure of the channel matrices: for the MIMO case with full generic matrices condition (3) is difficult to satisfy and (4) is easy, while for the parallel case with diagonal matrices the situation is reversed. We note that this observation was previously made in [11] based on their conjectured necessary condition.

Theorem 6 suggests an engineering interpretation for the performance gain from increasing the number of antennas. Depending on whether N < d(K+1)/2 or not, there are two different regimes for the performance benefits of increasing N: (1) alignment gain or (2) MIMO gain. To illustrate these concepts, suppose that there are K=5 users. If N=1, i.e., there is only a single antenna at each node, then no alignment can be done and only one user can communicate on a single dimension, giving 1 total degree of freedom. As the number of antennas increases to 2 and 3, the number of degrees of freedom becomes 3 and 5 respectively. Because of alignment, the number of users communicating and hence total degrees of freedom increases, which we call alignment gain. The alignment gain has slope 2. However, after N=3, increasing N affords no additional possibilities for interference alignment; the total number of degrees of freedom increases only because more dimensions are available. The MIMO gain has slope 5/3, which is the asymptotic coefficient in Corollary 8.

Unlike Theorem 5, the proof of Theorem 6 does not provide a way of computing the solutions. Instead of linear algebra, it uses Schubert calculus to prove the existence of solutions. In fact, in Section VI, we will see that there cannot be a simple, exact description of the symmetric interference alignment problem. Nonetheless, as we will discuss, solutions may be found using numerical algebraic geometry software.

In addition to general algebraic methods of root finding, others have proposed heuristic algorithms, mainly iterative in nature (see [17], [18], [19], [20], and [21]). Some have proofs of convergence, but no performance

guarantees are known. Schmidt et al. [21], [22] study a refined version of the single-transmit dimension problem, where for the case that alignment is possible, they attempt to choose a good solution among the many possible solutions. Papailiopoulos and Dimakis [20] relax the problem of maximizing degrees of freedom to that of a constrained rank minimization and propose an iterative algorithm.

In terms of the feasibility problem, González, Beltran, and Santamaría [23] have given a polynomial-time randomized algorithm for determing whether given parameters are feasible. In a slightly different direction, Razaviyayn et al. [19] show that checking the feasibility of alignment for specific system parameters, including the channel matrices, is NP-hard. Note that their result does not contradict that of González et al., since the NP-hardness reduction requires special choices for the channel matrices and does not apply to generic channels.

Finally, we emphasize that our attention has been restricted to vector space interference alignment, where the effect of finite channel diversity can be more easily observed. Interfering signals can also be aligned on the signal scale using lattice codes, which was first proposed in [24] with followup work in [25], [26], and [27]. Recent progress in this direction includes [28], [29], [30], and [31].

IV. NECESSARY CONDITIONS

In this section, we prove the necessary conditions for interference alignment, Theorems 1, 3, and 2. The proof of Theorem 1 is by "counting equations," or, more precisely, by determining the dimension of the relevant algebraic varieties. The proofs of Theorems 3 and 2 use only linear algebra. For background on some of the concepts in algebraic geometry, see the texts by Hartshorne [32] or Shafarevich [33].

In practice, interference alignment requires finding the feasible communications strategies given the fixed channel matrices. However, it will be useful to think of the procedure in reverse: we fix the communication strategy and study the set of channels for which the communication strategy is feasible. As we will see in the proof of Lemma 10, the advantage here is that for a fixed strategy, the constraints on the channel matrices are linear.

To make this approach precise, we will represent the space of strategies as a product of Grassmannians. Recall (for example from [33]) that the *Grassmannian* G(d, N) is the variety whose points correspond to d-dimensional subspaces of an N-dimensional vector space \mathbb{C}^N . Thus, for each i, the transmit subspace U_i corresponds to a point in the Grassmannian, which we also write as

 $U_i \in G(d_i, M_i)$, and similarly $\overline{V}_i \in G(d_i, N_i)$, where \overline{V}_i is the complex conjugate of V_i . We choose to parametrize by the complex conjugate because the relation (5) is defined by algebraic equations in the basis of \overline{V}_i , but not in V_i . The strategy space is thus the product of the Grassmannians,

$$S = \prod_{i=1}^{K} G(d_i, M_i) \times \prod_{i=1}^{K} G(d_i, N_i).$$

Likewise, the relevant channel matrices are a tuple of K(K-1) matrices, which we can represent as a point in the product $\mathcal{H} = \prod_{i \neq j} \mathbb{C}^{N_i \times M_j}$.

In the product $\mathcal{S} \times \mathcal{H}$, we define the *alignment variety* to be the subvariety $\mathcal{I} \subseteq \mathcal{S} \times \mathcal{H}$ of those ordered pairs (s,h) such that s is a feasible strategy for h. The dimensions of \mathcal{S} and \mathcal{H} are the sums of the dimensions of their factors, so

$$\dim S = \sum_{i=1}^{K} (d_i(M_i - d_i) + d_i(N_i - d_i)), \quad (7)$$

and

$$\dim \mathcal{H} = \sum_{\substack{1 \le i, j \le K \\ i \ne j}} M_i N_j . \tag{8}$$

The dimension of \mathcal{I} will be computed in Lemma 10, using Theorem 9, which is a rough analogue of the rank-nullity theorem from linear algebra.

Given a map $f: X \to Y$, the *fiber* of a point $y \in Y$ is the inverse image of y under the map f:

$$f^{-1}(y) = \{x \in X : f(x) = y\}.$$

A *polynomial map* is a function whose coordinates are given polynomials. Finally, an *irreducible* variety is one which cannot be written as the union of two proper, closed subvarieties. The following theorem in algebraic geometry can be found, for example, as Theorem 7 on page 76 of [33].

Theorem 9 (Dimension of fibers). Let $f: X \to Y$ be a polynomial map between irreducible varieties. Suppose that f is dominant, i.e., its image is dense in Y. Let n and m denote the dimensions of X and Y respectively. Then $m \le n$ and:

- 1) For any $y \in f(X) \subset Y$ and for any component Z of the fiber $f^{-1}(y)$ the dimension of Z is at least n-m.
- 2) There exists a nonempty open subset $U \subset Y$ such that $\dim f^{-1}(y) = n m$ for $y \in U$.

In the proof of Theorem 1, we will apply Theorem 9 twice, for each of the projections from \mathcal{I} to the factors \mathcal{S} and \mathcal{H} . The first of these projections computes the dimension of \mathcal{I} .

Lemma 10. \mathcal{I} is an irreducible variety of dimension

$$\sum_{i=1}^{K} \left(d_i(M_i - d_i) + d_i(N_i - d_i) \right) + \sum_{\substack{1 \le i, j \le K \\ i \ne i}} \left(M_i N_j - d_i d_j \right).$$

Proof: We consider the projection from our incidence variety on the space of strategies $p: \mathcal{I} \to \mathcal{S}$. For any point $s = (U_1, \dots, U_K, V_1, \dots, V_K) \in \mathcal{S}$, we claim that the fiber $p^{-1}(s)$ is a linear space of dimension

$$\dim p^{-1}(s) = \sum_{\substack{1 \le i, j \le K \\ i \ne j}} (M_i N_j - d_i d_j).$$

To see this claim, we give local coordinates to each of the subspaces comprising the solution $s \in \mathcal{S}$. We write $u_a^{(i)}$ for the ath basis element of subspace U_i , where $u_a^{(i)}$ has zeros in the first d_i entries except for a 1 in the ath entry, and similarly for $v_b^{(j)}$ (this is without loss of generality). The orthogonality condition $V_j \perp \mathbf{H}^{[ji]}U_i$ can now be written as the condition $v_b^{(j)} \perp \mathbf{H}^{[ji]}u_a^{(i)}$ for each $1 \leq a \leq d_i$ and $1 \leq b \leq d_j$. Writing this out explicitly, we obtain

$$\begin{split} 0 &= \sum_{1 \leq k \leq M_i \atop 1 \leq l \leq N_j} \overline{v}_b^{(j)}(k) \mathbf{H}^{[ji]}(k,l) u_a^{(i)}(l) \\ &= \sum_{1 \leq k \leq d_i \atop 1 \leq l \leq d_j} \overline{v}_b^{(j)}(k) \mathbf{H}^{[ji]}(k,l) u_a^{(i)}(l) \\ &+ \sum_{k > d_i \text{ or } l > d_j} \overline{v}_b^{(j)}(k) \mathbf{H}^{[ji]}(k,l) u_a^{(i)}(l) \\ &= \mathbf{H}^{[ij]}(a,b) + \sum_{k > d_i \text{ or } l > d_j} \overline{v}_b^{(j)}(k) \mathbf{H}^{[ji]}(k,l) u_a^{(i)}(l) \,. \end{split}$$

Note that this equation is linear in the entries of $\mathbf{H}^{[ji]}$. There are d_id_j such linear equations, and each one has a unique variable $\mathbf{H}^{[ji]}(a,b)$, so the equations are linearly independent and each equation reduces the dimension by 1. The claim follows from the fact that in total there are $\sum_{i\neq j} d_id_j$ equations and we began with $\dim \mathcal{H} = \sum_{1\leq i,j\leq K} M_iN_j$ dimensions (8).

We have shown that the fibers of $\mathcal{I} \to \mathcal{S}$ are vector spaces, and, in particular, irreducible varieties of constant dimension. Thus, since \mathcal{S} is an irreducible variety, so is \mathcal{I} [34, Ex. 14.3]. Moreover, Theorem 9 gives the relation

$$\dim \mathcal{I} = \dim \mathcal{S} + \dim p^{-1}(s).$$

Since the dimension of S is exactly the first summation in the lemma statement, this proves the lemma.

Proof of Theorem 1: We now consider the projection onto the second factor $q: \mathcal{I} \to \mathcal{H}$. This map is dominant if and only if the alignment problem is

generically feasible. In this case, Theorem 9 tells us that the fiber $q^{-1}(h)$ for a generic $h \in \mathcal{H}$ has dimension

$$\dim q^{-1}(h) = \dim \mathcal{I} - \dim \mathcal{H}. \tag{9}$$

Using formula (8) for the dimension of \mathcal{H} and Lemma 10 for the dimension of \mathcal{I} , we get that (9) is equal to the quantity $t_{\{1,\dots,K\}}$ from the theorem statement. Therefore, by Theorem 9, this quantity must be non-negative if there are to be feasible solutions, in which case $t_{\{1,\dots,K\}}$ is the dimension of the set of solutions to the generic alignment problem.

Now we turn to the necessary conditions for other subsets $A \subset \{1, \ldots, K\}$. Any feasible strategy for the full set of K transmitters and receivers, will, in particular be feasible for any subset of trasmitter-reciever pairs. Therefore, a necessary condition for a general set of channel matrices to have a feasible strategy is that the same is true for any subset of the pairs. Since the number t_A is the dimension of the variety of solutions when restricted just to the transmitters and receivers indexed by $i \in A$, then t_A must be non-negative in order to have a feasible strategy.

We now focus on the second necessary condition, Theorem 3, and the closely related Theorem 2. As we mentioned before, Theorem 3 is a generalization of the obvious constraint that $d_i \leq M_i$ for each transmitter, and the generalization is formed by considering r+1 transmitters and r receivers at the same time. We first handle the case of r=1.

Proof of Theorem 2: We define **A** to be the $N_i \times (M_j + M_k)$ block matrix:

$$\begin{pmatrix} \mathbf{H}^{[ij]} & \mathbf{H}^{[ik]} \end{pmatrix}$$
 .

For generic channel matrices, \mathbf{A} will have full rank, i.e., rank equal to $\min(N_i, M_j + M_k)$. We consider the vector space $\mathcal{U} = U_j \times U_k$ of dimension $d_j + d_k$ in $\mathbf{C}^{M_j + M_k}$. The orthogonality condition (3) implies that $V_i \perp \mathbf{A}\mathcal{U}$. If $N_i \geq M_j + M_k$, then \mathbf{A} will be injective, and so $\mathbf{A}\mathcal{U}$ has dimension $d_j + d_k$. However, orthogonal vector spaces can have at most complementary dimensions, so we have that $d_i + d_j + d_k \leq N_i$. On the other hand, if $N_i \leq M_j + M_k$, then the Hermitian transpose \mathbf{A}^{\dagger} is injective, and from the orthogonality relation $\mathbf{A}^{\dagger}V_i \perp \mathcal{U}$, we get that $d_i + d_j + d_k \leq M_j + M_k$. Thus, we conclude that $d_i + d_j + d_k \leq \max(N_i, M_j + M_k)$.

A key step in the proof of Theorem 2 was that the matrix $\bf A$ had full rank. For r>1, we again show that, under appropriate hypotheses, the analogous matrix has full rank.

Lemma 11. Let i_1, \ldots, i_{r+2} be a sequence as in the statement of Theorem 3, and we assume that $N_i = N$

and $M_i = M$ for all i. For any $r \ge 1$ define the $rN \times (r+1)M$ block matrix \mathbf{A}_r to be

$$\begin{pmatrix} \mathbf{H}^{[i_{1}i_{2}]} & \mathbf{H}^{[i_{1}i_{3}]} \\ & \mathbf{H}^{[i_{2}i_{3}]} & \mathbf{H}^{[i_{2}i_{4}]} \\ & & \ddots & \ddots \\ & & \mathbf{H}^{[i_{r}i_{r+1}]} & \mathbf{H}^{[i_{r}i_{r+2}]} \end{pmatrix}.$$
(10)

For generic channel matrices $\mathbf{H}^{[ij]}$, the matrix \mathbf{A}_r has full rank, $\min(rN, (r+1)M)$.

Lemma 11 is proved in the appendix. Using the lemma, we now prove Theorem 3.

Proof of Theorem 3: We fix the integer r. Define the product of transmit spaces $\mathcal{U}=U_{i_2}\times U_{i_3}\times \cdots \times U_{i_{r+2}}\subset (\mathbb{C}^M)^{r+1}$, and similarly let $\mathcal{V}=V_{i_1}\times \cdots \times V_{i_r}\subset (\mathbb{C}^N)^r$. Note that \mathcal{U} and \mathcal{V} have dimensions

$$\dim \mathcal{U} = \sum_{j=2}^{r+2} d_{i_j}$$
 and $\dim \mathcal{V} = \sum_{j=1}^r d_{i_j}$.

First, suppose that $rN \geq (r+1)M$. Then Lemma 11 implies that the linear map $\mathbf{A}_r : (\mathbb{C}^M)^{r+1} \to (\mathbb{C}^N)^r$ is injective. By the orthogonality condition (3), we have $\mathcal{V} \perp \mathbf{A}_r \mathcal{U}$, and thus

$$\dim(\mathcal{V}) + \dim(\mathbf{A}_r \mathcal{U}) = \sum_{j=1}^r d_{i_j} + \sum_{j=2}^{r+2} d_{i_j}$$

is at most rN.

Alternatively, if $(r+1)M \geq rN$, the Hermitian transpose \mathbf{A}_r^{\dagger} is an injective linear map $\mathbf{A}_r^{\dagger} \colon (\mathbb{C}^N)^r \to (\mathbb{C}^M)^{r+1}$. Again, the orthogonality conditions (3) imply that $\mathbf{A}_r^{\dagger} \mathcal{V} \perp \mathcal{U}$ so $\dim \mathcal{V} + \dim \mathcal{U} \leq (r+1)M$. This proves the theorem.

V. SUFFICIENT CONDITIONS

In this section, we give criteria for ensuring the achievability of interference alignment. We have already seen the necessary direction of Theorem 5, and here we prove the sufficient direction, first when M=N, and second when M< N. The former case will also be covered by Theorem 6 dealing with K>3, but we give a specific K=3 proof because it is constructive and additionally it allows to compute the number of solutions in the boundary case.

A. Three users

Proposition 12. If K=3, and $M=N\geq 2d$, then alignment is feasible. Moreover, in the case of equality, the number of solutions is exactly $\binom{2d}{d}$ for generic channel matrices.

We note that the construction in the following proof has also appeared in [7, Appendix IV].

Proof: By first restricting our transmit and receive spaces to arbitrary subspaces, we can assume that M=N=2d. Since the channel matrices are square, generically, they are invertible, so we can define the product

$$\mathbf{B} = \mathbf{H}^{[1,2]} (\mathbf{H}^{[3,2]})^{-1} \mathbf{H}^{[3,1]} (\mathbf{H}^{[2,1]})^{-1} \mathbf{H}^{[2,3]} (\mathbf{H}^{[1,3]})^{-1}.$$

Again, generically, this matrix will have 2d linearly independent eigenvectors, and we choose V_1 to be the span of any d of them. Then we set

$$\begin{split} U_3^{\perp} &= (\mathbf{H}^{[1,3]})^{-1} V_1 \\ V_2 &= \mathbf{H}^{[2,3]} U_3^{\perp} \\ U_1^{\perp} &= (\mathbf{H}^{[2,1]})^{-1} V_2 \\ V_3 &= \mathbf{H}^{[3,1]} U_1^{\perp} \\ U_2^{\perp} &= (\mathbf{H}^{[3,2]})^{-1} V_3. \end{split}$$

These form a feasible strategy, and there are $\binom{2d}{d}$ possible strategies.

Before we proceed to the proof in the case when M and N are distinct, we informally describe the geometry underlying the construction of solutions.

A given vector u_i in the signal space of transmitter i is said to initiate an alignment path of length r+1 if there exists a sequence of vectors $u_{i+1}, u_{i+2}, \ldots, u_{i+r} \in \mathbb{C}^M$, such that

$$\mathbf{H}^{[i-1,i]}u_i = \mathbf{H}^{[i-1,i+1]}u_{i+1},$$

$$\vdots$$

$$\mathbf{H}^{[i+r-2,i+r-1]}u_{i+r-1} = \mathbf{H}^{[i+r-2,i+r]}u_{i+r}.$$

Here channel indices are interpreted modulo 3. For example, a vector u_2 at transmitter 2 initiating an alignment path of length 3 means that there exist vectors u_3 and u_1 such that $\mathbf{H}^{[12]}u_2 = \mathbf{H}^{[13]}u_3$ and $\mathbf{H}^{[23]}u_3 = \mathbf{H}^{[21]}u_1$.

The feasible region of Figure 1 is divided up into sub-regions labeled with the maximum length of an alignment path; this number depends on M and N through the incidence geometry of the images of the channel matrices $\operatorname{Im}(\mathbf{H}^{[ij]})$. We begin by examining sub-region 1, and then look at how things generalize to the other sub-regions.

The point of departure is the obvious constraint $d \leq M$ in order to have a d-dimensional subspace of an M dimensional vector space. Continuing, assuming $M \geq d$, suppose $2M \leq N$, so (M,N) lies in sub-region 1 of Figure 1. At receiver one, the images $\operatorname{Im}(\mathbf{H}^{[12]})$ and $\operatorname{Im}(\mathbf{H}^{[13]})$ of the channels from transmitters two and three are in general position and therefore their

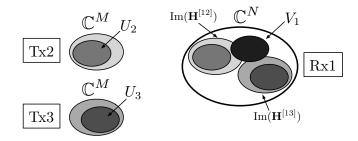


Fig. 2. Sub-region 1: The figure indicates that no alignment is possible when $2M \leq N$, since $\operatorname{Im}(\mathbf{H}^{[12]})$ and $\operatorname{Im}(\mathbf{H}^{[13]})$ are complementary. Since the three subspaces $V_1, \mathbf{H}^{[12]}U_2, \mathbf{H}^{[13]}U_3$ are each of dimension d, complementary, and lie in \mathbb{C}^N at receiver 1, we obtain the constraint $3d \leq N$.

intersection has dimension $[2M-N]^+=0$; in other words, alignment is impossible in sub-region 1. Figure 2 shows pictorially that because alignment is not possible here, we have the constraint $3d \leq N$.

Moving onward to sub-region 2, we have 2M > N and thus alignment is possible. This means that alignment paths of length 2 are possible (Fig 3), with up to 2M-N interference dimensions overlapping at each receiver. Thus, the interference space $\mathbf{H}^{[12]}U_2 + \mathbf{H}^{[13]}U_3$ at receiver one occupies at least 2d-(2M-N) dimensions, and we have the constraint $3d \leq 2M$. However, because $3M \leq 2N$, no vector at (say) transmitter three can be simultaneously aligned at both receivers one and two, as indicated in Figure 4. One can also see that no simultaneous alignment is possible by changing perspective to that of a combined receiver one and two. By Lemma 11, the map

$$\begin{pmatrix} \mathbf{H}^{[12]} & \mathbf{H}^{[13]} \\ & \mathbf{H}^{[23]} & \mathbf{H}^{[21]} \end{pmatrix}$$
 (11)

from the three transmitters to \mathbb{C}^{2N} is injective; analogously to the case in sub-region 1, this is interpreted to mean that no alignment is possible in the combined receive space \mathbb{C}^{2N} . Thus, five complementary d-dimensional subspaces lie in \mathbb{C}^{2N} and we obtain the constraint 5d < 2N.

As far as achievability goes, the basic rule-of-thumb is to create alignment paths of maximum length. Thus, in sub-region 2, where alignment is possible, the achievable strategy aligns (as per Fig. 3) as many vectors as possible and the remaining ones (if d > 2(2M - N)) are not aligned. For example, in sub-region 4, alignment paths of length four are used (Fig. 5).

Proposition 13. If K=3 and M< N and (6) holds for each $r\geq 0$, then alignment is feasible. In the 0-dimensional case, when N+M=4d, there is a unique solution.

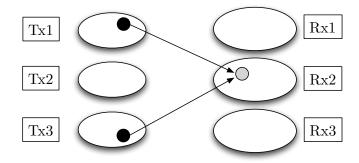


Fig. 3. Sub-region 2: Alignment is possible here. The figure denotes an alignment path of length 2.

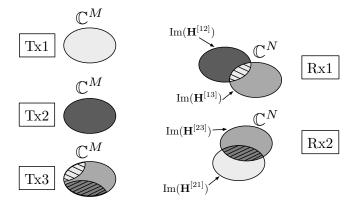


Fig. 4. Sub-region 2: The striped regions at receivers one and two each denote the dimension 2M-N portion of the space in which alignment can occur. From transmitter three's perspective, one sees that simultaneous alignment is not possible for $2(2M-N) \leq M$, or equivalently, $3M \leq 2N$.

Proof: Let r be the (unique) integer such that

$$rN < (r+1)M$$
 and $(r+1)N \ge (r+2)M$. (12)

Note that this implies, from (6), that

$$(2r+3)d \le (r+1)N$$
 (13)

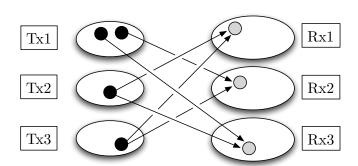


Fig. 5. Sub-region 4: Alignment paths of length four are denoted here, initiated by vectors at transmitter 1.

and

$$(2r+1)d \le (r+1)M$$
. (14)

We prove achievability by examining two cases: first $d \leq (r+1)[(r+1)M-rN]$ and second, d > (r+1)[(r+1)M-rN]. Case 1 means that all of the signal space U_i can be obtained from alignment paths of length r+1 (up to integer rounding), whereas in case 2 we must use alignment paths of length r as well in order to attain the required d dimensions.

We first establish case 1. Let \mathbf{A}_r^i be the matrix from (10) for the increasing sequence of indices $i,i+1,\ldots,i+r+1$, where indices are understood modulo 3. Let W_i be a dimension $\lfloor \frac{d}{r+1} \rfloor$ subspace in the kernel of \mathbf{A}_r^i . Let $d':=d-(r+1)\lfloor \frac{d}{r+1} \rfloor$, and if d'>0 let w_i be a 1-dimensional subspace in $\ker \mathbf{A}_r^i \setminus W_i$. We define $W_{i,j} \subset \mathbb{C}^M$ to be the projection of W_i onto its (j-i)th block of coordinates. The spaces w_i are required in order to accommodate the remainder left when dividing d by r+1, and will together contribute d' dimensions to each signal space U_j . We put

$$U_{j} = \sum_{i=j-1}^{j-r-1} W_{i,j} + \sum_{i=j-1}^{j-d'} w_{i,j}$$
 (15)

and

$$V_{j} = \left(\mathbf{H}^{[j,j-1]}W_{j,j+1} + \mathbf{H}^{[j,j-1]}w_{j,j+1} + \sum_{i=j}^{j-r}\mathbf{H}^{[j,j+1]}W_{i,j+1} + \sum_{i=j}^{j-d'+1}w_{i,j}\right)^{\perp},$$
(16)

where again, the indices in $\mathbf{H}^{[j,j-1]}$ and $\mathbf{H}^{[j,j+1]}$ are understood to be taken modulo three.

If all of U_j 's constituent subspaces are complementary, then U_j has dimension $(r+1)\lfloor \frac{d}{r+1} \rfloor + d' = d$. We rigorously justify this in Lemma 14. To see that V_j has dimension (at least) d, we observe that by subadditivity of dimension,

$$\dim V_j \ge N - (r+2) \left| \frac{d}{r+1} \right| - d' - e,$$
 (17)

where e = 0 if (r + 1)|d and e = 1 otherwise. Plugging in the inequality (13) we obtain

$$\dim V_j \ge \frac{2r+3}{r+1}d - d - e - \left\lfloor \frac{d}{r+1} \right\rfloor$$
$$= d + \frac{d}{r+1} - \left\lfloor \frac{d}{r+1} \right\rfloor - e \ge d.$$

Suppose now that we are in case 2: d > (r+1)[(r+1)M-rN]. This means that not all of the signal space U_i can be included in alignment paths of length r+1, so

the remainder will be included in alignment paths of length r. Let d':=d-(r+1)[(r+1)M-rN] and $d''=d'-r\lfloor\frac{d'}{r}\rfloor$. As before, denote by W_i the kernel of the matrix \mathbf{A}^i_r , having dimension (r+1)M-rN. Denote by π the projection from $\mathbb{C}^{(r+1)M}\to\mathbb{C}^{rM}$ to the first rM coordinates. The space $\pi(\ker\mathbf{A}^i_r)$ is contained in $\ker\mathbf{A}^i_{r-1}$. Let X_i for i=1,2,3 each be a $\lfloor\frac{d'}{r}\rfloor$ dimensional subspace in $\ker\mathbf{A}^i_{r-1}\setminus\pi(W_i)$, and let w_i be a 1-dimensional subspace in $\ker\mathbf{A}^i_{r-1}\setminus(\pi(W_i)+X_i)$. Put

$$U_{j} = \sum_{i=j-1}^{j-r-1} W_{i,j} + \sum_{i=j-1}^{j-r} X_{i,j} + \sum_{i=j-1}^{j-d''} w_{i,j}$$
 (18)

and

$$V_{j} = \left(\mathbf{H}^{[j,j-1]}(W_{j,j+1} + X_{j,j+1} + w_{j,j+1}) + \sum_{i=j}^{j-r} \mathbf{H}^{[j,j+1]}W_{i,j+1} + \sum_{i=j}^{j-r+1} \mathbf{H}^{[j,j+1]}X_{i,j+1} + \sum_{i=j}^{j-d'+1} w_{i,j}\right)^{\perp}.$$
(19)

As before, a naive count suggests that U_j should have dimension d, and this will again be justified with Lemma 14.

To see that V_j has dimension at least d we again use subadditivity of dimension to get

$$\dim V_{j} \ge N - (r+2)[(r+1)M - rN] - (r+1) \left\lfloor \frac{d'}{r} \right\rfloor$$
$$-d'' - e_{1}$$
$$= N - (r+2)[(r+1)M - rN] - \left\lfloor \frac{d'}{r} \right\rfloor$$
$$-d' - e_{1},$$

where e_1 is 0 if r divides d' and e_1 is 1 otherwise. Letting $e_2 := \frac{d'}{r} - \left| \frac{d'}{r} \right|$, we have

$$\dim V_j \ge N - (r+2)[(r+1)M - rN] - \frac{d'}{r}$$

$$- d' + e_2 - e_1$$

$$= N - \frac{(r+1)d}{r} + \frac{1}{r}[(r+1)M - rN]$$

$$+ e_2 - e_1$$

$$= d + \frac{(r+1)}{r}M - \frac{2r+1}{r}d + e_2 - e_1.$$

Substituting $\frac{r+1}{2r+1}M$ for d, the inequality (14) implies that

$$\dim V_i \ge d + e_2 - e_1.$$

If e_1 is one then e_2 is strictly positive, so the fact that $\dim V_j$ is an integer implies $\dim V_j \geq d$.

Lemma 14. The subspaces U_j and V_j defined in (15), (16), (18), and (19) have dimension d.

Proof: We first show that U_1 has dimension d; by symmetry of the construction, the dimensions of U_2 and U_3 will also be d.

The subspace $U_1 = \sum_{i=-r}^0 W_{i,1}$ is the sum of r+1 subspaces $W_{i,j}$, which we claim are independent; suppose to the contrary, that there is some set of linearly dependent vectors $w_{i_1}, w_{i_2}, \ldots, w_{i_s}$, with $0 \le i_1 \le i_2 \le \cdots \le i_s \le r$, and $w_i \in W_{-i,1}$, satisfying $w_{i_s} - \sum_{\ell=1}^{s-1} \lambda_\ell w_{i_\ell} = 0$. Let s be the minimum such value, with all sets of subspaces $W_{i_1,j}, W_{i_2,j}, \ldots, W_{i_{s-1},j}$ for j=1,2,3 being complementary.

Now, by the definition of the subspaces $W_{i,j}$, for each vector $w_{i_\ell} \in W_{-i_\ell,1}$ there is a sequence $u_{i_\ell}^2, \ldots, u_{i_\ell}^{q+1}$ of length $q := r+1-i_{s-1}$ satisfying $\mathbf{H}^{[31]}w_{i_\ell} = \mathbf{H}^{[32]}u_{i_\ell}^2, \ldots, \mathbf{H}^{[q+2,q]}u_{i_\ell}^q = \mathbf{H}^{[q+2,q+1]}u_{i_\ell}^{q+1}$. The linear combination $\sum_{\ell=1}^{s-1} \lambda_\ell w_{i_\ell}$ thus gives rise to a sequence u^1, \ldots, u^{q+1} defined by $u^a = \sum_{\ell=1}^{s-1} \lambda_\ell u_{i_\ell}^a$ satisfying

$$\mathbf{H}^{[31]}w_{i_s} = \mathbf{H}^{[31]} \left(\sum_{\ell=1}^{s-1} \lambda_{\ell} w_{i_{\ell}} \right) = \mathbf{H}^{[32]} u^2,$$

$$\mathbf{H}^{[12]} u^2 = \mathbf{H}^{[13]} u^3 \qquad (20)$$

$$\vdots$$

$$\mathbf{H}^{[q+2,q]} u^q = \mathbf{H}^{[q+2,q+1]} u^{q+1}.$$

Note that by the minimality assumption of s, none of the u^j vectors are zero.

By the definition of $W_{-i_s,1}$, there is a length- (i_s-1) sequence of vectors preceding w_{i_s} satisfying alignment conditions similar to those in (20); together with w_{i_s} and the vectors in (20), this sequence can be extended to a sequence of vectors of total length $q+i_s=r+1+(i_s-i_{s-1})>r+1$, none of which are zero. Stacking the first r+2 of these vectors produces a nonzero element in the kernel of $\mathbf{A}_{r+1}^{i_s}$. However, $\mathbf{A}_{r+1}^{i_s}$ is full-rank by Lemma 11; the dimension of the kernel is $\left[(r+2)M-(r+1)N\right]^+=M+d\left(2r+1-2r-3\right)=M-2d<0$, i.e., the kernel is trivial. This is the desired contradiction.

We now check that V_1 has dimension d, and again by symmetry, the dimensions of V_2 and V_3 will also be d. Note that if V_1 had dimension greater than d, we could choose a d-dimensional subspace and this would still satisfy the alignment equations (3). But V_1 is the orthogonal complement of the sum of r+2 subspaces $W_{i,j}$ of dimension d/(r+1), so by subadditivity of dimension, we have the lower bound on dimension $\dim V_1 \geq N - (r+2) \dim W_{i,j} = d$.

B. More than three users

We now prove achievability for more than 3 users. We do this under the additional assumption that M=N. Unlike our techniques above, these existence results will not be constructive, a characteristic shared by previous existence proofs in [12] and [1].

In [1], a proof of Theorem 6 was given using dimension theory for algebraic varieties and linear algebra. Here, we give an intersection-theoretic proof, which involves more advanced machinery, but that machinery allows for a more straightforward computation. Moreover, as we will see in Proposition 18, the Schubert calculus framework will also allow us to go beyond the existence of solutions and count the number of solutions when that number is finite.

Our proof will show that the expected number of solutions, as counted by Schubert calculus, is always positive. Schubert calculus is a method for computing the number of solutions to certain enumerative problems. For algebraic varieties, such as the product of Grassmannians that parametrize alignment strategies, there is a commutative ring whose elements correspond to conditions, on the parameters (such as the orthogonality relation (5)), and where the product corresponds to the simultaneous imposition of both conditions. In algebraic geometry, this is known as the Chow ring and in the case of products of Grassmannians, it coincides with the cohomology ring from algebraic topology.

The Chow ring of a Grassmannian has an explicit \mathbb{Z} -basis indexed by partitions. Specifically, the Chow ring of the Grassmannian G(d,m) has a basis corresponding to partitions with at most d parts of size at most m-d. Such a partition is a list of integers λ_i with $m-d \geq \lambda_1 \geq \cdots \geq \lambda_d \geq 0$, and we write $|\lambda|$ for its size, $\lambda_1 + \cdots + \lambda_d$. The product between two of these basis elements, known as Schubert classes, is given by an intricate combinatorial process known as the Littlewood-Richardson rule.

Thus, to determine whether a given alignment problem is feasible, we proceed in two steps. First, we determine the elements in the Chow ring corresponding to each of the orthogonality conditions (5). Second, we multiply these elements together and the resulting product is non-zero if and only if alignment is feasible. The first step is done by Lemma 17 below. For the second step, the central difficulty is understanding the results of the Littlewood-Richardson rule for products of Schubert classes. In order to establish sufficient conditions in the fully symmetric case, our proof will use carefully chosen terms from each Schubert class, which will be sufficient because the products of the other terms will be nonnegative:

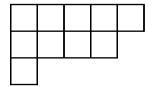


Fig. 6. The Young diagram of the partition (5, 4, 1).

Theorem 15. In the Chow ring of the Grassmannian, the product of two partitions is a non-negative sum of other partitions [35, p. 146, (8)].

For the chosen terms, it will be sufficient to compute their products, not with the general Littlewood-Richardson rule, but by the following simplification:

Proposition 16. The Schubert classes have the following properties in the Chow ring of the Grassmannian:

- 1) If λ and μ are two partitions with $\lambda_1 + \mu_1 \leq d$, then the product $[\lambda][\mu]$ has a coefficient of 1 in front of the term $[\nu]$, where $\nu_i = \lambda_i + \mu_i$.
- 2) Suppose that λ has ℓ parts and μ has k parts and that $\ell + k \leq m d$. Then $[\lambda][\mu]$ has a coefficient of 1 in front of the term $[\nu]$ where ν is formed by concatenating the parts of λ with the parts of μ , and then sorting them in decreasing order.

Both parts of this proposition can each be proved from the Pieri rule [35, p. 146, (9)], and in fact they are closely related to each other. Partitions can be depicted as boxes in the upper left corner, such as the depiction of (5,4,1) in Figure 6. Such diagrams have an involution by reflecting them along a diagonal so that the conjugate of (5,4,1) is the partition (3,2,2,2,1). For any partition λ , we write λ' to denote the conjugate partition. This conjugation corresponds to the isomorphism between G(d,m) and G(m-d,m), and it is compatible with the multiplication. The last two items are related by this conjugation operation.

The Chow ring of a product of Grassmannians has a basis indexed by tuples of partitions, one for each Grassmannian. Moreover, the products can be computed factorwise. Formally, the Chow ring of the product of Grassmannians is the tensor product of the Chow rings of the Grassmannians.

We now compute the class in this Chow ring of the variety defined by a single orthogonality condition (5). Our method is similar to the elementary definition of the degree of a projective variety as the number of points in the intersection with a generic linear space of complementary dimension. However, instead of linear spaces, we look at the intersection of Schubert classes of complementary dimension with the set of pairs of vector

spaces satisfying (5).

Lemma 17. The alignment correspondence defined by $\mathbf{H}^{[ij]}U_j \perp V_i$ has class $\sum_{\lambda}[\lambda] \otimes [d^d - \lambda']$ in the Chow ring of $G(d,M) \times G(d,N)$. The sum is taken to be over all partitions with at most d parts of size at most d, and $d^d - \lambda'$ is the partition whose kth part has size $d - \lambda'_{d+1-k}$.

Proof: We compute the class by intersecting with dual Schubert classes to get a zero-dimensional cycle. In particular, we let μ and ν be partitions into at most d parts of size at most M-d and N-d respectively, and such that the total size $|\mu|+|\nu|$ is (M+N-3d)d, which is the dimension of the correspondence.

We first recall the definition of the Schubert variety in G(d,M) associated to a partition μ and a flag F_* . A flag in \mathbb{C}^M is a nested set of vector spaces $0=F_0\subset F_1\subset\cdots\subset F_M=\mathbb{C}^M$ such that F_i has dimension i. The Schubert variety is the closed subvariety of those vector spaces U such that

$$\dim(U \cap F_{M-d+i-\mu_i}) \ge i$$
 for $1 \le i \le d$.

By symmetry, we can assume that N is greater than or equal to M and thus a vector space $U \in G(d,M)$ uniquely defines an (N-d)-dimensional subspace $(\mathbf{H}^{[ij]}U)^{\perp}$ in \mathbb{C}^N . Likewise, the orthogonal complement $(\mathbf{H}^{[ij]}F_k)^{\perp}\subset\mathbb{C}^N$ is an (N-k)-dimensional vector space, which together form a flag from dimension N-M through N. We can choose a flag of additional vector spaces contained within $(\mathbf{H}^{[ij]}\mathbb{C}^M)^{\perp}$ to get a full flag in \mathbb{C}^N , which we denote \widetilde{F}_* . Then U is in the Schubert variety of μ if and only if $(\mathbf{H}^{[ij]}U)^{\perp}$ is in the Schubert variety corresponding to \widetilde{F}_* and the partition $((N-M)^d+\mu)'$, which we denote σ . Note that $|\sigma|=|\mu|+(N-M)d$, so σ and ν together have total size (2M-3d)d.

We also fix a flag E_* in \mathbb{C}^N , which then defines a Schubert variety in G(d,N) indexed by ν . We assume that this flag E_* is chosen generically, by which we mean that the intersection $\widetilde{F}_i \cap E_j$ is trivial if $i+j \leq N$ and has the expected dimension i+j-N otherwise.

Now we wish to find the points in the intersection of these two Schubert varieties. Passing from U to $\widetilde{U}=(\mathbf{H}^{[ij]}U)^{\perp}$ turns the orthogonality condition into containment, so we wish to find pairs $V\subset\widetilde{U}$ satisfying the Schubert conditions

$$\dim(\widetilde{U} \cap \widetilde{F}_{M-d+i-\nu_i}) \ge i, \quad \dim(V \cap E_{d+j-\sigma_j}) \ge j,$$
(21)

where $1 \leq i \leq d$ and $1 \leq j \leq N-d$. We now let i and j be indices satisfying i+j=N-d+1. Since \widetilde{U} has dimension N-d and contains V, this means that

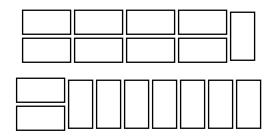


Fig. 7. Schematic diagram of the partitions whose product gives a non-zero coefficient in the proof of Theorem 6 for the case when K and d are even. On top are the partitions for the receiver's Grassmannian and on the bottom is the transmitter's Grassmannian, when the index is odd. Each block represents a single copy of $d^{d/2}$ or $(d/2)^d$, and the arrangement shows a partition with non-zero coefficient in their product.

 $\widetilde{U}\cap\widetilde{F}_{M-d+i-\nu_i}$ and $V\cap E_{d+j-\sigma_j}$ must have a non-zero element in common, and thus $\widetilde{F}_{M-d+i-\nu_i}$ and $E_{d+j+\sigma_j}$ must intersect non-trivially. By the generic choice of the flag E_* , this means that the sum of the dimensions of these vector spaces must be at least the dimension of the ambient space, so that we have the inequality $2M-d+1-\nu_i-\sigma_j>M$. Rearranging, this means that $\nu_i+\sigma_j$ can be at most M-d. Because of their degrees, the only possibility is that $\nu_i=M-d-\sigma_{M-d+1-i}$ for $1\leq i\leq d$ and that $\sigma_j=d$ for $1\leq j\leq M-2d$.

Moreover, for fixed partitions ν and σ of this type, there is a unique pair of vector spaces $V\subset \widetilde{U}$ satisfying (21). We set V to be the vector space generated by the one-dimensional vector spaces $\widetilde{F}_{M-d+i-\nu_i}\cap E_{d-i+\mu_i+1}$ for $1\leq i\leq d$ and take \widetilde{U} to be generated by V and \widetilde{F}_{M-2d} .

What we have shown is that the only Schubert classes which occur in the correspondence class are dual to the classes μ and σ above, and these occur with coefficient 1. Since the parts of σ have size at most d, this means that the parts of $(N-d)^d-\nu$ have size at most d, and this is the partition λ from the lemma statement. Tracing backwards, we see that ν is $(M-d)^d+\lambda'$, and thus the expression of the correspondence consists of the classes $[\lambda] \otimes [d^d-\lambda']$, as in the statement.

Proof of Theorem 6: It will be sufficient to prove that the product of the classes from Lemma 17 over all pairs $i \neq j$ results in a positive multiple of some Schubert class. Moreover, by Theorem 15, it is sufficient to find one combination of terms from each incidence class whose product is non-zero. We shall exhibit such a combination in two separate cases.

First, we suppose that K is odd. From the factor for each incidence correspondence, we choose the term based on the cyclic difference $(i-j) \mod K \in \{1,\ldots,K-1\}$, where j is the index of the receiver and i is the index of the transmitter. In particular, when this

modular difference is between 1 and (K-1)/2 inclusive, we choose the term where the transmitter partition is d^d . We write a^b to denote the partition consisting of b parts of size a. By Lemma 17, the term has the empty partition 0 for the receiver's Grassmannian. When this modular difference is at least (K+1)/2, we choose the term where the receiver partition is d^d and the transmitter partition is 0. Thus, for each Grassmannian, we have the product of (K-1)/2 copies of d^d . We have assumed that $N-d \geq d(K-1)/2$, so this product contains at least one copy the tuple with $(d(K-1)/2)^d$ in each spot.

Suppose now that K is even and d is also even. We choose the term of each incidence relation as follows (schematically depicted in Fig. 7). The transmitter's Grassmannian has partition $(d/2)^d$, with the exception that when the transmitter's index j is even and the transmitter's index i is equal to j + 1 or j + 2, modulo K, the transmitter has $d^{d/2}$. In either case, the receiver's partitions are the same. For each receiver, we have the product of K-2 copies of $d^{d/2}$ and one $(d/2)^d$. The product of $d^{d/2}$ with itself has a non-zero coefficient in front of d^d . Then, the product of (K-2)/2 copies of d^d with $(d/2)^d$ has a non-zero coefficient in front of $(d(K-1)/2)^d$, using our assumption that $N-d \ge$ d(k-1)/2. At a transmitter with odd index, we are evaluating the product of K-1 copies of $(d/2)^d$, yielding a non-zero coefficient in front of $(d(K-1)/2)^d$. At an even index, it is similar except two of these copies are replaced by $d^{d/2}$, which themselves multiply to d^d , and we get the same result.

Finally, when K is even and d is odd, the proof is similar, except that since d/2 is not an integer, we have to round it up or down each time it is used. In particular, for the factor corresponding to the incidence relation between the ith receiver and jth transmitter, we use the same partitions above except that we round down d/2 in the transmitter's partition when i-j is even and round up when i-j is odd. Of course, this causes d/2 in the receiver's partition to round in the opposite direction. Overall, for each Grassmannian we have rounded up half the time and down half the time and the product works out as above.

The assumption of a symmetric alignment problem was crucial in being able to choose rectangular Schubert classes in the proof of Theorem 6. The difficulty of generalizing this proof to non-symmetric problems is to find Schubert cycles whose product is provably positive, and unlike the symmetric case, rectangular partitions may not suffice in general.

TABLE I
Number of solutions to symmetric alignment problem

	d		
K	1	2	3
3	2	6	20
4	-	3700	-
5	216	388,407,960	
6	-		-
7	1,975,560		
8	-		-
9	2,355,206,975,800		

The table shows the number of solutions to the symmetric alignment problem when N=M=d(K+1)/2 and either d or K+1 is even. Missing values could not be computed.

VI. COMPUTING FEASIBLE STRATEGIES

In this section, we discuss the computation of strategies from particular channel matrices. In the case of K=3, the proofs of sufficiency in Propositions 12 and 13 are effective, in that the feasible strategies can be computed via eigenvectors or the kernel of a matrix, respectively. For K>3, the feasibility problem is not reduced to linear algebra, and the method of Theorem 6 is not constructive, but we can still solve the interference alignment problem using general numerical methods for polynomial equations.

The method used to prove Theorem 6 was to establish a lower bound on the generic number of solutions using Schubert calculus. It was sufficient to find one product of classes which was positive. However, by computing all terms in the product of the incidence relations, we can compute the number of solutions for a general system in small cases:

Proposition 18. Suppose that either d is even or K is odd. Then the number of solutions to the symmetric alignment problem is as given in Table I.

Using very different methods, [36, Sec. IV] counted the approximate number of solutions to some interference alignment problems. In the common cases, the two methods agree up to their stated margins of error. In particular, we confirm that for M=N=5, K=4, and d=2, there are 3700 solutions, which they could only claim with high confidence. In addition, the first two values in Table I for K=3 were computed in [22] using Bernstein's Theorem.

The solution counts given in Proposition 18 are relevant for computing solutions in two different ways. First, a large number of solutions indicate the difficulties in enumerating all solutions or in using an iterative algorithm.

Second, the number of solutions also measures the algebraic complexity of finding a solution, since it is

also the degree of the field extension of a solution for random rational parameters. To illustrate this principle, consider the case of Proposition 12, which showed that the solution to the interference alignment problem with d=3 and N=M=2d can be found by finding d eigenvectors of a $2d \times 2d$ matrix. Algebraically, finding an eigenvalue and eigenvector of a generic $2d \times 2d$ matrix with rational entries requires solving an irreducible polynomial of degree 2d, and thus the solution lies in a degree 2d extension of the rationals. Finding a second eigenvector requires an extension of degree 2d-1, and so on, so that the solution lies in a degree (2d)!/d!extension. A somewhat more refined analysis would show that it lies in a smaller field of degree $\binom{2d}{d}$, but in any case the prime divisors of the degree are less than 2d, and likewise the polynomials that had to be factored had degree less than 2d. The structure of the field extension and its degree reflect the structure of the construction of the solution.

In contrast, Proposition 18 shows us that when, for example, K=4, d=2 and N=M=5, for sufficiently general rational data, the solution lies in an extension of the rationals of degree $3700=2^2\cdot 5^2\cdot 37$. Thus, an exact solution must (explicitly or implicitly) entail finding a root of a polynomial of degree 37, or, worse, some multiple of 37. It seems unlikely that there is any natural construction for such a polynomial.

Thus, when K > 3, we turn to numerical methods, such as PHCpack [37], Bertini [38], and HOM4PS [39], which use homotopy continuation methods to solve arbitrary algebraic equations. Specialized homotopy methods for Schubert problems in a Grassmannian were introduced in [40] and [41]. However, to our knowledge there currently is no implementation of these ideas for Schubert problems in a *product* of Grassmannians, such as our strategy space.

To represent the unknown vector spaces in the alignment problem, we could use Plücker coordinates. However, computationally, the Plücker coordinates are inefficient and lead to systems with more equations than unknowns, which are more difficult for the numerical solvers. Instead, we choose special coordinates for which our system is square, following [42].

Under our genericity assumptions, we can assume that each U_i is generated by the rows of a $d_i \times N_i$ matrix with an identity in the leftmost position:

$$\begin{pmatrix} 1 & \cdots & 0 & u_{i,1,1} & \cdots & u_{i,1,N-d} \\ \vdots & \ddots & \vdots & \vdots & & \vdots \\ 0 & \cdots & 1 & u_{i,d,N-d} & \cdots & u_{i,d,N-d} \end{pmatrix},$$

and similarly for \overline{V}_j . The orthogonality conditions between V_i and U_j can be expressed as $d_i d_j$ bilinear equa-

tions in these variables. Note that in this representation, the expected dimension $(t_{\{1,\dots,K\}})$ in Theorem 1) is the difference between the numbers of variables and the number of equations.

Example 19. We consider the symmetric alignment problem with K = 5, M = N = 3, and d = 1. Using Macaulay2 [43], we chose the $20 = 5 \cdot (5 - 1)$ channel matrices H_{ij} as random 3×3 matrices with rational entries. Each of the 1-dimensional vector spaces is given as the span of a vector (1, *, *), and thus there were $10 \cdot 2$ coordinates. In addition, each of the channel matrices gives one condition, so there were also 20 equations of the form:

$$(1 \quad v_{i,1} \quad v_{i,2}) H_{ij} (1 \quad u_{j,1} \quad u_{j,2})$$
 for $i \neq j$

We used PHCpack [37] to solve this system and obtained 216 solutions in about a minute and a half on a laptop, thus confirming the value in Table I.

VII. CONCLUSION

This paper makes progress in understanding the role of diversity in aligning interference by focusing on spatial diversity due to multiple antennas. While the performance benefits under the model we have considered are limited, our larger goal has been the introduction of new methods of analysis. The approach we used in [2] and [1] to study vector space strategies for interference alignment has in a short time led to progress in a variety of other channel models and scenarios. For example, under different models in which interaction is allowed between transmitters and receivers, both Annapureddy et al [44] and Geng et al [45] use algebraic techniques to show that substantially better performance may be possible.

APPENDIX PROOF OF LEMMA 11

In order to prove that A_r has full rank for generic channel matrices, it is sufficient to prove that it does so for one particular set of matrices. This is because A_r having full rank is equivalent to at least one of its maximal minors being non-zero. If this is true for one specialization of the channel matrices, then it will be true for a dense open set. We specialize to the matrices

$$B := \mathbf{H}^{[i_j i_{j+1}]} = \begin{pmatrix} I_M \\ \mathbf{0} \end{pmatrix}$$

and

$$C := \mathbf{H}^{[i_j i_{j+2}]} = \begin{pmatrix} \mathbf{0} \\ I_M \end{pmatrix},$$

where I_M denotes the $M \times M$ identity matrix and the $\mathbf{0}$ denotes a block of 0s of size $(N-M) \times M$. Note that by our assumptions on the sequence of indices i_1, \ldots, i_{r+2} , we have made only one assignment for each matrix in (10).

We will prove that, with these specializations, the block matrix \mathbf{A}_r from the statement has full rank by simultaneous induction on r, N, and M. If r=0, then \mathbf{A}_r is a $0\times M$ matrix, which trivially has full rank. If $N\geq 2M$, then every row vector is a unit vector and all such unit vectors appear in some row, so the matrix has full rank.

Now we suppose that N < 2M. We permute the rows and columns of \mathbf{A}_n as follows. Note that the rows of \mathbf{A}_n are arranged into r blocks of N rows each. We extract the first block in its entirety, followed by the last N-M rows of each of the subsequent r-1 blocks. We leave the remaining rows in their induced order, and put extracted rows after them, also in their induced order. We also permute the columns, which are arranged into r+1 blocks of size M. We take the first block of M columns, followed by the last N-M columns of each of the other r column blocks, and place these to the right of all the other columns.

If we divide B and C into blocks by separating off the last N-M rows and columns of each, then we get

$$B = \begin{pmatrix} \tilde{B} & B' \\ \mathbf{0} & \mathbf{0} \end{pmatrix} \quad C = \begin{pmatrix} \tilde{C} & \mathbf{0} \\ \mathbf{0} & I_{N-M} \end{pmatrix} \,,$$

where

$$B' = \begin{pmatrix} \mathbf{0} \\ I_{N-M} \end{pmatrix} \quad \tilde{B} = \begin{pmatrix} I_{2M-N} \\ \mathbf{0} \end{pmatrix} \quad \tilde{C} = \begin{pmatrix} \mathbf{0} \\ I_{2M-N} \end{pmatrix} .$$

Therefore, the rearranged matrix has the form

$$\begin{pmatrix} \tilde{B} & \tilde{C} & & B' & & & \\ & \ddots & \ddots & & & \ddots & & \\ & & \tilde{B} & \tilde{C} & & & B' & & \\ \tilde{C} & & & I_M & & & & \\ & & & \mathbf{0} & I_{N-M} & & & \\ & & & & \mathbf{0} & I_{N-M} & & \\ & & & & \ddots & \ddots & \\ & & & & & \mathbf{0} & I_{N-M} / \\ \end{pmatrix}$$

In the lower right, we have a identity matrix of size M+r(N-M). We can use this identity matrix, together with elementary column operations to clear the \tilde{C} on the left, and with elementary row operations, the B's in the upper right. The transformed matrix is in block diagonal form, with an identity matrix in the lower right. In the upper left, the copies of \tilde{B} and \tilde{C} form our specialized version of \mathbf{A}_{r-1} with parameters M and N each decreased by

N-M. By the inductive hypothesis, the latter matrix has full rank. Thus, \mathbf{A}_r is equivalent to a block diagonal matrix, where one block has full rank, and the other block is the identity, so \mathbf{A}_r has full rank.

ACKNOWLEDGMENT

We thank Bernd Sturmfels for insightful discussions and the authors of [12] for sharing their related manuscript with us before it was publicly available. We also wish to acknowledge Frank Sottile for suggesting the method of proof in Theorem 6.

REFERENCES

- [1] G. Bresler, D. Cartwright, and D. Tse, "Settling the feasibility of interference alignment for the MIMO interference channel: the symmetric square case," in *Information Theory Workshop* (ITW), 2011.
- [2] G. Bresler, D. Cartwright, and D. Tse, "Geometry of the 3user MIMO interference channel," in *Allerton Conference on Communication, Control, and Computing*, September 2011. arXiv:1110.5092v1.
- [3] A. Ozgur, O. Lévêque, and D. Tse, "Hierarchical cooperation achieves optimal capacity scaling in *ad hoc* networks," *IEEE Trans. Inf. Theory*, vol. 53, no. 10, pp. 3549–3572, 2007.
- [4] Y. Birk and T. Kol, "Informed-source coding-on-demand (IS-COD) over broadcast channels," in *INFOCOM* '98. Seventeenth Annual Joint Conference of the IEEE Computer and Communications Societies, vol. 3, pp. 1257–1264, 1998.
- [5] M. Maddah-Ali, A. Motahari, and A. Khandani, "Communication over MIMO X channels: Interference alignment, decomposition, and performance analysis," *IEEE Trans. Inf. Theory*, vol. 54, pp. 3457–3470, August 2008.
- [6] S. A. Jafar and S. Shamai, "Degrees of freedom region of the MIMO X channel," *IEEE Trans. Inf. Theory*, vol. 54, pp. 151– 170, January 2008.
- [7] V. Cadambe and S. Jafar, "Interference alignment and degrees of freedom of the k-user interference channel," *IEEE Trans. Inf. Theory*, vol. 54, pp. 3425–3441, August 2008.
- [8] G. Bresler and D. Tse, "Degrees-of-freedom for the 3-user Gaussian interference channel as a function of channel diversity," in *Allerton Conference on Communication, Control, and Computing*, September 2009.
- [9] R. Sun and Z.-Q. Luo, "Two performance-limiting factors for interference alignment: Channel diversity order and the number of data streams per user," *arXiv* preprint *arXiv*:1307.6125, 2013.
- [10] K. Gomadam, V. Cadambe, and S. Jafar, "Approaching the capacity of wireless networks through distributed interference alignment," in *IEEE GLOBECOM*, pp. 1 –6, December 2008.
- [11] C. Yetis, T. Gou, S. Jafar, and A. Kayran, "On feasibility of interference alignment in MIMO interference networks," *IEEE Trans. Signal Process.*, vol. 58, pp. 4771–4782, September 2010.
- [12] M. Razaviyayn, G. Lyubeznik, and Z.-Q. Luo, "On the degrees of freedom achievable through interference alignment in a MIMO interference channel," *IEEE Trans. Signal Process.*, vol. 60, February 2012.
- [13] T. Gou and S. Jafar, "Degrees of freedom of the K user M × N MIMO interference channel," *IEEE Trans. Inf. Theory*, vol. 56, pp. 6040 –6057, December 2010.
- [14] S. Jafar and M. Fakhereddin, "Degrees of freedom for the MIMO interference channel," *IEEE Trans. Inf. Theory*, vol. 53, pp. 2637 –2642, July 2007.

- [15] M. Amir, A. E. Keyi, and M. Nafie, "A new achievable DoF region for the 3-user $M \times N$ symmetric interference channel." preprint, arXiv:1105.4026v1, May 2011.
- [16] C. Wang, T. Gou, and S. Jafar, "Subspace alignment chains and the degrees of freedom of the three-user MIMO interference channel," *IEEE Trans. Inf. Theory*, vol. 50, pp. 2432–2479, May 2014
- [17] K. Gomadam, V. Cadambe, and S. Jafar, "A distributed numerical approach to interference alignment and applications to wireless interference networks," *IEEE Trans. Inf. Theory*, vol. 57, pp. 3309–3322, June 2011.
- [18] S. Peters and R. Heath, "Interference alignment via alternating minimization," in Acoustics, Speech and Signal Processing, 2009. IEEE International Conference on, pp. 2445–2448, April 2009.
- [19] M. Razaviyayn, M. Sanjabi Boroujeni, and Z.-Q. Luo, "Linear transceiver design for interference alignment: Complexity and computation," in Signal Processing Advances in Wireless Communications (SPAWC), 2010 IEEE Eleventh International Workshop on, pp. 1–5, June 2010.
- [20] D. S. Papailiopoulos and A. G. Dimakis, "Interference alignment as a rank constrained rank minimization," in *IEEE Trans. Signal Process.*, vol. 60, pp. 4278–4288, August 2010.
- [21] I. Santamaria, O. Gonzalez, R. Heath, and S. Peters, "Maximum sum-rate interference alignment algorithms for MIMO channels," in *IEEE GLOBECOM*, pp. 1–6, December 2010.
- [22] D. A. Schmidt, W. Utschick, and M. L. Honig, "Beamforming techniques for single-beam MIMO interference networks," in Allerton Conference on Communication, Control, and Computing, pp. 1182–1187, September 2010.
- [23] Ó. González, C. Beltran, and I. Santamaría, "A feasibility test for linear interference alignment in MIMO channels with constant coefficients," *IEEE Trans. Inf. Theory*, vol. 60, pp. 1840– 1856, March 2014.
- [24] G. Bresler, A. Parekh, and D. Tse, "The approximate capacity of the many-to-one and one-to-many Gaussian interference channels," *IEEE Trans. Inf. Theory*, vol. 56, September 2010.
- [25] V. Cadambe, S. Jafar, and S. Shamai, "Interference alignment on the deterministic channel and application to fully connected Gaussian interference networks," *IEEE Trans. Inf. Theory*, vol. 55, pp. 269–274, January 2009.
- [26] R. Etkin and E. Ordentlich, "The degrees-of-freedom of the K-user Gaussian interference channel is discontinuous at rational channel coefficients," *IEEE Trans. Inf. Theory*, vol. 55, pp. 4932–4946, November 2009.
- [27] A. S. Motahari, S. Gharan, M. Maddah-Ali, and A. K. Khan-dani, "Real interference alignment: Exploiting the potential of single antenna systems." preprint, arXiv:0908.2282, 2009.
- [28] O. Ordentlich and U. Erez, "Interference alignment at finite SNR for time-invariant channels," in *Information Theory Workshop (ITW)*, October 2011.
- [29] Y. Wu, S. Shamai, and S. Verdu, "Degrees of freedom of the interference channel: A general formula," in *IEEE International Symposium on Information Theory (ISIT)*, pp. 1362 –1366, August 2011.
- [30] U. Niesen and M. A. Maddah-Ali, "Interference alignment: From degrees-of-freedom to constant-gap capacity approximations," in *Information Theory Proceedings (ISIT), 2012 IEEE International Symposium on*, pp. 2077–2081, IEEE, 2012.
- [31] O. Ordentlich, U. Erez, and B. Nazer, "The approximate sum capacity of the symmetric Gaussian *K*-user interference channel," in *Information Theory Proceedings (ISIT), 2012 IEEE International Symposium on*, pp. 2072–2076, IEEE, 2012.
- [32] R. Hartshorne, Algebraic Geometry. Graduate Texts in Mathematics, Springer, 1st ed., 1977.

- [33] I. Shafarevich, Basic Algebraic Geometry. Springer, 2nd ed., 1995.
- [34] D. Eisenbud, Commutative Algebra with a View Toward Algebraic Geometry, vol. 150 of Graduate Texts in Mathematics. Springer, 2004.
- [35] W. Fulton, Young Tableaux, vol. 35 of London Mathematical Society Student Texts. Cambridge University Press, 1997.
- [36] Ó. González and I. Santamaría, "On the number of interference alignment solutions for the K-user MIMO channel with constant coefficients." preprint, arXiv:1301.6196, 2013.
- [37] J. Verschelde, "Polynomial homotopy continuation with PHC-pack," ACM Communications in Computer Algebra, vol. 44, no. 4, pp. 217–220, 2010.
- [38] D. J. Bates, J. D. Hauenstein, A. J. Sommese, and C. W. Wampler, "Bertini: Software for numerical algebraic geometry." Available at http://www.nd.edu/~sommese/bertini.
- [39] T. L. Lee, T. Y. Li, and C. H. Tsai, "HOM4PS-2.0: A software package for solving polynomial systems by the polyhedral homotopy continuation method," *Computing*, vol. 83, no. 2–3, pp. 109–133, 2008.
- [40] B. Huber, F. Sottile, and B. Sturmfels, "Numerical Schubert calculus," *Journal of Symbolic Computation*, vol. 26, no. 6, pp. 767–788, 1998.
- [41] F. Sottile, R. Vakil, and J. Verschelde, "Solving Schubert problems with Littlewood-Richardson homotopies," in *Proceedings of the 2010 International Symposium on Symbolic and Algebraic Computation*, pp. 179–186, 2010.
- [42] J. D. Hauenstein, N. Hein, and F. Sottile, "Certifiable numerical computations in Schubert calculus." preprint, arXiv:1212.3315, 2012.
- [43] D. R. Grayson and M. E. Stillman, "Macaulay2, a soft-ware system for research in algebraic geometry." Available at http://www.math.uiuc.edu/Macaulay2/.
- [44] V. S. Annapureddy, A. El Gamal, and V. V. Veeravalli, "Degrees of freedom of interference channels with CoMP transmission and reception," *IEEE Trans. Inf. Theory*, vol. 58, pp. 5740– 5760, September 2012.
- [45] Q. Geng, S. Kannan, and P. Viswanath, "Interactive interference alignment," in *Information Theory Proceedings (ISIT)*, 2013 IEEE International Symposium on, pp. 31–35, IEEE, 2013.