On cascade decays of squarks at the LHC in NLO QCD

W. Hollik, J. M. Lindert, D. Pagani

Max-Planck-Institut für Physik, Föhringer Ring 6, D-80805 München, Germany Email: hollik@mpp.mpg.de, lindert@mpp.mpg.de, pagani@mpp.mpg.de

KEYWORDS: Supersymmetry Phenomenology, NLO Computations, Hadronic Colliders.

Contents

1.	Introduction				
2.	Method				
3.	Cal	culatio	4		
4.	Phenomenological results				
	4.1	Parar	meters and observables	5	
	4.2	Squar	rk decay chain	7	
	4.3	Comb	bination of production and decay	11	
		4.3.1	Invariant mass distributions	11	
		4.3.2	Inclusive observables	15	
5.	Сог	nclusio	ons	16	

1. Introduction

Supersymmetry (SUSY) remains one of the theoretically most appealing models for physics beyond the standard model (SM), and the light Higgs boson predicted by the Minimal Supersymmetric Standard Model (MSSM) is consistent with the recent observation of a Higgs-like bosonic resonance [1,2]. However, for a natural stabilization of the EW sector, direct signs of SUSY should hopefully be observable at the TeV scale. Until now there has not been any direct evidence for deviations from the SM and the experiments at the LHC have set new limits in various regions of the parameter space of the MSSM, investigating numerous final states and signatures [3–7].

Once a clear signal for physics beyond the Standard Model (BSM) is established, the character and parameters of the underlying model have to be determined. Only a precise and non-ambiguous determination of TeV scale parameters allows reconstruction of the underlying theory [8, 9] and, *e.g.* in case of SUSY, investigation of different breaking scenarios. Moreover, different BSM models result in similar signatures at the LHC, so even the determination of the general model would be a major challenge [10]. In recent years various techniques for these challenges have been developed. Many of these techniques rely on the occurrence of cascade decay chains where, due to an additional symmetry, the lightest new particle (LSP in the SUSY case) is stable and, motivated by the possibility to provide a dark matter candidate, unobservable in the detectors. For a review of mass determination techniques see, e.g., [11].

In this paper we investigate NLO (S)QCD corrections to the "qll-chain", also known as "golden decay chain",

$$\tilde{q}_L \to q \; \tilde{\chi}_2^0 \to q \; l^{\pm} \; \tilde{l}_{L/R}^{\mp} \to q \; l^{\pm} \; l^{\mp} \; \tilde{\chi}_1^0 \,, \tag{1.1}$$

where a left-handed squark decays into a quark and a second lightest neutralino $\tilde{\chi}_2^0$, which subsequently decays via an intermediate slepton into a pair of opposite-sign same-flavour (OS-SF) leptons and a lightest neutralino $\tilde{\chi}_1^0$. For a systematic treatment we combine this decay chain at NLO with the production of a pair of squarks $\tilde{q}_L \tilde{q}'_R$, where the second squark decays directly into a quark and a $\tilde{\chi}^0_1$,

$$\tilde{q}_R \to q \; \tilde{\chi}_1^0 \; . \tag{1.2}$$

Thus we provide, for the first time, a fully differential description at NLO QCD of the contribution to the signature $2j + l^+l^-(\text{OS-SF}) + \not\!\!E_T(+X)$ from the process

$$pp \to \tilde{q}_L \tilde{q}'_R \to q \tilde{\chi}^0_1 q' l^{\pm} l^{\mp} \tilde{\chi}^0_1.$$
(1.3)

For heavy squarks and gluinos, as suggested by LHC exclusion limits, the considered squark–squark production is the dominant process among all coloured SUSY production channels, see for example [12]. In our analysis we assume $\tilde{\chi}_1^0$ and $\tilde{\chi}_2^0$ to be mainly bino- and wino-like, as they appear in large parameter regions of models with unified gaugino masses at the GUT scale. In such scenarios the other decays, $\tilde{q}_L \to \tilde{\chi}_1^0 q$ and $\tilde{q}_R \to \tilde{\chi}_2^0 q$, are highly suppressed for squarks of the first and second generation. Furthermore, in the benchmark scenarios we consider, all relevant squarks are lighter than the gluino \tilde{g} , so squarks can exclusively decay into neutralinos and charginos.

The decay chain, eq. (1.1), was introduced in [13,14] and studied in many subsequent works [15– 32]. These analyses showed that measurements of resulting invariant mass distribution endpoints and shapes can be exploited to determine the masses of the intermediate SUSY particles. Shapes of various relevant invariant mass distributions have first been calculated analytically at LO in [18] and they might be important to resolve ambiguities in mass measurements from kinematic endpoints [33]. In figure 1, for illustrative purposes, normalized invariant mass distributions in m_{jll} , $m_{jl(\text{high})}$ and $m_{jl(\text{low})}$ are displayed for two benchmark points (with details given in the corresponding sections of this paper). At this point we only want to emphasize that such shapes are very sensitive to the model parameters; on the other hand, they can be distorted by higher order corrections, affecting thus the accuracy of endpoint determination techniques.

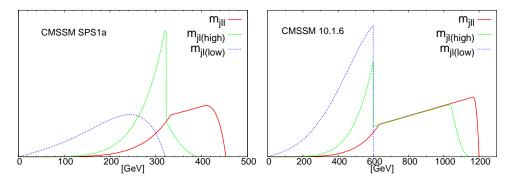


Figure 1: Shapes of the m_{jll} , $m_{jl(\text{high})}$ and $m_{jl(\text{low})}$ distributions for SPS1a and 10.1.6 at LO.

In all these analyses a detailed understanding of theoretical uncertainties and effects from higher-order contributions is necessary, requiring precise predictions at a fully differential level including NLO corrections in production and decay. In [20] the "qll-chain" was investigated at NLO QCD in the squark rest frame. There, real gluon radiation contributions are given in a fully analytical form and leading soft- and collinear gluon contributions are resummed. Furthermore, an LHC analysis using LO production matrix elements is presented. In their numerical analysis the authors of [20] concentrate on the effect on distributions sensitive to spin correlations. In the present paper we continue the analysis of higher-order corrections of the "qll-chain" by combining the production of squark pairs and their subsequent decays at the NLO level in a consistent way. This allows a systematic study of the important jet combinatorics issues in the presence of more than one final-state jet, emerging from both real radiation at NLO and the combination of decay and production [29]. Futhermore, we investigate, besides the effects on spin determination, the impact of such corrections on distributions important for mass determination and on inclusive event rates after experimental cuts.

The outline of this paper is the following. In section 2 we briefly explain the method, based on the previous study [49], to combine production and decay at NLO. In section 3 we describe the calculation of the NLO corrections to just the decay chain, eq. (1.1). In section 4 we present the numerical results. This section 4 is dived in three subsections: the discussion of the considered benchmark scenarios, the analysis of NLO corrections to the isolated decay chain, and finally the discussion, for combined production and decay, of NLO effects on invariant mass distributions and also on event rates after kinematical cuts. Conclusions and a possible outlook are given in 5.

2. Method

We investigate the production of $\tilde{q}_L \tilde{q}'_R$ ($\tilde{q}^*_L \tilde{q}'^*_R$) pairs induced by proton-proton collisions, where the right-handed squark directly decays into the lightest neutralino $\tilde{\chi}^0_1$ and the left-handed one into a $\tilde{\chi}^0_2$ and subsequently into $l^+l^-\tilde{\chi}^0_1$ via an intermediate slepton $\tilde{l}^\pm_{L/R}$. This process results in the signature $2j + l^+l^- \neq E_T(+X)$ and is illustrated in figure 2.

At LO the only partonic subprocess that contributes to a given intermediate $\tilde{q}_L \tilde{q}'_R$ ($\tilde{q}^*_L \tilde{q}^*_R$) configuration arises from a quark (anti-quark) pair qq' ($\bar{q}\bar{q}'$) in the initial state. In our calculation we include contributions from all (s)quark flavors of the first two generations. We will perform the following discussion without referring to the charge-conjugate subprocesses; in the final results, however, we include the charge-conjugate processes explicitly. Indeed, due to chirality-dependent interactions, the decay of an anti-squark has to be treated independently from the corresponding squark decay.

Using the same theoretical framework as applied in [49] for squark-squark production and direct decays into lightest neutralinos, we include the NLO factorizable corrections in the narrow-width-approximation (NWA) to the process defined in eq. (1.3). They correspond, as illustrated in figure 2,

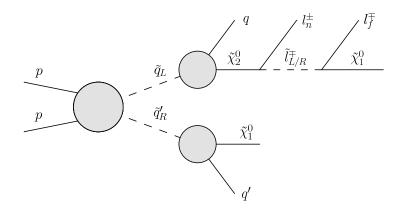


Figure 2: General structure of factorizable NLO QCD corrections to the given process.

to the separate sets of corrections for the production and for the decays with squarks treated onshell. For any flavor configuration, a systematic expansion of the differential cross section in the strong coupling α_s yields

$$d\sigma_{\text{NWA}}^{(0+1)}(pp \to \tilde{q}_L \tilde{q}'_R \to q \tilde{\chi}_1^0 q' l^+ l^- \tilde{\chi}_1^0 (+X)) =$$

$$\frac{1}{\Gamma_{\tilde{q}_L}^{(0)} \Gamma_{\tilde{q}'_R}^{(0)}} \left[d\sigma_{pp \to \tilde{q}_L \tilde{q}'_R}^{(0)} d\Gamma_{\tilde{q}_L \to q \tilde{\chi}_1^0 l^+ l^-}^{(0)} d\Gamma_{\tilde{q}'_R}^{(0)} d\Gamma_{\tilde{q}'_R}^{(0)} \left(1 - \frac{\Gamma_{\tilde{q}_L}^{(1)}}{\Gamma_{\tilde{q}_L}^{(0)}} - \frac{\Gamma_{\tilde{q}'_R}^{(1)}}{\Gamma_{\tilde{q}'_R}^{(0)}} \right) \right] + d\sigma_{pp \to \tilde{q}_L \tilde{q}'_R}^{(0)} d\Gamma_{\tilde{q}_L \to q \tilde{\chi}_1^0 l^+ l^-}^{(0)} d\Gamma_{\tilde{q}'_R}^{(0)} d\Gamma_{\tilde{q}'_R}^{(1)} d\Gamma_{\tilde{q}'_R \to q' \tilde{\chi}_1^0}^{(0)} + d\sigma_{pp \to \tilde{q}_L \tilde{q}'_R}^{(0)} d\Gamma_{\tilde{q}_L \to q \tilde{\chi}_1^0 l^+ l^-}^{(0)} d\Gamma_{\tilde{q}'_R \to q' \tilde{\chi}_1^0}^{(0)} + d\sigma_{pp \to \tilde{q}_L \tilde{q}'_R}^{(1)} d\Gamma_{\tilde{q}_L \to q \tilde{\chi}_1^0 l^+ l^-}^{(0)} d\Gamma_{\tilde{q}'_R \to q' \tilde{\chi}_1^0}^{(0)} \right].$$

$$(2.1)$$

In eq. (2.1), $\Gamma_{\tilde{q}_L}^{(0)}$ and $\Gamma_{\tilde{q}_R}^{(0)}$ denote the LO total widths of the two squarks. The terms $d\Gamma_{\tilde{q}_L \to q\tilde{\chi}_1^0 l^+ l^-}^{(0)}$ and $d\Gamma_{\tilde{q}_R' \to q'\tilde{\chi}_1^0}^{(0)}$ are the LO differential distributions for the decay chain and for the direct decay into the lightest neutralino, respectively, boosted to the moving frames of \tilde{q}_L and \tilde{q}_R' . The other ingredient, $d\sigma_{pp\to\tilde{q}_L\tilde{q}_R'}^{(0)}$, is the LO hadronic differential production cross section. The corresponding NLO corrections to the aforementioned quantities are indicated by an apex (1). The second line of eq. (2.1) contains a global factor with NLO contributions to the decays widths; the third line includes, as the first term, the corrections to the decay chain and, as second term, the corrections to the decay into the lightest neutralino; the last line represents the corrections to the squark– squark production cross section. The terms in eq. (2.1) refering to the LO and NLO contributions to squark–squark production and to the direct squark decays into the lightest neutralino were calculated and discussed in [49]; the treatment of the decay chain is addressed in section 3. On the basis of eq. (2.1) intermediate events for production and decay are combined in analogy to the strategy explained in [49].

3. Calculation of the squark decay chain

The structure of the decay chain is illustrated in figure 3. With l_n^{\pm} and l_f^{\mp} we indicate, respectively, the lepton emerging from the $\tilde{\chi}_2^0$ decay, the *near lepton*, and the lepton emerging from the slepton decay, the *far lepton*. Experimentally these leptons are indistinguishable.

Figure 3 represents, in a compact notation, the four Feynman diagrams contributing to the tree level amplitude for the decay $\tilde{q}_L \rightarrow q l^+ l^- \tilde{\chi}_1^0$. They correspond to the two cases $\tilde{q}_L \rightarrow q l_n^+ l_f^- \tilde{\chi}_1^0$ and $\tilde{q}_L \rightarrow q l_n^- l_f^+ \tilde{\chi}_1^0$ with a left- or right-handed intermediate (anti)slepton. For non-degenerate left- and right-handed sleptons, as in the scenarios investigated in this paper, in NWA the structure of the squared amplitude of this decay chain becomes much simpler. In the limit $\frac{\Gamma}{m} \rightarrow 0$ for the sleptons and for $\tilde{\chi}_2^0$, the interferences between different diagrams vanish and the phase-space of the intermediate particles can be treated on-shell. In this way LO and NLO contributions to the differential distri-

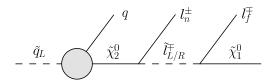


Figure 3: Structure of the decay chain. NLO QCD corrections involve only the first step $\tilde{q}_L \to q \tilde{\chi}_2^0$.

bution for the decay chain in Figure 3 can be written as follows,

$$d\Gamma^{(0,1)}_{\tilde{q}_L \to ql^+ l^- \tilde{\chi}^0_1} = \sum_{\sigma=\pm 1/2} \frac{d\Gamma^{(0,1)}_{\tilde{q}_L \to q\tilde{\chi}^0_{2,\sigma}}}{\Gamma_{\tilde{\chi}^0_2}} \left[d\Gamma_{\tilde{\chi}^0_{2,\sigma} \to l^+_n l^-_f \tilde{\chi}^0_1} + d\Gamma_{\tilde{\chi}^0_{2,\sigma} \to l^-_n l^+_f \tilde{\chi}^0_1} \right].$$
(3.1)

The index σ represents the helicity of $\tilde{\chi}_2^0$. We keep, at LO and NLO, the full helicity dependence. Technically, we use, both at LO and at NLO, the matrix elements for the entire chain and set consistently the different on-shell conditions according to the intermediate states for the various contributions. In this way, the sum over the helicity states is automatically performed and off-shell effects can be switched on easily in a further study. The two terms contained in the square brackets of eq. (3.1) correspond to the two different charge configurations for near and far leptons in the decay of $\tilde{\chi}_2^0$. Both configurations get contributions from the left- and the right-handed slepton.

As mentioned above, we concentrate on scenarios where the $\tilde{\chi}_2^0$ is dominantly wino-like. Thus, in the considered decay chain the coupling to a right-handed slepton, \tilde{l}_R , is heavily suppressed compared to the corresponding decay chain via a \tilde{l}_L . Only if the decay into a left-handed slepton is kinematically forbidden, $m_{\tilde{l}_L} > m_{\tilde{\chi}_2^0} > m_{\tilde{l}_R}$, the decay via a \tilde{l}_R can contribute substantially. Basically also the decay of the $\tilde{\chi}_2^0$ into a OS-SF lepton pair via a Z boson contributes when kinematically allowed; these effects are, however, numerically not significant for the benchmark points considered in this paper.

The calculation of $d\Gamma^{(1)}_{\tilde{q}_L \to q\tilde{\chi}^0_{2,\sigma}}$ is performed following the procedure explained in [49]. $d\Gamma^{(1)}_{\tilde{q}_L \to q\tilde{\chi}^0_{2,\sigma}}$ includes contributions from loop corrections and from real gluon radiation. Consequently, in collinear and infrared safe regions, our NLO corrections are fully differential in the momentum of the gluon emitted. The rest of the electroweak decay chain is not affected by NLO QCD corrections.

4. Phenomenological results

In this section we present the numerical results of our calculation. First, we specify input parameters and relevant observables. Second, NLO corrections to the decay chain, eq. (1.1), not combined with the production, are investigated in the squark rest frame. Third, we present results for the decay chain combined, according to section 2, with $\tilde{q}_L \tilde{q}'_R$ production.

4.1 Parameters and observables

Standard Model input parameters are chosen according to [86]. As PDF set we use CTEQ6.6 [87] with the associated $\alpha_s^{\overline{\text{MS}}}(\mu_R)$ at NLO. Renormalization scale μ_R and factorization scale μ_F are both set to the average mass of all light-flavor squarks, $\mu = \mu_F = \mu_R = \overline{m_{\tilde{q}}}$.

Numerical results in this paper are presented for two representative benchmark scenarios and the LHC with a center of mass energy of $\sqrt{S} = 14$ TeV. We choose the two CMSSM scenarios SPS1a

	$ ilde{u}_L$	$ ilde{u}_R$	$ ilde{d}_L$	$ ilde{d}_R$	$ ilde{g}$	$ ilde{l}_L$	$ ilde{l}_R$	$ ilde{\chi}^0_2$	$ ilde{\chi}_1^0$
SPS1a	563.6	546.7	569.0	546.6	608.5	202.4	144.1	180.2	97.0
10.1.6	1531.7	1472.2	1533.6	1466.1	1672.1	536.6	340.6	592.4	313.3

Table 1: On-shell masses of the first generation squarks and sleptons, the gluino and the lightest and second lightest neutralino within the different SUSY scenarios considered. All masses are given in GeV.

BR (%)	$ ilde q_R o ilde \chi_1^0$	$ ilde q_R o ilde \chi_2^0$	$ ilde q_L o ilde \chi_1^0$	$ ilde q_L o ilde \chi_2^0$	$ ilde{\chi}^0_2 ightarrow ilde{l}^\pm_L$	$ ilde{\chi}^0_2 ightarrow ilde{l}^\pm_R$	${\tilde \chi}_2^0 o Z$
SPS1a	98.5	1.0	1.5	31.2	-	13.1	-
10.1.6	99.8	0.03	1.5	32.1	28.4	0.2	0.2

Table 2: Branching ratios for the decay of squarks into $\tilde{\chi}_1^0$ and $\tilde{\chi}_2^0$ and for the decay of a $\tilde{\chi}_2^0$ into rightand left-handed sleptons. Squarks and leptons of the first two families are considered, where branchings into second and first generation sleptons and their charge-conjugate contributions are summed.

and 10.1.6 defined in [88,89]. The scenario SPS1a has already been excluded by searches at LHC. However, it still serves as viable benchmark scenarios, where many detailed studies are available in the literature. The scenario 10.1.6 is still viable and can be tested in the near future. The low energy spectrum for both scenarios has been obtained with the program SOFTSUSY [90]. Sparticle on-shell masses relevant for our analysis are listed in table 1. Non-vanishing Yukawa corrections implemented in SOFTSUSY result in small mass splittings between first and second generation squarks and sleptons. We verified that, for the CMSSM scenarios SPS1a and 10.1.6, the phenomenological effects originating from these small mass splittings are negligible in the study presented here. Thus, we set all second-generation masses equal to their first-generation counterparts.

In both scenarios the gluino is heavier then all light flavor squarks. Thus, all these squarks decay exclusively into charginos and neutralinos. In table 2 corresponding branching ratios, calculated with SDECAY [91], are listed ¹. The right-handed squarks decay dominantly directly into the bino-like $\tilde{\chi}_1^0$, the left-handed squarks into the $\tilde{\chi}_2^0$ and the lighter chargino, $\tilde{\chi}_1^{\pm}$.

In table 2 we also list branching ratios for the second lightest neutralino into light flavor sleptons. Branching ratios into first and second-generation sleptons are identical, and in table 2 we sum those contributions. For benchmark point SPS1a only the right-handed \tilde{l}_R is lighter than the $\tilde{\chi}_2^0$. Thus, next to the decay into a τ -slepton, this is the only available two-body decay. In our numerical analysis of SPS1a, both for the decay chain alone and combined with the production, only the decay via a right-handed slepton is considered. In contrast, for 10.1.6 both sleptons are lighter than the $\tilde{\chi}_2^0$. Due to its wino-like nature the $\tilde{\chi}_2^0$ here decays dominantly into the left-handed \tilde{l}_L despite the smaller mass of the \tilde{l}_R . For simplification in our numerical analysis of 10.1.6 only the decay via a left-handed slepton is considered. As can be seen from table 2, the contribution from the decay into a \tilde{l}_R (and also into $\tilde{\chi}_1^0 Z$) can be neglected safely.

In all numerical results presented in the following we employ the anti- k_T jet clustering algorithm with a jet radius of R = 0.4 implemented in FastJet 3.0.2 [92]. Furthermore we define a jet to fulfil the cut conditions

$$p_{j_i}^T \ge 20 \text{ GeV}, \qquad |\eta_{j_i}| \le 2.8.$$
 (4.1)

Thus, we arrive at an experimentally well defined result. When analyzing combined production and

¹In table 2 we list the average of the value of the branching ratios for up and down type squarks, that, however, differ at most by $\sim 1\%$. Differences between branching ratios at LO and NLO for squark decays are negligible (less than per mill) for the considered scenarios and so not shown.

decay in section 4.3, the following realistic experimental cuts are applied:

$$p_{j_1}^T \ge 150 \text{ GeV}, \qquad p_{j_2}^T \ge 100 \text{ GeV}, \qquad |\eta_{j,l}| \le 2.5, \\ p_{l_{1,2}}^T \ge 20 \text{ GeV} (\text{OS-SF}), \qquad \not{E}_T \ge 100 \text{ GeV}, \qquad (4.2)$$

where we implicitly require the two leptons to have opposite charge and same flavor (OS-SF). Such cuts efficiently reduce SM backgrounds [3, 6, 16]. Furthermore, we assume that contributions from leptonic decays of τ -leptons (from SM processes or the corresponding signal decay chain with an intermediate tau sleptons), charginos and W^{\pm} bosons are removed in the standard way by subtracting events with opposite-sign different-flavor lepton pairs (OS-DF), see e.g. [11, 13, 15–17]. Thus these cuts help to isolate the decay chain under consideration.

4.2 Squark decay chain

Here we want to investigate NLO corrections to the isolated decay chain eq. (1.1) evaluated in the squark rest frame. In figure 4 we show various invariant mass distributions in the final state leptons and jet(s) for the benchmark scenario SPS1a, LO distributions are shown in black and NLO distributions in red. As explained in section 1, shapes of such distributions are very important for the determination of masses and spins of sparticles. In order to highlight NLO corrections purely in the shapes, here and in section 4.3 we show all distributions, both at LO and at NLO, normalized to unity.

Two kinds of combinatorial problems arise in studying invariant mass distributions involving the final state leptons and jet(s). First, as already mentioned in section 1, from an experimental point of view we cannot distinguish between the near and the far lepton on an event-by-event basis. This is a well known problem and many solutions have been suggested in the literature, see e.g. [11]. Second, it is not obvious which jet to choose to built the desired invariant mass distributions. Considering only the isolated decay chain starting with \tilde{q}_L , at LO only the jet from the squark decay is present in the final state. But at higher orders, due to real gluon radiation, further jets can be present. Here we always choose the hardest available jet to build the invariant mass distributions, as done in [20].

In the upper left/right part of figure 4 we show (unobservable) distributions in the invariant mass of the hardest jet and the negatively/positively charged near/far lepton from the decay chain $\tilde{u}_L \rightarrow j l_n^- l_f^+ \tilde{\chi}_1^0$. Here and in the remainder of this section we do not apply any cuts, but the jet definition cuts in eq. (4.1). In the center left/right part, on the other hand, we show (again unobservable) distributions in the invariant mass of the hardest jet and the negatively/positively charged far/near lepton from the decay chain with the opposite charges for far and near leptons, $\tilde{u}_L \rightarrow j l_n^+ l_f^- \tilde{\chi}_1^0$. Finally, in the lower part of figure 4 we show, in some sense, the sums of the two previous contributions. These distributions are in principle experimentally observable (after combination with the corresponding production process). The lower left/right panel shows the invariant mass of the hardest jet and the negatively/positively charged lepton summed over near and far contributions (m_{jl} - and m_{jl} +).

In the case of the decay of a left-handed anti-squark, all the distributions introduced so far are equal to the charge-conjugate ones of the corresponding squark, e.g, the $m_{jl_n^+}$ distribution from an \tilde{u}_L^* decay chain is equal to the $m_{jl_n^-}$ distribution from an \tilde{u}_L decay chain. Hence, the analogue of figure 4 for \tilde{q}_L^* would present the shapes of the distributions of the left column exchanged with the ones of the right column. These differences between squarks and anti-squarks obviously do not appear for quantities that are inclusive in the different charges of the leptons.

In all of the plots in figure 4 NLO corrections tend to shift the distributions to smaller invariant masses, however, locations of endpoints are unaffected. Kinematical edges in the NLO predictions are rounded off compared to LO, still, overall shapes of the considered contributions seem to be unaltered. Results and distributions of the same type, as already stated, have been calculated in [20].

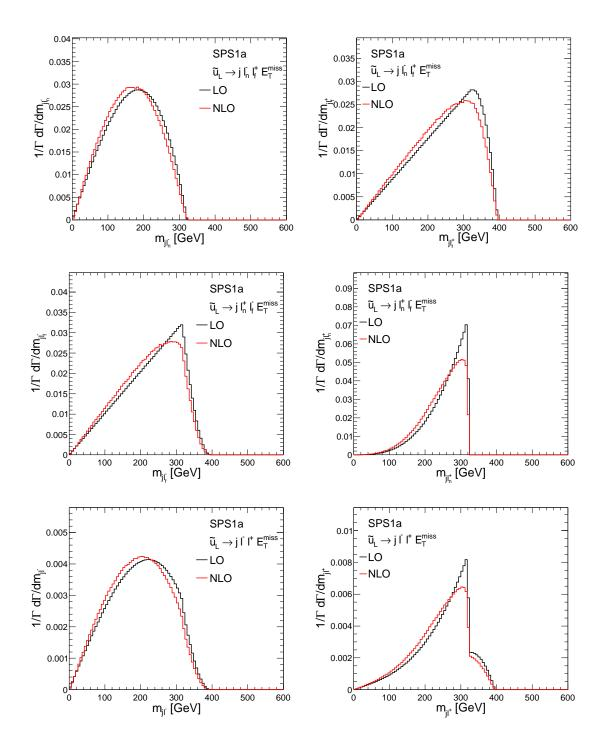


Figure 4: Normalized differential distributions for SPS1a in m_{jl_f} , m_{jl_n} for the two unobservable decays $\tilde{u}_L \rightarrow j l_n^- l_f^+ \tilde{\chi}_1^0$ (upper two) and $\tilde{u}_L \rightarrow j l_n^+ l_f^- \tilde{\chi}_1^0$ (central two) and in m_{jl^+} and m_{jl^-} (lower two) where contributions from the two decays are summed. LO predictions are shown in black, NLO in red.

In their numerical evaluation the slightly different parameter point SPS1a' was investigated resulting in LO shapes somewhat different to those presented here. Qualitatively the NLO corrections

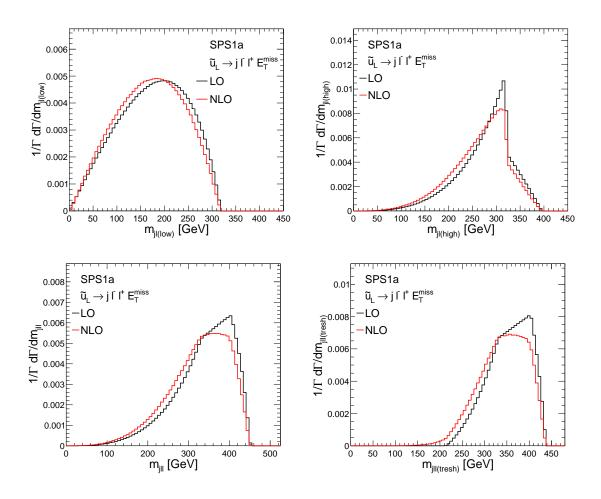


Figure 5: LO (black) and NLO (red) normalized differential distributions for SPS1a in $m_{jl(\text{low})}$, $m_{jl(\text{high})}$, m_{jll} and $m_{jll(\text{thresh})}$ (from top left to bottom right) for the decay chain $\tilde{q}_L \to q \ \tilde{\chi}_2^0 \to q \ l^{\pm} \ \tilde{l}_R^{\mp} \to q \ l^{\pm} \ l^{\mp} \ \tilde{\chi}_1^0$.

shown in [20] for SPS1a' and ours for SPS1a agree. Moreover, we also investigated distributions and corrections for SPS1a' and found agreement with $[20]^2$.

In figure 5 we look at a different set of invariant mass distributions again for SPS1a: $m_{jl(\text{low})}$, $m_{jl(\text{high})}$, m_{jl} and $m_{jl(\text{thresh})}$. For $m_{jl(\text{low})}$ and $m_{jl(\text{high})}$ we select on an event-by-event basis the smaller and higher invariant mass between one of the leptons and the hardest jet. m_{jll} is the invariant mass between the hardest jet and the two leptons and $m_{jll(\text{thresh})}$ is the same distribution where an additional constraint on the invariant mass of the two leptons, $\frac{m_{ll}^{\max}}{\sqrt{2}} < m_{ll}$, is applied. Here, m_{ll}^{\max} is the well measurable endpoint of the dilepton invariant mass distribution ³. All these invariant mass distributions are in principle experimentally measurable and have extensively been discussed in the literature [11, 13, 16, 17] (and references therein). From a measurement of their upper (and in case of $m_{jll(\text{thresh})}$ the lower) endpoints one might be able to extract relations for the masses of the intermediate sparticles. These relations often show ambiguities and particularly measurements like the threshold of $m_{jll(\text{thresh})}$ might help to resolve these. Alternatively, shapes

²In reference [20] a different jet algorithm is used. Results for SPS1a' presented there for $y_c = 0.002$ agree best with our results obtained using the anti- k_T jet clustering algorithm.

³In our numerical analysis we use the theoretical endpoints $m_{II}^{\max} = 80.0, 203.8$ GeV for SPS1a and 10.1.6.

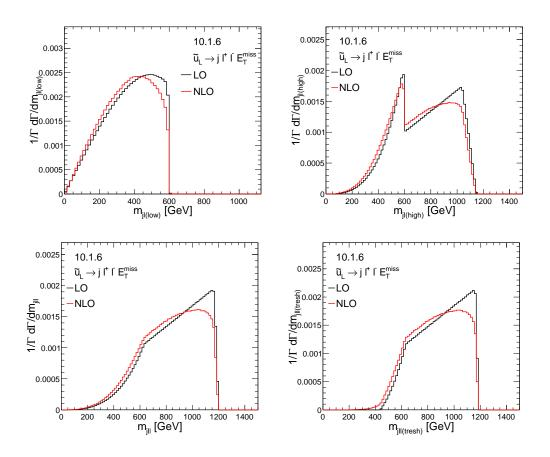


Figure 6: LO (black) and NLO (red) normalized differential distributions for 10.1.6 in $m_{jl(\text{low})}$, $m_{jl(\text{high})}$, m_{jll} and $m_{jll(\text{thresh})}$ (from top left to bottom right) for the decay chain $\tilde{q}_L \to q \ \tilde{\chi}_2^0 \to q \ l^{\pm} \ \tilde{l}_L^{\mp} \to q \ l^{\pm} \ l^{\mp} \ \tilde{\chi}_1^0$.

of the presented invariant mass distributions might help to overcome these difficulties. Let us now look at the NLO corrections to these invariant mass distributions. Overall, again, distributions are shifted to smaller invariant masses. Also, upper kinks of m_{jll} and $m_{jll(\text{thresh})}$ are rounded off. These shifts might result in a slightly lowered accuracy in the measurement of the upper endpoints. Furthermore, the threshold of the $m_{jll(\text{thresh})}$ is diluted due to NLO corrections⁴. A precise measurement of this observable seems to be questionable.

The same set of invariant mass distributions, $m_{jl(\text{low})}$, $m_{jl(\text{high})}$, m_{jll} and $m_{jll(\text{thresh})}$, is shown in figure 6 for the parameter point 10.1.6 and the corresponding decay chain involving a \tilde{l}_L . For the main part, again, NLO corrections shift the differential distributions to smaller invariant masses and round off the upper kinks. Particularly for $m_{jl(\text{low})}$ this might result in a smaller possible experimental accuracy for determining the upper endpoint. Apart from the rounding off of the kinks, general shapes of the distributions are mostly unaltered by NLO corrections. Also, a possible dilution of the lower endpoint of $m_{jll(\text{thresh})}$ due to NLO corrections seems to be less severe for 10.1.6 compared to SPS1a.

⁴The theoretical lower endpoint of the $m_{jll(\text{thresh})}$ distribution is given by $m_{jll(\text{thresh})}^{\min} = 215.4$ for SPS1a and $m_{jll(\text{thresh})}^{\min} = 437.1$ for 10.1.6 [15].

4.3 Combination of production and decay

Now we want to investigate the combined process, eq. (1.3), where cuts defined in eq. (4.2) have been applied. In section 4.3.1 we first examine the impact on various differential distributions important for parameter determination. Afterwards, in section 4.3.2 we investigate the impact of NLO QCD corrections on inclusive OS-SF dilepton observables and thus on searches currently performed at the LHC.

4.3.1 Invariant mass distributions

When combining production and decay already at LO a combinatorial problem arises when looking at invariant mass distributions. As already mentioned in section 4.2 it is not clear which jet to choose for building the different invariant masses. Just choosing the hardest jet as was done in section 4.2 does not seem to be sensible, since the jet from the second decay, present already at LO, is often the hardest one. This is a well known problem in the application of the endpoint methods for mass determination and various methods have been developed to reduce this ambiguity. The easiest method is to always use the jet which gives e.g. the smaller m_{jll} value. In this way one improves the measurements of the upper endpoints without losing statistics, however, shapes are heavily distorted already at LO. In principle there are advanced techniques to solve this problem, amongst others, full kinematic event reconstruction [93] or hemisphere techniques [94–96]. However, these techniques are quite involved, parameter point dependent and not generically applicable. Here, we apply consistency cuts, also discussed in [17] to reduce the impact of the jet combinatorics ambiguity. Applying such consistency cuts means, we accept only events where one jet j_i out of the two hardest jets j_i, j_k gives an invariant mass smaller than m_{jll}^{max} and the other jet j_k an invariant mass larger than m_{ill}^{max} ,

$$m_{j_{ill}} < m_{jll}^{\max} < m_{j_{k}ll}$$
 (4.3)

Now j_i will be used in the following to build the invariant mass distributions. This technique⁵ is very efficient in reducing the jet combinatorics ambiguity, however, event rates are also reduced (see section 4.3.2 and particularly table 3).

In figure 7 we show for SPS1a the same invariant mass distributions as already shown in figure 5. Here, production and decays are combined at NLO, cuts of eq. (4.2) and further consistency cuts are applied. Due to the NLO corrections distributions are in general shifted to smaller invariant masses. Comparing just LO predictions in figure 7 and figure 5 particularly m_{jll} and $m_{jll(thresh)}$ show a slightly different behavior introduced by the consistency cuts: the plateau is less prominent in figure 7. Here, again we observe a dilution of the threshold in the $m_{jll(thresh)}$ distribution at NLO. Similar observations can be made looking at figure 8 (and comparing with figure 6) for the combined results of parameter point 10.1.6. Overall, changes to the shapes are moderate and, concerning the measurements of the upper endpoints only for $m_{jl(low)}$ an experimentally detectable effect is expected. Here we want to note one thing: the consistency cuts, eq. (4.3), are based only on m_{jll} and this is why, already at LO, we observe contributions also beyond the theoretical upper endpoint. This effect is enhanced at NLO.

From the discussion above usefulness of the threshold of $m_{jll(\text{thresh})}$ seems questionable. Additionally, a measurement of a lower endpoint is always subject to large experimental backgrounds [19, 25]. As this threshold was introduced to solve ambiguities in the mass determination due to the near-far indistinguishability, new techniques for this purpose have been invented. In [25] the

⁵From an experimental point of view the endpoint m_{jll}^{\max} is assumed to be measured in a first step where for example always the jet is chosen yielding the smaller m_{jll} . Here, we use the theoretical endpoints $m_{jll}^{\max} = 450.6, 1147.7$ GeV for SPS1a and 10.1.6.

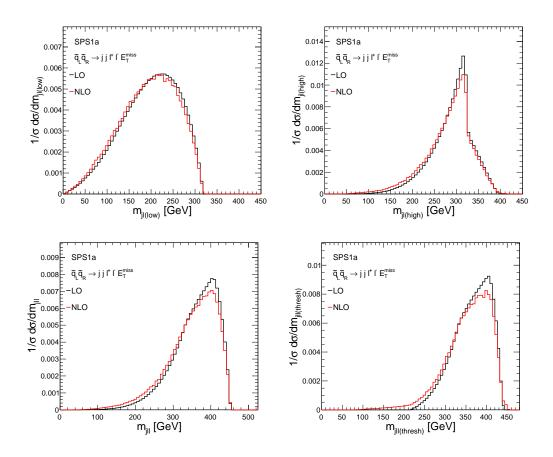


Figure 7: LO (black) and NLO (red) normalized differential distributions for SPS1a in $m_{jl(\text{how})}$, $m_{jl(\text{high})}$, m_{jll} and $m_{jll(\text{thresh})}$ (from top left to bottom right) for combined production and decay.

authors argue that all invariant mass distributions used for mass determination from the given decay chain should be built symmetrically under the interchange $l^{\text{near}} \leftrightarrow l^{\text{far}}$. In this spirit they introduce a new set of invariant mass distributions, $m_{jl(u)}^2 \equiv m_{jl_n}^2 \cup m_{jl_f}^2$, $m_{jl(d)}^2 \equiv |m_{jl_n}^2 - m_{jl_f}^2|$, $m_{jl(d)}^2 \equiv m_{jl_n}^2 + m_{jl_f}^2$ and $m_{jl(p)}^2 \equiv m_{jl_n} \cdot m_{jl_f}$. Here we study the impact of the NLO QCD corrections on this class of distributions. In figure 9 we show the normalized LO and NLO distributions in $m_{jl(u)}^2, m_{jl(d)}^2, m_{jl(s)}^2$ and $m_{jl(p)}^2$ against a quadratic scale. Shapes of these distributions are slightly changed due to NLO corrections, however, the possibility of measuring their upper endpoints (both endpoints in the case of $m_{il(u)}$) seems to be unaffected.

Besides for mass determination, the given decay chain can also be used for spin determination or, more precisely, for spin distinction. As pointed out in [34] and many subsequent works, the asymmetry between the m_{jl^+} and m_{jl^-} distributions defined as

$$A = \frac{d\sigma/dm_{jl^+} - d\sigma/dm_{jl^-}}{d\sigma/dm_{il^+} + d\sigma/dm_{il^-}}$$
(4.4)

can help to discriminate between a SUSY model and other models like Universal Extra Dimensions (UED) with a similar decay chain where the intermediate particles have different spins [35]. In figure 10 we show LO (black) and NLO (red) predictions for this asymmetry for SPS1a (left) and 10.1.6. Again, cuts of eq. (4.2) and consistency cuts have been applied. The potential for spin

determination and/or model discrimination seems to be unaltered by NLO QCD corrections. For SPS1a at NLO there is a contribution beyond the upper endpoint not present for this observable at LO. This NLO contribution passes the consistency cuts which are based on the endpoint of the m_{jll} distribution. However, expected event rates in this region of the asymmetry distribution are experimentally negligible.

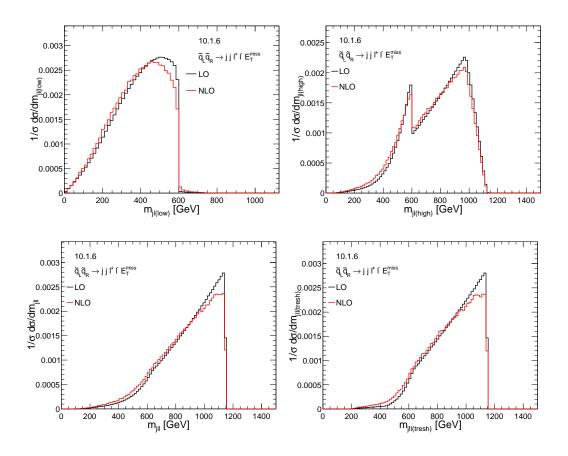


Figure 8: LO (black) and NLO (red) normalized differential distributions for 10.1.6 in $m_{jl(\text{low})}$, $m_{jl(\text{high})}$, m_{jll} and $m_{jll(\text{thresh})}$ (from top left to bottom right) for combined production and decay.

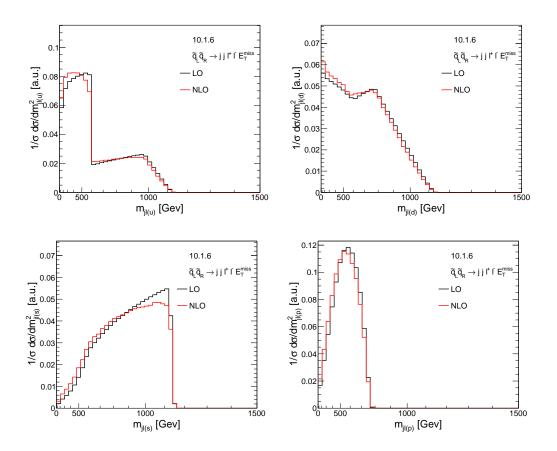


Figure 9: LO (black) and NLO (red) normalized differential distributions for 10.1.6 in $m_{jl(u)}$, $m_{jl(d)}$, $m_{jl(s)}$ and $m_{jl(p)}$ (from top left to bottom right) for combined production and decay shown with a quadratic scale.

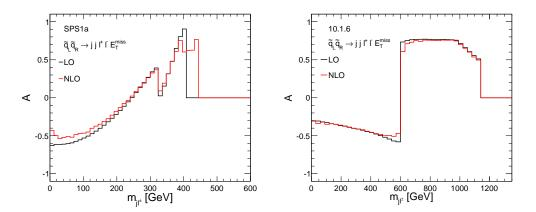


Figure 10: LO (black) and NLO (red) normalized differential distributions for SPS1a (left) and 10.1.6 (right) in the asymmetry A for combined production and decay.

	$N^{(0)}_{2j+2l+ ot\!$	$N^{(0),\mathrm{cons.\ cuts}}_{2j+2l+ ot\!$	$K_{N_{2j+2l+ ot \!$	$K_{N_{2j+2l+{ ot \hspace*{-0.4ex} E}_T}}^{ m cons.~cuts}$	$K_{pp ightarrow ilde{q}_L ilde{q}_R'}$	$K_{pp ightarrow ilde{q} ilde{q}'}$
SPS1a	$38.2{\rm fb}$	$23.0\mathrm{fb}$	1.36	1.23	1.34	1.28
10.1.6	$0.628{ m fb}$	$0.243{ m fb}$	1.46	1.39	1.44	1.41

Table 3: LO $N^{(0)}$ and NLO $N^{(0+1)}$ cross section predictions and K-factors K_N for the two benchmark scenarios SPS1a, 10.1.6 at a center of mass energy $\sqrt{S} = 14$ TeV where the cuts of eq. (4.2) are applied. For comparison we also list the inclusive NLO production K-factor $K_{pp\to \tilde{q}\tilde{q}'}$ and $K_{pp\to \tilde{q}L}\tilde{q}_{p}$.

4.3.2 Inclusive observables

As discussed in the previous sections, the experimental signature of two jets, two OS-SF leptons and missing energy provides essential information for future SUSY parameter determination. Additonally this signature can also be used for searches for supersymmetry. At the LHC, using this signature, cut-and-count searches have been performed in the analyses of the 7 and 8 TeV runs [3,6] and will be performed also at 14 TeV. Consequently, precise calculations of inclusive cross sections for the specific signal region used in the cut-and-count searches are necessary.

First, we discuss the differences between predictions in our approximation and rescaling LO with a flat K-factor from NLO corrections to squark-squark production without including decays and cuts. Second, we look at the impact of the additional consistency cuts defined in eq. (4.3). In table 3 various integrated quantities at 14 TeV for the parameter points SPS1a and 10.1.6 are listed. Starting from the first column on the left we display: the total cross section at LO $N_{2j+2l+\not{E}_T}^{(0)}$ in the signal region defined by the cuts of eq. (4.2), the total cross section at LO after consistency cuts $N_{2j+2l+\not{E}_T}^{(0), \text{cons. cuts}}$, together with the corresponding K-factors $K_{N_{2j+2l+\not{E}_T}}$ and $K_{N_{2j+2l+\not{E}_T}}^{\text{cons. cuts}}$. Furthermore, we list the K-factors for the production only including all $\tilde{q}_L \tilde{q}'_R$ channels $K_{pp \to \tilde{q}_L \tilde{q}'_R}$ and including also all other chirality configurations $K_{pp \to \tilde{q}\bar{q}'}$.

The difference between the K-factors including the cuts defining the signal region, $K_{N_{2j+2l+\mathcal{F}_T}}$, and the K-factors for production of $\tilde{q}_L \tilde{q}_R$ pairs, $K_{pp \to \tilde{q}_L \tilde{q}_R}$, is small, namely 2%. This difference increases to 8% for SPS1a and 5% for 10.1.6 if the K-factor for just the production includes also the other chirality configurations, $K_{pp \to \tilde{q}\tilde{q}'}$. Thus, for the scenarios analyzed here, NLO corrections can be safely approximated rescaling LO predictions with the K-factor obtained for the production part, provided that only the contributing chirality configurations are included in the calculation of the K-factor. This feature, however, cannot easily be generalized; for example, as can be seen from table 3, applying consistency cuts increases the differences between these two approximations.

Consistency cuts are designed for the study of distributions relevant for parameter determination, as the ones discussed in the previous section. However, they decrease the cross sections, as can be seen comparing $N_{2j+2l+\not{E}_T}^{(0)}$ and $N_{2j+2l+\not{E}_T}^{(0),cons.\ cuts}$, without adding any obvious benefit in the context of searches. On the other hand, so far, we did not discuss the different normalization of the LO and NLO distributions shown in the previous sections. The values of $K_{N_{2j+2l+\not{E}_T}}^{cons.\ cuts}$ are exactly the ratios between the normalization of the LO and NLO results. These values are smaller than the K-factors obtained without consistency cuts. As discussed, such cuts are ideated to solve the jet combinatorical problem. Doing so, they also reduce (positive) contributions from real radiation of a gluon or a quark at NLO and consequently reduce the resulting K-factors. Thus, in contrast to the case without consistency cuts applied, fully differential factorizable corrections have to be taken into account for a precise estimation of NLO effects.

5. Conclusions

We also analyzed the impact of NLO corrections including decays on the predictions for cutand-count strategies used in discovery searches. The predictions depend on the cuts applied and in general can be different from the result obtained rescaling LO predictions with flat K-factors obtained from the cross-section of just production without decays and cuts included. However, in particular cases, results obtained in this approximation and using our calculation can be in very good agreement, provided that only the contributing chirality configurations are included in the calculation of the flat K-factor.

In our framework, results can be easily extended including off-shell effects in the electroweak decay chain. Also different kinds of experimental signatures emerging from different decay chains can be analyzed easily. In general an analogue calculation of such signatures from the other production channels of squarks and gluinos is desirable.

Acknowledgments

This work was supported in part by the Research Executive Agency of the European Union under the Grant Agreement PITN-GA-2010-264564 (LHCPhenonet). We acknowledge use of the computing resources at the Rechenzentrum Garching.

References

- CMS Collaboration, S. Chatrchyan et. al., Observation of a new boson at a mass of 125 GeV with the CMS experiment at the LHC, Phys.Lett. B716 (2012) 30-61, [arXiv:1207.7235].
- [2] ATLAS Collaboration, G. Aad et. al., Observation of a new particle in the search for the Standard Model Higgs boson with the ATLAS detector at the LHC, Phys.Lett. B716 (2012) 1–29, [arXiv:1207.7214].
- [3] CMS Collaboration, S. Chatrchyan et. al., Search for new physics in events with opposite-sign leptons, jets, and missing transverse energy in pp collisions at √s = 7 TeV, Phys.Lett. B718 (2013) 815–840, [arXiv:1206.3949].
- [4] CMS Collaboration, S. Chatrchyan et. al., Inclusive search for supersymmetry using the razor variables in pp collisions at $\sqrt{s} = 7$ TeV, arXiv:1212.6961.
- [5] CMS Collaboration, S. Chatrchyan et. al., Interpretation of searches for supersymmetry with simplified models, arXiv:1301.2175.
- [6] ATLAS Collaboration, G. Aad et. al., Search for an excess of events with an identical flavour lepton pair and significant missing transverse momentum in $\sqrt{s} = 7$ TeV proton-proton collisions with the ATLAS detector, Eur.Phys.J. C71 (2011) 1647, [arXiv:1103.6208].
- [7] ATLAS Collaboration, G. Aad et. al., Search for squarks and gluinos with the ATLAS detector in final states with jets and missing transverse momentum using $4.7 fb^{-1}$ of $\sqrt{s} = 7$ TeV proton-proton collision data, arXiv:1208.0949.
- [8] N. Arkani-Hamed, G. L. Kane, J. Thaler, and L.-T. Wang, Supersymmetry and the LHC inverse problem, JHEP 0608 (2006) 070, [hep-ph/0512190].

- [9] N. Bornhauser and M. Drees, Mitigation of the LHC Inverse Problem, Phys. Rev. D86 (2012) 015025, [arXiv:1205.6080].
- [10] J. Hubisz, J. Lykken, M. Pierini, and M. Spiropulu, *Missing energy look-alikes with 100 pb⁻¹ at the LHC*, *Phys.Rev.* D78 (2008) 075008, [arXiv:0805.2398].
- [11] A. J. Barr and C. G. Lester, A Review of the Mass Measurement Techniques proposed for the Large Hadron Collider, J. Phys. G37 (2010) 123001, [arXiv:1004.2732].
- [12] P. Falgari, C. Schwinn, and C. Wever, NLL soft and Coulomb resummation for squark and gluino production at the LHC, JHEP 06 (2012) 052, [arXiv:1202.2260].
- [13] I. Hinchliffe, F. Paige, M. Shapiro, J. Soderqvist, and W. Yao, Precision SUSY measurements at CERN LHC, Phys.Rev. D55 (1997) 5520–5540, [hep-ph/9610544].
- [14] H. Bachacou, I. Hinchliffe, and F. E. Paige, Measurements of masses in SUGRA models at CERN LHC, Phys.Rev. D62 (2000) 015009, [hep-ph/9907518].
- [15] B. Allanach, C. Lester, M. A. Parker, and B. Webber, Measuring sparticle masses in nonuniversal string inspired models at the LHC, JHEP 0009 (2000) 004, [hep-ph/0007009].
- [16] LHC/LC Study Group, G. Weiglein et. al., Physics interplay of the LHC and the ILC, Phys.Rept. 426 (2006) 47–358, [hep-ph/0410364].
- [17] B. K. Gjelsten, D. J. Miller, and P. Osland, Measurement of SUSY masses via cascade decays for SPS 1a, JHEP 0412 (2004) 003, [hep-ph/0410303].
- [18] D. J. Miller, P. Osland, and A. R. Raklev, Invariant mass distributions in cascade decays, JHEP 0603 (2006) 034, [hep-ph/0510356].
- [19] C. G. Lester, Constrained invariant mass distributions in cascade decays: The Shape of the 'm(qll)-threshold' and similar distributions, Phys.Lett. B655 (2007) 39–44, [hep-ph/0603171].
- [20] R. Horsky, M. Kramer, A. Muck, and P. M. Zerwas, Squark Cascade Decays to Charginos/Neutralinos: Gluon Radiation, Phys. Rev. D78 (2008) 035004, [arXiv:0803.2603].
- [21] M. Bisset, R. Lu, and N. Kersting, Improving SUSY Spectrum Determinations at the LHC with Wedgebox Technique, JHEP 1105 (2011) 095, [arXiv:0806.2492].
- [22] D. Costanzo and D. R. Tovey, Supersymmetric particle mass measurement with invariant mass correlations, JHEP 0904 (2009) 084, [arXiv:0902.2331].
- [23] G. Polesello and D. R. Tovey, Supersymmetric particle mass measurement with the boost-corrected contransverse mass, JHEP 1003 (2010) 030, [arXiv:0910.0174].
- [24] K. T. Matchev and M. Park, A General method for determining the masses of semi-invisibly decaying particles at hadron colliders, Phys. Rev. Lett. 107 (2011) 061801, [arXiv:0910.1584].
- [25] K. T. Matchev, F. Moortgat, L. Pape, and M. Park, Precise reconstruction of sparticle masses without ambiguities, JHEP 0908 (2009) 104, [arXiv:0906.2417].
- [26] H.-C. Cheng, J. F. Gunion, Z. Han, and B. McElrath, Accurate Mass Determinations in Decay Chains with Missing Energy. II, Phys. Rev. D80 (2009) 035020, [arXiv:0905.1344].
- [27] L. Edelhauser, W. Porod, and R. K. Singh, Spin Discrimination in Three-Body Decays, JHEP 1008 (2010) 053, [arXiv:1005.3720].
- [28] K. Agashe, D. Kim, M. Toharia, and D. G. Walker, Distinguishing Dark Matter Stabilization Symmetries Using Multiple Kinematic Edges and Cusps, Phys. Rev. D82 (2010) 015007, [arXiv:1003.0899].
- [29] M. M. Nojiri and K. Sakurai, Controlling ISR in sparticle mass reconstruction, Phys. Rev. D82 (2010) 115026, [arXiv:1008.1813].
- [30] A. Barr, T. Khoo, P. Konar, K. Kong, C. Lester, et. al., Guide to transverse projections and mass-constraining variables, Phys. Rev. D84 (2011) 095031, [arXiv:1105.2977].
- [31] C.-Y. Chen and A. Freitas, General analysis of decay chains with three-body decays involving missing energy, JHEP 1201 (2012) 124, [arXiv:1110.6192].

- [32] K. Choi, D. Guadagnoli, and C. B. Park, Reducing combinatorial uncertainties: A new technique based on MT2 variables, JHEP 1111 (2011) 117, [arXiv:1109.2201].
- [33] B. K. Gjelsten, D. J. Miller, P. Osland, and A. R. Raklev, Mass Determination in Cascade Decays Using Shape Formulas, AIP Conf. Proc. 903 (2007) 257–260, [hep-ph/0611259].
- [34] A. Barr, Determining the spin of supersymmetric particles at the LHC using lepton charge asymmetry, Phys.Lett. B596 (2004) 205–212, [hep-ph/0405052].
- [35] J. M. Smillie and B. R. Webber, Distinguishing Spins in Supersymmetric and Universal Extra Dimension Models at the Large Hadron Collider, JHEP 10 (2005) 069, [hep-ph/0507170].
- [36] C. Athanasiou, C. G. Lester, J. M. Smillie, and B. R. Webber, Distinguishing Spins in Decay Chains at the Large Hadron Collider, JHEP 0608 (2006) 055, [hep-ph/0605286].
- [37] M. Battaglia, A. K. Datta, A. De Roeck, K. Kong, and K. T. Matchev, Contrasting supersymmetry and universal extra dimensions at colliders, eConf C050318 (2005) 0302, [hep-ph/0507284].
- [38] A. Datta, K. Kong, and K. T. Matchev, Discrimination of supersymmetry and universal extra dimensions at hadron colliders, Phys. Rev. D72 (2005) 096006, [hep-ph/0509246].
- [39] L.-T. Wang and I. Yavin, Spin measurements in cascade decays at the LHC, JHEP 0704 (2007) 032, [hep-ph/0605296].
- [40] S. Choi, K. Hagiwara, H.-U. Martyn, K. Mawatari, and P. Zerwas, Spin Analysis of Supersymmetric Particles, Eur. Phys. J. C51 (2007) 753-774, [hep-ph/0612301].
- [41] C. Kilic, L.-T. Wang, and I. Yavin, On the existence of angular correlations in decays with heavy matter partners, JHEP 0705 (2007) 052, [hep-ph/0703085].
- [42] L.-T. Wang and I. Yavin, A Review of Spin Determination at the LHC, Int. J. Mod. Phys. A23 (2008) 4647–4668, [arXiv:0802.2726].
- [43] S. Choi, M. Drees, A. Freitas, and P. Zerwas, Testing the Majorana Nature of Gluinos and Neutralinos, Phys. Rev. D78 (2008) 095007, [arXiv:0808.2410].
- [44] M. Burns, K. Kong, K. T. Matchev, and M. Park, A General Method for Model-Independent Measurements of Particle Spins, Couplings and Mixing Angles in Cascade Decays with Missing Energy at Hadron Colliders, JHEP 0810 (2008) 081, [arXiv:0808.2472].
- [45] O. Gedalia, S. J. Lee, and G. Perez, Spin Determination via Third Generation Cascade Decays, Phys. Rev. D80 (2009) 035012, [arXiv:0901.4438].
- [46] W. Ehrenfeld, A. Freitas, A. Landwehr, and D. Wyler, Distinguishing spins in decay chains with photons at the Large Hadron Collider, JHEP 0907 (2009) 056, [arXiv:0904.1293].
- [47] N. Srimanobhas and B. Asavapibhop, A review of the spin determination of supersymmetric decay chain via neutralino at the LHC, J.Phys. G38 (2011) 075001.
- [48] H. K. Dreiner, M. Kramer, J. M. Lindert, and B. O'Leary, SUSY parameter determination at the LHC using cross sections and kinematic edges, JHEP 04 (2010) 109, [arXiv:1003.2648].
- [49] W. Hollik, J. M. Lindert, and D. Pagani, NLO corrections to squark-squark production and decay at the LHC, arXiv:1207.1071.
- [50] R. Boughezal and M. Schulze, Precise predictions for top quark plus missing energy signatures at the LHC, arXiv:1212.0898.
- [51] W. Beenakker, R. Hopker, M. Spira, and P. M. Zerwas, Squark production at the Tevatron, Phys. Rev. Lett. 74 (1995) 2905–2908, [hep-ph/9412272].
- [52] W. Beenakker, R. Hopker, M. Spira, and P. M. Zerwas, Gluino pair production at the Tevatron, Z. Phys. C69 (1995) 163–166, [hep-ph/9505416].
- [53] W. Beenakker, R. Hopker, M. Spira, and P. M. Zerwas, Squark and gluino production at hadron colliders, Nucl. Phys. B492 (1997) 51–103, [hep-ph/9610490].
- [54] W. Beenakker, M. Kramer, T. Plehn, M. Spira, and P. M. Zerwas, Stop production at hadron colliders, Nucl. Phys. B515 (1998) 3–14, [hep-ph/9710451].

- [55] U. Langenfeld and S.-O. Moch, Higher-order soft corrections to squark hadro- production, Phys. Lett. B675 (2009) 210-221, [arXiv:0901.0802].
- [56] A. Kulesza and L. Motyka, Threshold resummation for squark-antisquark and gluino- pair production at the LHC, Phys. Rev. Lett. 102 (2009) 111802, [arXiv:0807.2405].
- [57] A. Kulesza and L. Motyka, Soft gluon resummation for the production of gluino-gluino and squark-antisquark pairs at the LHC, Phys. Rev. D80 (2009) 095004, [arXiv:0905.4749].
- [58] W. Beenakker et. al., Soft-gluon resummation for squark and gluino hadroproduction, JHEP 12 (2009) 041, [arXiv:0909.4418].
- [59] W. Beenakker et. al., Supersymmetric top and bottom squark production at hadron colliders, JHEP
 08 (2010) 098, [arXiv:1006.4771].
- [60] M. Beneke, P. Falgari, and C. Schwinn, Threshold resummation for pair production of coloured heavy (s)particles at hadron colliders, Nucl. Phys. B842 (2011) 414–474, [arXiv:1007.5414].
- [61] W. Beenakker et. al., NNLL resummation for squark-antisquark pair production at the LHC, JHEP 01 (2012) 076, [arXiv:1110.2446].
- [62] S. Bornhauser, M. Drees, H. K. Dreiner, and J. S. Kim, Electroweak Contributions to Squark Pair Production at the LHC, Phys. Rev. D76 (2007) 095020, [arXiv:0709.2544].
- [63] A. Arhrib, R. Benbrik, K. Cheung, and T.-C. Yuan, Higgs boson enhancement effects on squark-pair production at the LHC, JHEP 02 (2010) 048, [arXiv:0911.1820].
- [64] W. Hollik, M. Kollar, and M. K. Trenkel, Hadronic production of top-squark pairs with electroweak NLO contributions, JHEP 02 (2008) 018, [arXiv:0712.0287].
- [65] W. Hollik and E. Mirabella, Squark anti-squark pair production at the LHC: the electroweak contribution, JHEP 12 (2008) 087, [arXiv:0806.1433].
- [66] W. Hollik, E. Mirabella, and M. K. Trenkel, *Electroweak contributions to squark-gluino production at the LHC, JHEP* 02 (2009) 002, [arXiv:0810.1044].
- [67] M. Beccaria, G. Macorini, L. Panizzi, F. M. Renard, and C. Verzegnassi, Stop-antistop and sbottom-antisbottom production at LHC: a one-loop search for model parameters dependence, Int. J. Mod. Phys. A23 (2008) 4779–4810, [arXiv:0804.1252].
- [68] E. Mirabella, NLO electroweak contributions to gluino pair production at hadron colliders, JHEP 12 (2009) 012, [arXiv:0908.3318].
- [69] J. Germer, W. Hollik, E. Mirabella, and M. K. Trenkel, Hadronic production of squark-squark pairs: The electroweak contributions, JHEP 08 (2010) 023, [arXiv:1004.2621].
- [70] J. Germer, W. Hollik, and E. Mirabella, Hadronic production of bottom-squark pairs with electroweak contributions, JHEP 05 (2011) 068, [arXiv:1103.1258].
- [71] P. Falgari, C. Schwinn, and C. Wever, Finite-width effects on threshold corrections to squark and gluino production, JHEP 1301 (2013) 085, [arXiv:1211.3408].
- [72] D. Goncalves-Netto, D. Lopez-Val, K. Mawatari, T. Plehn, and I. Wigmore, Automated Squark and Gluino Production to Next-to-Leading Order, Phys. Rev. D87 (2013) 014002, [arXiv:1211.0286].
- K.-i. Hikasa and Y. Nakamura, Soft breaking correction to hard supersymmetric relations: QCD corrections to squark decay, Z. Phys. C70 (1996) 139–144, [hep-ph/9501382].
 [ERRATUM-ibid.C71:356,1996].
- [74] A. Djouadi, W. Hollik, and C. Junger, QCD corrections to scalar quark decays, Phys. Rev. D55 (1997) 6975–6985, [hep-ph/9609419].
- [75] S. Kraml, H. Eberl, A. Bartl, W. Majerotto, and W. Porod, SUSY-QCD corrections to scalar quark decays into charginos and neutralinos, Phys. Lett. B386 (1996) 175–182, [hep-ph/9605412].
- [76] A. Bartl, W. Majerotto, and W. Porod, Squark and gluino decays for large tan beta, Z. Phys. C64 (1994) 499–508. [ERRATUM-ibid.C68:518,1995].

- [77] A. Bartl et. al., Bosonic decays of stop(2) and sbottom(2), Phys. Lett. B435 (1998) 118–124, [hep-ph/9804265].
- [78] W. Beenakker, R. Hopker, and P. M. Zerwas, SUSY QCD decays of squarks and gluinos, Phys. Lett. B378 (1996) 159–166, [hep-ph/9602378].
- [79] W. Beenakker, R. Hopker, T. Plehn, and P. M. Zerwas, Stop decays in SUSY-QCD, Z. Phys. C75 (1997) 349–356, [hep-ph/9610313].
- [80] J. Guasch, J. Sola, and W. Hollik, Yukawa coupling corrections to scalar quark decays, Phys. Lett. B437 (1998) 88–99, [hep-ph/9802329].
- [81] J. Guasch, W. Hollik, and J. Sola, Fermionic decays of sfermions: A complete discussion at one-loop order, JHEP 10 (2002) 040, [hep-ph/0207364].
- [82] A. Arhrib and R. Benbrik, Third generation sfermions decays into Z and W gauge bosons: Full one-loop analysis, Phys. Rev. D71 (2005) 095001, [hep-ph/0412349].
- [83] A. Arhrib and R. Benbrik, Complete one-loop analysis to stop and sbottom decays into Z and W+bosons, Afr. J. Math. Phys. 3 (2006) 85–91, [hep-ph/0511116].
- [84] Q. Li, L. G. Jin, and C. S. Li, Supersymmetric electroweak corrections to heavier top squark decay into lighter top squark and neutral Higgs boson, Phys. Rev. D66 (2002) 115008, [hep-ph/0207363].
- [85] C. Weber, K. Kovarik, H. Eberl, and W. Majerotto, Complete one-loop corrections to decays of charged and CP- even neutral Higgs bosons into sfermions, Nucl. Phys. B776 (2007) 138–169, [hep-ph/0701134].
- [86] Particle Data Group, K. Nakamura et. al., Review of particle physics, J. Phys. G37 (2010) 075021.
- [87] P. M. Nadolsky, H.-L. Lai, Q.-H. Cao, J. Huston, J. Pumplin, et. al., Implications of CTEQ global analysis for collider observables, Phys. Rev. D78 (2008) 013004, [arXiv:0802.0007].
- [88] B. C. Allanach et. al., The Snowmass points and slopes: Benchmarks for SUSY searches, Eur. Phys. J. C25 (2002) 113–123, [hep-ph/0202233].
- [89] S. AbdusSalam, B. Allanach, H. Dreiner, J. Ellis, U. Ellwanger, et. al., Benchmark Models, Planes, Lines and Points for Future SUSY Searches at the LHC, Eur. Phys. J. C71 (2011) 1835, [arXiv:1109.3859].
- [90] B. C. Allanach, SOFTSUSY: a program for calculating supersymmetric spectra, Comput. Phys. Commun. 143 (2002) 305–331, [hep-ph/0104145].
- [91] M. Muhlleitner, A. Djouadi, and Y. Mambrini, SDECAY: A Fortran code for the decays of the supersymmetric particles in the MSSM, Comput. Phys. Commun. 168 (2005) 46–70, [hep-ph/0311167].
- [92] M. Cacciari, G. P. Salam, and G. Soyez, FastJet user manual, Eur. Phys. J. C72 (2012) 1896, [arXiv:1111.6097].
- [93] H.-C. Cheng, J. F. Gunion, Z. Han, G. Marandella, and B. McElrath, Mass determination in SUSY-like events with missing energy, JHEP 0712 (2007) 076, [arXiv:0707.0030].
- [94] H. Baer, C.-h. Chen, F. Paige, and X. Tata, Signals for minimal supergravity at the CERN large hadron collider: Multi - jet plus missing energy channel, Phys. Rev. D52 (1995) 2746–2759, [hep-ph/9503271].
- [95] CMS Collaboration, G. Bayatian et. al., CMS technical design report, volume II: Physics performance, J.Phys. G34 (2007) 995–1579.
- [96] M. M. Nojiri, Y. Shimizu, S. Okada, and K. Kawagoe, Inclusive transverse mass analysis for squark and gluino mass determination, JHEP 0806 (2008) 035, [arXiv:0802.2412].