# RandFile package for *Mathematica* for accessing file-based sources of randomness

J.A Miszczak<sup>1,\*</sup> M. Wahl<sup>2</sup>

<sup>1</sup>Institute of Theoretical and Applied Informatics, Polish Academy of Sciences, Bałtycka 5, 44-100 Gliwice, Poland <sup>2</sup>PicoQuant GmbH, Rudower Chaussee 29 (IGZ), 12489 Berlin, Germany

15/03/2015 (v. 0.30)

After 40 years of development, one might think that the making of random numbers would be a mature and trouble-free technology, but it seems the creation of unpredictability is ever unpredictable.

B. Hayes [8]

#### Abstract

We present a package for *Mathematica* computer algebra system which allows the exploitation of local files as sources of random data. We provide the description of the package and illustrate its usage by showing some examples. We also compare the provided functionality with alternative sources of randomness, namely a built-in pseudo-random generator and the package for accessing hardware true random number generators.

# 1 Introduction

Random numbers are essential for solving a variety of physical and mathematical problems [6, 12] and the quality of random numbers used in simulations is critical for the outcomes [5, 2]. It is of no surprise that the considerable research effort has been devoted to the development of methods for generating pseudo-random [16, 11] and truly random numbers [20, 7, 10].

One of the main advantages of pseudo-random number generators is their ability to reproduce the sequence of random numbers used in a given simulation. However, one can argue wether the amount of randomness provided by such generators is sufficient [5, 2]. On the other hand, random numbers generated using hardware generators (e.g. quantum random number generators [19, 9]) provide fast sources of truly random numbers. In this case, however, the user has to have a specific hardware at their disposal and loses the ability to reproduce the sequence of random numbers used during the simulation. The ideal solution would allow the user to employ true random data sources without the need for a specific hardware and with the ability to repeat the experiments.

The presented work aims to fill this gap. We provide RandFile [15] package for *Mathematica* computer algebra system, which allows using files with random data for generating random

 $<sup>^{*}</sup>E$ -mail: miszczak@iitis.pl

numbers used in simulations [18] easily. There has been twofold motivation for the work on the provided package. Firstly, the presented package allows using fast, high-quality sources of randomness in simulations. Secondly, as with the help of the presented package one can use any file as a source of data for producing random numbers, this enables users to observe the influence of the quality of random data on the outcomes of conducted simulations.

This paper is organized as follows. In Section 2 we provide an overview of the presented package and describe its functionality. In Section 3 we compare the presented package with the alternative methods providing sources of randomness available for *Mathematica* users. In Section 4 we provide some usage examples. Finally, in Section 5 we provide the summary of the presented work and some concluding remarks.

# 2 Overview of the package

Package RandFile is designed to provide a user interface for accessing random numbers generated using random binary data stored in files on a hard drive. In the following we assume that the user has obtained a sample of random data which are stored in sample\_data.bin file and accessible for the *Mathematica* system. Such file, containing 1MB of random data is distributed with the package.

One should note that the .bin file extension is used here to indicate that the file contains only binary data (*ie.* sequence of random bytes) and the user should avoid opening such files directly, for example, with a text editor. Moreover, *Mathematica* is not able to import the provided files directly using **Import** function and the command

Import["sample\_data.bin"]

will result in an error

Import::infer: Cannot infer format of file sample\_data.bin.

as the system is not able to provide a meaningful representation of the data in the file. For this reason package RandFile provides a level of abstraction allowing the user to avoid dealing with low-level input/output operations.

Code snipets included in the text assume that the file required to execute the command can be located by *Mathematica*The easiest way to assure this is to place the necessary files in the same directory as the current notebook and instruct *Mathematica* to use it as a current directory by executing

#### SetDirectory[NotebookDirectory[]]

Note that this assumes that the current notebook is already saved on the disk.

#### 2.1 Installation

Package installation requires only to copy the RandFile.m file into an appropriate directory. As *Mathematica* is supported currently on three families of operating systems, the user should place the file in the directory depending on the running system.

- For GNU/Linux family of operating systems in .Mathematica/Applications directory located in the user's home directory.
- For Mac OS X 10.6 and above in Library/Mathematica/Applications directory located in the user's home directory.

- For Microsoft Windows XP in

C:\Documents and Settings\username\Application Data\Mathematica\Applications

and for later versions of MS Windows in

 $\label{eq:c:Users} c: \verb|Users|username|AppData|Roaming|Mathematica|Applications|| \\$ 

directory with username replaced with the appropriate user name.

One can check the value of the default directory used in *Mathematica* by inspecting the value of **\$UserBaseDirectory** variable.

Alternatively the user can put RandFile.m file in any other location listed in the **\$Path** variable of the *Mathematica* system.

On UNIX-based operating systems (Mac OS X and GNU/Linux) the user can also use a symbolic link in order to instal the package without the need for copying the actual file. To do this one needs to issue the following command ln -s /path/to/file/RandFile.m in the appropriate directory Library/Mathematica/Applications for Max OS X or .Mathematica/Applications for GNU/Linux.

## 2.2 Loading and defining the random source

In order to use the functionality provided by the package, one has to load the package and provide information about the source of randomness to be used by the package. The first step can be achieved by executing

<<RandFile`

*Mathematica* command. One should note that *Mathematica* is case-sensitive and the requested package name must correspond with the file name containing it.

As the result the user should see short information about the loaded package

Package RandFile version 0.0.18 (last modification: 24/06/2014).

and some additional directions concering its usage. The usage information contains instructions about using the external source of randomess.

#### 2.3 Using source of random data

The crucial step during the usage of RandFile package is to provide the source of random data used by the functions implemented in the package. The user should place the file with random data in one of the directories listed in **\$Path** global variable. The value of this variable can be displayed by issuing

## \$Path

command and it depends on the operating system and on the environment settings of the user.

In order to install the files with random data one should follow the rules for the instalation of the package file RandFile.m as described in Section 2.1. After the file with random data is placed in the proper directory, one can use it as described in the next section. In order to choose the source of random data one has to use **SetTrueRandomDataFile** function. This will set a global variable used by the package in order to control the source of random data. During the *Mathematica* session the current value of this global variable can be displayed by issuing **SetTrueRandomDataFile** [] command.

For the purpose of testing the package distribution contains file sample\_data.bin obtained from [17] service. The file contains 1MB of random data and should provide sufficient data for testing package functionality and performing simple experiments. When dealing with simulations requiring larger amounts of randomness, the user is advised to obtain true random data from [17].

One should note that .bin file extension used by the data files containing random data has been chosen in order to indicate that these files contain unstructured streams of binary data only. As such they are not suitable for opening by external applications, eg. a text editor. It is also impossible to import these files directly into Mathematica as the system cannot understand them.

## 2.4 Simple example

In order to illustrate the basic functionality we provide a simple example of package usage.

As usual with the external packages, the first step is to load the package by executing

```
<<RandFile `
or equivalently
Needs["RandFile `"]
```

and one should note the ` sign at the end of the package name.

After this the user has to set the source of random numbers to be used during the session. This can be achieved by executing

SetTrueRandomDataFile["sample\_data.bin"]

and one should note this file can be used as an argument for this command only once during the session. However, the source of random data can be changed during the session and the user can use **SetTrueRandomDataFile** with a different argument during the same session.

The above steps enable the usage of the package functionality. For example, in order to obtain a random integer number from  $\{0, 1\}$  one has to execute

TrueRandomInteger[]

and to sample uniformly from the interval [0, 1] one can use

```
TrueRandomReal[]
```

and by issuing

```
TrueRandomChoice[{a, b, c, d}]
```

one obtains a true random choice of one of  $\{a, b, c, d\}$ .

In general the interface provided by RandFile package aims at mimicking the standard *Mathematica* interface for generating random numbers. This allows the user to seamlessly substitute the standard functions used in *Mathematica* programs with the functions provided by the package.

A basic example with elementary usage of the random numbers interface provided by the package can be found in RandFile\_BasicUsage.nb notebook distributed with the package.

The detailed explanation of the package functionality can be found in Appendix A. In particular Section A.3 of the appendix provides an example of the procedure required for extending the package functionality with new functions to sample from non-uniform distributions.

# 3 Comparison with other sources of randomness

The main source of random numbers provided by *Mathematica* is the built-in pseudo-random number generator. One of the alternative sources of randomness is provided by the **TRQS** package [13, 14], which allows accessing the quantum true random number generators, using an off-line [9], as well as an on-line interface [17].

## 3.1 User interface

Package RandFile was designed for accessing sources of true random data in the form suitable for *Mathematica* users. For this reason the functions provided by the package follow the convention used in the standard functions as close as possible. The main differences between the standard functions and the functions implemented by the package are caused by the need for assigning and managing the access to the file with random data.

Standard Mathematica pattern	RandFile implementation
	SetTrueRandomDataFile[fName]
BlockRandom[]	BlockTrueRandom[]
SeedRandom[]	TrueRandomSequence[]
SeedRandom[n]	<b>TrueRandomSequence</b> [n]
	SetTrueRandomDataFile[]
	<pre>SetMaxTrueRandomSequenceLength[]</pre>
RandomInteger[]	<b>TrueRandomInteger</b> []
<b>RandomInteger</b> [{a,b}]	<pre>TrueRandomInteger[{a,b}]</pre>
<b>RandomInteger</b> [n]	<b>TrueRandomInteger</b> [n]
<b>RandomInteger</b> [n,k]	<b>TrueRandomInteger</b> [n,k]
<b>RandomInteger</b> [{a,b}, n]	<pre>TrueRandomInteger[{a,b}, n]</pre>
<b>RandomInteger</b> [{a,b}, $\{d_1, d_2,, d_k\}$ ]	<b>TrueRandomInteger</b> [{a,b}, $\{d_1, d_2, \dots, d_k\}$ ]
	<pre>TrueRandomInteger[fName]</pre>
	<pre>TrueRandomInteger[n,fName]</pre>
	<pre>TrueRandomInteger[n,k,fName]</pre>
	<b>TrueRandomInteger</b> [n, $\{d_1, d_2, \dots, d_k\}$ , fName]

Table 1: Comparison of standard functions provided by *Mathematica* with their counterparts implemented in RandFile package. In the above fName refers to a string with the path to the file with random data. The parameters used in functions implemented in RandFile follow the same pattern as the standard *Mathematica* functions.

Table 1 provides a comparison of patterns defined by *Mathematica* with the patterns used by the package for the purpose of producing numbers in **Integer**, **Real** and **Complex** domains. As one can see, the functions provided by the package follow the standard interface in most of the cases. This allows the integration of the package with the existing *Mathematica* programs without any significant changes in the existing code.

The main difference in the user interface provided by RandFile package in comparison to the standard functions is that all functions can be used with an optional last argument for assigning a file with random data used during the call. This allows the control of the source of randomness and thanks to this using disjoint sources during the subsequent calls. This functionality allows, when required, using different files for producing non-overlapping sequences of true random numbers. One should note, however, that this can be also achieved by using **TrueRandomSequence** function. Among other noticeable differences one can point out the fact that the counterpart of **SeedRandom** function provided by the package is named **TrueRandomSequence**. This is motivated by the requirement of providing the non-overlapping sequence of random numbers while using the **TrueRandomSequence** function.

#### 3.2 Package efficiency

One of the important characteristics of the random number generators is their speed. This characteristic is especially important in simulations requiring large amounts of random data.

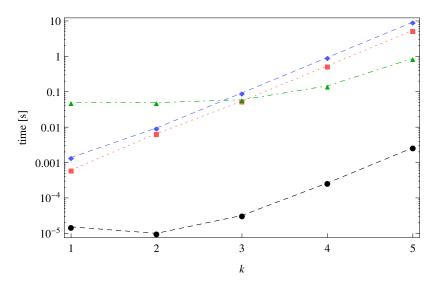


Figure 1: Comparison of the time required to generate a sample of  $10^k$  real numbers for  $k = 1, \ldots, 5$  using pseudo-random generator provided by *Mathematica* (black circles), RandFile using standard hard drive (blue diamonds), RandFile using SSD

hard drive (red squares) and the QRNG on-line generator via **TRQS** package using QRNG service (green triangles). The plots are based on the **AbsoluteTiming** function and the results were averaged over 5 experiments.

Speed comparison of three methods for producing random numbers in *Mathematica* is presented in Figure 1. One can notice that for a sample of the size larger than 10<sup>3</sup> the QRNG on-line service is able to provide random numbers with a higher speed than the RandFile package. This is due to the fact that libQRNG library used to access this service allows downloading data in chunks, while *Mathematica* functions used to read random data from a file can read during a call one byte only. This is the case for **BinaryRead**, as well as **BinaryReadList**.

One can also notice that the use of SSD device, as it allows for the fastest read-out of data, increases the speed of random number generation. This illustrates the fact that the overhead of the read operations provided a significant contribution to total speed of the number generation.

## 4 Usage examples

In this section we provide some examples of the package functionality. As the main feature of the described package is the ability to harness file-based sources of random data, the package allows the actual manipulation of the quality of the provided randomness. Thanks to this, the user is able to observe the influence of quality of the provided data on the outcomes of the conducted simulations. The assessment of the quality of the randomness sources is a challenging task [1]. In the following, however, we use the simple methodology implemented in the **ENT** program [21] and we will focus on the mean and the entropy of the input files used in the experiments.

#### 4.1 Example 1: Value of pi

As the first example we use the Monte Carlo method for calculating the value of  $\pi$ . The error in calculating this value can be used as a randomness indicator [21].

Using the functions provided by RandFile package one can easily implement a method for calculating the value of  $\pi$  using a given input file with random data. *Mathematica* function used in this example is presented in the following code.

```
TrueRandomPi[fName_String] := With[{samplePoints = 5000},
SetTrueRandomDataFile[fName];
data = Table[TrueRandomReal[{0, 1}], {i, samplePoints}, {j, 2}];
CloseTrueRandomDataFile[];
dataCircle =
Select[data, (1/2 - #[[1]])^2 + (1/2 - #[[2]])^2 <= 1/4 &];
complement = Complement[data, dataCircle];
If[Length[complement] == 0, complement = {{1, 1}}];
4*Length[dataCircle]/samplePoints];
```

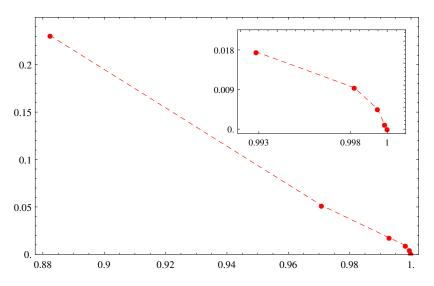


Figure 2: Relative error of calculating the value of  $\pi$  using the Monte Carlo method as a function of entropy of the input file used to generate samples. The value of  $\pi$  has been calculated using the function TrueRandomPi for 7 sample files with different entropies. For the values of entropies close to 1, the values of the relative error are plotted in the inset.

The relative error of calculating the value of  $\pi$  using a random file is presented in Figure 2. Input files used in the experiment have been generated using **TrueRandomChoice** function with slightly biased weights. The entropy and the mean of the used files treated as sequences of bits are presented in Table 2.

The samples obtained for selected input files are depicted in Figure 3. One can notice a clear pattern visible for the files with largely biased distribution of bits – Figures 3(a) and 3(b).

bias	0.2	0.1	0.05	0.025	0.0125	0.00625	0.0
mean	0.6991	0.6002	0.5497	0.5249	0.5135	0.5069	0.5006
entropy	0.8823	0.9708	0.9928	0.9982	0.9994	0.9998	0.9999

Table 2: Parameters of the sample files used for calculating the value of  $\pi$  using Monte Carlo method. The entropy and the mean are calculated for the bit sequences obtained by using **TrueRandomChoice** function with weights biased towards 1. Each file contains 80KB of data.

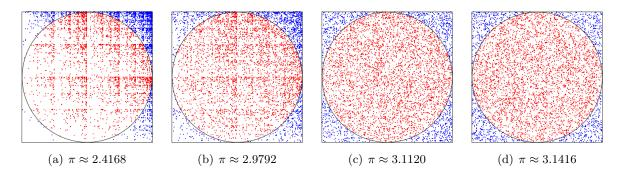


Figure 3: Representation of the samples used to calculate the value of  $\pi$  for samples with bias towards 1 equal 0.2 (a), 0.1 (b), 0.025 (c) and unbiased (d). See Table 2 for the parameters of the corresponding input files. Each sample contains 5000 points.

## 4.2 Example 2: Double slit experiment

To illustrate the influence of the bias in the source of random data on a physical experiment, we illustrate the usage of RandFile package for the purpose of simulating double slit experiment.

The parameters of the sample files used in this example are provided in Table 3. Simulation results are presented in Figure 4. Each plot represents relative intensities obtained for 101 detectors and using  $1.5 \times 10^5$  events.

The plots presented in Figure 4 visualize the influence of the quality of random numbers on the simulation results. In particular, for the input files with biased distribution of bits – Figures 4(a) and 4(b) – the simulation results are significantly different from the theoretical value.

# 5 Concluding remarks

The main contribution of this paper is the description of a package for *Mathematica* computing system which allows the production of random numbers using random data stored in files. This functionality enables the employment of high-quality true random numbers in simulations. At the same time it allows the observation of the influence of the quality of

bias	0.2	0.1	0.05	0.025	0.0125	0.00625	0.0
mean	0.7000	0.6001	0.5501	0.5251	0.5126	0.5064	0.4999
entropy	0.8811	0.9708	0.9927	0.9981	0.9995	0.9998	0.9999

Table 3: Parameters of the sample files used for visualizing double slit experiment. The entropy and the mean are calculated for the bit sequences obtained by using **TrueRandomChoice** function with weights biased toward 1. Each file contains 2MB of data.

random data provided on the outcomes of the numerical experiments.

The presented package uses local files for generating random numbers and it provides higher reliability in accessing random numbers during the simulation compared to the on-line true random number generators. Moreover, there is no need for any special hardware during the simulation and the data used can be obtained using various methods, including quantum true random number generators [19, 9] or methods based on other physical phenomena [20, 7].

The comparison of the efficiency of RandFile with the standard pseudo-random generator provided by *Mathematica* shows that the former is significantly faster. This can have a significant influence on the performance of the simulations. On the other hand, the use of truly random data may be crucial for the correctness of the simulation results. However, the presented package does not require any external libraries and is based on *Mathematica* programming languages only.

**Acknowledgements** The presented work was possible thanks to many interesting discussions with R. Heinen. JAM would like to acknowledge financial support from the Polish National Science Centre under the research project DEC-2011/03/D/ST6/00413.

# References

 L. Afflerbach. Criteria for the assessment of random number generators. Journal of Computational and Applied Mathematics, 31(1):3 – 10, 1990.

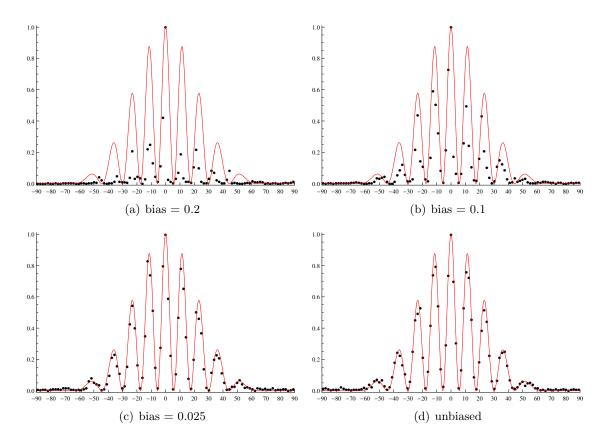


Figure 4: Relative intensity for angle  $\theta \in (-\frac{\pi}{2}, \frac{\pi}{2})$  calculated for simulation with  $1.5 \times 10^5$  events. Solid red line represents the theoretical value.

- H. Bauke and S. Mertens. Pseudo random coins show more heads than tails. Journal of Statistical Physics, 114(3-4):1149–1169, 2004. arXiv:cond-mat/0307138.
- [3] G.E.P. Box and M.E. Muller. A note on the generation of random normal deviates. The Annals of Mathematical Statistics, 29(2):610–611, 1958.
- [4] L. Devroye. Non-Uniform Random Variate Generation. Springer-Verlag, New York, 1986.
- [5] A.M. Ferrenberg, D.P. Landau, and Y.J. Wong. Monte Carlo simulations: Hidden Errors From "Good" Random Number Generators. *Physical Review Letters*, 69(23):3382–3384, 1992.
- [6] G.S. Fishman. Monte Carlo. Concepts, Algorithms and Applications. Springer Series in Operations Research. Springer-Verlag, New York, U.S.A., 1995.
- [7] M. Haahr. Random.org True Random Number Service, 1998.
- [8] B. Hayes. The wheel of fortune. American Scientist, 81(2):114–118, March-April 1993.
- [9] ID Quantique SA. Quantis True Random Number Generator Exploiting Quantum Physics, 2013. Product web page http://www.idquantique.com/ random-number-generators/products.html.
- [10] I. Kanter, Y. Aviad, I. Reidler, E. Cohen, and M. Rosenbluh. An optical ultrafast random bit generator. *Nature Photonics*, 4:58–61, 2010.
- [11] D. Knuth. The Art of Computer Programming. Vol. 2: Seminumerical Algorithms. 3rd edition, 1997.
- [12] N. Metropolis. The Beginning of the Monte Carlo Method. Los Alamos Science, (Special Issue 1987):125–130, 1987. Special Issue dedicated to Stanisław Ulam.
- [13] J.A. Miszczak. Generating and Using Truly Random Quantum States in Mathematica. Computer Physics Communications, 183(1):118–124, 2012. arXiv:1102.4598.
- [14] J.A. Miszczak. Employing Online Quantum Random Number Generators for Generating Truly Random Quantum States in Mathematica. *Computer Physics Communications*, 184(1):257–258, 2013. arXiv:1208.3970.
- [15] J.A. Miszczak. RandFile Package for Mathematica, 2013.
- [16] S.K. Park and K.W. Miller. Random Number Generators: Good Ones are Hard to Find. Communications of the ACM, 31(10):1192–1201, 1988.
- [17] *QRNG Service*, 2011. Service provided by PicoQuant GmbH and the Nano-Optics groups at the Department of Physics of Humboldt University.
- [18] R. Schmied. Introduction to Computational Quantum Mechanics Fall Semester 2012, 2012. Lecture notes available on-line from http://atom.physik.unibas.ch/teaching/ CompQM.pdf.
- [19] M. Wahl, M. Leifgen, M. Berlin, T. Rohlicke, H.-J. Rahn, and O. Benson. An Ultrafast Quantum Random Number Generator with Provably Bounded Output Bias Based on Photon Arrival Time Measurements. *Applied Physics Letters*, 98(17):171105, 2011.
- [20] J. Walker. HotBits: Genuine Random Numbers, Generated by Radioactive Decay, 2006.
- [21] J. Walker. **ENT** A Pseudorandom Number Sequence Test Program, 2008.

# A Description of the package

## A.1 Controlling the source of random data

Almost all functions provided by the package require setting a global variable pointing to the file with random data. This can be achieved by using **SetTrueRandomDataFile** function. For example

SetTrueRandomDataFile["sample\_data.bin"]

assuming that *Mathematica* is able to locate this file. Alternatively, the user can provide full path to the file containing random data, for example

```
SetTrueRandomDataFile["C:\path\to\my_files\sample_data.bin"]
```

on Microsoft Windows operating system or

SetTrueRandomDataFile["/Path/To/myFiles/sample\_data.bin"]

on OS X, GNU/Linux or any UNIX-like operating system (such as Mac OS X).

The user should note that it is advised to use this function only once during a session. After the file has been set, it is possible to produce random numbers using one of the provided functions. For example, one can call

#### TrueRandomInteger[]

to obtain 0 or 1.

Some functions provided by the package accept an extra argument which can be used to assign the file which should be used during the call. Using this functionality the above result can be reproduced using the command

TrueRandomInteger["sample\_data.bin"]

assuming the used file is located in one of the directories included in **\$Path** Mathematica variable.

If one intends to use **TrueRandomSequence** function they must declare the maximal sequence length using **SetMaxTrueRandomSequenceLength**. Random sequences are declared by using **TrueRandomSequence**[n] function. The declared sequences can be displayed by calling **GetTrueRandomDataMarkers**[]. Once defined, the used maximal length cannot be changed during the session.

The manipulation of the source of random data can be achieved using the following functions.

 SetTrueRandomDataFile[fName] sets the global variable TrueRandomDataFile used by the functions for generating random numbers. For example

SetTrueRandomDataFile["/Path/To/myFiles/sample\_data.bin"]

on UNIX-like operating systems or

```
SetTrueRandomDataFile["C:\path\to\my_files\sample_data.bin"]
```

on Microsoft Windows systems.

- GetTrueRandomDataFile[] displays the value of the global variable TrueRandomDataFile.
- CloseTrueRandomDataFile[] closes the file assigned by the global variable set using SetTrueRandomDataFile.

- TrueRandomDataFile is the global variable, defined in RandFile 'Private context, storing a string with the name of the file containing random data.
- TrueRandomDataFileBytesCount is the global variable for storing a number of bytes in the TrueRandomDataFile.
- BlockTrueRandom[ex] evaluates expression ex and stores the starting position in the file TrueRandomDataFile. The position in the file is restored after the execution. Note that this function works only with expressions using the global variable for pointing to a file with random data.
- TrueRandomSequence[] changes the current position in the file assigned by global variable TrueRandomDataFile, so that the numbers generated after the execution of this function will not overlap with the previously generated numbers.
- TrueRandomSequence [pos] marks the current position in the file with random data or, if the position pos is already marked, returns to this position in the file.
- TrueRandomDataMarkers is a global variable for accumulating positions in the file with random data used by TrueRandomSequence function. Note that this array is sorted with respect to the second element.
- SetMaxTrueRandomSequenceLength[len] declares the maximal length, expressed in bytes, of the true random sequence used during the session.
- GetMaxTrueRandomSequenceLength[] displays the maximal length of the random sequence which can be used during the session.
- GetTrueRandomDataMarkers[] displays the currently set markers in the data file that are used by TrueRandomSequence.

# A.2 Obtaining random numbers

Package RandFile aims to provide a user interface similar to the standard user interface for using random numbers provided by *Mathematica*The user should be able to incorporate the package into existing simulations with minimal changes in the source code only.

#### A.2.1 Integer numbers

The package provides the following functions for producing random integer numbers.

- **TrueRandomInteger** [] produces an integer number in [0, 1].
- **TrueRandomInteger** [n] produces an integer number in [0, n].
- **TrueRandomInteger** [n, k] produces k integer numbers in [0, n].
- **TrueRandomInteger**[{a,b}] produces an integer number in [a, b].
- **TrueRandomInteger**[ $\{a, b\}, k$ ] produces k integer numbers in [a, b].
- **TrueRandomInteger**[{a,b},  $\{d_1, d_2, \ldots, d_k\}$ ] produces a  $\{d_1, d_2, \ldots, d_k\}$ -dimensional array of integer numbers in [a, b).

All of the above functions have their counterparts of the form

TrueRandomInteger[params, fName]

For example, the command

**TrueRandomInteger**[n]

will produce a table with n elements being 1 or 0 using a global file with random data, while using

TrueRandomInteger[n, "sample\_data.bin"]

will generate a similar result using data from file sample\_data.bin

The user should be aware of the fact that the amount of random bytes utilized by the functions for producing integer numbers depends on the range.

#### A.2.2 Real numbers

As in the case of integer numbers, the functions for producing real numbers use, by default, the source of random numbers assigned in the global variable set by **SetTrueRandomDataFile**. To obtain random real numbers one can use one of the following functions.

- **TrueRandomReal** [] produces a 32-bit real number in [0, 1].
- **TrueRandomReal** [b] produces a 32-bit real number in [0, b].
- **TrueRandomReal** [b, k] produces k 32-bit real numbers in [0, b].
- **TrueRandomReal** [{a,b}] produces a 32-bit real number in [a, b].
- **TrueRandomReal**[ $\{a, b\}$ , k] produces k 32-bit real numbers in [a, b].
- rueRandomReal[{a,b}, { $d_1, d_2, \ldots, d_k$ }] produces a { $d_1, d_2, \ldots, d_k$ }-dimensional array of 32-bit real numbers in [a, b].

Also in this case all of the above functions have their counterparts of the form

TrueRandomReal[params, fName]

where params refers to the standard parameters, while fName can be used to assign a file with random data used during the execution. For example, using the command

TrueRandomReal[b]

will produce a real number in [0, b] using a global file with random data, while using the command

TrueRandomReal[b, "sample\_data.bin"]

will generate a similar result using data from file sample\_data.bin

In contrast to the functions for generating random integers, the functions producing random real numbers require a fixed number of bytes during each call – by default each call requires 4 bytes and this value can be changed by altering **TrueRandomReal** function. This allows the anticipation of the size of the required data files or the lenght of sequences defined by **SetMaxTrueRandomSequenceLength** and **TrueRandomSequence** functions.

#### A.2.3 Complex numbers

The third category of functions provided by the package for producing random numbers can be used to obtain complex numbers. There are the following functions in this category

- **TrueRandomComplex**[] gives a true random complex number with real and imaginary parts in the range 0 to 1.
- **TrueRandomComplex**[{min,max}] gives a true random complex number in the rectangle with corners given by the complex numbers min and max.
- TrueRandomComplex[{min,max},n] gives a list of n true random complex numbers in a given rectangle.
- **TrueRandomComplex** [ $\{\min, \max\}, \{d_1, d_2, \ldots, d_k\}$ ] gives a  $\{d_1, d_2, \ldots, d_k\}$ -dimensional array of true random complex numbers in a given rectangle.

As in the case of integer and real numbers, the above functions can be called with the third optional argument for assigning the file used to obtain random data during the call.

#### A.2.4 Sampling functions

The package provides functions for obtaining weighted samples following the convention used by **RandomChoice** and **RandomSample** standard *Mathematica* functions.

- **TrueRandomChoice** [ $\{e_1, e_2, \ldots, e_k\}$ ] gives a true random choice of one of  $\{e_1, e_2, \ldots, e_k\}$ .
- **TrueRandomChoice** [ $\{e_1, e_2, \ldots, e_k\}$ ], n] gives a list of n true random choices.
- **TrueRandomChoice**[elist,  $\{d_1, d_2, \ldots, d_k\}$ ] gives a  $\{d_1, d_2, \ldots, d_k\}$ -dimensional array of true random choices.
- **TrueRandomChoice** [ $\{w_1, w_2, \ldots, w_n\}$  ->  $\{e_1, e_2, \ldots, e_n\}$ ] gives a true random choice weighted by wi.
- **TrueRandomChoice**  $[\{w_1, w_2, \dots, w_n\} \rightarrow \{e_1, e_2, \dots, e_n\}, k]$  gives k true random choices weighted by wi.
- **TrueRandomChoice** [ $\{w_1, w_2, \ldots, w_n\}$  ->  $\{e_1, e_2, \ldots, e_n\}$ ,  $\{d_1, d_2, \ldots, d_k\}$ ] gives a  $\{d_1, d_2, \ldots, d_k\}$ -dimensional array of true random choices weighted by wi.
- **TrueRandomSample**[1] gives a true random permutation of the list 1.
- TrueRandomSample[l,n] gives n elements from the true random sample of the list 1.
   Note that it is possible to take at most Length[1] elements.
- **TrueRandomSample** [ $\{w_1, w_2, \ldots, w_n\}$  ->  $\{e_1, e_2, \ldots, e_n\}$ , k] gives k elements from the non-uniform sample of elements  $\{e_1, e_2, \ldots, e_n\}$  with weights  $\{w_1, w_2, \ldots, w_n\}$ .

#### A.2.5 Deprecated Random[] interface

As of version 6 *Mathematica* function **Random**[] is deprecated and one is encouraged to use functions **RandomInteger**, **RandomReal** and **RandomComplex** instead. However, for the sake of compatibility, RandFile package implements the counterpart of the standard **Random**[] function.

 TrueRandom[type, range] gives a true random number of type Integer, Real or Complex in a specified range.

The range specification follows the convention used in **Random**[] function and the user is advised to consult *Mathematica* documentation in this matter.

#### A.3 Extending the package

The functions implemented in the package provide only a basic interface, allowing the generation of uniformly distributed random numbers. In order to obtain non-uniform samples from different probablity distributions, one has to extend the functionality offered by the package.

Package RandFile delivers functions for generating samples of integer numbers generated with PoissonDistribution and real numbers generated with **NormalDistribution**. Below we present a particular case – normal distribution – and the described functions can be used as a template for creating user's own functions.

In order to create a new function for sampling from the normal distribution, the user can start by defining the base function, which returns one number. In the case of the normal distribution, this functions is of the form

```
TrueRandomReal[dist_NormalDistribution]:=
    Mean[dist]+Sqrt[2]Sqrt[Variance[dist]] *
        InverseErf[-1+2 TrueRandomReal[{0,1}]];
```

and it is based on the inverse transform sampling method [4]. This method can be used to obtain any non-uniform distribution.

In the case of the normal distribution, the inverse transform sampling method is known to be inefficient in terms of time efficiency. For this reason it can be desirable to use Box-Muller method [3]. However, one should note that Box-Muller method is less efficient in terms of random data used as it requires two uniformly distributed random numbers to obtain one number for the normal distribution.

In order to mimic *Mathematica* interface for obtaining random numbers, RandFile package introduces two private functions, which can be used to build functions for obtaining arrays of random numbers. The first of these functions is

CallAsTableVersion[fun\_, n\_Integer] := Table[fun, {n}];

which for a given function funCall and an integer n returns a one-dimensional table with n elements.

The second function is used in order to create an array of random numbers. For the dimensions specified in a list dims one can use this function as

```
CallAsArrayVersion[fun_,dims_List] :=
    Fold[Partition,Table[fun,{Times@@Flatten[dims]}],Reverse[dims]][[1]];}
```

Both CallAsTableVersion and CallAsArrayVersion functions have HoldAll attribute.

```
SetAttributes[CallAsTableVersion,HoldAll];
SetAttributes[CallAsArrayVersion,HoldAll];
```

Using the basic function for generating random numbers with the normal distribution, the user can implement the functions for generating arrays of random numbers as

```
TrueRandomReal[dist_NormalDistribution,n_Integer] :=
    CallAsTableVersion[TrueRandomReal[dist],n];
```

and

The above functions are implemented by RandFile and can be used as follows.

- TrueRandomReal[NormalDistribution[m,s]] produces 32-bit real number sampled from NormalDistribution[m,s].
- TrueRandomReal [NormalDistribution [m, s], n] produces n 32-bit real numbers sampled from NormalDistribution [m, s].
- **TrueRandomReal** [NormalDistribution [m, s],  $\{d_1, d_2, \ldots, d_k\}$ ] produces a  $\{d_1, d_2, \ldots, d_k\}$ dimensional array of 32-bit real numbers sampled from **NormalDistribution** [m, s].

Additionally, RandFile package provides functions for obtaining random numbers from the normal distribution and allowing for the explicit declaration of the used source of randomness. These functions are similar to the functions defined above, but they accept an additional argument, which is used to specify the file.

The base function in this case reads

```
TrueRandomReal[dist_NormalDistribution,fName_String]:=
    Mean[dist]+Sqrt[2]Sqrt[Variance[dist]]*
        InverseErf[-1+2 TrueRandomReal[{0,1},fName]];
```

and the versions for producing arrays of numbers read

```
TrueRandomReal[dist_NormalDistribution,n_Integer,fName_String]:=
        CallAsTableVersion[TrueRandomReal[dist,fName],n];
```

and

```
TrueRandomReal[dist_NormalDistribution,dims_List,fName_String]:=
    CallAsArrayVersion[TrueRandomReal[dist,fName],dims];
```

To summarize, in order to extend the functionality of the package, the user has to:

- 1. define a basic function for obtaining one element from the required sample,
- 2. use CallAsTableVersion and CallAsArrayVersion functions to define functions producing arrays of random numbers,
- 3. optionally define functions with an explicit argument for pointing the file which should be used as a source of random data.