NIFTY* – Numerical Information Field Theory a versatile PYTHON library for signal inference

Marco Selig¹, Michael R. Bell¹, Henrik Junklewitz¹, Niels Oppermann¹, Martin Reinecke¹, Maksim Greiner¹², Carlos Pachajoa¹³, and Torsten A. Enßlin¹

- $^{\rm 1}$ Max Planck Institute für Astrophysik (Karl-Schwarzschild-Straße 1, D-85748 Garching, Germany)
- ² Ludwig-Maximilians-Universität München (Geschwister-Scholl-Platz 1, D-80539 München, Germany)
- ³ Technische Universität München (Arcisstraße 21, D-80333 München, Germany)

Received 05 Feb. 2013 / Accepted 12 Apr. 2013

ABSTRACT

NIFTY, "Numerical Information Field Theory", is a software package designed to enable the development of signal inference algorithms that operate regardless of the underlying spatial grid and its resolution. Its object-oriented framework is written in Python, although it accesses libraries written in Cython, C++, and C for efficiency. NIFTy offers a toolkit that abstracts discretized representations of continuous spaces, fields in these spaces, and operators acting on fields into classes. Thereby, the correct normalization of operations on fields is taken care of automatically without concerning the user. This allows for an abstract formulation and programming of inference algorithms, including those derived within information field theory. Thus, NIFTy permits its user to rapidly prototype algorithms in 1D, and then apply the developed code in higher-dimensional settings of real world problems. The set of spaces on which NIFTy operates comprises point sets, n-dimensional regular grids, spherical spaces, their harmonic counterparts, and product spaces constructed as combinations of those. The functionality and diversity of the package is demonstrated by a Wiener filter code example that successfully runs without modification regardless of the space on which the inference problem is defined.

Key words. methods: data analysis – methods: numerical – methods: statistical – techniques: image processing

1. Introduction

In many signal inference problems, one tries to reconstruct a continuous signal field from a finite set of experimental data. The finiteness of data sets is due to their incompleteness, resolution, and the sheer duration of the experiment. A further complication is the inevitability of experimental noise, which can arise from various origins. Numerous methodological approaches to such inference problems are known in modern information theory founded by Cox (1946); Shannon (1948); Wiener (1949).

Signal inference methods are commonly formulated in an abstract, mathematical way to be applicable in various scenarios; i.e., the method itself is independent, or at least partially independent, of resolution, geometry, physical size, or even dimensionality of the inference problem. It then is up to the user to apply the appropriate method correctly to the problem at hand.

In practice, signal inference problems are solved numerically, rather than analytically. Numerical algorithms should try to preserve as much of the universality of the underlying inference method as possible, given the limitations of a computer environment, so that the code is reuseable. For example, an inference algorithm developed in astrophysics that reconstructs the photon flux on the sky from

high energy photon counts might also serve the purpose of reconstructing two- or three-dimensional medical images obtained from tomographical X-rays. The desire for multipurpose, problem-independent inference algorithms is one motivation for the NIFTy package presented here. Another is to facilitate the implementation of problem specific algorithms by providing many of the essential operations in a convenient way.

NIFTY stands for "Numerical Information Field Theory". It is a software package written in Python¹², however, it also incorporates Cython³ (Behnel et al. 2009; Seljebotn 2009), C++, and C libraries for efficient computing.

The purpose of the NIFTY library is to provide a toolkit that enables users to implement their algorithms as abstractly as they are formulated mathematically. NIFTY's field of application is kept broad and not bound to one specific methodology. The implementation of maximum entropy (Jaynes 1957, 1989), likelihood-free, maximum likelihood, or full Bayesian inference methods (Bayes 1763; Laplace 1795/1951; Cox 1946) are feasible, as well as the implementation of posterior sampling procedures based on Markov chain Monte Carlo procedures (Metropolis & Ulam 1949; Metropolis et al. 1953).

^{*} NIFTY homepage http://www.mpa-garching.mpg.de/ift/nifty/; Excerpts of this paper are part of the NIFTY source code and documentation.

¹ PYTHON homepage http://www.python.org/

² NIFTy is written in Python 2 which is supported by all platforms and compatible to existing third party packages. A Python 3 compliant version is left for a future upgrade.

³ Cython homepage http://cython.org/

Although NIFTy is versatile, the original intention was the implementation of inference algorithms that are formulated methodically in the language of information field theory⁴ (IFT). The idea of IFT is to apply information theory to the problem of signal field inference, where "field" is the physicist's term for a continuous function over a continuous space. The recovery of a field that has an infinite number of degrees of freedom from finite data can be achieved by exploiting the spatial continuity of fields and their internal correlation structures. The framework of IFT is detailed in the work by Enßlin et al. (2009) where the focus lies on a field theoretical approach to inference problems based on Feynman diagrams. An alternative approach using entropic matching based on the formalism of the Gibbs free energy can be found in the work by Enslin & Weig (2010). IFT based methods have been developed to reconstruct signal fields without a priori knowledge of signal and noise correlation structures (Enßlin & Frommert 2011; Oppermann et al. 2011). Furthermore, IFT has been applied to a number of problems in astrophysics, namely to recover the large scale structure in the cosmic matter distribution using galaxy counts (Kitaura et al. 2009; Jasche et al. 2010b; Jasche & Kitaura 2010; Jasche et al. 2010a; Weig & Enßlin 2010), and to reconstruct the Faraday rotation of the Milky Way (Oppermann et al. 2012a). A more abstract application has been shown to improve stochastic estimates such as the calculation of matrix diagonals by sample averages (Selig et al. 2012).

One natural requirement of signal inference algorithms is their independence of the choice of a particular grid and a specific resolution, so that the code is easily transferable to problems that are similar in terms of the necessary inference methodology but might differ in terms of geometry or dimensionality. In response to this requirement, NIFTY comprises several commonly used pixelization schemes and their corresponding harmonic bases in an object-oriented framework. Furthermore, NIFTY preserves the continuous limit by taking care of the correct normalization of operations like scalar products, matrix-vector multiplications, and grid transformations; i.e., all operations involving position integrals over continuous domains.

The remainder of this paper is structured as follows. In Sec. 2 an introduction to signal inference is given, with the focus on the representation of continuous information fields in the discrete computer environment. Sec. 3 provides an overview of the class hierarchy and features of the NIFTY package. The implementation of a Wiener filter algorithm demonstrates the basic functionality of NIFTY in Sec. 4. We conclude in Sec. 5.

2. Concepts of Signal Inference

2.1. Fundamental Problem

Many signal inference problems can be reduced to a single model equation,

$$d = f(s, \dots), \tag{1}$$

where the data set d is the outcome of some function f being applied to a set of unknowns.⁵ Some of the unknowns

are of interest and form the signal s, whereas the remaining are considered as nuisance parameters. The goal of any inference algorithm is to obtain an approximation for the signal that is "best" supported by the data. Which criteria define this "best" is answered differently by different inference methodologies.

There is in general no chance of a direct inversion of Eq. (1). Any realistic measurement involves random processes summarized as noise and, even for deterministic or noiseless measurement processes, the number of degrees of freedom of a signal typically outnumbers those of a finite data set measured from it, because the signal of interest might be a continuous field; e.g., some physical flux or density distribution.

In order to clarify the concept of measuring a continuous signal field, let us consider a linear measurement by some response R with additive and signal independent noise n,

$$d = Rs + n, (2)$$

which reads for the individual data points,

$$d_i = \int_{\Omega} dx \, R_i(x)s(x) + n_i. \tag{3}$$

Here we introduced the discrete index $i \in \{1, \dots, N\} \subset \mathbb{N}$ and the continuous position $x \in \Omega$ of some abstract position space Ω . For example, in the context of image reconstruction, i could label the N image pixels and x would describe real space positions.

The model given by Eq. (2) already poses a full inference problem since it involves an additive random process and a non-invertible signal response. As a consequence, there are many possible field configurations in the signal phase space that could explain a given data set. The approach used to single out the "best" estimate of the signal field from the data at hand is up to the choice of inference methodology. However, the implementation of any derived inference algorithm needs a proper discretization scheme for the fields defined on Ω . Since one might want to extend the domain of application of a successful algorithm, it is worthwhile to keep the implementation flexible with respect to the characteristics of Ω .

2.2. Discretized Continuum

The representation of fields that are mathematically defined on a continuous space in a finite computer environment is a common necessity. The goal hereby is to preserve the continuum limit in the calculus in order to ensure a resolution independent discretization.

Any partition of the continuous position space Ω (with volume V) into a set of Q disjoint, proper subsets Ω_q (with volumes V_q) defines a pixelization,

$$\Omega = \bigcup_{q} \Omega_q \quad \text{with} \quad q \in \{1, \dots, Q\} \subset \mathbb{N},$$
 (4)

$$V = \int_{\Omega} \mathrm{d}x = \sum_{q=1}^{Q} \int_{\Omega_q} \mathrm{d}x = \sum_{q=1}^{Q} V_q.$$
 (5)

Here the number Q characterizes the resolution of the pixelization, and the continuum limit is described by $Q\to\infty$

sion with coordinate variables, which in physics are commonly denoted by x and y.

⁴ IFT homepage http://www.mpa-garching.mpg.de/ift/

⁵ An alternative notation commonly found in the literature is y = f[x]. We do not use this notation in order to avoid confu-

Table 1. Overview of derivatives of the NIFTY space class, the corresponding grids, and conjugate space classes.

NIFTY subclass	corresponding grid	conjugate space class
point_space	unstructured list of points	(none)
rg_space	n -dimensional regular Euclidean grid over \mathcal{T}^n	rg_space
lm_space	spherical harmonics	gl_space or hp_space
gl_space	Gauss-Legendre grid on the S^2 sphere	lm_space
hp_space	HEALPIX grid on the S^2 sphere	lm_space
nested_space	(arbitrary product of grids)	(partial conjugation)

and $V_q \to 0$ for all $q \in \{1, \dots, Q\}$ simultaneously. Moreover, Eq. (5) defines a discretization of continuous integrals, $\int_{\Omega} \mathrm{d}x \mapsto \sum_q V_q$.

Any valid discretization scheme for a field s can be described by a mapping,

$$s(x \in \Omega_q) \mapsto s_q = \int_{\Omega_q} dx \ w_q(x)s(x), \tag{6}$$

if the weighting function $w_q(x)$ is chosen appropriately. In order for the discretized version of the field to converge to the actual field in the continuum limit, the weighting functions need to be normalized in each subset; i.e., $\forall q: \int_{\Omega_q} \mathrm{d}x \ w_q(x) = 1$. Choosing such a weighting function that is constant with respect to x yields

$$s_q = \frac{\int_{\Omega_q} dx \ s(x)}{\int_{\Omega_q} dx} = \langle s(x) \rangle_{\Omega_q}, \qquad (7)$$

which corresponds to a discretization of the field by spatial averaging. Another common and equally valid choice is $w_q(x) = \delta(x - x_q)$, which distinguishes some position $x_q \in \Omega_q$, and evaluates the continuous field at this position,

$$s_q = \int_{\Omega_q} dx \, \delta(x - x_q) s(x) = s(x_q). \tag{8}$$

In practice, one often makes use of the spatially averaged pixel position, $x_q = \langle x \rangle_{\Omega_q}$; cf. Eq. (7). If the resolution is high enough to resolve all features of the signal field s, both of these discretization schemes approximate each other, $\langle s(x) \rangle_{\Omega_q} \approx s(\langle x \rangle_{\Omega_q})$, since they approximate the continuum limit by construction.⁶

All operations involving position integrals can be normalized in accordance with Eqs. (5) and (7). For example, the scalar product between two fields s and u is defined as

$$\mathbf{s}^{\dagger} \mathbf{u} = \int_{\Omega} \mathrm{d}x \ s^*(x) u(x) \approx \sum_{q=1}^{Q} V_q \ s_q^* u_q, \tag{9}$$

where † denotes adjunction and * complex conjugation. Since the approximation in Eq. (9) becomes an equality in the continuum limit, the scalar product is independent of the pixelization scheme and resolution, if the latter is sufficiently high.

The above line of argumentation analogously applies to the discretization of operators. For a linear operator \boldsymbol{A} acting on some field \boldsymbol{s} as $\boldsymbol{A}\boldsymbol{s}=\int_{\Omega}\mathrm{d}y A(x,y)s(y)$, a matrix representation discretized in analogy to Eq. (7) is given by

$$A(x \in \Omega_p, y \in \Omega_q) \mapsto A_{pq} = \frac{\iint_{\Omega_p \Omega_q} dx \, dy \, A(x, y)}{\iint_{\Omega_p \Omega_q} dx \, dy}$$
$$= \left\langle \left\langle A(x, y) \right\rangle_{\Omega_p} \right\rangle_{\Omega_q}. \tag{10}$$

Consequential subtleties regarding operators are addressed in App. A.

The proper discretization of spaces, fields, and operators, as well as the normalization of position integrals, is essential for the conservation of the continuum limit. Their consistent implementation in NIFTY allows a pixelization independent coding of algorithms.

3. Class and Feature Overview

The NIFTY library features three main classes: spaces that represent certain grids, fields that are defined on spaces, and operators that apply to fields. In the following, we will introduce the concept of these classes and comment on further NIFTY features such as operator probing.

3.1. Spaces

The space class is an abstract class from which all other specific space subclasses are derived. Each subclass represents a grid type and replaces some of the inherited methods with its own methods that are unique to the respective grid. This framework ensures an abstract handling of spaces independent of the underlying geometrical grid and the grid's resolution

An instance of a space subclass represents a geometrical space approximated by a specific grid in the computer environment. Therefore, each subclass needs to capture all structural and dimensional specifics of the grid and all computationally relevant quantities such as the data type of associated field values. These parameters are stored as properties of an instance of the class at its initialization, and they do not need to be accessed explicitly by the user thereafter. This prevents the writing of grid or resolution dependent code.

Spatial symmetries of a system can be exploited by corresponding coordinate transformations. Often, transformations from one basis to its harmonic counterpart can greatly reduce the computational complexity of algorithms. The harmonic basis is defined by the eigenbasis of the Laplace operator; e.g., for a flat position space it is the Fourier ba-

The approximation of $\langle s(x) \rangle_{\Omega_q} \approx s(x_q \in \Omega_q)$ marks a resolution threshold beyond which further refinement of the discretization reveals no new features; i.e., no new information content of the field s.

sis.⁷ This conjugation of bases is implemented in NIFTY by distinguishing conjugate space classes, which can be obtained by the instance method get_codomain (and checked for by check_codomain). Moreover, transformations between conjugate spaces are performed automatically if required.

Thus far, NIFTY has six classes that are derived from the abstract space class. These subclasses are described here, and an overview can be found in Tab. 1.

- The point_space class merely embodies a geometrically unstructured list of points. This simplest possible kind of grid has only one parameter, the total number of points. This space is thought to be used as a default data space and neither has a conjugate space nor matches any continuum limit.
- The rg_space class comprises all regular Euclidean grids of arbitrary dimension and periodic boundary conditions. Such a grid is described by the number of grid points per dimension, the edge lengths of one n-dimensional pixel and a few flags specifying the origin of ordinates, internal symmetry, and basis type; i.e., whether the grid represents a position or Fourier basis. The conjugate space of a rg_space is another rg_space that is obtained by a fast Fourier transformation of the position basis yielding a Fourier basis or vice versa by an inverse fast Fourier transformation.
- The spherical harmonics basis is represented by the lm_space class which is defined by the maximum of the angular and azimuthal quantum numbers, and m, where m_{max} ≤ max and equality is the default. It serves as the harmonic basis for the instance of both the gl_space and the hp_space class.
- The gl_space class describes a Gauss-Legendre grid on an S^2 sphere, where the pixels are centered at the roots of Gauss-Legendre polynomials. A grid representation is defined by the number of latitudinal and longitudinal bins, n_{lat} and n_{lon} .
- The hierarchical equal area isolatitude pixelization of an S^2 sphere (abbreviated as HEALPIX⁸) is represented by the hp_space class. The grid is characterized by twelve basis pixels and the $n_{\rm side}$ parameter that specifies how often each of them is quartered.
- The nested_space class is designed to comprise all possible product spaces constructed out of those described above. Therefore, it is defined by an ordered list of space instances that are meant to be multiplied by an outer product. Conjugation of this space is conducted separately for each subspace.

For example, a 2D regular grid can be cast to a nesting of two 1D regular grids that would then allow for separate Fourier transformations along one of the two axes.

3.2. Fields

The second fundamental NIFTY class is the field class whose purpose is to represent discretized fields. Each field instance has not only a property referencing an array of field values, but also domain and target properties. The

domain needs to be stated during initialization to clarify in which space the field is defined. Optionally, one can specify a target space as codomain for transformations; by default the conjugate space of the domain is used as the target space.

In this way, a field is not only implemented as a simple array, but as a class instance carrying an array of values and information about the geometry of its domain. Calling field methods then invokes the appropriate methods of the respective space without any additional input from the user. For example, the scalar product, computed by field.dot, applies the correct weighting with volume factors as addressed in Sec. 2.2 and performs basis transformations if the two fields to be scalar-multiplied are defined on different but conjugate domains. The same is true for all other methods applicable to fields; see Tab. 2 for a selection of those instance methods.

Furthermore, NIFTY overloads standard operations for fields in order to support a transparent implementation of algorithms. Thus, it is possible to combine field instances by $+,-,*,/,\ldots$ and to apply trigonometric, exponential, and logarithmic functions componentwise to fields in their current domain.

3.3. Operators

Up to this point, we abstracted fields and their domains leaving us with a toolkit capable of performing normalizations, field-field operations, and harmonic transformations. Now, we introduce the generic operator class from which other, concrete operators can be derived.

In order to have a blueprint for operators capable of handling fields, any application of operators is split into a general and a concrete part. The general part comprises the correct involvement of normalizations and transformations, necessary for any operator type, while the concrete part is unique for each operator subclass. In analogy to the field class, any operator instance has a set of properties that specify its domain and target as well as some additional flags.

For example, the application of an operator A to a field s is coded as A(s), or equivalently A.times(s). The instance method times then invokes _briefing, _multiply and _debriefing consecutively. The briefing and debriefing are generic methods in which in- and output are checked; e.g., the input field might be transformed automatically during the briefing to match the operators domain. The _multiply method, being the concrete part, is the only contribution coded by the user. This can be done both explicitly by multiplication with a complete matrix or implicitly by a computer routine.

There are a number of basic operators that often appear in inference algorithms and are therefore preimplemented in NIFTY. An overview of preimplemented derivatives of the operator class can be found in Tab. 3.

3.4. Operator Probing

While properties of a linear operator, such as its diagonal, are directly accessible in case of an explicitly given matrix,

⁷ The covariance of a Gaussian random field that is statistically homogeneous in position space becomes diagonal in the harmonic basis.

⁸ HEALPix homepage http://sourceforge.net/projects/healpix/

⁹ Since the scalar product by discrete summation approximates the integration in its continuum limit, it does not matter in which basis it is computed.

Table 2. Selection of instance methods of the NIFTy field class.

method name	description
cast_domain	alters the field's domain without altering the field values or the codomain.
conjugate	complex conjugates the field values.
dot	applies the scalar product between two fields, returns a scalar.
tensor_dot	applies a tensor product between two fields, returns a field defined in the product space.
pseudo_dot	applies a scalar product between two fields on a certain subspace of a product space, returns a scalar or a field, depending on the subspace.
dim	returns the dimensionality of the field.
norm	returns the L^2 -norm of the field.
plot	draws a figure illustrating the field.
set_target	alters the field's codomain without altering the domain or the field values.
set_val	alters the field values without altering the domain or codomain.
smooth	smoothes the field values in position space by convolution with a Gaussian kernel.
transform	applies a transformation from the field's domain to some codomain.
weight	multiplies the field with the grid's volume factors (to a given power).
(and more)	

Table 3. Overview of derivatives of the NIFTY operator class.

NIFTy subclass	description	
operator		
\hookrightarrow diagonal_operator	representing diagonal matrices in a specified space.	
\hookrightarrow power_operator	representing covariance matrices that are defined by a power spectrum of a statistically homogeneous and isotropic random field.	
\hookrightarrow projection_operator	representing projections onto subsets of the basis of a specified space.	
\hookrightarrow vecvec_operator \hookrightarrow response_operator	representing matrices of the form $\mathbf{A} = a\mathbf{a}^{\dagger}$, where \mathbf{a} is a field. representing an exemplary response including a convolution, masking and projection.	

there is no direct approach for implicitly stated operators. Even a brute force approach to calculate the diagonal elements one by one may be prohibited in such cases by the high dimensionality of the problem.

That is why the NIFTY library features a generic probing class. The basic idea of probing (Hutchinson 1989) is to approximate properties of implicit operators that are only accessible at a high computational expense by using sample averages. Individual samples are generated by a random process constructed to project the quantity of interest. For example, an approximation of the trace or diagonal of a linear operator \boldsymbol{A} (neglecting the discretization subtleties) can be obtained by

$$\operatorname{tr}[\boldsymbol{A}] \approx \left\langle \boldsymbol{\xi}^{\dagger} \boldsymbol{A} \boldsymbol{\xi} \right\rangle_{\{\boldsymbol{\xi}\}} = \sum_{pq} A_{pq} \left\langle \xi_{p} \xi_{q} \right\rangle_{\{\boldsymbol{\xi}\}} \to \sum_{p} A_{pp}, \tag{11}$$
$$\left(\operatorname{diag}[\boldsymbol{A}]\right)_{p} \approx \left(\left\langle \boldsymbol{\xi} * \boldsymbol{A} \boldsymbol{\xi} \right\rangle_{\{\boldsymbol{\xi}\}}\right)_{p} = \sum_{q} A_{pq} \left\langle \xi_{p} \xi_{q} \right\rangle_{\{\boldsymbol{\xi}\}} \to A_{pp}, \tag{12}$$

where $\langle \, \cdot \, \rangle_{\{\xi\}}$ is the sample average of a sample of random fields $\boldsymbol{\xi}$ with the property $\langle \xi_p \xi_q \rangle_{\{\xi\}} \to \delta_{pq}$ for $|\{\xi\}| \to \infty$ and * denotes componentwise multiplication, cf. (Selig et al. 2012, and references therein). One of many possible choices for the random values of $\boldsymbol{\xi}$ are equally probable values of ± 1 as originally suggested by Hutchinson (1989). Since the residual error of the approximation decreases with the number of used samples, one obtains the exact result in the limit of infinitely many samples. In practice, however, one has to find a tradeoff between acceptable numerical accuracy and affordable computational cost.

The NIFTY probing class allows for the implementation of arbitrary probing schemes. Because each sample can be computed independently, all probing operations take advantage of parallel processing for reasons of efficiency, by default. There are two derivatives of the probing class implemented in NIFTY, the trace_probing and diagonal_probing subclasses, which enable the probing of traces and diagonals of operators, respectively.

An extension to improve the probing of continuous operators by exploiting their internal correlation structure as suggested in the work by Selig et al. (2012) is planned for a future version of NIFTY.

3.5. Parallelization

The parallelization of computational tasks is supported. NIFTY itself uses a shared memory parallelization provided by the PYTHON standard library multiprocessing 10 for probing. If parallelization within NIFTy is not desired or needed, it can be turned off by the global setting flag about.multiprocessing.

Nested parallelization is not supported by PYTHON; i.e., the user has to decide between the useage of parallel processing either within NIFTY or within dependent libraries such as HEALPIX.

¹⁰ PYTHON documentation http://docs.python.org/2/library/multiprocessing.html

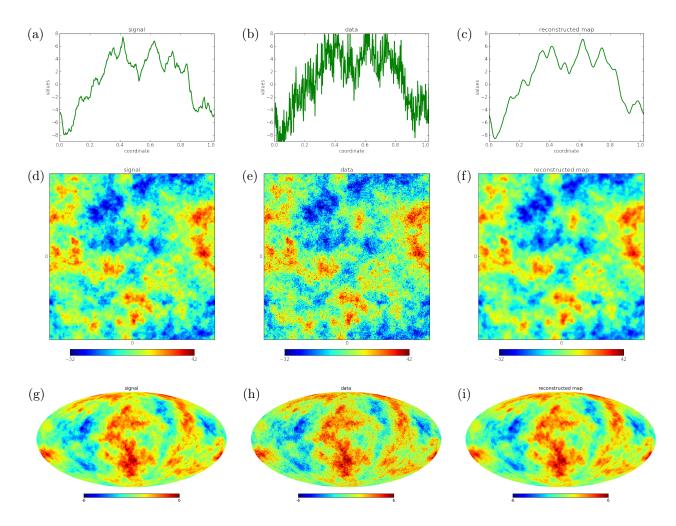


Fig. 1. Illustration of the Wiener filter code example showing (left to right) a Gaussian random signal (a,d,g), the data including noise (b,e,h), and the reconstructed map (c,f,i). The additive Gaussian white noise has a variance σ_n^2 that sets a signal-to-noise ratio $\langle \sigma_s \rangle_{\Omega} / \sigma_n$ of roughly 2. The same code has been applied to three different spaces (top to bottom), namely a 1D regular grid with 512 pixels (a,b,c), a 2D regular grid with 256×256 pixels (d,e,f), and a HEALPIX grid with $n_{\text{side}} = 128$ corresponding to 196,608 pixels on the \mathcal{S}^2 sphere (g,h,i). (All figures have been created by NIFTY using the field.plot method.)

4. Demonstration

An established and widely used inference algorithm is the Wiener filter (Wiener 1949) whose implementation in NIFTY shall serve as a demonstration example.

The underlying inference problem is the reconstruction of a signal, s, from a data set, d, that is the outcome of a measurement process (2), where the signal response, Rs, is linear in the signal and the noise, n, is additive. The statistical properties of signal and noise are both assumed to be Gaussian,

$$s \wedge \mathcal{G}(s, S) \propto \exp\left(-\frac{1}{2}s^{\dagger}S^{-1}s\right),$$
 (13)

$$n \wedge \mathcal{G}(n, N)$$
. (14)

Here, the signal and noise covariances, \boldsymbol{S} and \boldsymbol{N} , are known a priori. The a posteriori solution for this inference problem can be found in the expectation value for the signal $\boldsymbol{m}=\langle \boldsymbol{s} \rangle_{(\boldsymbol{s}|\boldsymbol{d})}$ weighted by the posterior $P(\boldsymbol{s}|\boldsymbol{d})$. This map can be calculated with the Wiener filter equation,

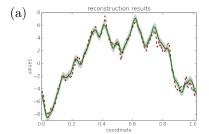
$$m = \underbrace{\left(S^{-1} + R^{\dagger} N^{-1} R\right)^{-1}}_{D} \underbrace{\left(R^{\dagger} N^{-1} d\right)}_{j}, \tag{15}$$

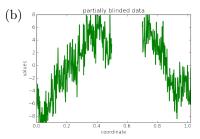
which is linear in the data. In the IFT framework, this scenario corresponds to a free theory as discussed in the work by Enßlin et al. (2009), where a derivation of Eq. (15) can be found. In analogy to quantum field theory, the posterior covariance, \boldsymbol{D} , is referred to as the information propagator and the data dependent term, \boldsymbol{j} , as the information source.

The NIFTY based implementation is given in App. C, where a unit response and noise covariance are used. 11 This implementation is not only easily readable, but it also solves for \boldsymbol{m} regardless of the chosen signal space; i.e., regardless of the underlying grid and its resolution. The functionality of the code for different signal spaces is illustrated in Fig. 1. The performance of this implementation is exemplified in Fig. 2 for different signal spaces and sizes of data sets. A qualitative power law behavior is apparent, but the quantitative performance depends strongly on the used machine.

The confidence in the quality of the reconstruction can be expressed in terms of a 1σ -confidence interval that is

¹¹ The Wiener filter demonstration is also part of the NIFTY package; see nifty/demos/demo_excaliwir.py for an extended version.





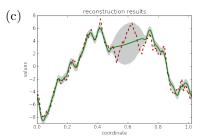


Fig. 3. Illustration of the 1D reconstruction results. Panel (a) summarizes the results from Fig. 1 by showing the original signal (red dashed line), the reconstructed map (green solid line), and the 1σ -confidence interval (gray contour) obtained from the square root of the diagonal of the posterior covariance D that has been computed using probing; cf. Eq. (12). Panel (b) shows the 1D data set from Fig. 1 with a blinded region in the interval [0.5, 0.7]. Panel (c) shows again the original signal (red, dashed line), the map reconstructed from the partially blinded data (green solid line), and the corresponding 1σ -interval (gray contour) which is significantly enlarged in the blinded region indicating the uncertainty of the interpolation therein.

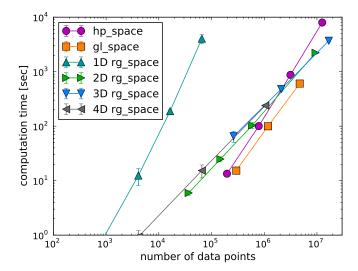


Fig. 2. Illustration of the performance of the Wiener filter code given in App. C showing computation time against the size of the data set (ranging from 512 to $256 \times 256 \times 256$ data points) for different signal spaces (see legend). The markers show the average runtime of multiple runs, and the error bars indicate their variation. (Related markers are solely connected to guide the eye.)

related to the diagonal of D as follows,

$$\sigma^{(m)} = \sqrt{\operatorname{diag}[\boldsymbol{D}]}.$$
 (16)

The operator D defined in Eq. (15) may involve inversions in different bases and thus is accessible explicitly only with major computational effort. However, its diagonal can be approximated efficiently by applying operator probing (12). Fig. 3 illustrates the 1D reconstruction results in order to visualize the estimates obtained with probing and to emphasize the importance of a posteriori uncertainties.

The Wiener filter code example given in App. C can easily be modified to handle more complex inference problems. In Fig. 4, this is demonstrated for the image reconstruction problem of the classic "Moon Surface" image¹². During the data generation (2), the signal is convolved with a Gaussian kernel, multiplied with some structured mask, and finally, contaminated by inhomogeneous Gaussian noise. Despite

these complications, the Wiener filter is able to recover most of the original signal field.

NIFTY can also be applied to non-linear inference problems, as has been demonstrated in the reconstruction of lognormal fields with $a\ priori$ unknown covariance and spectral smoothness (Oppermann et al. 2012b). Further applications reconstructing three-dimensional maps from column densities (Greiner et al. 2013) and non-Gaussianity parameters from the cosmic microwave background (Dorn et al. 2013) are currently in preparation.

5. Conclusions & Summary

The NIFTY library enables the programming of grid and resolution independent algorithms. In particular for signal inference algorithms, where a continuous signal field is to be recovered, this freedom is desirable. This is achieved with an object-oriented infrastructure that comprises, among others, abstract classes for spaces, fields, and operators. NIFTY supports a consistent discretization scheme that preserves the continuum limit. Proper normalizations are applied automatically, which makes considerations by the user concerning this matter (almost) superfluous. NIFTY offers a straightforward transition from formulas to implemented algorithms thereby speeding up the development cycle. Inference algorithms that have been coded using NIFTY are reusable for similar inference problems even though the underlying geometrical space may differ.

The application areas of NIFTY are widespread and include inference algorithms derived within both information field theory and other frameworks. The successful application of a Wiener filter to non-trivial inference problems illustrates the flexibility of NIFTY. The very same code runs successfully whether the signal domain is an *n*-dimensional regular or a spherical grid. Moreover, NIFTY has already been applied to the reconstruction of Gaussian and lognormal fields (Oppermann et al. 2012b).

6. Acknowledgments

We thank Philipp Wullstein, the NIFTY alpha tester Sebastian Dorn, and an anonymous referee for the insightful discussions and productive comments.

Michael Bell is supported by the DFG Forschergruppe 1254 Magnetisation of Interstellar and Intergalactic Media:

Source taken from the USC-SIPI image database at http://sipi.usc.edu/database/




Fig. 4. Application of a Wiener filter to the classic "Moon Surface" image on a 2D regular grid with 256 × 256 pixels showing (top, left to right) the original "Moon Surface" signal (a), the data including noise (b), and the reconstructed map (c). The response operator involves a convolution with a Gaussian kernel (d) and a masking (e). The additive noise is Gaussian white noise with an inhomogeneous standard deviation (f) that approximates an overall signal-to-noise ratio $\langle \sigma_s \rangle_{\Omega} / \langle \sigma_n \rangle_{\Omega}$ of roughly 1. (All figures have been created by NIFTY using the field.plot method.)

The Prospects of Low-Frequency Radio Observations. Martin Reinecke is supported by the German Aeronautics Center and Space Agency (DLR), under program 50-OP-0901, funded by the Federal Ministry of Economics and Technol-

Some of the results in this paper have been derived using the HEALPix package (Górski et al. 2005). This research has made use of NASA's Astrophysics Data System.

References

Bayes, T. 1763, Philosophical Transactions of the Royal Society, 35, 370

Behnel, S., Bradshaw, R. W., & Seljebotn, D. S. 2009, in Proceedings of the 8th Python in Science Conference, Pasadena, CA USA, 4

Cox, R. T. 1946, American Journal of Physics, 14, 1 Dorn et al. 2013, in prep.

Enßlin, T. A. & Frommert, M. 2011, Phys. Rev. D, 83, 105014 Enßlin, T. A., Frommert, M., & Kitaura, F. S. 2009, Phys. Rev. D, 80, 105005

Enßlin, T. A. & Weig, C. 2010, Phys. Rev. E, 82, 051112

Górski, K. M., Hivon, E., Banday, A. J., et al. 2005, ApJ, 622, 759 Greiner et al. 2013, in prep.

Hutchinson, M. F. 1989, Communications in Statistics - Simulation and Computation, 18, 1059

Jasche, J. & Kitaura, F. S. 2010, MNRAS, 407, 29

Jasche, J., Kitaura, F. S., Li, C., & Enßlin, T. A. 2010a, MNRAS, 409, 355

Jasche, J., Kitaura, F. S., Wandelt, B. D., & Enßlin, T. A. 2010b, MNRAS, 406, 60

Jaynes, E. T. 1957, Physical Reviews, 106 and 108, 620 Jaynes, E. T. 1989, in Maximum Entropy and Bayesian Methods, ed.

J. Skilling (Dordrecht: Kluwer)

Kitaura, F. S., Jasche, J., Li, C., et al. 2009, MNRAS, 400, 183 Laplace, P. S. 1795/1951, A philosophical essay on probabilities (New York: Dover)

Metropolis, N., Rosenbluth, A. W., Rosenbluth, M. N., Teller, A. H., & Teller, E. 1953, J. Chem. Phys., 21, 1087

Metropolis, N. & Ulam, S. 1949, J. Am. Stat. Assoc., 44, 335 Oliphant, T. 2006, A Guide to NumPy (Trelgol Publishing)

Oppermann, N., Junklewitz, H., Robbers, G., et al. 2012a, A&A, 542, A93

Oppermann, N., Robbers, G., & Enßlin, T. A. 2011, Phys. Rev. E, 84, 041118

Oppermann, N., Selig, M., Bell, M. R., & Enßlin, T. A. 2012b

Reinecke, M. 2011, A&A, 526, A108 Reinecke, M. & Seljebotn, D. S. 2013, ArXiv e-prints

Selig, M., Oppermann, N., & Enßlin, T. A. 2012, Phys. Rev. E, 85, 021134

Seljebotn, D. S. 2009, in Proceedings of the 8th Python in Science Conference, Pasadena, CA USA, 15 – 22

Shannon, C. E. 1948, Bell System Technical Journal, 27, 379

Weig, C. & Enßlin, T. A. 2010, MNRAS, 409, 1393

Wiener, N. 1949, Extrapolation, Interpolation and Smoothing of Stationary Time Series, with Engineering Applications (New York: Technology Press and Wiley), note: Originally issued in Feb 1942 as a classified Nat. Defense Res. Council Rep.

Appendix A: Remark On Matrices

The discretization of an operator that is defined on a continuum is a necessity for its computational implementation and is analogous to the discretization of fields; cf. Sec. 2.2. However, the involvement of volume weights can cause some confusion concerning the interpretation of the corresponding matrix elements. For example, the discretization of the continuous identity operator, which equals a δ -distribution $\delta(x-y)$, yields a weighted Kronecker-Delta δ_{pq} ,

$$\mathrm{id} \equiv \delta(x-y) \mapsto \left\langle \left\langle \delta(x-y) \right\rangle_{\Omega_p} \right\rangle_{\Omega_q} = \frac{\delta_{pq}}{V_q}, \tag{A.1}$$

where $x \in \Omega_p$ and $y \in \Omega_q$. Say a field $\boldsymbol{\xi}$ is drawn from a zeromean Gaussian with a covariance that equals the identity, $\mathcal{G}(\boldsymbol{\xi}, \mathrm{id})$. The intuitive assumption that the field values of $\boldsymbol{\xi}$ have a variance of 1 is not true. The variance is given by

$$\langle \xi_p \xi_q \rangle_{\{\xi\}} = \frac{\delta_{pq}}{V_q},\tag{A.2}$$

and scales with the inverse of the volume V_q . Moreover, the identity operator is the result of the multiplication of any operator with its inverse, id = $\mathbf{A}^{-1}\mathbf{A}$. It is trivial to show that, if $A(x,y) \mapsto A_{pq}$ and $\sum_q A_{pq}^{-1}A_{qr} = \delta_{pr}$, the inverse of \mathbf{A} maps as follows,

$$\mathbf{A}^{-1} \mapsto \left\langle \left\langle A^{-1}(x-y) \right\rangle_{\Omega_p} \right\rangle_{\Omega_q} = (A^{-1})_{pq} = \frac{A_{pq}^{-1}}{V_p V_q}, \tag{A.3}$$

where A_{pq}^{-1} in comparison to $(A^{-1})_{pq}$ is inversely weighted with the volumes V_p and V_q .

Since all those weightings are implemented in NIFTY, users need to concern themself with these subtleties only if they intend to extend the functionality of NIFTY.

Appendix B: Libraries

NIFTY depends on a number of other libraries which are listed here for completeness and in order to give credit to the authors.

- Numpy, Scipy¹³ (Oliphant 2006), and several other Python standard libraries
- GFFT¹⁴ for generalized fast Fourier transformations on regular and irregular grids; of which the latter are currently considered for implementation in a future version of NIFTY
- HEALPY¹⁵ and HEALPIX (Górski et al. 2005) for spherical harmonic transformations on the HEALPIX grid which are based on the LIBPSHT (Reinecke 2011) library or its recent successor LIBSHARP¹⁶ (Reinecke & Seljebotn 2013), respectively
- Another Python wrapper¹⁷ for the performant Lib-SHARP library supporting further spherical pixelizations and the corresponding transformations

These libraries have been selected because they have either been established as standards or they are performant and fairly general. The addition of alternative numerical libraries is most easily done by the indroduction of new derivatives of the space class. Replacements of libraries that are already used in NIFTY are possible, but require detailed code knowledge.

¹³ NumPy and SciPy homepage http://numpy.scipy.org/

¹⁴ GFFT homepage https://github.com/mrbell/gfft

¹⁵ HEALPy homepage https://github.com/healpy/healpy

¹⁶ LiBSHARP homepage http://sourceforge.net/projects/ libsharp/

¹⁷ libsharp-wrapper homepage https://github.com/mselig/ libsharp-wrapper

Appendix C: Wiener Filter Code Example

```
from nifty import *
                                                                       # version 0.3.0
from scipy.sparse.linalg import LinearOperator as lo
from scipy.sparse.linalg import cg
class propagator(operator):
                                                                       # define propagator class
    _matvec = (lambda self, x: self.inverse_times(x).val.flatten())
    def _multiply(self, x):
        # some numerical invertion technique; here, conjugate gradient
        A = lo(shape=tuple(self.dim()), matvec=self._matvec, dtype=self.domain.datatype)
        b = x.val.flatten()
        x_{-}, info = cg(A, b, M=None)
        return x_
    def _inverse_multiply(self, x):
        S, N, R = self.para
        return S.inverse_times(x) + R.adjoint_times(N.inverse_times(R.times(x)))
# some signal space; e.g., a one-dimensional regular grid
s_space = rg_space(512, zerocenter=False, dist=0.002)
                                                                       # define signal space
         rg_space([256, 256])
# or
         hp_space(128)
k_space = s_space.get_codomain()
                                                                       # get conjugate space
kindex, rho = k_space.get_power_index(irreducible=True)
# some power spectrum
power = [42 / (kk + 1) ** 3 for kk in kindex]
S = power_operator(k_space, spec=power)
                                                                       # define signal covariance
s = S.get_random_field(domain=s_space)
                                                                       # generate signal
R = response_operator(s_space, sigma=0.0, mask=1.0, assign=None)
                                                                       # define response
d_space = R.target
                                                                       # get data space
# some noise variance; e.g., 1
N = diagonal_operator(d_space, diag=1, bare=True)
                                                                       # define noise covariance
n = N.get_random_field(domain=d_space)
                                                                       # generate noise
d = R(s) + n
                                                                       # compute data
j = R.adjoint_times(N.inverse_times(d))
                                                                       # define source
D = propagator(s_space, sym=True, imp=True, para=[S,N,R])
                                                                       # define propagator
m = D(j)
                                                                       # reconstruct map
s.plot(title="signal")
                                                                       # plot signal
d.cast_domain(s_space)
                                                                       # plot data
d.plot(title="data", vmin=s.val.min(), vmax=s.val.max())
m.plot(title="reconstructed map", vmin=s.val.min(), vmax=s.val.max()) # plot map
```