Evidence of an asymmetrical Keplerian disk in the Br γ and He I emission lines around the Be star HD 110432*

Ph. Stee¹, A. Meilland^{1,2}, Ph. Bendjoya¹, F. Millour¹, M. Smith³, A. Spang¹, G. Duvert⁴, K.-H. Hofmann⁵, F. Massi⁶

- ¹ Laboratoire Lagrange, UMR 7293 Université de Nice-Sophia Antipolis (UNS), Observatoire de la Côte dAzur (OCA), Boulevard de l'Observatoire, B.P. 4229 F, 06304 Nice Cedex 4, France.
- ² Physics and Astronomy Department, The University of Western Ontario, London, N6A 3K7, Ontario, Canada.
- ³ Catholic University of America, 3700 San Martin Dr., Baltimore, MD 21218 USA.
- ⁴ UJF-Grenoble 1 / CNRS-INSU, Institut de Planétologie et d'Astrophysique de Grenoble (IPAG) UMR 5274, Grenoble, F-38041, France.
- ⁵ Max-Planck-Institut für Radioastronomie, Auf dem Hügel 69, D-53121 Bonn, Germany.
- ⁶ INAF Osservatorio Astrofisico di Arcetri, Largo E. Fermi, 5, 50125 Firenze, Italy.

Received 29 August 2012 / Accepted 01 December 2012

ABSTRACT

Context. HD 110432 was classified as a " γ Cas X-ray analog" since it has similar peculiar X-ray and optical characteristics, i.e. a hard-thermal X-ray variable emission and an optical spectrum affected by an extensive disk. Lopes de Oliveira et al. (2007) suggest that it might be a Be star harboring an accreting white dwarf or that the X-rays may come from an interaction between the surface of the star and its disk.

Aims. To investigate the disk around this Be star we used the VLTI/AMBER instrument, which combines high spectral (R=12000) and high spatial (θ_{min} =4 mas) resolutions.

Methods. We constrain the geometry and kinematics of its circumstellar disk from the highest spatial resolution ever achieved on this star.

Results. We obtain a disk extension in the Br γ line of $10.2~D_{\star}$ and $7.8~D_{\star}$ in the He I line at $2.05~\mu m$ assuming a Gaussian disk model. The disk is clearly following a Keplerian rotation. We obtained an inclination angle of 55° , and the star is a nearly critical rotator with $V_{rot}/V_c=1.00\pm0.2$. This inclination is greater than the value found for γ Cas (about 42° , Stee et al. 2012), and is consistent with the inference from optical Fe II emission profiles by Smith & Balona (2006) that the inclination should be more than the γ Cas value. In the near-IR continuum, the disk of HD 110432 is 3 times larger than γ Cas's disk. We have no direct evidence of a companion around HD 110432, but it seems that we have a clear signature for disk inhomogeneities as detected for ζ Tau. This asymmetrical disk detection may be interpreted within the one-armed oscillation viscous disk framework. Another finding is that the disk size in the near-IR is similar to other Be stars with different spectral types and thus may be independent of the stellar parameters, as found for classical Be stars.

Key words. Techniques: high angular resolution – Techniques: interferometric – Stars: emission-line, Be – Stars: winds, outflows – Stars: individual (γ Cas) – Stars: circumstellar matter

1. Introduction

HD 110432 (BZ Cru = HR 4830, B0.5-1 III-IVe; Dachs et al. (1986); Smith & Balona (2006)) is an interesting object since it exhibits variable hard-thermal X-rays, which is very different from other "classical" massive stars that are emitting soft X-rays or from non-thermal emission of all known Be/X ray binaries. The other well known Be star sharing these properties is γ Cas. Smith & Balona (2006) propose that HD 110432 should be the first new member of a select new class of " γ Cas X-ray analogs." These analogs exhibit the same peculiar X-ray and optical characteristics, i.e. Balmer and Fe II double-peaked emission lines with a strong IR excess due to free-free and free-bound emission (Stellebak 1982; Meyer & Savage 1981), as γ Cas itself. HD110432 is not yet known to be in a binary system. However, it may be a member of the cluster NGC 4609 (Feinstein & Marraco 1979). In this case its age would be 60 Myr, and it is a candidate

 $Send\ off print\ requests\ to : Philippe. Stee@oca.eu$

for a blue straggler. In addition, the star is situated near and beyond the Southern Coalsack dark nebula. However, only the UV reddening and extinction are appreciably affected by the presence of this nebula in the foreground.

The X-ray properties of HD 110432 have been described well by a series of papers by Lopes de Oliveira et al. (2007), Torrejón et al. (2012), and Smith et al. (2012). Although the X-ray flaring properties are very comparable, the last two papers demonstrate that the dominant hot thermal plasma component associated with HD 110432 emission is even hotter than the analogous component of γ Cas.

The origin of this X-Ray emission of these γ Cas variables is still a subject of debate. Currently there are two competing scenarios. The first one is based on single Be stars with unusual strong magnetic activity and rapid X-ray correlations with optical and UV activity (see Smith & Robinson (2003), Henry & Smith (2012), Smith et al. (2012)). The second scenario proposes a binary system with a Be star and an accreting degenerate companion, such as a white dwarf in accordance with the evolutionary models of massive binary systems.

^{*} Based on observations made with VLTI ESO telescopes at La Silla Paranal Observatory under GTO programme IDs 0.84.C-0062(A), 0.84.C-0062(B), 0.84.C-0062(C), 0.84.C-0062(D)

To better constrain the physics and the mechanism responsible for this X-ray emission, as well as the link to its circumstellar environment, we observed this Be star with the Very Large Telescope Interferometer (VLTI) combining 1.8m telescopes on baselines up to 128m, with the AMBER focal instrument that combines high spectral (R=12000) and high spatial ($\theta_{\rm min}$ =4 mas) resolutions (Petrov et al. 2007; Robbe-Dubois et al. 2007) mainly focused on the Bry and He I 2.05 μ m emission lines.

In this paper, we would like to address the following points.

- If there is a strong coupling between a putative magnetic field and the circumstellar disk that may lead to part of the observed X-ray emission, is the disk forced to rotate as a solid body by the magnetic field? What is the kinematics within HD110432's circumstellar environment?
- What is the disk extension in the Br γ and He I 2.05 μ m emission lines? Is the circumstellar disk dense and/or large as suggested from the strong and quasi-symmetrical profile of the H α line (EW \sim 60 Å) and the detection of several metallic lines in emission by Lopes de Oliveira et al. (2007) and Torrejón et al. (2012)?
- What is the central Be star's rotational velocity? Is the stellar rotation close to critical as already found by Meilland et al. (2012) for eight other Be stars?
- Since the binarity of HD 110432 may figure in the production of the hard-thermal X-ray emission, either as a source of X-ray emission or previous transfer of angular momentum to the Be star, do we have any evidence of a companion in our interferometric data?

The paper is organized as follows. In Section 2 we summarize the stellar parameters of HD 110432. In Section 3 we present the VLTI/AMBER observations and the data reduction process. A first analysis using an axi-symmetrical geometrical models is presented in Sects. 4 and 5, and a more advanced modeling of the differential data using a kinematic model is discussed in Section 6. Finally, we summarize our results in Section 7.

2. The stellar parameters and distance

To constrain the stellar contribution to the total flux we need to know the effective temperature $T_{\rm eff}$, the radius R_{\star} , and the gravity log $g_{\rm eff}$ of the central star. However, these stellar parameters for rapidly rotating Be stars are quite uncertain. Taking gravitational darkening effects into account, Frémat et al. (2005) showed that the apparent $T_{\rm eff}$ is typically thought to be ~ 5 % to 15% colder than the values of the non rotating counterparts.

In the case of HD 110432, they found an apparent $T_{\rm eff}$ of 20324±344K and $T_{\rm eff}$ of 24070±603 for its parent non rotating counterpart (pnrc). Using the same method, Zorec et al. (2005) derived an average $T_{\rm eff}$ on the stellar surface of 22510 K. Knowing these uncertainties on the definition of the effective temperature, we adopted $T_{\rm eff}$ =22000±2000K in this paper.

temperature, we adopted $T_{\rm eff}$ =22000±2000K in this paper. On the other hand, Frémat et al. find an apparent $g_{\rm eff}$ of 3.638 ± 0.042 and 3.950 ± 0.074 for the *pnrc*. As this parameter does not strongly affect the overall SED and the determination of the stellar fluxes in the infrared, we simply assume $g_{\rm eff}$ =3.9±0.1. The stellar radius is also strongly affected by the stellar rotation. Zorec et al. (2005) then estimate the stellar mass as M/M_{\odot} = 9.6 and the stellar age $t/t_{\rm MS}$ = 0.61 ($t_{\rm MS}$ is the time the rotating star spend in the main sequence), which mean that the corresponding 'spherical' radius of the parent non rotating object is R_{\star} =5.3 R_{\odot} , which leads to the critical radius at the equator of

Parameter (unit)	T _{eff} (K)	log g _{eff}	R_{\star} (R_{\odot})	d (pc)
Value	22000	3.9	6.5	373
Uncertainty	± 2000	± 0.1	± 1.2	± 41

Table 1. Stellar parameters and distance of HD 110432 adopted in this paper.

 $7.7R_{\odot}$. We note that the mean apparent radius will depend on the object inclination angle. However, here we decide to adopt a value of R_{\star} =6.5±1.2 R_{\odot} . Using the distance derived from van Leeuven (2007) Hipparcos parallaxes, i.e. d=373±pc, we infer a photosphere angular size of 0.16 mas. The parameters are summarized in Table 1.

Using this set of stellar parameters and photometric measurements from the SIMBAD ¹ database, we tried to determine the relative flux of the circumstellar environment within the VLTI/AMBER spectral domain, i.e. the H and K bands. To determine the stellar flux in these bands we used Kurucz models reddened using the law of extinction from Cardelli et al. (1989). However, we found that the influence of the reddening in the near-infrared fluxes is negligible compared to the uncertainties on the stellar parameters and distance.

Finally we found that the emission in the H and K bands are both dominated by the circumstellar environment with a relative circumstellar flux (F_{disk}) of 71±7% and 79±5%, respectively.

3. Observations and data reduction process

HD 110432, was observed in January, February and March 2010 with the A0-K0-G1 and D0-H0-G1 VLTI/AMBER triplets of the 1.8m Auxiliary Telescopes array, ranging from 51 to 124m baselines (See Fig. 1). We used both low resolution (LR=30) and high resolution (HR=12000) measurements in the H (1.54-1.87 μ m) and K (1.94-2.37 μ m) bands with the help of the FINITO fringe tracker. With an apparent diameter of 0.83 ± 0.01 mas in the CHARM2 catalog from Richichi et al. (2005), HD 113752 was used to calibrate the visibility measurements (see Table 2). More details about the AMBER instrument can be found in Petrov et al. (2007).

Data were reduced using the VLTI/AMBER data reduction software, i.e., amdlib v3.0.3b1 (see Tatulli et al. 2007 and Chelli et al. 2009 for detailed information on the AMBER data reduction). We selected individual exposures with the standard selection criteria (Millour et al. 2007). We rejected the 80% of frames with the lowest S/N. For observations in LR mode we also rejected the frames with a piston larger than $10\mu m$, as well as frames with a flux ratio between the beams higher than three.

The interferometric observables (visibility, differential phase, and closure phase) were then averaged and calibrated. For this last step we used scripts described in Millour et al. (2007) that are now part of the standard amdlib package. The calibration process includes an estimation of the calibrators' size and their uncertainties from various catalogs, a determination of the transfer functions and their evolution during the whole night, and a computation of the calibrated visibilities and phases. The final errors on the measurements include uncertainties on the calibrators' diameter, the atmosphere transfer function fluctuations, and intrinsic errors on the measurements (Fig. 2).

¹ available at http://simbad.u-strasbg.fr/simbad/

O	bservatio	n	Project	ed baseline	Mode	DIT	Seeing	Calibrators
Date	Time	Triplet	L(m)	P.A. (°)		(s)	(")	(HD)
24/01/2010	07:32	A0-K0-G1	78.7/81.1/127.9	-163.2/-89.5/-125.7	HR-K-F-2.17	12	0.69	113752
26/01/2010	07:33	A0-K0-G1	78.5/81.8/127.8	-161.7/-87.4/-123.7	HR-K-F-2.17	12	0.60	113752
10/02/2010	07:33	A0-K0-G1	76.1/86.0/126.2	-151.5/-73.6/-109.7	HR-K-F-2.17	12	0.66	113752
10/02/2010	08:29	A0-K0-G1	73.2/88.3/123.5	-143.1/-62.4/-98.2	HR-K-F-2.06	12	0.84	113752
17/03/2010	07:30	D0-H0-G1	68.2/58.5/53.5	-31.8/98.9/24.1	LR-HK-F	0.05	0.36	113752
17/03/2010	07:41	D0-H0-G1	68.4/58.0/53.1	-29.8/101.5/25.5	LR-HK-F	0.05	0.50	113752
17/03/2010	08:15	D0-H0-G1	69.0/56.1/51.5	-23.1/109.6/30.0	LR-HK-F	0.05	0.57	113752
19/03/2010	05:23	A0-K0-G1	75.6/86.5/125.8	-149.8/-71.4/-107.4	LR-HK-F	0.05	0.41	113752
19/03/2010	06:00	A0-K0-G1	73.6/88.1/123.9	-144.0/-63.7/-99.5	LR-HK-F	0.05	0.37	113752
19/03/2010	06:34	A0-K0-G1	71.3/89.2/121.5	-138.7/-56.4/-92.0	LR-HK-F	0.05	1.30	113752
19/03/2010	07:08	A0-K0-G1	68.6/89.9/118.5	-133.4/-49.2/-84.4	LR-HK-F	0.05	0.90	113752

Table 2. Observations log of HD 110432

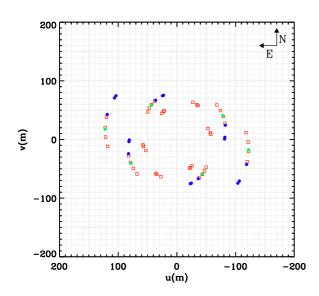


Fig. 1. (u,v) plane coverage for our VLTI/AMBER observations of HD 110432. LR observations are plotted as red squares, HR data as blue circles for Br γ , and green ones for the 2.06 μ m He I line.

4. Modeling the H and K band continuum

4.1. The LITpro software

To model the continuum visibility modulus and closure phases obtained from our VLTI/AMBER observations we used the LITpro² model-fitting software for optical/infrared interferometric data developed by the Jean-Marie Mariotti Center (JMMC) to analyze our data (Tallon et al. 2008). It is based on the Levenberg-Marquardt algorithm, which allows a fit to converge to the closest χ^2 local minimum from a set of initial values of the model parameters. It also includes tools for facilitating the search for the global minimum. LITpro calculates an error on the fitted parameters based on the χ^2 value at the minimum. It uses data error estimates based on the OI FITS format, which does not include error correlation estimates. Therefore, in some cases, LITpro can provide underestimated errors on the parameters.

4.2. Extension of HD110432 in the continuum

Even if the spatial resolution of the VLTI/AMBER instrument is about 4 mas, it is not necessary to fully resolve the target, i.e. to reach the first zero of the visibility function to estimate its size. It is always possible to use a partial resolution of the interferometer to estimate the size of the target with a model that fits the data and thus determines the angular size of targets smaller than 4 mas. See for instance the review of the interferometric observations of rapidly rotating stars by van Belle (2012). Thus, to estimate the disk extension in the near infrared, we model the central star as a uniform disk + an extended elliptical Gaussian distribution. This model then has four free parameters: the FWHM of the major axis of the Gaussian distribution (θ_{disk}), the relative environment continuum flux (F_{disk}), the flattening ratio of the major to the minor Gaussian distribution axis (f), and the position angle of the major axis of the disk measured eastward from the north (P.A).

Since we have VLTI/AMBER data in two different spectral domains, namely the H band between 1.54-1.87 μm and the K band within 1.94-2.37 μm , we tried to constrain both data sets separately. HD 110432 is a variable Be star, and the data used to estimate the circumstellar contribution to the total near-IR continuum flux is not contemporaneous to our interferometric measurements. Nevertheless, using the values of F_{disk} obtained in section 2, i.e. $71\pm7\%$ and $79\pm5\%$ in the H and K bands respectively, we can infer the disk dimension in the continuum.

The best LITpro models and the corresponding extensions are given in Table 3. We obtain a major Gaussian distribution axis of 0.92 mas, a flattening ratio of 1.56 in the H band that, assuming a flat disk, corresponds to $50 \pm 5^{\circ}$ with a reduced χ_r^2 of 4.4 and a P.A. of 22±5°. In the K band the disk appears to have similar properties: an angular size of 0.95 mas, a flattening of 1.62 corresponding to an inclination inclination angle of $52 \pm 5^{\circ}$ and a compatible P.A of $17 \pm 5^{\circ}$. These extensions are similar to the disk size in the near-IR continuum, i.e. 0.82±0.08 mas, obtained for γ Cas by Stee et al. (2012). Nevertheless, for γ Cas it corresponds to 1.9 D_{\star} and thus HD 110432 exhibits a disk size three times larger in the near-IR continuum than γ Cas. An intensity map in the K band is plotted in Fig. 3. The P.A. of $\sim 20^{\circ}$ is neither perpendicular nor parallel to the polarization measurement of 81° by Yudin (2001). The error bars on these disk measurements are mainly dominated by the uncertainties on the disk flux contribution in the H and K bands.

² LITpro software available at http://www.jmmc.fr/litpro

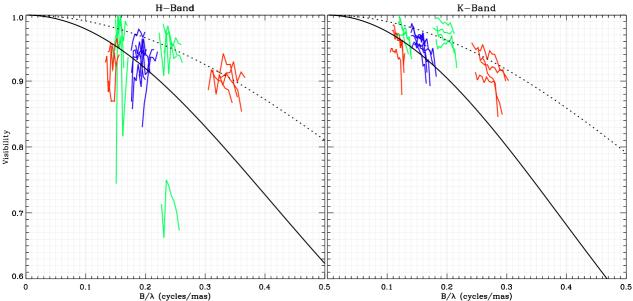


Fig. 2. Left. H band data from the VLTI/AMBER instrument for different baselines (blue, red and green lines) with a LITpro model over-ploted along the minor (dotted line) and major (plain line) disk axis. **Right.** Same kind of data but for the K band.

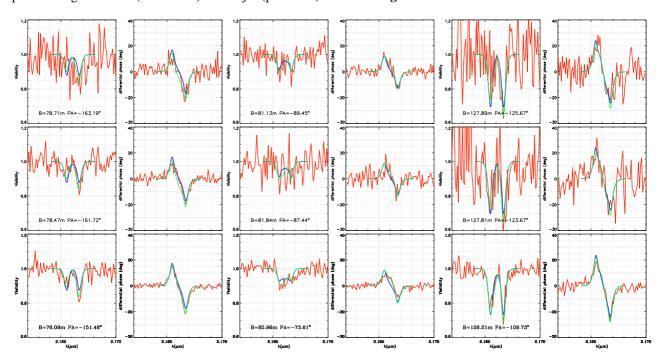


Fig. 4. HD 110432 differential visibility and phase within the Br γ line from our four VLTI/AMBER HR measurements (red line). Each row corresponds to one VLTI/AMBER measurement (3 different baselines). The visibility and phase of the best-fit kinematics model is overplotted in green.

5. Modeling the disk in Br γ and Hel emission lines

5.1. The kinematic model

To quantitatively constrain the velocity fields in the circumstellar environment of HD110432, we developed a simple two-dimensional kinematic model of a rotating and/or expanding equatorial disk. This model has already been used to successfully model classical Be stars (see Delaa et al. 2011; Meilland et al. 2011; Meilland et al. 2012) and is described in detail in Delaa et al. (2011). The model geometry is completely ad-hoc: the star is modeled as a uniform disk and the envelope emission in the emission line as an elliptical Gaussian distribution with a

given FWHM and a flattening due to a projection effect of the geometrically thin equatorial disk, i.e., f = 1/cos(i), where i is the star-disk system's inclination angle.

The emission maps are then combined with a twodimensional projected velocity map of a geometrically thin expanding and/or rotating equatorial disk. For each spectral channel in the line, an iso-velocity map projected along the line of sight is then calculated and multiplied by the whole emission map in the line.

The model parameters can be classified into three categories:

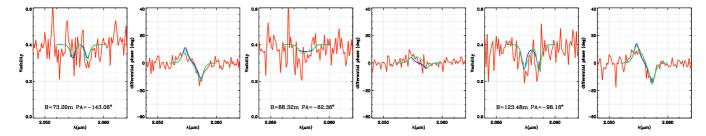


Fig. 5. HD 110432 differential visibility and phase within the He I line from our four VLTI/AMBER HR measurements (red line). The differential visibility is first plotted with the corresponding phase for 3 different baselines with B=73.20m, PA=-143.06°; B=88.32m, PA=-62.36°; and B=123.48m, PA=-98.16°. The visibility and phase of the best-fit kinematics model is overplotted in green.

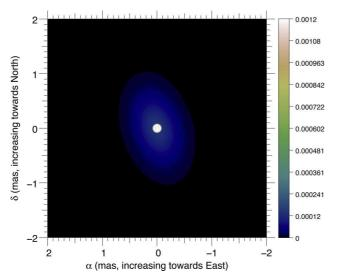


Fig. 3. LITpro model of HD 110432 Cas disk in the K band assuming a uniform central star with a surrounding Gaussian disk

- 1. The stellar parameters: stellar radius (R_{\star}) , distance (d), inclination angle (i), and disk major-axis position angle (PA).
- 2. The kinematic parameters: rotational velocity (V_{rot}) as measured from the stellar surface, expansion velocity at the photosphere (V_0), terminal velocity (V_∞), and exponents of the expansion (γ) and rotation (β) velocity laws.
- 3. The disk emission line parameters: disk FWHM in the line (a_1) and line equivalent width (EW).

Table 3. Parameters obtained with LITpro for HD 110432 assuming a 0.31 mas central star (see section 2).

Parameters	H band	K band
	$1.54\text{-}1.87\mu\mathrm{m}$	$1.94\text{-}2.37\mu\mathrm{m}$
$\theta_{\rm disk}$ (mas)	0.92 ± 0.05	0.95 ± 0.07
$\theta_{\rm disk} \left({\rm D}_{\star} \right)$	5.7	5.9
f	1.56 ± 0.05	1.62 ± 0.03
P.A.	22 ±5°	17 ±5°
Inclination (i)	50 °	52 °
F _{disk} (%)	71 ±7	79 ±5
χ_r^2	4.4	3.4

Notes. θ_{disk} is the FWHM of the major axis of the Gaussian distribution, F_{disk} the relative environment continuum flux, f the flattening ratio of the major to the minor Gaussian distribution axis, and P.A. the position angle of the major axis of the disk measured eastward from the north. The estimated inclination angle (i) is given assuming a very thin disk.

The star distance is taken from van Leeuwen (2007), and R_{\star} is derived from the fit of the SED. The nine other parameters are free.

If the disk is directly connected to the stellar surface, the rotational velocity (V_{rot}) should be equal to the stellar rotational velocity. However, in some cases, V_{rot} may exceed the stellar velocity if the star is not critically rotating and some additional momentum is transferred to the circumstellar matter. Finally, we considered in our modeling that V_{rot} is a free parameter with a higher maximum value equal to the critical velocity (V_c).

5.2. Model fitting and results

We have computed several hundred models to constrain the parameters, determined the uncertainties, and tried to detect any degeneracy or linked parameters. Owing to the large number of free-parameters, an automatic model-fitting method would have resulted in computing millions of models. Moreover, we clearly know each parameter's effect on the visibility and phase variations (see Meilland et al. 2012). Consequently, we decided to perform the fit manually. We could exclude models with significant expansion velocity of more than a few km s⁻¹. Consequently, we decided to set the expansion velocities to zero. We then tried to constrain the seven remaining parameters (i, PA, V_{rot} , β , a_{c} , a_{l} , and EW). To reduce the number of computed models, we started with a qualitative estimation of the parameters from our interferometric data (especially for PA, i, a_c , a_l , and EW_l) and explored the parameter space with decreasing steps to converge to a χ^2 minimum. To check for other minima, we also explored the full range of possible parameters space but with larger steps.

The parameter values for the best-fit model are presented in Table 4. The corresponding differential visibilities and phases are overplotted in Figs. 4 and 5. For this model, we obtained a reduced χ^2 of 2.0. The overall morphology and amplitude of the lines' profile and differential visibilities and phases are roughly fitted. Nevertheless, such a simple axisymmetric model cannot reproduce the asymmetries of the spectro-interferometric data, and this issue will be discussed in more detail in Section 6.3.

6. Discussion

6.1. The central star

We obtain the same inclination angle i.e. $i=55 \pm 5^{\circ}$, similar to the one determined from the continuum fit in the previous section and a P.A. of $45 \pm 10^{\circ}$, larger than the P.A obtained in the H and K bands ($\sim 20 \pm 5^{\circ}$). This is more than the value found for γ Cas (about 42° , Stee et al. 2012), and is consistent with the

Table 4. Parameters values for the best-fit axisymetric-kinematic model.

Param.	Value	Remarks			
Global geometric parameters					
R_{\star}	$6.5~\mathrm{R}_\odot$				
d	373 pc	From von Leeuween (2007)			
i	$55 \pm 5^{\circ}$				
PA	$45 \pm 10^{\circ}$	Inconsistent with Polar.			
Global kinematic parameters					
$V_{ m rot}$	$450 \pm 50 \mathrm{km s^{-1}}$	See discussion			
β	0.5 ± 0.05	Keplerian rotation			
	Brγ disk geometry				
$a_{\mathrm{Br}\gamma}$	$10.2 \pm 0.5 D_{\star}$	$= 1.64 \pm 0.08$ mas			
EW_{Bry}	10±0.5 Å				
He i disk geometry					
a_{HeI}	$7.8 \pm 1.0 \; D_{\star}$	$= 1.25 \pm 0.16$ mas			
$EW_{ m HeI}$	8.±1.0 Å				

inference from optical Fe II emission profiles by Smith & Balona (2006) that the inclination should be greater than the γ Cas value. It is also consistent with the value of $68^{o} \pm 5^{o}$ obtained from the evolutionary tracks by Ekström et al. (2012).

The disk P.A. is neither perpendicular nor parallel to the polarization measurement of 81° by Yudin (2001). We obtain a rotational velocity of $450\pm50~{\rm km\,s^{-1}}$. Assuming that $V_{\rm rot}$, the velocity at the base of the disk is the stellar rotational velocity, we obtain a V sin i of $368\pm43~{\rm km.s^{-1}}$. This is higher than the value determined by Slettebak (1982), i.e. $V\sin i \simeq 300~{\rm km\,s^{-1}}$, and Ballereau et al. (1995), i.e. $V\sin i \simeq 318{\rm km\,s^{-1}}$, but compatible with $V\sin i = 400\pm30~{\rm km\,s^{-1}}$ determined by Chauville et al. (2001) from model fitting of the HeI 4471 and MgII 4481 lines, duly corrected for the veiling effect and considering wavelength-dependent limb darkening inside the spectral lines.

As already noted in Sect. 2, Zorec et al. (2005) estimate that the stellar mass is $M/M_{\odot}=9.6$. Consequently, this gives a critical velocity for the star of $V_{\rm c}=487\pm32~{\rm km\,s^{-1}}$. With this value, an inclination angle of 55 ± 5^{o} , and Chauville et al.(2005) V sin i of $400\pm30{\rm km\,s^{-1}}$, we obtain $V_{\rm rot}/V_{\rm c}=1.00\pm0.2$. Consequently we can conclude that HD 110432 is rotating very close to its breakup velocity, like almost all interferometrically observed Be stars.

6.2. The disk kinematics and extension

The disk is rotating following a Keplerian rotation, as is now clearly established for Be stars (Meilland et al. 2007; Meilland et al. 2012). Since this is the first interferometric observation of HD 110432, it is difficult to compare the geometry obtained. However, we can compare disk radii in the Bry with the measurements obtained in a survey of eight Be stars by Meilland et al. (2012). Using the same equipment and reduction algorithms we found that in Bry flux at least the disk size of HD 110432 is larger to those of α Col (5.5 ± 0.3 R_{\star}) and α Ara (5.8 ± 0.5 R_{\star}). Following Meilland et al. (2012), we note that α Col is a B7IV star with a T_{eff} of 12963 ± 203 K and α Ara a B3IV star with a T_{eff} of 18044 ± 312 K. Since both are considerably cooler than HD 110432, conditions other than only the stellar effective temperature do influence the disk size.

We recall that the total emitted flux in the $Br\gamma$ line has two components. One of them is due to the photospheric absorption of the star that underlies the circumstellar disk or envelope. The other component corresponds to the emission produced in the circumstellar environment.

For this simple model, we can write the expression of the modulus of the visibility in the Bry line as

$$V_{\text{Bry}} = \frac{V_{\star \text{Bry}} F_{\star \text{Bry}} + V_{\text{envBry}} F_{\text{envBry}}}{F_{\text{tot}}},\tag{1}$$

where $V_{\star \rm Bry}$ and $F_{\star \rm Bry}$ represent the visibility and the flux of the photospheric Bry absorption respectively, while $V_{\rm envBry}$ and $F_{\rm envBry}$ are the visibility and the flux emitted by the envelope in the Bry line. The $F_{\rm tot}$ flux is simply

$$F_{\text{tot}} = F_{\star \text{Br}\gamma} + F_{\text{envBr}\gamma}.\tag{2}$$

The quantity of interest in our analysis of the emitting region (V_{envBry}) can then be written by using Eq.1 and Eq.2:

$$V_{\text{envBr}\gamma} = \frac{V_{\text{Br}\gamma} - V_{\star \text{Br}\gamma} \frac{F_{\star \text{Br}\gamma}}{F_{\text{tot}}}}{1 - \frac{F_{\star \text{Br}\gamma}}{F}}.$$
 (3)

Thus, changing the effective temperature will change the ratio $\frac{F_{\star Bry}}{F_{tot}}$ in a nontrivial way since it may increase $F_{\star Bry}$ but also change the value of F_{envBry} . This is because modifying T_{eff} will also change the source function of the disk emitting region. The same argument applies to the formation of He I line and nearby continuum emission.

From this paper and the cited work, the disk size does not seem to be correlated with the stellar spectral type. We also measured the disk size within the He I emission line at 2.05 μ m, which seems to be smaller compared to the Bry line, i.e. 7.8 vs 10.2 D_⋆. To our knowledge, the only other Be star with a disk measurement in the He I 2.05 μ m emission line was the binary Be star δ Sco with a disk extension of 4.5 \pm 0.5 D_{*} (Meilland et al. 2011), thus smaller than our measurement by a factor 1.7. In the Bry, Meilland et al. (2011) find a FWHM of $5.5 \pm 1D_{\star}$, again 1.8 times smaller than the one we measured for HD110432. The difference may originate from the youth of δ Scorpii disk, which started to form in 2000 and which was still growing in 2010 according to the same authors. Note that Meilland et al. (2011) were able to measure the disk of δ Sco in the Bry line out to the inferred disk truncation radius, i.e. ~ 2.24 mas or 4.2 R_{*} at periastron. But this truncation radius is impossible to determine for HD 110432 since the mass and the separation of the system components (assuming the star is a binary) are unknown.

In a recent paper, Touhami et al. (2011) have estimated the near-infrared continuum emission from the circumstellar gas disk of Be stars using a radiative transfer code for a parametrized version of the viscous decretion disk model. They were able to predict the half-maximum emission radius along the major axis of the projected disk in the H and K bands. For HD 110432 they obtain a color excess $E^*(V^*-18\mu m)$ of 2.5 which corresponds to a disk density of $\sim 3.1~10^{-11}~\rm g~cm^{-3}$ from their Fig. 1. Using their Fig. 2 and Table 1, it translates into a disk HWHM radius of ~ 1.41 -1.58 R_* so smaller than our $\sim 5.8~R_*$. To obtain a similar disk size, it seems from their Table, that the disk density is certainly higher, i.e. $\sim 1.0~10^{-11}~\rm g~cm^{-3}$. On the other hand, many effects may explain this discrepancy:

- A larger disk inclination and a density of $\sim 8.1 \ 10^{-11} \ g \ cm^{-3}$. The estimated radius by Touhami et al. (2011) becomes 3.13 R₊.
- The contamination of the interferometric visibilities from the incoherent light of a possible companion close enough to influence our signal at the time of the VLTI observations. In

that case, a correction of the visibilities from this contamination is necessary before solving for the angular diameter of the disk. That would considerably lower the fitting value of angular size. Although Mason et al. (1997) did not detect a companion through speckle, neither do we, and the system is suspected to be a high mass X-ray binary.

- Variability: our interferometric measurements were taken at the beginning of 2010, whereas the AKARI IR excesses originated before 2010.
- The value for the density exponent adopted in the model (n=3) by Touhami et al. (2011). This assumption could be argued to justify the higher disk size. In fact, the IR excess and the disk size are highly sensitive to this parameter.
- The HWHM used in their model is the image disk radius, which could be slightly different from the disk radius obtained from a Gaussian elliptical disk.
- A higher density than what the model predicts, which may be a clue to a new outburst episode. This could be verified by looking for variabilities in Hα EW, but unfortunately we were not able to find any Hα spectra before 2010.

6.3. Disk inhomogeneities

We see from Fig 4 and Fig 5 that the differential phases for these two lines are, first, represented well by our very simple kinematical model, and second that they exhibit the typical "S" shape of a rotating disk. The amplitude of this "S" shape is $\sim 10 - 15^{\circ}$, which is very similar to the differential phases obtained by Carciofi et al. (2009) for the Be star ζ Tau, and for δ Sco by Meilland et al. (2011). Our differential phases exhibit a very asymmetrical "S" shape with a smaller amplitude in the blue part of the "S" curve with respect to the central line wavelength. This was also the case for ζ Tau. This was clear evidence for a one-armed spiral structure in the ζ Tau disk, which may also be the case for HD 110432. Moreover, our visibilities across the Br γ line are asymmetrical, with a red wing of the visibility systematically smaller than the blue wing. The line profiles are also clearly asymmetrical, with Bry and He I line profiles showing a V/R < 1 even if the S/N and spectral resolution for He I are not high enough to clearly believe this line asymmetry (See Fig. 6). Our simple symmetrical "toy" model is not able to reproduce the V/R of the observed profiles as seen from Fig. 6.

Thus, HD 110432 circumstellar disk is globally rotating, with a larger volume and brighter region responsible for the red part of the line, i.e. flowing away from us, and a smaller (more compact), fainter, or more absorbed region in the blue part of the line, i.e. rotating in our direction. These emitting regions are also responsible for the Bry line profiles with V/R < 1. Moreover, since the differential phase is asymmetrical, it means that the photocenter of the emitting regions is asymmetric with respect to the central star (or the rotational axis).

To account for these asymmetries, we tested two different types of asymmetric models. In the first one the line emission is modeled by an asymmetric gaussian disk :

$$I_l(r,\theta) = e^{-\frac{r^2}{2\sigma^2(\theta)}} \quad \text{with } \sigma(\theta) = \sigma_0(1 + A\cos(\theta - \theta_0))$$
 (4)

In this model the Gaussian width, given by σ , depends on the azimuth θ . The reference for the azimuth $(\theta=0^{\circ})$ is the projected polar axis of the star. The parameters A and θ_0 set the amplitude and orientation of the asymmetry, respectively.

In the second type of asymmetric model, we try to roughly reproduce the one-arm oscillation model presented in Okazaki (1997). Thus, we consider an antisymmetric spiral-like intensity distribution given by

$$I_{l}(r,\theta) = e^{(-\frac{r^{2}}{2\sigma^{2}})} (1 + A\cos(\theta - \theta_{0} - \pi r/T))$$
 (5)

where A is the amplitude of the spiral perturbation of the Gaussian distribution, and T the spiral period.

Examples of both intensity distributions are shown in Figure 7. As for the axi-symmetric model, the intensity distribution is then rotated on the skyplane and flattened, taking the inclination angle of the object into account. The use of these models significantly improve the fit of the data. The χ_r^2 obtained for the best-fit asymmetric Gaussian disk and the antisymmetric spiral are 1.4 and 1.6, respectively, compared to 2 for the symmetrical model (see section 5). For both types of models, the best-fit model was obtained without modifying the stellar and kinematic parameters from Table 4 and with only minor changes in terms of the FWHM of the intensity distribution and/or equivalent width of the emission line. The corresponding parameters values for these models, namely A, θ_0 , and T, are presented in Table 5.

The two additional parameters for the asymmetric Gaussian disk, i.e. A and θ_0 are well constrained. The asymmetry is quite large, i.e. the largest disk extension is about 1.7 times the smallest one and the over intensity is orientated close to the projected minor axis, and mainly to the south-east. In the case of the antisymmetric spiral model, we could not obtain asymmetric visibility variations for a period of the spiral arms of less than T=20 R_{\star} . Actually, for shorter periods, the asymmetries introduced in the model by the spiral averaged themselves out, considering that the disk FWHM in the emission lines are on the order of 4-5 R_{\star} . Nevertheless, for longer periods, we were still able to constrain the two other parameters for this model. As for the asymmetric Gaussian disk model, we obtain an asymmetry that is roughly oriented in the south-east.

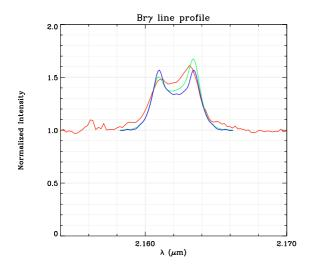
Finally, the better agreement of the asymmetric Gaussian disk with the interferometric data is mostly because this model is able to produce stronger asymmetries in the visibility with almost symmetric S-shaped phases. Moreover, this model also reproduces the visibility and phases observed along the polar orientation better. Nevertheless, the quantity and quality of our data are not sufficient to fully constrain the intensity distribution in the emission lines.

Regarding the possibility of a companion, we have no evidence of binarity from our interferometric measurements, neither from a modulation of the visibility modulus as a function of time or spatial frequency, nor from a phase modulation of the fringes. The question of an unseen companion orbiting HD 110432 becomes an issue when studying the origin of its hard X-ray flux, if indeed the X-rays are formed somehow from infall in the form of gas stream or blobs originating in the Be star.

7. Conclusion

Using standard long baseline optical interferometric techniques, we have reported on the size and orientation of the disk of the first " γ Cas X-ray analog" system other than the prototype γ Cas itself. We obtained a disk FWHM of 10.1 D_{*} in the Br γ and 7.7 D_{*} in the He I lines.

We have clearly detected an asymmetry in the disk in both the Bry and He I lines which is to our knowledge the first time that an asymmetry is detected on such a small spatial scale within



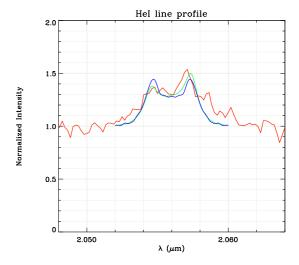


Fig. 6. Bry (Right) and **He I** lines from our VLTI/AMBER observations (red line) with our symmetrical line profile fit (blue line) and our asymmetrical model (green line).

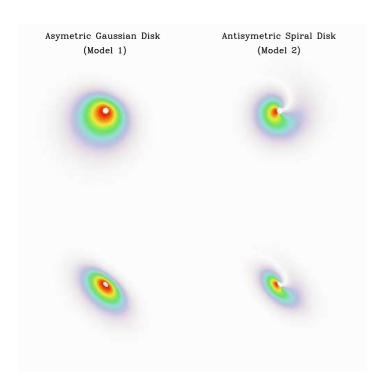


Fig. 7. Examples of pole-on (Upper figures) and projected onto the sky (Lower figures) intensity distributions for the two asymmetric classes of models tested in this paper. The central white circle represents the position of the central star.

the He I emission line. As a whole, the viscous disk model seems to be a possible scheme to match the inhomogeneities detected in HD 110432 disk since it produces non symmetrical, spectrally resolved visibilities and phases, as measured by Carciofi et al. (2009). Nevertheless, the pursuit of possible disk inhomogeneities requires a more dedicated set of observations, as done by Carciofi et al. (2009) for ζ Tau.

The disk is in Keplerian rotation and is in contact with the central star, as for γ Cas. If HD 110432 has a magnetosphere, it must be very small, i.e. smaller than the size of classical T-Tauri magne-

Table 5. Parameters values for the best-fit **asymmetric** kinematic model.

Parameters	Model 1 Model 2					
]	Brγ disk geometry					
$a_{ m Br\gamma}$	9.8±0.2D _★	$10.2 \pm 0.2 D_{\star}$				
$EW_{ m Br\gamma}$	$9.5 \pm 0.5 \text{Å}$	$10 \pm 0.5 \text{Å}$				
.]	He i disk geometry					
$a_{ m HeI}$	$7.4\pm0.5~{\rm D_{\star}}$	$7.6 \pm 0.5 \; D_{\star}$				
$EW_{ m HeI}$	8.±1.0 Å	8.±1.0 Å				
	Asymmetry					
A	0.25 ± 0.05	0.55 ± 0.1				
θ_0	165 ± 5^{o}	225 ± 10^{o}				
T	-	≥20				

to spheres that lie between 3 R_{\star} and 7 R_{\star} (Getman et al. 2008) and probably smaller than 1 R_{\star} , in order to have undetectable effects on our interferometric measurements.

The disk's major-axis position angle (PA) of HD 110432 is 45° from the kinematics fit or 20° from the continuum disk emission fit, but in both cases is neither aligned nor perpendicular to the polarization measurements. Finally the disk size seems to be independent of the stellar parameters, as already found for classical Be stars by Meilland et al. (2012).

We concluded that HD 110432 is a near critical rotator characterized by V_{rot}/V_c =1.00±0.2.

Acknowledgements. This work has benefited from funding from the French Centre National de la Recherche Scientifique (CNRS) through the Institut National des Sciences de l'Univers (INSU) and its Programmes Nationaux (ASHRA, PNPS). This research made use of SIMBAD and VIZIER databases, operated at the CDS, Strasbourg, France. We thank Yamina Touhami for an interesting discussion about the continuum disk size and the referee for his extensive and extremely helpful criticisms of the original manuscript.

References

Ashok, N.M., Bhatt, H.C., Kulkarni, P.V. et al. 1984, MNRAS, 211, 471 Ballereau, D., Chauville, J. & Zorec, J. 1995, A&AS, 111, 457 Carciofi, A.C., Miroshnichenko A.S., Kusakin A. et al. 2006, ApJ, 652, 1617 Carciofi, A.C., Okazaki, A.T., le Bouquin, J.-B. et al. 2009, A&A, 504, 915

Cardelli, J. A., Clayton G. C., & Mathis J. S. 1989, ApJ, 345, 245

Chauville, J., Zorec, J., Ballereau, D. et al. 2001, A&A, 378, 861

Chelli, A., Utrera, I.H., Duvert, G. 2009, A&A, 502, 705

Delaa, O., Stee, Ph., Meilland, A. et al. 2011, A&A, 529, A163

Feinstein, A., & Marraco, H. G. 1979, AJ, 84, 1713

Frémat, Y., Zorec, J., Hubert, A.-M. et al. 2005, A&A, 440, 305

Getman, K.V., Feigelson, E.D., Micela, G. et al. 2008, ApJ, 688, 437

Harmanec, P. 1983, HvaOB, 7, 55

Henry, G. W., & Smith M.A. 2012, ApJ, submitted

Jones, C.E., Sigut, T.A.A., & Marlborough, J.M. 2004, MNRAS, 352, 841

Kanaan, S., Meilland, A., Stee, Ph. et al. 2008, A&A 486, 785

Kurucz, R. L. 1979, ApJS, 40, 1

Lopes de Oliveira, R., Motch, C., Smith, M.A. et al. 2007, A&A, 474, 983

Mason, B.D., ten Brummelaar, T., Gies, D.R. et al. 1997, AJ, 114, 2112

Meilland, A., Stee, Ph., Vannier, M. et al. 2007, A&A, 464, 59

Meilland A., Delaa O., Stee Ph., et al. 2011, A&A, 532, 80

Meilland, A., Millour, F., Kanaan, S. et al. 2012, A&A, 538, A110

Meyer D.M., & Savage B. D. 1981, ApJ, 248, 545

Millar, C.E. & Marlborough, J.M. 1999a, ApJ, 516, 276

Millar, C.E. & Marlborough, J.M. 1999b, ApJ, 526, 400

Millar, C.E., Sigut, T.A.A. & Marlborough, J.M. 2000, MNRAS, 312, 465

Millour F., Petrov R.G., Chesneau O. et al., 2007, A&A, 464, 107

Millour F., Meilland A., Chesneau O. et al. 2011, A&A, 526, 107

Moujtahid, A., Zorec, J., Hubert, A.-M. et al. 1998, A&AS, 129, 289 Petrov, R.G. et al., 2007, A&A, 464, 1

Rachford, B. L., Snow, T. P., et al. 2001, ApJ, 555, 839

Robbe-Dubois S., Lagarde S., Petrov R.G. et al., A&A, 464, 13

Richichi, A.; Percheron, I. & Khristoforova, M.; A&A, 2005, 431, 773

Schaller, G., Schaerer, D., Meynet, G. et al. 1992, A&AS, 96, 269

Sigut, T.A.A., McGill, M.A. & Jones, C.A. 2009, ApJ, 699, 1973

Smith M.A. & Balona L. 2006, ApJ, 640, 491

Smith, M.A., Lopes de Oliveira, R., & Motch, C. 2012, ApJ, submitted

Smith, M.A. & Robinson 2003, Interplay of Periodic, Cyclic, & Stochastic Variability in Selected Areas of the H-R Diagram, ed. C. Sterken, ASP Conf. Ser., 292, 263

Slettebak, A. 1982, ApJS, 50, 55

Stee, Ph, Delaa, O., Monnier, J.D. et al. 2012, A&A, 545, A59

Tatulli E., Millour F., Chelli A et al. 2007, 464, 29

Torrejón, J. M., Schulz, N. S., & Nowak, M. A. 2012, ApJ, submitted

Touhami, Y., Gies, D.R. & Schaefer G.H. 2011, ApJ, 729, 17

van Belle, G. T. 2012, A&AR, 20, 51

van Leeuwen F. 2007, Astrophysics and Space Science Library, volume 350, Hipparcos the new reduction of the raw data (Springer)

Waters, L.B.F.M., Coté, J. & Lamers, H.J.G.L.M. 1987, A&A, 185, 206

White, N.E., Swank, J.H., Holt, S.S. et al. 1982, ApJ, 263, 277

Yudin, R.V. 2001, A&A, 368, 912

Zorec, J., Frémat, Y., Cidale, L. 2005, A&A, 441, 235