Modeling Wave Dark Matter in Dwarf Spheroidal Galaxies

Hubert L. Bray^{*}, Alan R. Parry[†]

October 25, 2021

Abstract

This paper studies a model of dark matter called wave dark matter (also known as scalar field dark matter and boson stars) which has recently also been motivated by a new geometric perspective by Bray [9]. Wave dark matter describes dark matter as a scalar field which satisfies the Einstein-Klein-Gordon equations. These equations rely on a fundamental constant Υ (also known as the "mass term" of the Klein-Gordon equation). In this work, we compare the wave dark matter model to observations to obtain a working value of Υ .

Specifically, we compare the mass profiles of spherically symmetric static states of wave dark matter to the Burkert mass profiles that have been shown by Salucci et al. [31] to predict well the velocity dispersion profiles of the eight classical dwarf spheroidal galaxies. We show that a reasonable working value for the fundamental constant in the wave dark matter model is $\Upsilon = 50 \text{ yr}^{-1}$. We also show that under precise assumptions the value of Υ can be bounded above by 1000 yr⁻¹.

1 Introduction

Ever since the first postulation of dark matter in the 1930's by Zwicky [40], much evidence for the existence of dark matter has accumulated including the unexpected behavior in the rotation curves of spiral galaxies [2,8], the velocity dispersion profiles of dwarf spheroidal galaxies [31,37–39], and gravitational lensing [13]. These and other observations support the idea that most of the matter in the universe is not baryonic, but is, in fact, some form of exotic dark matter and that almost all astronomical objects from the galactic scale and up contain a significant amount of this dark matter. Describing this dark matter is currently one of the biggest open problems in astrophysics [5–7, 17, 27, 30, 36].

In the last two decades, there has been substantial progress on describing the distribution of dark matter on the galactic scale. Navarro, Frenk, and White's popular model [26], which resulted from detailed N-body simulations, has been shown to agree well with observations outside the centers of galaxies [18, 38]. However, the Navarro-Frenk-White dark matter energy density profile also exhibits an infinite cusp at the origin, while observations favor a bounded value of the dark matter energy density at the centers of galaxies [14, 15]. This has prompted many astrophysicists to employ a cored profile, such as the Burkert profile [11], which "cores"

^{*}Mathematics and Physics Departments, Duke University, Box 90320, Durham, NC 27708, USA, bray@math.duke.edu

[†]Mathematics Department, Duke University, Box 90320, Durham, NC 27708, USA, alrparry@math.duke.edu

out the infinite cusp, to model the dark matter energy density in a galaxy. Resolving this "core-cusp problem" remains an important open problem in the study of dark matter.

One possible solution to this problem, and potentially other astrophysical problems, is the introduction of a new model for dark matter. Recently, Bray has geometrically motivated the study of a scalar field satisfying the Einstein-Klein-Gordon equations as a viable dark matter candidate via constructing axioms for general relativity [9]. The idea of using a scalar field to describe dark matter is not new. In fact, such a model has been seriously considered as a candidate for dark matter for more than two decades and has been shown to be in agreement with many cosmological observations [1, 3, 4, 9, 16, 19, 22-25, 32-35]. In most of these settings, these scalar fields are considered from a quantum mechanical motivation for the same Einstein-Klein-Gordon equations and go by the name scalar field dark matter or boson stars. However, due to the fact that the Klein-Gordon equation is a wave-type partial differential equation, we prefer the name *wave dark matter*. In this paper, we begin to test wave dark matter against observations at the galactic level. In particular, we seek a working estimate of the fundamental constant in the wave dark matter model, Υ , to be used in future comparisons to data. To do so, we will compare the simplest model defined by wave dark matter to models of dark matter that are already known to fit observations well.

Salucci et al. recently used the Burkert profile to model the dark matter energy density profiles of the eight classical dwarf spheroidal galaxies orbiting the Milky Way. They found excellent agreement between the observed velocity dispersion profiles of these galaxies and those velocity dispersion profiles predicted by the Burkert profile [31]. This can be seen in Figure 1, which we have reproduced exactly as it appears in the paper by Salucci et al. In what follows, we will show that a value of $\Upsilon = 50 \text{ yr}^{-1}$ produces wave dark matter mass models that are qualitatively similar to the Burkert mass models found by Salucci et al. We will also show that under precise assumptions, comparisons to these Burkert profiles can be used to bound the value of Υ above by 1000 yr⁻¹.

2 Burkert Mass Profiles

The Burkert energy density profile models the energy density of a spherically symmetric dark matter halo using the function

$$\mu_B(r) = \frac{\rho_0 r_c^3}{(r+r_c)(r^2+r_c^2)} \tag{1}$$

where ρ_0 is the central density and r_c is the core radius. Integrating this function over the ball of radius r with respect to the standard spherical volume form yields the Burkert mass profile as follows.

$$M_B(r) = \int_{B_r(0)} \mu_B(s) \, dV_{\mathbb{R}^3}$$
$$= 4\pi \int_0^r s^2 \mu_B(s) \, ds$$

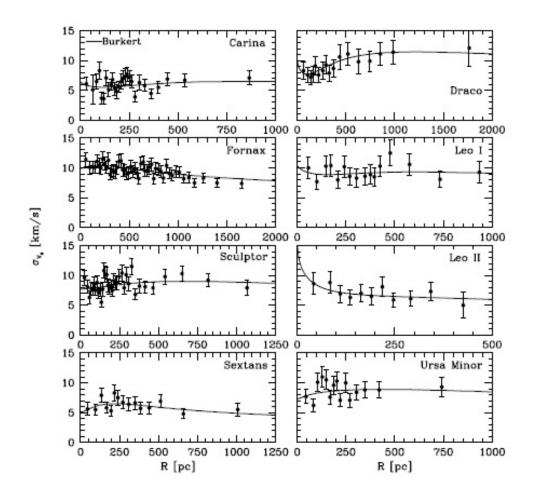


Figure 1: Observed velocity dispersion profiles of the eight classical dwarf spheroidal galaxies are denoted by the points on each plot with its associated error bars. The solid lines overlayed on these profiles are the best fit velocity dispersion profiles predicted by the Burkert mass profile. This figure is directly reproduced from the paper by Salucci et al. [31] and the reader is referred to their paper for a complete description of how these models were computed.

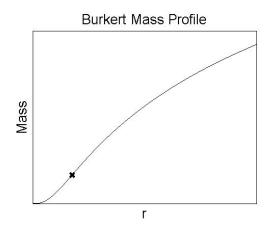


Figure 2: Plot of a Burkert mass profile. The inflection point is marked with an \times .

$$= 4\pi \int_{0}^{r} \frac{s^{2} \rho_{0} r_{c}^{3}}{(s+r_{c})(s^{2}+r_{c}^{2})} ds$$

$$M_{B}(r) = 2\pi \rho_{0} r_{c}^{3} \left(\ln \left(\frac{r+r_{c}}{r_{c}} \right) + \frac{1}{2} \ln \left(\frac{r^{2}+r_{c}^{2}}{r_{c}^{2}} \right) - \arctan \left(\frac{r}{r_{c}} \right) \right)$$
(2)

A generic plot of a Burkert mass profile, $M_B(r)$, defined to be the dark matter mass in the ball of radius r, is shown in Figure 2. We make a few remarks about the behavior of this mass function.

Note that the behavior of the graph changes concavity at the inflection point $r = r_{ip}$, which we have marked on the plot in Figure 2 with an \times . Recalling from equation (2) the fact that $M_B(r)$ is the integral over the interval [0, r] of the function $4\pi r^2 \mu_B(r)$, we can compute this inflection point as follows.

$$M'_B(r) = 4\pi r^2 \mu_B(r) = \frac{4\pi \rho_0 r_c^3 r^2}{(r+r_c)(r^2+r_c^2)}$$
(3)

Differentiating again yields

$$M_B''(r) = \frac{-4\pi\rho_0 r_c^3 (r^4 - r^2 r_c^2 - 2r r_c^3)}{(r + r_c)^2 (r^2 + r_c^2)^2},\tag{4}$$

which has two complex zeros and two real zeros. The two real zeros are r = 0 and

$$r_{ip} = \left(\frac{3 + (27 + 3\sqrt{78})^{2/3}}{3(27 + 3\sqrt{78})^{1/3}}\right) r_c \approx 1.52r_c,\tag{5}$$

the latter being the inflection point of the mass model.

For $r \gg r_{ip}$, the plot grows logarithmically due to the fact that the arctan term in equation (2) approaches a constant value as $r \to \infty$. To describe the behavior when $r \ll r_{ip}$, we note that the Taylor expansion of $M_B(r)$ centered at r = 0 is as follows,

$$M_B(r) = \frac{4}{3}\pi\rho_0 r^3 + O(r^4).$$
 (6)

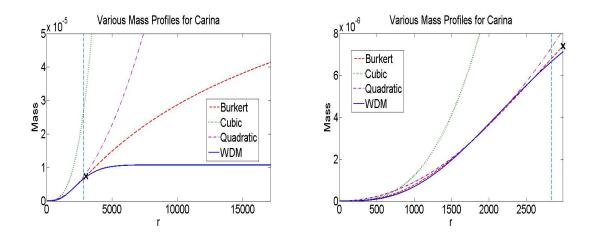


Figure 3: Left: Plot of the Burkert mass profile for the Carina galaxy found by Salucci et al. [31] along with a mass plot of a wave dark matter static ground state, the cubic function which is the leading term of the Taylor expansion of the Burkert mass profile, and the quadratic power function $\frac{M_B(r_c)}{r_c^2}r^2$ where r_c is the core radius of the Carina galaxy. The \times marks the location of the inflection point of the Burkert mass profile, while the vertical line denotes the location of the outermost data point for the Carina galaxy and is presented for reference purposes only. Right: Closeup of the plot on the left over the r interval $[0, r_{ip}]$.

Thus for $r \ll r_{ip}$, $M_B(r)$ is dominated by an r^3 term making the initial behavior cubic.

In fact, several other models for dark matter mass profiles have similar initial behavior to the Burkert profile including a quadratic mass profile (which is not physical and is only included for the sake of comparisons) and wave dark matter mass profiles. In Figure 3, we have collected several mass models that have similar behavior inside $r = r_{ip}$ to the Burkert mass profile computed by Salucci et al. for the Carina galaxy [31]. While these models have similar behavior inside $r = r_{ip}$, they are very different outside $r = r_{ip}$.

We have computed the inflection points of each of the Burkert mass profiles computed by Salucci et al. for the eight classical dwarf spheroidal galaxies [31] and have marked these points on a plot of each Burkert mass profile in Figure 4. We have constrained the viewing window of each plot to the range of data points collected. That is, we plot the Burkert mass profiles on the interval $[0, r_{last}]$, where r_{last} is the radius of the outermost data point given by Walker et al. [38, 39] for the observed velocity dispersion profiles. We have presented them in order from greatest to least according to the ratio of r_{last}/r_{ip} .

In Table 1, we have collected the defining parameters, ρ_0 and r_c , computed by Salucci et al. for the Burkert mass profiles which best predict the velocity dispersion profiles of each galaxy [31]. We have also collected the outermost data point, r_{last} , of these velocity dispersion profiles [38,39], as well as our computations of the inflection point, r_{ip} , and the ratio r_{last}/r_{ip} for each of the classical dwarf spheroidal galaxies. All quantities have been converted to geometrized units (the universal gravitational constant and the speed of light set to one) of (light)years for mass, length, and time.

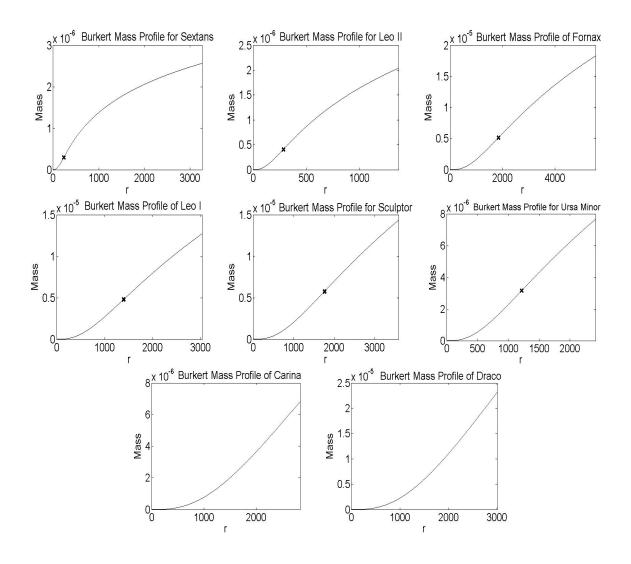


Figure 4: Plots of the Burkert mass profiles computed by Salucci et al. of the eight classical dwarf spheroidal galaxies within the range of observable data. The inflection point is marked on each plot by an \times . Carina and Draco have no inflection point marked because the inflection point for their Burkert mass profiles occurs outside the range of observable data.

Modeling Wave Dark Matter in dSph Galaxies

Galaxy Name	$\rho_0 ({\rm yr}^{-2})$	r_c (yr)	r_{last} (yr)	r_{ip} (yr)	r_{last}/r_{ip}
Sextans	2.47×10^{-14}	$1.53 imes 10^2$	$3.26 imes 10^3$	$2.32 imes 10^2$	14.05
Leo II	1.83×10^{-14}	1.88×10^2	$1.37 imes 10^3$	2.86×10^2	4.80
Fornax	8.57×10^{-16}	$1.21 imes 10^3$	$5.54 imes 10^3$	$1.84 imes 10^3$	3.01
Leo I	1.83×10^{-15}	$9.19 imes 10^2$	3.03×10^3	1.40×10^3	2.17
Sculptor	1.10×10^{-15}	$1.16 imes 10^3$	3.59×10^3	$1.76 imes 10^3$	2.04
Ursa Minor	1.83×10^{-15}	8.01×10^2	2.41×10^3	1.22×10^3	1.98
Carina	2.90×10^{-16}	$1.97 imes 10^3$	2.84×10^3	2.99×10^3	0.95
Draco	8.19×10^{-16}	2.11×10^3	3.00×10^3	3.20×10^3	0.94

Table 1: Burkert mass profile data for the eight classical dwarf spheroidal galaxies converted to units of years for mass, length, and time. The parameters ρ_0 and r_c are those found by Salucci et al. for the best fit Burkert profiles [31], and r_{last} is the radius of the outermost data point given by Walker et al. [38, 39]. Also included is the value of the inflection point, r_{ip} , of the Burkert mass profile for each galaxy and the ratio of r_{last} to r_{ip} .

3 Static States of Wave Dark Matter

Now that we have presented mass profiles which model actual data well, we need to describe the wave dark matter models we will use to make our comparison. In the following, we present only the basic background information required to understand the model we use and refer the reader to [9,10] for more discussion on its motivation and successes thus far.

Let (N, g) be a spacetime whose metric has signature (- + ++). Let $f : N \to \mathbb{C}$ be a smooth complex-valued scalar field defined on the spacetime. Finally, let f and g satisfy the Einstein-Klein-Gordon equations,

$$G = 8\pi\mu_0 \left(\frac{df \otimes d\bar{f} + d\bar{f} \otimes df}{\Upsilon^2} - \left(\frac{|df|^2}{\Upsilon^2} + |f|^2 \right) g \right)$$
(7a)

$$\Box_g f = \Upsilon^2 f \tag{7b}$$

where \Box_g is the Laplacian with respect to the metric g. The parameter Υ is a fundamental constant of this system and its value must be determined in order to use these equations to model dark matter in the universe. On the other hand, the parameter μ_0 is not fundamental to the system and can be completely absorbed into f if desired.

In [9], wave dark matter may be modeled as a real scalar field or as a complex scalar field. For the Einstein-Klein-Gordon system, a complex scalar field is equivalent to two real scalar fields. Complex scalar fields are more convenient because they have static spacetime solutions. Analogous "nearly static" real solutions can be achieved by redefining f for a static spacetime solution as $\sqrt{2} \operatorname{Re}(f)$ whose spacetime metrics are very similar except for a high frequency oscillating pressure term which averages out to zero. Preliminary estimates suggest that this oscillating pressure effect might not be significant enough to make it measurable on physically relevant time scales. Hence, there may not be a testable difference between the predictions of real and complex scalar field dark matter at this time, though more thought on this question is well deserved. In either case, we will call these scalar field models "wave dark matter."

Modeling Wave Dark Matter in dSph Galaxies

Since we wish to compare solutions of (7) to the spherically symmetric Burkert mass profiles computed by Salucci et al. [31], we choose to work in spherical symmetry. In a recent paper [29], Parry surveyed the well-known form of the metric of a general spherically symmetric spacetime in polar-areal coordinates, namely,

$$g = -e^{2V(t,r)} dt^2 + \left(1 - \frac{2M(t,r)}{r}\right)^{-1} dr^2 + r^2 d\sigma^2,$$
(8)

for real valued functions V and M and where $d\sigma^2 = d\theta^2 + \sin^2 \theta \, d\varphi^2$ is the standard metric on the unit sphere. This metric has the following useful properties. The function M(t,r) is the Hawking mass of the metric sphere of radius r and time t. Under the Einstein equation, $G = 8\pi T$, M is also the flat volume integral of the energy density term in the stress energy tensor. This motivates interpreting the function M(t,r) as the mass inside the metric sphere of radius r at time t. Finally, given the Einstein equation, in the low field limit, V is approximately the gravitational potential of the system. We refer the reader to [29] for detailed proofs of these facts.

It is also shown in [29] that in spherical symmetry and using the metric (8), solving the Einstein-Klein-Gordon system (7) reduces to solving the system

$$M_r = 4\pi r^2 \mu_0 \left(|f|^2 + \left(1 - \frac{2M}{r}\right) \frac{|f_r|^2 + |p|^2}{\Upsilon^2} \right)$$
(9a)

$$V_r = \left(1 - \frac{2M}{r}\right)^{-1} \left(\frac{M}{r^2} - 4\pi r\mu_0 \left(|f|^2 - \left(1 - \frac{2M}{r}\right)\frac{|f_r|^2 + |p|^2}{\Upsilon^2}\right)\right)$$
(9b)

$$f_t = p e^V \sqrt{1 - \frac{2M}{r}}$$
(9c)

$$p_t = e^V \left(-\Upsilon^2 f \left(1 - \frac{2M}{r} \right)^{-1/2} + \frac{2f_r}{r} \sqrt{1 - \frac{2M}{r}} \right) + \partial_r \left(e^V f_r \sqrt{1 - \frac{2M}{r}} \right).$$
(9d)

To solve this system, we need boundary conditions. At the central value, we require all of the functions to be smooth. Since all of the functions are spherically symmetric, this implies that M_r , V_r , f_r , and p_r all vanish at r = 0 for all t. We will also require that the spacetime be asymptotically Schwarzschild, that is, it approaches a Schwarzschild metric as $r \to \infty$. Specifically, this implies that

$$e^{2V} \to \kappa^2 \left(1 - \frac{2M}{r}\right) \quad \text{as } r \to \infty$$
 (10)

$$\Box_{g_S} f \to \Upsilon^2 f \quad \text{and} \quad f \to 0 \quad \text{as } r \to \infty \tag{11}$$

where $\kappa > 0$ and g_S is the appropriate Schwarzschild metric. Since $f \to 0$ as $r \to \infty$, M approaches a constant value m, which is the total mass of the system.

Note that these boundary conditions ensure that as $r \to \infty$, the metric g in equation (8) becomes the Schwarzschild metric

$$g_S = -\kappa^2 \left(1 - \frac{2m}{r} \right) dt^2 + \left(1 - \frac{2m}{r} \right)^{-1} dr^2 + r^2 d\sigma^2.$$
 (12)

Modeling Wave Dark Matter in dSph Galaxies

Thus κ represents a scaling of the *t* coordinate in the standard Schwarzschild metric. The effect of this on our discussion is that $V \to \ln \kappa$ as $r \to \infty$. We have to numerically solve these equations and so in practice, we will impose these boundary conditions at an artificial right hand boundary point r_{max} and solve the system on the *r*-interval $[0, r_{max}]$.

One of the simplest solutions to this system are those where the scalar field is of the form

$$f(t,r) = e^{i\omega t} F(r)$$
(13)

where $\omega \in \mathbb{R}$ is a constant and F is real valued.

Note that for f of this form, solving equation (11) for large r and requiring the solution to decay to 0 yields that, for large r, F must satisfy

$$F' + \left(\sqrt{\Upsilon^2 - \frac{\omega^2}{\kappa^2}} + \frac{1}{r}\right) F \approx 0.$$
(14)

Requiring this condition on our system ensures that f appropriately decays to 0 as $r \to \infty$ [28].

Solutions of the form in equation (13) produce static metrics and, once substituted into the system (9), yield the following set of ODEs [28],

$$M' = 4\pi r^2 \mu_0 \left[\left(1 + \frac{\omega^2}{\Upsilon^2} e^{-2V} \right) |F|^2 + \left(1 - \frac{2M}{r} \right) \frac{|H|^2}{\Upsilon^2} \right]$$
(15a)

$$V' = \left(1 - \frac{2M}{r}\right)^{-1} \left\{ \frac{M}{r^2} - 4\pi r \mu_0 \left[\left(1 - \frac{\omega^2}{\Upsilon^2} e^{-2V}\right) |F|^2 - \left(1 - \frac{2M}{r}\right) \frac{|H|^2}{\Upsilon^2} \right] \right\}$$
(15b)

$$F' = H \tag{15c}$$

$$H' = \left(1 - \frac{2M}{r}\right)^{-1} \left[\left(\Upsilon^2 - \frac{\omega^2}{e^{2V}}\right) F + 2H\left(\frac{M}{r^2} + 4\pi r\mu_0 |F|^2 - \frac{1}{r}\right) \right]$$
(15d)

with boundary conditions

$$F(0) = 1,$$
 $H(0) = 0,$ $M(0) = 0,$ $V(0) = V_0,$ (16)

$$F'(r_{max}) + \left(\sqrt{\Upsilon^2 - \frac{\omega^2}{\kappa^2}} + \frac{1}{r_{max}}\right)F(r_{max}) \approx 0, \qquad (17)$$

$$V(r_{max}) - \frac{1}{2} \ln \left(1 - \frac{2M(r_{max})}{r_{max}} \right) - \ln \kappa \approx 0, \tag{18}$$

by equations (10) and (11). For simplicity, we set $\kappa = 1$, which corresponds to the assumption on our choice of t coordinate that V goes to zero at infinity. A solution to these equations depends on the choice of the parameters Υ , μ_0 , ω , and V_0 . We solve a shooting problem for ω and V_0 to satisfy (17) and (18) leaving Υ and μ_0 freely selectable.

For each choice of Υ and μ_0 , there are an infinite number of discrete finite mass solutions characterized by the number of zeros that F exhibits [28]. These are called static states. A static state with no zeros is called a ground state. With n zeros for n > 0, it is called an n^{th} excited state. In Figure 5, we have plotted examples of F for a ground through third excited state. In Figure 6, we have presented the plots of the mass, M, corresponding to the plots of Fin Figure 5.

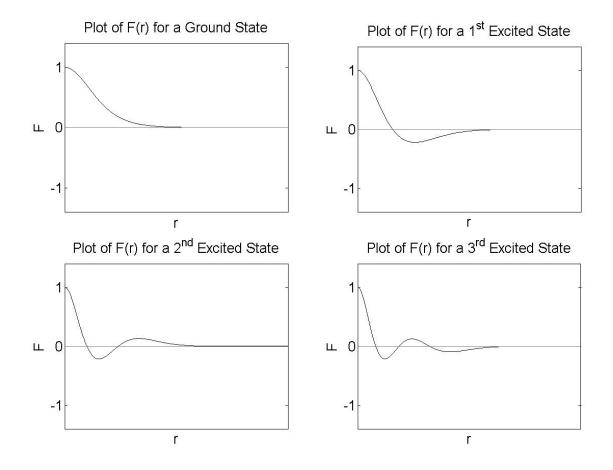


Figure 5: Plots of spherically symmetric static state scalar fields (specifically the function F(r) in (13)) in the ground state and first, second, and third excited states. Note the number of nodes (zeros) of each function.

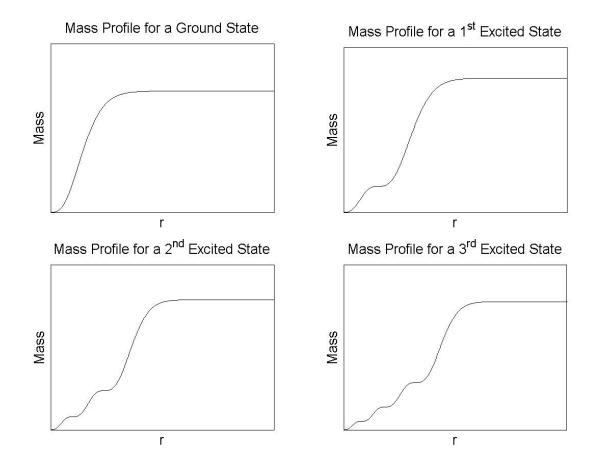


Figure 6: Mass profiles for a static ground state and first, second, and third excited states of wave dark matter.

3.1 Working Value of Υ

As stated before, our goal is to find a value of Υ that is compatible with the Burkert mass profiles that Salucci et al. [31] computed to model the dark matter in the eight classical dwarf spheroidal galaxies. For $\Upsilon = 50 \text{ yr}^{-1}$, there is at least one wave dark matter static state that matches the Burkert mass profiles reasonably well. We have plotted such matches in Figure 7. Thus we have chosen to use

$$\Upsilon = 50 \text{ yr}^{-1} \tag{19}$$

as a working value of Υ in our future work with wave dark matter until we have the capability to make a more accurate approximation or precise measurement of this value.

While we have chosen $\Upsilon = 50 \text{ yr}^{-1}$ as a working value of Υ since it corresponds to wave dark matter models compatible with other well fitting models, the above does not constitute a precise measurement of the value of Υ . In the remainder of this paper, we will show that, under precise assumptions, the value of Υ can be bounded above, a first step towards obtaining a direct measurement of Υ . To do this, we first describe a few extra properties of these spherically symmetric static states.

3.2 Hyperbolas of Constant Υ

Parry showed in [28] how the parameters which define an n^{th} excited state, Υ , μ_0 , ω , and V_0 , as well as the values of the total mass, m, and the radius, r_h , called the half mass radius, for which $M(r_h) = m/2$, are related to each other. The approximations which follow only apply to solutions in the long wavelength, low field limit, which is what is relevant for modeling galaxies. In particular, for constant Υ , there is a one parameter family of solutions for each n^{th} excited state defined by the equations

$$\omega^{n}(\Upsilon,\mu_{0}) \approx \Upsilon \exp\left(C^{n}_{frequency}\frac{\sqrt{\mu_{0}}}{\Upsilon}\right)$$
(20)

$$V_0^n(\Upsilon,\mu_0) \approx C_{potential}^n \frac{\sqrt{\mu_0}}{\Upsilon}$$
(21)

$$m^{n}(\Upsilon,\mu_{0}) \approx C_{mass}^{n} \Upsilon^{-3/2} \mu_{0}^{1/4}$$

$$\tag{22}$$

$$r_h^n(\Upsilon,\mu_0) \approx C_{radius}^n \Upsilon^{-1/2} \mu_0^{-1/4}.$$
(23)

where the constants C_*^n depend upon which state we wish to consider (i.e. they depend on n). Thus for constant Υ , the different possible excited states satisfying (16), (17), and (18) are defined entirely by the value of μ_0 , which corresponds to the value of the energy density function, μ , as defined in [29] at the origin via the equation

$$\mu(0) = \mu_0 \left(1 + \frac{\omega^2}{\Upsilon^2} e^{-2V_0} \right).$$
(24)

The equations relevant to our discussion here are (22) and (23). We have collected the values of C_{mass}^n and C_{radius}^n from these two equations for the ground through fifth excited states as well as for the tenth and twentieth excited states in Table 2. A complete table of the values of all the constants C_*^n for these excited states can be found in [28].

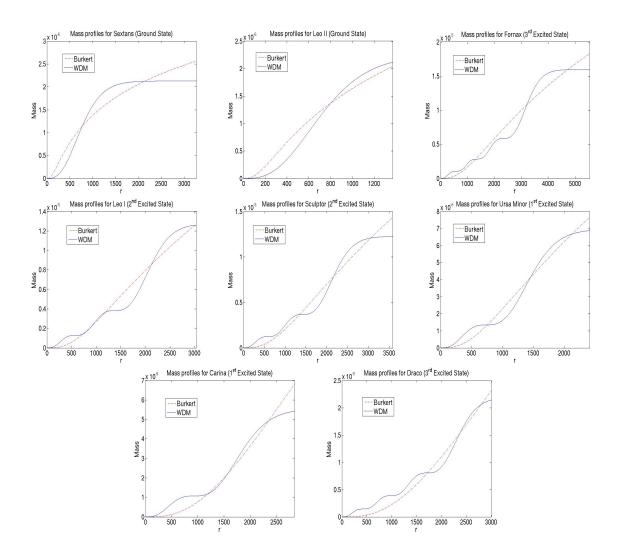


Figure 7: Static state mass profiles for $\Upsilon = 50$ which are each a best fit to the Burkert profiles of the corresponding dwarf spheroidal galaxy. For $\Upsilon = 50$, we picked an n^{th} excited state whose best fit profile matched the Burkert profile qualitatively well. This shows that $\Upsilon = 50$ is a reasonable working value of Υ . However, it does not imply that the actual value of Υ is 50 or that these galaxies are correctly modeled by the presented n^{th} excited state. The units on Υ are yr^{-1} .

n	C_{mass}^n	C_{radius}^n	
0	4.567 ± 0.05	0.8462 ± 0.004	
1	10.22 ± 0.10	2.2894 ± 0.009	
2	15.81 ± 0.16	3.8253 ± 0.014	
3	21.37 ± 0.22	5.3994 ± 0.018	
4	26.91 ± 0.27	6.9860 ± 0.022	
5	32.42 ± 0.33	8.5606 ± 0.026	
10	60.32 ± 1.18	15.1357 ± 0.039	
20	116.62 ± 2.57	29.6822 ± 0.107	

Table 2: Values of the constants in equations (22) and (23) for the ground through fifth excited states as well as the tenth and twentieth excited states. We have given these values error ranges which encompass the interval we observed in our experiments, but it is possible that values outside our ranges here could be observed. However, we do not expect them to be outside by much if the discretization of r used in solving the ODEs is sufficiently fine. Note also that our values have less precision as we increase n. This is because as n increases, it becomes more difficult to compute the states with as much precision.

As explained in [28], equations (22) and (23) imply that the product of m and r_h does not depend on the value of μ_0 , but only on Υ . Specifically,

$$mr_h = \frac{C_{mass}C_{radius}}{\Upsilon^2},\tag{25}$$

where we have suppressed the notation of n. If Υ is constant, then, because both C_{mass} and C_{radius} are positive, the right hand side of this equation is some positive constant, k, and we have

$$mr_h = k \tag{26}$$

which defines a hyperbola. Thus, for a given n^{th} excited state, all of the possible mass profiles for a constant value of Υ lie along a hyperbola. We illustrate this phenomenon in Figure 8.

3.3 Fitting Burkert Mass Profiles

With these properties of static state mass profiles in mind, we turn our attention to finding static state mass profiles that best fit the Burkert mass profiles computed by Salucci et al. [31] Given a Burkert mass profile, M_B , a value for Υ , and a specific state (i.e. value for n), we define for our purposes the best fit wave dark matter static state mass profile, M_W , as the one which minimizes the L^2 norm of the difference between these profiles, E, given by

$$E = \|M_B - M_W\|_{L^2}^2 = \int_0^{r_{last}} (M_B - M_W)^2 \, dr.$$
(27)

Of course, since we compute the static states numerically, we have to approximate this norm by an appropriate Riemann sum defined on a discretization of the interval $[0, r_{last}]$.

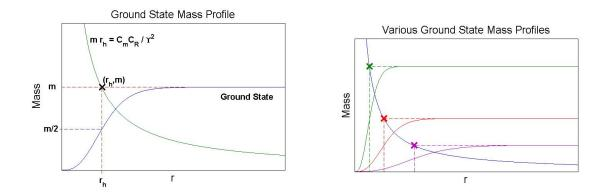


Figure 8: Left: Plot of the mass profile of a ground state with its corresponding hyperbola of constant Υ overlayed. Any ground state mass profile that keeps the presented relationship with this hyperbola corresponds to the same value of Υ . Right: Examples of different ground state mass profiles corresponding to the same value of Υ . The corresponding hyperbola of constant Υ is overlayed. Notice that all three mass profiles have the same relationship with the hyperbola.

To find this minimum, we first note that since Υ is fixed, we can write the total mass m and the value of μ_0 in terms of a choice of r_h via equations (25) and (23) respectively. Thus, we parameterize the different mass profiles of constant Υ , and hence E by r_h , that is, $E = E(r_h)$. Furthermore, since all of the static state mass profiles of constant Υ lie on a hyperbola, there will be a value of r_h that yields the minimum of $E(r_h)$.

To make computing the best fits more uniform from galaxy to galaxy, we make the choice $r_h = br_c$, where b > 0 and r_c is the core radius of the Burkert profile we wish to match, and vary the free parameter b. To compute which value of b produces a minimum of value of $E(r_h)$, we create a grid of r_h values around an initial choice of b of the form $[(b - step)r_c, br_c, (b + step)r_c]$ for some step > 0. Next we compute $E(r_h)$ for each of the values of r_h and shift the grid, if necessary, so that it is centered on the r_h value which yielded the smallest value of $E(r_h)$. If the grid shifts, we recompute $E(r_h)$ on the new grid and continue to shift, if necessary. Once the minimum $E(r_h)$ value occurs at the center of the grid, we keep that point as the center, but cut the step size in half. We then run this shifting procedure again for this smaller grid until the minimum is at the center and then we shrink again. We continue to shrink the step size until we get to a predetermined terminal value. We generally would run the procedure until the step size was less than or equal to 2^{-10} .

We have already seen generic examples of the results of this matching procedure as the plots in Figure 7 are best fits for their respective galaxies, given an n^{th} excited state, and the value $\Upsilon = 50 \text{ yr}^{-1}$. However, this best fitting procedure also provides a method of finding values of Υ , for Υ sufficiently large, which produce untenable matches to the Burkert profiles of Salucci et al. [31] This is the topic of the next section.

3.4 Upper Bound for Υ

To find an upper bound for Υ , we first need to explain how the static states change as Υ gets large. Equation (25) implies that for a given n^{th} excited state, as Υ increases, the product mr_h

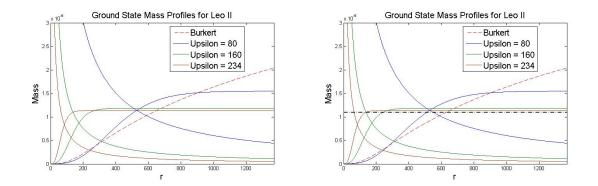


Figure 9: Left: Ground state mass profiles of various values of Υ that are best fits to the Burkert mass profile found by Salucci et al. [31] for the Leo II galaxy. The corresponding hyperbolas of constant Υ on which these profiles lie are also plotted. Ground states and their corresponding hyperbolas are drawn in the same color. Right: The same plots as in the left frame, but with the constant function which best fits the Burkert profile also plotted. Note that the best fit mass profiles approach this constant mass profile as Υ increases.

decreases. The hyperbolas corresponding to smaller values of mr_h are those that lie closer to the mass and radius axes.

Now consider the n^{th} excited state mass profile that is the best fit to a Burkert mass profile for a given Υ . As Υ increases, the hyperbola to which this static state mass profile corresponds will get closer to the mass and radius axes, but since the mass profile must also minimize $E(r_h)$, the value of its mass will not tend to 0. Since mr_h tends to zero as $\Upsilon \to \infty$, it must be instead that $r_h \to 0$ as $\Upsilon \to \infty$. This implies that, as Υ increases, more of the constant portion of the best fitting n^{th} excited state mass profile will be compared to the Burkert profile. Thus, as $\Upsilon \to \infty$, the best fitting n^{th} excited state mass profile will limit to the constant function of rthat best fits the Burkert profile under the same fitting criteria used for the static states. We illustrate this phenomenon in Figure 9.

As $\Upsilon \to \infty$, the initial increasing region (i.e. the region before the constant portion) of the n^{th} excited state mass profile that best fits a Burkert mass profile becomes more compressed. This initial region is where all of the dark matter mass is located. Thus as Υ increases, the dark matter corresponding to the best fit n^{th} excited state extends out to smaller radii. However, observations suggests that dwarf spheroidal galaxies are dark matter dominated at all observable radii [20]. Thus the best fit n^{th} excited state mass profiles for large Υ do not represent observations well and can be rejected. The question then is exactly when should we reject them.

Since every static state has the initial increasing region just described, the best fit n^{th} excited state for any value of Υ will be a better fit than the best fit constant function. Moreover, since this initial region becomes more compressed as $\Upsilon \to \infty$, for large Υ , the value of $E(r_h)$ for the best fit n^{th} excited state mass profile increases monotonically as $\Upsilon \to \infty$ approaching the value of E for the best fitting constant function.

This suggests a criteria for when to reject values of Υ . We will reject a best fit n^{th} excited state mass profile, and hence its corresponding value of Υ , as an untenable model of the dark matter mass if its value of $E(r_h)$ is greater than some prescribed fraction of the value of E

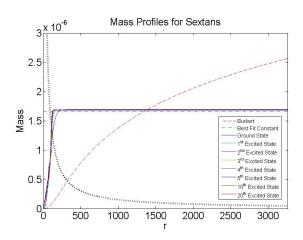


Figure 10: The Burkert mass profile found by Salucci et al. [31] for the Sextans galaxy. The best fit static state mass profiles for a ground through fifth excited state, tenth excited state, and twentieth excited state all lying on the same hyperbola are overlayed on the plot. The hyperbola here satisfies the rejection criteria for all of the different static states represented in the plot, thus all of these static states correspond to an upper bound on the value of Υ for Sextans for their respective value of n (i.e. the set of n^{th} excited states). Note how close together all of the states are. This is due to the fact that the majority of their profiles which are being compared to the Burkert mass profile is the common and constant portion of the profiles.

for the best fitting constant function. We chose to use 80%. Explicitly, we use the following rejection criteria.

Rejection Criteria 3.1. Given Υ , n, and a Burkert mass profile M_B , let M_W be the spherically symmetric n^{th} excited state mass profile corresponding to Υ that best fits M_B , that is, that minimizes E from equation (27) along the hyperbola defined by the value of Υ and equation (25). Let E_W be the value of E for this mass profile. Furthermore, let M_C be the constant function which best fits M_B , also by minimizing the corresponding function E, and let E_C be the value of E for the constant function. Reject the given value Υ as a tenable value for this fundamental constant if

$$E_W \ge .8E_C.$$

In other words, any fit that is less than 20% better than the best fitting constant function of r is rejected as a bad fit.

For each of the eight classical dwarf spheroidal galaxies and $n \in \{0, 1, 2, 3, 4, 5, 10, 20\}$, we computed values of Υ that yielded n^{th} excited state mass profiles that best fit that galaxy's Burkert profile which were rejected by the above criteria. All of the values of Υ above those computed are also rejected because they produce mass profiles even closer to the constant function. In Table 3, we have collected these upper bounds of Υ . In Figure 10, for the galaxy Sextans, we present best fit static state mass profiles for the ground through fifth, tenth, and twentieth excited states for which $E(r_h)$ is more than 80% of the value of E for the best fit constant function.

Galaxy \setminus State	e 0	1	2	3
Sextans	$\Upsilon < 160$	$\Upsilon < 394$	$\Upsilon < 633$	$\Upsilon < 875$
Leo II	$\Upsilon < 234$	$\Upsilon < 576$	$\Upsilon < 926$	$\Upsilon < 1279$
Fornax	$\Upsilon < 35$	$\Upsilon < 87$	$\Upsilon < 139$	$\Upsilon < 192$
Leo I	$\uparrow \Upsilon < 57$	$\Upsilon < 141$	$\Upsilon < 226$	$\Upsilon < 312$
Sculptor	$\Upsilon < 49$	$\Upsilon < 121$	$\Upsilon < 194$	$\Upsilon < 268$
Ursa Minor	$\Upsilon < 82$	$\Upsilon < 202$	$\Upsilon < 325$	$\Upsilon < 449$
Carina	$\Upsilon < 84$	$\Upsilon < 207$	$\Upsilon < 333$	$\Upsilon < 459$
Draco	$\Upsilon < 45$	$\Upsilon < 111$	$\Upsilon < 179$	$\Upsilon < 246$
	1			
$\operatorname{Galaxy} \setminus \operatorname{State}$	4	5	10	20
Sextans	$\Upsilon < 1116$	$\Upsilon < 1356$	$\Upsilon < 2460$	$\Upsilon < 4789$
Leo II	$\Upsilon < 1632$	$\Upsilon < 1983$	$\Upsilon < 3597$	$\Upsilon < 7003$
Fornax	$\Upsilon < 245$	$\Upsilon < 297$	$\Upsilon < 538$	$\Upsilon < 1048$
Leo I	$\Upsilon < 398$	$\Upsilon < 484$	$\Upsilon < 877$	$\Upsilon < 1706$
Sculptor	$\Upsilon < 342$	$\Upsilon < 416$	$\Upsilon < 754$	$\Upsilon < 1467$
Ursa Minor	$\Upsilon < 572$	$\Upsilon < 695$	$\Upsilon < 1261$	$\Upsilon < 2455$
Carina	$\Upsilon < 586$	$\Upsilon < 712$	$\Upsilon < 1292$	$\Upsilon < 2514$
Draco	$\Upsilon < 314$	$\Upsilon < 382$	$\Upsilon < 692$	$\Upsilon < 1347$

Table 3: Upper bound values for Υ corresponding to poor best fits of the Burkert mass profiles for each of the classic dwarf spheroidal galaxies. The values in each column for each galaxy should be interpreted as an upper bound on the value of Υ , under the approximations explained in the paper, if that galaxy is best modeled by an n^{th} excited state. The units on Υ are yr^{-1} .

We observe from Table 3 that the upper bound values of Υ increase as we increase the state we consider. This is due to the following. The rejected values of Υ correspond to rejected hyperbolas of constant Υ , and hence constant mr_h . Furthermore, the only qualitative difference between any two n^{th} excited state mass profiles is the number of ripples in the initial increasing region of the profile. For large Υ , the majority of a best fit n^{th} excited state mass profile that is compared to the Burkert profile is the constant region which is shared by static state mass profiles for any n. Thus the hyperbola corresponding to a rejected best fit ground state is close to the hyperbola corresponding to a rejected best fit n^{th} excited state for any n. In particular, there is a hyperbola of constant mr_h , for which the corresponding best fit n^{th} excited state mass profiles for any n are rejected by the above criteria. Then, since C_{mass}^n and C_{radius}^n appear to monotonically increase as n increases (see Table 2), by equation (25), we would expect the same behavior for the value of Υ in order for mr_h to remain constant, which is what we observe in Table 3.

Thus if a dwarf spheroidal galaxy is correctly modeled by a twentieth excited state or less, then an overall upper bound on the value of Υ would be the upper bound corresponding to the twentieth excited state. The least upper bound corresponding to the twentieth excited state over all eight galaxies is that value for the Fornax galaxy, which yields approximately that

$$\Upsilon < 1000 \text{ yr}^{-1}$$
. (28)

4 Utilized Approximations

Now that we have presented our results, we list here the important approximations made in this paper which led to these results and explain briefly why we make them.

Approximation 1: Dark matter is correctly described by the wave dark matter model.

- **Approximation 2:** Dark matter halos around dwarf spheroidal galaxies are spherically symmetric.
- **Approximation 3:** The dwarf spheroidal galaxies used in this paper are in a state of dynamical equilibrium.
- **Approximation 4:** The spacetime metrics describing these dwarf spheroidal galaxies are static.
- **Approximation 5:** Wave dark matter predicts outcomes qualitatively similar to those of spherically symmetric static state solutions to the Einstein-Klein-Gordon equations.
- **Approximation 6:** The Burkert mass profiles computed by Salucci et al. [31] fit the observational data very well.
- **Approximation 7:** The spacetime is in the low field limit, that is, $M \ll r$.

Approximation 8: The spacetime is asymptotically Schwarzschild.

Approximation 1 is used because we are testing the wave dark matter model against observations. Approximation 2 is a common approximation for dwarf spheroidal galaxies and is also necessary because we are comparing the wave dark matter model to the spherically symmetric Burkert mass profile. Approximation 3 seems to be consistent with observations of dwarf

spheroidal galaxies at least out to large radii [12, 31]. Approximation 6 is reasonable given Figure 1. Approximations 7 and 8 are standard when modeling galaxies.

Approximations 4 and 5 are used to simplify the types of solutions to the Einstein-Klein-Gordon equations we consider. We note here, however, that there is a question of the stability of the spherically symmetric static state solutions. It is known that, if the corresponding total mass is not too large, the ground state is stable under perturbations [21,33] but that, on their own, the excited states are not [1] regardless of their mass. However, it has also been shown that a coupling of an excited state with a ground state can produce a stable configuration [3]. We hypothesize that luminous matter distributions coupled with combinations of static states will produce a stabilizing effect allowing for more dynamically interesting systems to be physically plausible.

5 Conclusions

To summarize the results of this paper, we have drawn effectively two conclusions, which we list here.

Conclusion 5.1. Given Approximations 1 through 8, a value of Υ which yields one or more spherically symmetric static state mass profiles which match well the best fit Burkert mass profiles computed by Salucci et al. [31] for each of the eight classical dwarf spheroidal galaxies is

$$\Upsilon = 50 \ yr^{-1}.$$

Conclusion 5.2. Given Approximations 1 through 8 and Rejection Criteria 3.1, if the dark matter halos of all of the eight classical dwarf spheroidal galaxies are correctly modeled by 20^{th} excited states or less, then

$$\Upsilon < 1000 \ yr^{-1}$$
.

For the interested reader, the Matlab code used for this paper to generate the spherically symmetric static states and to compute the best fits to a Burkert profile can be found on Bray's Wave Dark Matter Web Page at http://www.math.duke.edu/~bray/darkmatter/darkmatter.html.

6 Acknowledgements

The authors gratefully acknowledge the support of National Science Foundation Grant # DMS-1007063.

References

- Jayashree Balakrishna, Edward Seidel, and Wai-Mo Suen, Dynamical Evolution of Boson Stars. II. Excited States and Self-interacting Fields, Phys. Rev. D 58 (September 1998), 104004, available at http://link. aps.org/doi/10.1103/PhysRevD.58.104004.
- [2] K. G. Begeman, HI Rotation Curves of Spiral Galaxies, Astronomy and Astrophysics 223 (1989), 47–60.
- [3] A. Bernal, J. Barranco, D. Alic, and C. Palenzuela, *Multistate Boson Stars*, Phys. Rev. D 81 (February 2010), no. 4, 044031, available at http://arxiv.org/abs/0908.2435.

- [4] A. Bernal, T. Matos, and D. Núñez, Flat Central Density Profiles from Scalar Field Dark Matter Halos, Revista Mexicana de Astronomía y Astrofísica 44 (2008), 149–160, available at http://arxiv.org/abs/ astro-ph/0303455v3.
- [5] Gianfranco Bertone, Dan Hooper, and Joseph Silk, Particle Dark Matter: Evidence, Candidates and Constraints, Physics Reports 405 (2005), no. 5-6, 279-390, available at http://www.sciencedirect.com/ science/article/pii/S0370157304003515.
- [6] J. Binney and M. Merrifield, *Galactic Astronomy*, Princeton Series in Astrophysics, Princeton University Press, 1998.
- [7] J. Binney and S. Tremaine, *Galactic Dynamics*, Princeton Series in Astrophysics, Princeton University Press, 2008.
- [8] A. Bosma, 21-cm Line Studies of Spiral Galaxies. I Observations of the Galaxies NGC 5033, 3198, 5055, 2841, and 7331. II The Distribution and Kinematics of Neutral Hydrogen in Spiral Galaxies of Various Morphological Types, The Astrophysical Journal 86 (December 1981), 1791–1846, available at http://adsabs.harvard.edu/abs/1981AJ.....86.1791B.
- [9] H. Bray, On Dark Matter, Spiral Galaxies, and the Axioms of General Relativity, accepted, to appear in an AMS Contemporary Mathematics Volume in 2013, available at http://arxiv.org/abs/1004.4016.
- [10] _____, On Dark Matter, Shells in Elliptical Galaxies, and the Axioms of General Relativity (December 2012), available at http://arxiv.org/abs/1212.5745.
- [11] A. Burkert, The Structure of Dark Matter Halos in Dwarf Galaxies, The Astrophysical Journal Letters 447 (1995), no. 1, L25, available at http://stacks.iop.org/1538-4357/447/i=1/a=L25.
- [12] Patrick Côté, Mario Mateo, Edward W. Olszewski, and K. H. Cook, Internal Kinematics of the Andromeda II Dwarf Spheroidal Galaxy, The Astrophysical Journal 526 (1999), no. 1, 147, available at http://stacks. iop.org/0004-637X/526/i=1/a=147.
- H. Dahle, A Compilation of Weak Gravitational Lensing Studies of Clusters of Galaxies (2007), available at http://arxiv.org/abs/astro-ph/0701598v1.
- [14] W. J. G. de Blok, The Core-Cusp Problem, Advances in Astronomy 2010 (2010), available at http://www. hindawi.com/journals/aa/2010/789293/.
- [15] G. Gentile, P. Salucci, U. Klein, D. Vergani, and P. Kalberla, The Cored Distribution of Dark Matter in Spiral Galaxies, Monthly Notices of the Royal Astronomical Society 351 (July 2004), 903-922, available at http://adsabs.harvard.edu/abs/2004MNRAS.351..903G.
- [16] F. S. Guzmán, T. Matos, and H. Villegas-Brena, Scalar Dark Matter in Spiral Galaxies, Rev. Mex. Astron. Astrofis. 37 (2001), 63–72, available at http://arxiv.org/abs/astro-ph/9811143.
- [17] Dan Hooper and Edward A. Baltz, Strategies for Determining the Nature of Dark Matter, Ann.Rev.Nucl.Part.Sci. 58 (2008), 293–314.
- [18] Philip J. Humphrey, David A. Buote, Fabio Gastaldello, Luca Zappacosta, James S. Bullock, Fabrizio Brighenti, and William G. Mathews, A Chandra View of Dark Matter in Early-Type Galaxies, The Astro-physical Journal 646 (2006), no. 2, 899, available at http://stacks.iop.org/0004-637X/646/i=2/a=899.
- [19] S. U. Ji and S. J. Sin, Late-Time Phase Transition and the Galactic Halo as a Bose Liquid. II. The Effect of Visible Matter, Phys. Rev. D 50 (September 1994), 3655-3659, available at http://link.aps.org/doi/10. 1103/PhysRevD.50.3655.
- [20] J. Kleyna, M. I. Wilkinson, N. W. Evans, G. Gilmore, and C. Frayn, Dark Matter in Dwarf Spheroidals II. Observations and Modelling of Draco, Monthly Notices of the Royal Astronomical Society 330 (2002), no. 4, 792-806, available at http://dx.doi.org/10.1046/j.1365-8711.2002.05155.x.
- [21] C. W. Lai and M. W. Choptuik, *Final Fate of Subcritical Evolutions of Boson Stars* (2007), available at http://arxiv.org/abs/0709.0324.
- [22] J.-W. Lee, Is Dark Matter a BEC or Scalar Field?, Journal of the Korean Physical Society 54 (2009), no. 6, 2622, available at http://arxiv.org/abs/0801.1442.
- [23] J.-W. Lee and I.-G. Koh, Galactic Halo as a Soliton Star, Abstracts, Bulletin of the Korean Physical Society 10 (1992), no. 2.

- [24] _____, Galactic Halos as Boson Stars, Phys. Rev. D 53 (February 1996), 2236-2239, available at http: //link.aps.org/doi/10.1103/PhysRevD.53.2236.
- [25] Tonatiuh Matos, Alberto Vázquez-González, and Juan Magaña, φ² as dark matter, Monthly Notices of the Royal Astronomical Society 393 (2009), no. 4, 1359–1369, available at http://dx.doi.org/10.1111/j. 1365-2966.2008.13957.x.
- [26] J. F. Navarro, C. S. Frenk, and S. D. M. White, *The Structure of Cold Dark Matter Halos*, The Astrophysical Journal 462 (May 1996), 563, available at http://arxiv.org/abs/astro-ph/9508025.
- [27] J. Ostriker, Astronomical Tests of the Cold Dark Matter Scenario, Annual Review of Astronomy and Astrophysics 31 (1993), 689–716.
- [28] Alan R. Parry, Spherically Symmetric Static States of Wave Dark Matter (December 2012), available at http://arxiv.org/abs/1212.6426.
- [29] _____, A Survey of Spherically Symmetric Spacetimes (October 2012), available at http://arxiv.org/abs/ 1210.5269.
- [30] P. Salucci, C. F. Martins, and A. Lapi, DMAW 2010 LEGACY the Presentation Review: Dark Matter in Galaxies with its Explanatory Notes.
- [31] Paolo Salucci, Mark I. Wilkinson, Matthew G. Walker, Gerard F. Gilmore, Eva K. Grebel, Andreas Koch, Christiane Frigerio Martins, and Rosemary F. G. Wyse, *Dwarf Spheroidal Galaxy Kinematics and Spiral Galaxy Scaling Laws*, Monthly Notices of the Royal Astronomical Society **420** (2012), no. 3, 2034–2041, available at http://dx.doi.org/10.1111/j.1365-2966.2011.20144.x.
- [32] F. Schunck and E. Mielke, General relativistic boson stars, Classical and Quantum Gravity 20 (2003), R301– R356, available at http://stacks.iop.org/0264-9381/20/i=20/a=201.
- [33] Edward Seidel and Wai-Mo Suen, Dynamical Evolution of Boson Stars: Perturbing the Ground State, Phys. Rev. D 42 (July 1990), 384-403, available at http://link.aps.org/doi/10.1103/PhysRevD.42.384.
- [34] R. Sharma, S. Karmakar, and S. Mukherjee, Boson Star and Dark Matter (December 2008), available at http://arxiv.org/abs/0812.3470.
- [35] S.-J. Sin, Late-Time Phase Transition and the Galactic Halo as a Bose Liquid, Phys. Rev. D 50 (September 1994), 3650-3654, available at http://link.aps.org/doi/10.1103/PhysRevD.50.3650.
- [36] V Trimble, Existence and Nature of Dark Matter in the Universe, Annual Review of Astronomy and Astrophysics 25 (1987), no. 1, 425-472, available at http://www.annualreviews.org/doi/pdf/10.1146/annurev. aa.25.090187.002233.
- [37] Matthew G. Walker, Mario Mateo, Edward W. Olszewski, Oleg Y. Gnedin, Xiao Wang, Bodhisattva Sen, and Michael Woodroofe, Velocity dispersion profiles of seven dwarf spheroidal galaxies, The Astrophysical Journal Letters 667 (2007), no. 1, L53, available at http://stacks.iop.org/1538-4357/667/i=1/a=L53.
- [38] Matthew G. Walker, Mario Mateo, Edward W. Olszewski, Jorge Pearrubia, N. Wyn Evans, and Gerard Gilmore, A Universal Mass Profile for Dwarf Spheroidal Galaxies?, The Astrophysical Journal 704 (2009), no. 2, 1274, available at http://stacks.iop.org/0004-637X/704/i=2/a=1274.
- [39] _____, Erratum: "A Universal Mass Profile for Dwarf Spheroidal Galaxies?" (2009, ApJ, 704, 1274), The Astrophysical Journal 710 (2010), no. 1, 886, available at http://stacks.iop.org/0004-637X/710/i=1/a= 886.
- [40] F. Zwicky, Die Rotverschiebung von extragalaktischen Nebeln, Helvetica Physica Acta 6 (1933), 110–127.