# Universal point sets for planar three-trees\*

Radoslav Fulek<sup>†</sup>

Csaba D. Tóth<sup>‡</sup>

#### Abstract

For every  $n \in \mathbb{N}$ , we present a set  $S_n$  of  $O(n^{3/2} \log n)$  points in the plane such that every planar 3-tree with n vertices has a straight-line embedding in the plane in which the vertices are mapped to a subset of  $S_n$ . This is the first subquadratic upper bound on the size of universal point sets for planar 3-trees, as well as for the class of 2-trees and serial parallel graphs.

## 1 Introduction

Every planar graph has a *straight-line embedding* in the plane [21] where the vertices are mapped to distinct points and the edges to pairwise noncrossing straight line segments between the corresponding vertices. A set  $S \subset \mathbb{R}^2$  of points in the plane is called *n-universal* if every *n*-vertex planar graph has a straight-line embedding in  $\mathbb{R}^2$  such that the vertices are mapped into a subset of S. Similarly,  $S \subset \mathbb{R}^2$  is *n-universal for a* family  $\mathcal{G}$  of planar graphs if every *n*-vertex planar graph in  $\mathcal{G}$  has a straight-line embedding in  $\mathbb{R}^2$  such that the vertices are mapped into a subset of S. It is a longstanding open problem to determine the minimum size f(n) of an *n*-universal point set for all  $n \in \mathbb{N}$ . Our main result is that there is an *n*-universal point set of size  $O(n^{3/2} \log n)$  for the class of planar graphs of treewidth at most three.

**Theorem 1** For every  $n \in \mathbb{N}$ , there is an *n*-universal point set of size  $O(n^{3/2} \log n)$  for planar 3-trees.

A graph is called a *k-tree*, for some  $k \in \mathbb{N}$ , if it can be constructed by the following iterative process: start with a *k*-vertex clique and successively add new vertices such that each new vertex has exactly *k* neighbors that form a clique in the current graph. For example, 1-trees are the same as trees; 2-trees are maximal series-parallel graphs, and include also all outerplanar graphs. In general, *k*-trees are the maximal graphs with treewidth *k*. A planar 3-tree is a 3-tree that is planar. Theorem 1 is the first subquadratic upper bound on the size of *n*-universal point sets for planar 3-trees, for 2-trees, and for series-parallel graphs.

**Related previous work.** In a pivotal paper, de Fraysseix, Pach and Pollack [13] showed that an *n*-universal set must have at least  $n + (1 - o(1))\sqrt{n}$  points. Chrobak and Karloff [11] improved the lower bound to 1.098n and later Kurowski [26] to (1.235 - o(1))n. This is the currently known best lower bound for *n*-universal sets in general. De Fraysseix et al. [13] and Schnyder [29] independently showed that there are *n*-universal sets of size  $O(n^2)$ . In fact, an  $(n - 1) \times (n - 1)$  section of the integer lattice is *n*-universal [10, 29] for every  $n \ge 3$ . Alternatively, an  $\frac{4}{3}n \times \frac{2}{3}n$  section of the integer lattice is also *n*-universal [7]. The quadratic upper bound is the best possible if the point set is restricted to sections of the integer lattice: Frati and Patrignani [24] showed (based on earlier work by Dolev et al. [15]) that if a rectangular section of the integer lattice is *n*-universal, then it must contain at least  $n^2/9 + \Omega(n)$  points.

<sup>\*</sup>Fulek gratefully acknowledge support from the Swiss National Science Foundation Grant No. 200021-125287/1 and ESF Eurogiga project GraDR as GAČR GIG/11/E023. Research by Tóth was supported, in part, by the NSERC grant RGPIN 35586 and the NSF grant CCF-0830734. Preliminary results have appeared in the Proceedings of the 12th Algorithms and Data Structures Symposium (London, ON, 2013), LNCS 8037, Springer, pp. 341352.

<sup>&</sup>lt;sup>†</sup>Columbia University, New York City, NY, USA. Email: radoslav.fulek@gmail.com

<sup>&</sup>lt;sup>‡</sup>California State University, Northridge, CA, USA; University of Calgary, Calgary, AB, Canada; and Department of Computer Science, Tufts University, Medford, MA, USA. Email: cdtoth@acm.org

Grid drawings have been studied intensively due to their versatile applications. It is known that sections of the integer lattice with  $o(n^2)$  points are *n*-universal for certain classes of graphs. For example, Di Battista and Frati [14] proved that an  $O(n^{1.48})$  size integer grid is *n*-universal for *outerplanar* graphs. Frati [23] showed that 2-trees on *n* vertices require a grid of size at least  $\Omega(n2^{\sqrt{\log n}})$ . Biedl [3] observed that the grid embedding of all *n*-vertex 2-trees requires an  $\Omega(n) \times \Omega(n)$  section of the integer lattice *if* the combinatorial embedding (i.e., all vertex-edge and edge-face incidences) is given. On the other hand, Zhou et al. [30] showed recently that every *n*-vertex series-parallel graph, and thus, every 2-tree, has a straight-line embedding in a  $\frac{2}{3}n \times \frac{2}{3}n$  section of the integer lattice and a section of the integer lattice of area  $0.3941n^2$ . Researchers have studied classes of planar graphs that admit *n*-universal point sets of size  $o(n^2)$ . A classical result in this direction, due to Gritzmann et al. [25] (see also [6]), is that every set of *n* points in general position is *n*-universal point set of size  $O(n(\log n/\log \log n)^2)$  for so-called *simply nested* planar graphs. A planar graph is simply nested if it can be reduced to an outerplanar graph by successively deleting chordless cycles from the boundary of the outer face. Recently, Bannister et al. [2] found *n*-universal point sets of size of n points sets of size of size of size of n point sets of size of size  $O(n(\log n/\log \log n)^2)$  for so-called *simply nested* planar graphs. A planar graph is simply nested if it can be reduced to an outerplanar graph by successively deleting chordless cycles from the boundary of the outer face. Recently, Bannister et al. [2] fou

Theorem 1 provides a new broad class of planar graphs that admit subquadratic n-universal sets.

Algorithmic questions pertaining to the straight-line embedding of planar graphs have also been studied. The *point set embeddability* problem asks whether a given planar graph G has a straight-line embedding such that the vertices are mapped to a given point set  $S \subset \mathbb{R}^2$ . The problem is known to be NP-hard [9], and remains NP-hard even for 3-connected planar graphs [17], triangulations and 2-connected outerplanar graphs [4]. However, it has a polynomial-time solution for 3-trees [19, 28, 18]. In a *polyline* embedding of a plane graph, the edges are represented by pairwise noncrossing polygonal paths. Biedl [3] proved that every 2-tree with n vertices has a polyline embedding where the vertices are mapped to an  $O(n) \times O(\sqrt{n})$  section of the integer lattice, and each edge is a polyline with at most two bends. Everett et al. [20] showed that there is a set  $S_n$  of n points in the plane, for every  $n \in \mathbb{N}$ , such that every n-vertex planar graph has a polyline embedding with at most one bend per edge on S. Dujmović et al. [16] constructed a point set  $S'_n$  of size  $O(n^2/\log n)$  for all  $n \in \mathbb{N}$  such that every n-vertex planar graph has a polyline embedding with at most one bend per edge in which the vertices as well as all bend points of the edges are mapped to  $S'_n$ .

**Organization.** We briefly review some structural properties of planar 3-trees (Section 2), then construct a point set  $S_n \subset \mathbb{R}^2$  for every  $n \in \mathbb{N}$  (Section 3), and show that it is *n*-universal for planar 3-trees (Section 4).

## 2 Basic Properties of Planar Three-Trees

A graph G is a *planar 3-tree* if it can be constructed by the following iterative procedure. Initially, let  $G = K_3$ , the complete graph with three vertices. Successively augment G by adding one new vertex u and three new edges that join u to three vertices of a triangle such that no two vertices are connected to all the vertices of the same triangle. A planar 3-tree can be embedded in the plane simultaneously with the iterative process: the initial triangle forms the outer-face and each new vertex u is inserted in the interior of the face corresponding to the triangle it is attached to.

The iterative augmentation process that produces a 3-tree G can be represented by a rooted tree T = T(G)as follows (this is called a *face-representative tree* in [22]). Refer to Fig. 1. The nodes of T correspond to the triangles of G. For convenience we denote a vertex of T by its corresponding triangle in G. The root of T corresponds to the initial triangle of G. When G is augmented by a new vertex u connected to the vertices of the triangle  $\Delta = v_1 v_2 v_3$ , we attach three new leaves to  $\Delta$  corresponding to the triangles  $v_1 v_2 u$ ,  $v_1 u v_3$  and  $u v_2 v_3$ . For a node  $\Delta$  of T, let  $T_{\Delta}$  denote the subtree of T rooted at  $\Delta$ . Let  $V_{\Delta}$  denote the set of vertices of G embedded in the interior of  $\Delta$ .

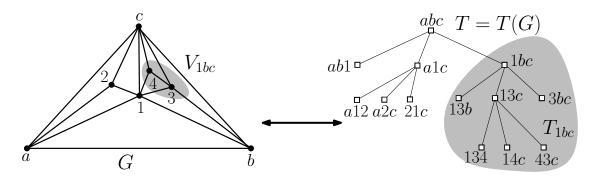


Figure 1: Left: a 3-tree, constructed from the initial triangle abc by successively adding new vertices  $1, \ldots, 4$ . Right: The corresponding tree T = T(G). The gray region indicate the subtree  $T_{1bc}$  rooted at 1bc, and its corresponding vertex set  $V_{1bc} \subseteq V(G)$ .

In Section 4, we embed the vertices of a planar 3-tree on a point set by traversing the tree T from the root. The initial triangle abc will be the outer face in the embedding such that the edge ab is a horizonal line segment, and the vertex c is the top vertex (i.e., it has maximal y-coordinate). We then successively insert the remaining n - 3 vertices of G, each of which subdivides a triangular face into three triangles. We label the vertices of each triangle of G as *left*, *right* and *top* vertex, respectively. These labels are assigned (without knowing the specifics of our embedding algorithm) as follows. Label the three vertices of the initial triangle in G arbitrarily as *left*, *right* and *top*, respectively. When G is augmented by a new vertex u and edges  $uv_1, uv_2$ , and  $uv_3$ , where  $v_1$  is the left,  $v_2$  is the right, and  $v_3$  is the top vertex of an existing triangle  $v_1v_2v_3$ , then let  $v_1, v_2$ , and  $v_3$  keeps their labels left, right, top, respectively) in the new triangles  $v_1v_2u$ ,  $v_2v_3u$  and  $v_1v_3u$ ; while vertex u becomes the top vertex of  $v_1v_2u$ , the left vertex of  $v_2v_3u$ , and the right vertex of  $v_1v_2u$ ,  $v_1uv_3$  and  $uv_2v_3$ , respectively, will be called the *bottom*, *left* and *right* triangles within  $v_1v_2v_3$ . In the tree T = T(G), the three children of a node corresponding to a vertex can be labeled as *bottom*, *left*, and *right* child, analogously.

Weighted Nodes in T(G). Let G be a planar 3-tree with n vertices. Our embedding algorithm (in Section 4) is guided by the tree T = T(G), which represents an incremental process that constructs G from a single triangle. Recall that  $T_{\Delta}$  denotes the subtree of T rooted at a node  $\Delta$ ; and  $V_{\Delta}$  denotes the set of vertices of G that correspond to nodes in  $T_{\Delta}$ . Let the *weight* of a node  $\Delta$  of T be weight $(\Delta) = |V_{\Delta}|$ . The tree T is a partition tree: for every node  $\Delta$ , weight $(\Delta)$  equals one plus the total weight of the children of  $\Delta$ .

Let  $\alpha \in (0, 1]$  be a constant. A node  $\Delta$  is *heavy* (resp., *light*) in T if its weight is at least (resp., less than)  $n^{\alpha}$ . We designate some of the nodes in T as *hubs* recursively in a top-down traversal of the tree T: Let the root of T be a hub. Let a node  $\Delta \in V_T$  be a hub if  $n^{\alpha} \leq \text{weight}(\Delta) \leq \text{weight}(\Delta') - n^{\alpha}$ , for every hub  $\Delta'$  that is an ancestor of  $\Delta$ . We note a few immediate consequences of the definition.

**Lemma 2** If  $\Delta_1, \Delta_2 \in V_T$  are heavy siblings, then they are both hubs.

**Proof.** Let  $\Delta$  denote the common parent of  $\Delta_1$  and  $\Delta_2$ . Then weight $(\Delta) > \text{weight}(\Delta_1) + \text{weight}(\Delta_2)$ . Since both  $\Delta_1$  and  $\Delta_2$  are heavy, we have weight $(\Delta) > 2n^{\alpha}$ . If  $\Delta' = \Delta$  or  $\Delta'$  is an ancestor of  $\Delta$ , we have  $n^{\alpha} \leq \text{weight}(\Delta_i) \leq \text{weight}(\Delta') - n^{\alpha}$  for i = 1, 2.  $\Box$ 

**Lemma 3** The tree T(G) has at most  $2n^{1-\alpha}$  hubs.

**Proof.** Let T' be the subtree of T induced by all heavy nodes. By definition, every hub of T is in T'. Denote by T'' the tree obtained from T' by adding a sibling leaf to every hub that is a single child in T'. Note that

every hub of T is in T'', and its parent has at least two children in T''. The tree T'' has at most  $n^{1-\alpha}$  leaves, since every leaf of T'' accounts for at least  $n^{\alpha}$  vertices of G. Therefore, T'' has at most  $n^{1-\alpha} - 1$  vertices with two or three children. Together with the root, there are at most  $2n^{1-\alpha}$  hubs in T.

## 3 Construction of a Point Set

Let  $\alpha \in (0, 1]$  be a constant. In this section, we construct a point set  $S_n$  of size  $\Theta(n^{2-\alpha} \log n)$  for every  $n \in \mathbb{N}$ . In Section 4, we show that for  $\alpha = 1/2$ , the point set  $S_n$  of size  $\Theta(n^{3/2} \log n)$  is *n*-universal for planar 3-trees. Assume for the remainder of this section that  $n^{\alpha} = 2^q$  for some positive integer  $q \in \mathbb{N}$ ; otherwise let  $S_n = S_{n'}$  for  $n' = 2^{\lceil \log_2 n \rceil}$ .

The point set  $S_n$  is constructed in two steps: we first choose a "sparse" set  $B_n$  of points from a  $14n \times 14n$  section of the integer lattice, and then "stretch" the points by the transformation  $(x, y) \rightarrow (x, (28n)^y)$ , as described below.

**Sparse grid.** Let  $A_n = \{(i, j) \in \mathbb{Z}^2 : 0 \le i, j \le 14n\}$  be an  $14n \times 14n$  section of the integer lattice. Let  $B_n \subset A_n$  be the set of points in  $A_n$  with at least one of the following three properties (refer to Fig. 2):

- (i, j) such that  $n^{\alpha}|ij;$
- (i+k, j+k) such that  $n^{\alpha}|i, n^{\alpha}|j$ , and  $k \in \{1, 2, \dots, n^{\alpha}\}$  (forward diagonals);
- (i+k, j-k) such that  $n^{\alpha}|i, n^{\alpha}|j$ , and  $k \in \{1, 2, \dots, n^{\alpha}\}$  (backward diagonals).

Note that for every  $0 \le i \le 14n$ , if  $n^{\alpha}|i$ , then all points  $(i, j) \in A_n$  are in  $B_n$ . We say that these points form a *full row*. Similarly, for every  $0 \le j \le 14n$ , if  $n^{\alpha}|j$ , then all points  $(i, j) \in A_n$  are in  $B_n$ , forming a *full column*. The points  $(i, j) \in A_n$ , with  $n^{\alpha}|i$  and  $n^{\alpha}|j$  lie at the intersection points of full rows and full columns.




Figure 2: (a) A pattern of points  $(i, j) \in \mathbb{Z}^2$  with 8|ij. (b) A pattern of forward and backward diagonals.

Stretched grid. We deform the plane by the following transformation.

$$\tau: \mathbb{R}^2 \to \mathbb{R}^2, \qquad (x, y) \to (x, (28n)^y).$$

For an integer point  $(i, j) \in \mathbb{Z}^2$ , we use the shorthand notation  $\tau(i, j) = \tau((i, j))$ . If  $A \subset \mathbb{R}^2$  is a rectangular section of the integer lattice (a *grid*), then we call the point set  $\tau(A) = \{\tau(p) : p \in A\}$  a *stretched grid*. Note that  $\tau$  translates every point vertically, and it translates points of the same *y*-coordinate by the same vector.

Universal point set for 3-trees. We are now in a position to define  $S_n$ . Let  $S_n = \tau(B_n)$ .

Similarly to [8], our illustrations show the "unstretched" point set  $B_n = \tau^{-1}(S_n)$  instead of  $S_n$ . The transformation  $\tau^{-1}$  maps line segments between points in  $S_n$  to Jordan arcs between grid points in  $B_n$ . In our figures, line segments are drawn as Jordan arcs that correctly represent the above-below relationship between segments and points (Fig. 3).

### 3.1 Properties of Sparse Grids

We first show that  $B_n$  contains  $O(n^{2-\alpha} \log n)$  points.

**Lemma 4** For every  $\alpha \in (0, 1]$ , the sparse grid  $B_n$  contains  $O(n^{2-\alpha} \log n)$  points.

**Proof.** It is enough to consider the case that  $n^{\alpha} = 2^q$  for some positive integer  $q \in \mathbb{N}$ . We count first the points  $(i, j) \in A_n$  such that  $2^q | ij$ . The grid  $A_n$  has 14n + 1 rows and 14n + 1 columns. If  $(i, j) \in A$ , then  $2^q | ij$ , hence  $2^k | i$  and  $2^{q-k} | j$  for some  $k = 0, 1, \ldots, q$ . There are exactly  $14n/2^k + 1$  values  $j, 0 \le j \le 14n$ , with  $2^{q-k} | j$ , and so the number of pairs  $(i, j) \in A_n$  with  $2^k | i$  and  $2^{q-k} | j$  is  $(14n/2^k + 1)(14n/2^{q-k} + 1)$ . Therefore, the total number of points  $(i, j) \in A_n$  is bounded above by

$$\sum_{k=0}^{q} \left(\frac{14n}{2^k} + 1\right) \left(\frac{14n}{2^{q-k}} + 1\right) \le q \cdot \frac{(14n)^2}{2^q} + 2 \cdot 2 \cdot 14n + 1 = O(n^{2-\alpha} \log n)$$

Consider now the points of the forward and backward diagonals. Every  $n^{\alpha}$ -th row and every  $n^{\alpha}$ -th column is full, and so  $B_n$  contains  $(14n^{1-\alpha} + 1) \cdot (14n^{1-\alpha} + 1) = O(n^{2-\alpha})$  points lying at a full column and a full row. Each such point column generates at most  $n^{\alpha} - 1$  points in a forward diagonal and  $n^{\alpha} - 1$  points in a backward diagonal. The total number of these points is  $O(n^{2-\alpha})$ .

The convex hull of  $A_n$ , denoted  $conv(A_n)$ , is a closed square of side length 14n. For an axis-aligned (open) rectangle  $R = (x_1, x_2) \times (y_1, y_2)$ , we introduce the following parameters:

- the width of R is  $w(R) = x_2 x_1$ ;
- the *height* of R is  $h(R) = y_2 y_1$ ;
- the *area* of R is  $area(R) = (x_2 x_1)(y_2 y_1)$ .

For example, if  $R_0 = int(conv(A_n))$ , then  $w(R_0) = 14n$ ,  $h(R_0) = 14n$ , and  $area(R_0) = (14n)^2$ .

Note also that the sparse grid contains at least one point in every sufficiently large axis-aligned rectangle.

**Lemma 5** Let  $R \subset \operatorname{conv}(A_n)$  be an open axis-aligned rectangle such that w(R) > 1, h(R) > 1 and  $\operatorname{area}(R) \ge 4 \cdot n^{\alpha}$ . Then  $B_n \cap R \neq \emptyset$ .

**Proof.** Let  $k \in \mathbb{N}$  be the largest integer such that  $2^k < w(R)$ ; and  $\ell \in \mathbb{N}$  be the largest integer such that  $2^{\ell} < h(R)$ . Then  $2^k \ge w(R)/2$ ,  $2^{\ell} \ge h(R)/2$ , and so  $2^{k+\ell} \ge \operatorname{area}(R)/4 \ge n^{\alpha} = 2^q$ . That is, we have  $k + \ell \ge q$ . Now R intersects a vertical line  $\ell_x : x = i$  such that  $2^k | i$ ; and it also intersect a horizontal line  $\ell_y : y = j$  such that  $2^{\ell} | j$ . The point  $(i, j) \in A_n$  is in R, and  $2^{k+\ell} | ij$ , as required.

**Lemma 6** Let  $R \subset \operatorname{conv}(A_n)$  be an open axis-aligned rectangle such that  $[w(R) > 1 \text{ and } h(R) > n^{\alpha}]$  or  $[w(R) > n^{\alpha} \text{ and } h(R) > 1]$ . Then there is a point  $(i, j) \in B_n \cap R$  on a forward and a backward diagonal.

**Proof.** On any vertical line  $\ell : x = i$  (resp., horizontal line  $\ell : y = i$ ),  $0 \le i \le 14n$ , the distance between two consecutive points on forward diagonals is  $n^{\alpha}$ . If  $h(R) \ge n^{\alpha}$ , then R contains a point of a forward diagonal on any line  $\ell : x = i$  that intersects R. Similarly, if  $w(R) \ge n^{\alpha}$ , then R contains a point of a forward diagonal on any line  $\ell : y = i$  that intersects R.

In our embedding algorithms (in Section 4), we translate some points  $p \in B_n$  vertically or horizontally by  $n^{\alpha}$ . We note here that the translated image of  $p \in B_n$  is either in  $B_n$  or outside of the bounding box of  $B_n$ .

**Lemma 7** Let  $p \in B_n$ , and translate p by a horizontal or vertical vector of length  $n^{\alpha}$  to another point p'. If  $p' \in \text{conv}(B_n)$ , then  $p' \in B_n$ .

**Proof.** Assume first that  $p = (i, j) \in A_n$  such that  $n^{\alpha}|ij$ . It is clear that  $n^{\alpha}|(i \pm n^{\alpha})j$  and  $n^{\alpha}|i(j \pm n^{\alpha})$ . Assume now that  $p = (i + k, j + k) \in A_n$  such that  $n^{\alpha}|i$  and  $n^{\alpha}|j$ . Then  $n^{\alpha}|i \pm n^{\alpha}$  and  $n^{\alpha}|j \pm n^{\alpha}$ . In both cases, if p' is still within conv $(B_n)$ , then it is also in  $B_n$ .

## 3.2 Properties of Stretched Grids

The purpose of transformation  $\tau$  is to establish the following property for the stretched grid  $\tau(A_n)$ .

**Lemma 8** Let  $(a_1, b_1), (a_2, b_2), (a_3, b_3) \in A_n$  such that  $(a_2, b_2)$  lies in the interior of the axis-aligned rectangle spanned by  $(a_1, b_1)$  and  $(a_3, b_3)$  (formally,  $a_1 < a_2 < a_3$  and either  $b_1 < b_2 < b_3$  or  $b_3 < b_2 < b_1$ ). Then  $\tau(a_2, b_2)$  lies below the line segment between  $\tau(a_1, b_1)$  and  $\tau(a_3, b_3)$ . (See Fig. 3.)

**Proof.** We may assume that  $b_1 < b_2 < b_3$ , since the other case can be treated analogously. Denote by L the line through  $\tau(a_1, b_1)$  and  $\tau(a_3, b_3)$ . Consider the following function in two variables:

$$D(x,y) = \begin{vmatrix} 1 & 1 & 1 \\ a_1 & a_3 & x \\ c_1 & c_3 & y \end{vmatrix} = a_3y - c_3x - a_1y + c_1x + a_1c_3 - c_1a_3.$$

The function D(x, y) is negative for all the points below L and positive for all the points above L. For  $\tau(a_2, b_2)$ , we have  $D(a_2, c_2) = c_3(a_1 - a_2) + a_2c_1 + c_2(a_3 - a_1) - c_1a_3 < c_3(a_1 - a_2) + a_2c_1 + c_2a_3 < -c_3 + 14nc_1 + 14nc_2 < -(28n)^{b_3} + 14n(28n)^{b_3-1} + 14n(28n)^{b_3-1} = 0$ . Hence  $\tau(a_2, b_2)$  is below the line L, as required.

$$p_1$$

Figure 3: A grid and three points  $p_1 = (a_1, b_1)$ ,  $p_2 = (a_2, b_2)$  and  $p_3 = (a_3, b_3)$  with  $a_1 < a_2 < a_3$  and  $b_1 < b_2 < b_3$ . The Jordan arcs between the points represent straight-line segments between the stretched points  $\tau(a_1, b_1)$ ,  $\tau(a_2, b_2)$  and  $\tau(a_3, b_3)$ . The rectangle  $\Box(\Delta)$  defined for the triangle for  $\Delta = \Delta(p_1, p_2, p_3)$  is shaded.

For each triangle  $\Delta$  determined by  $(a_1, b_1)$ ,  $(a_2, b_2)$ , and  $(a_3, b_3)$ , we define an open axis-aligned rectangle  $\Box(\Delta)$ . Assume, by permuting the indices if necessary, that  $\max(b_1, b_2) < b_3$ , and let

$$\Box(\Delta) = (\min(a_1, a_2), \max(a_1, a_2)) \times (\max(b_1, b_2), b_3).$$

**Lemma 9** Let  $(a_1, b_1), (a_2, b_2), (a_3, b_3) \in A_n$  such that  $\max(b_1, b_2) < b_3$ . Then for all  $p \in A_n \cap \Box(\Delta)$ , the point  $\tau(p)$  lies in the interior of the triangle determined by  $\tau(p_1), \tau(p_2)$ , and  $\tau(p_3)$ .

**Proof.** By Lemma 8,  $\tau(a_3, b_3)$  all points  $\tau(p)$ ,  $p \in A_n \cap \Box(\Delta)$ , lie above the line spanned by  $\tau(a_1, b_1)$  and  $\tau(a_2, b_2)$ . Consider now the position of  $a_3$  relative to  $a_1$  and  $a_2$ . Assume, without loss of generality, that  $a_1 < a_2$  (if  $a_1 = a_2$ , then  $\Box(\Delta) = \emptyset$ , and the conclusion trivially holds.)

If  $a_3 = a_1$ , then  $\tau(a_1, b_1)$  and  $\tau(a_3, b_3)$  span a vertical line, and the point  $\tau(a_2, b_2)$  and all points  $\tau(p)$ ,  $p \in A_n \cap \Box(\Delta)$ , lie to the right of this line. If  $a_3 < a_1$  (resp.,  $a_3 > a_1$ ), then  $\tau(a_2, b_2)$  and all points  $\tau(p)$ ,  $p \in A_n \cap \Box(\Delta)$ , lie above (resp., below) the line spanned by  $\tau(a_1, b_1)$  and  $\tau(a_3, b_3)$  by Lemma 8.

Similarly, If  $a_3 = a_2$ , then  $\tau(a_2, b_2)$  and  $\tau(a_3, b_3)$  span a vertical line, and the point  $\tau(a_1, b_1)$  and all points  $\tau(p)$ ,  $p \in A_n \cap \Box(\Delta)$ , lie on the left of this line. If  $a_3 < a_2$  (resp.,  $a_3 > a_2$ ), then  $\tau(a_1, b_1)$  and all points  $\tau(p)$ ,  $p \in A_n \cap \Box(\Delta)$ , lie below (resp., above) the line spanned by  $\tau(a_2, b_2)$  and  $\tau(a_3, b_3)$  by Lemma 8. In all cases, all points  $\tau(p)$ ,  $p \in A_n \cap \Box(\Delta)$ , lie in the interior of  $\Delta$ .

**Grid-embedding in a stretched grid.** The grid-embedding algorithm by de Fraysseix et al. [13] embeds every *n*-vertex planar graph on an  $(2n - 4) \times (n - 2)$  section of the integer lattice. Their algorithms also works on the stretched grid in place of the integer grid.

Specifically, we use their result in the following form. Suppose that  $G_m$  is a planar graph with  $m \in \mathbb{N}$  vertices and endowed with a given combinatorial embedding in which u, v and z are the vertices of the outer face. Let  $X, Y \subset \mathbb{N}$  be two sets of cardinality  $|X| \ge 2m$  and  $|Y| \ge m$ . Then G has a straight-line embedding such that the vertices are mapped to the stretched cross product  $\tau(X \times Y)$  of size at least  $2m^2$ ; the two endpoints of edge uv are mapped to  $\tau(\min X, \min Y)$  and  $\tau(\max X, \min Y)$ , respectively; and z is mapped to an arbitrary point in the top row  $\tau(X \times \max Y)$ . Furthermore, By Lemma 8, we can shift u or v vertically down to another point of the stretched grid (while keeping all other vertices fixed) without introducing any edge crossings. Similarly, we can shift z horizontally to any other point of the stretched grid without introducing any edge crossings.

Lemma 10 Let  $G_m$  be a planar 3-tree with  $m \in \mathbb{N}$  vertices and a combinatorial embedding in which u, v and z are the vertices of the outer face. Let  $p_1, p_2, p_3 \in B_n$ , and let  $R \subseteq \Box(\Delta(p_1, p_2, p_3))$  be a rectangle such that  $\operatorname{area}(R) > 8m^2n^{\alpha}$ , w(R) > 2m, and h(R) > m. Then  $G_m$  admits a planar straight-line embedding such that u, v, and z are mapped to  $p_1, p_2$ , and  $p_3$ , respectively, and the interior vertices of  $G_m$  are mapped to points  $\tau(p), p \in B_n \cap R$ .

**Proof.** It is enough to show that  $B_n \cap R$  contains a cross product  $X \times Y$  such that  $|X| \ge 2m$  and  $|Y| \ge m$ . Recall that  $n^{\alpha} = 2^q$  for some  $q \in \mathbb{N}$ . By decreasing the width and height of R, we obtain a rectangle  $R' \subseteq R$  with width  $w(R') > 2^k(2m)$ , height  $h(R') > 2^{q-k}m$ , and  $\operatorname{area}(R') > 2^q(2m^2)$ , for some integer  $k, 0 \le k \le q$ . The points  $(i, j) \in R'$ , with  $i \equiv 0 \mod 2^k$  and  $j \equiv 0 \mod 2^{q-k}$  are in  $B_n \cap \operatorname{int}(R)$  and form a required cross product  $X \times Y$  such that  $|X| \ge 2m$  and  $|Y| \ge m$ .

We can now embed u, v, and z at  $p_1, p_2$ , and  $p_3$ , respectively. The algorithm by de Fraysseix et al. [13] embeds the interior vertices of  $G_m$  to points  $\tau(p), p \in X \times Y \subset B_n \cap R$ , as required.

## 4 Embedding Algorithm

In this section, we show that for  $\alpha = 1/2$ , every *n*-vertex planar 3-tree admits a straight-line embedding such that the vertices are mapped to the set  $S_n$  of size  $\Theta(n^{3/2} \log n)$ .

**Overview.** Let G be a planar 3-tree with n vertices. We describe our embedding algorithm in term of the "unstretched" grid  $B_n$ . The function  $\tau$  maps this embedding into a straight-line embedding into  $S_n$ . Our embedding algorithm is guided by the tree T = T(G), which represents an incremental process that constructs G from a single triangle. Recall that  $T_{\Delta}$  denotes the subtree of T rooted at a node  $\Delta$ ; and  $V_{\Delta}$  denotes the set of vertices of G that correspond to nodes in  $T_{\Delta}$ .

Our algorithm *processes* the nodes  $\Delta \in V(T)$  in a breath-first traversal of T. When a triangle  $\Delta$  is already embedded in the point set  $S_n$ , then the rectangle  $\Box(\Delta)$  is well defined, the vertices  $V_{\Delta}$  are mapped to points in  $B_n \cap \Box(\Delta)$ . In order to maintain additional properties (invariant  $I_2$  below), we also maintain an open rectangle  $R(\Delta) \subseteq \Box(\Delta)$ , and require that the vertices  $V_{\Delta}$  be mapped into  $B_n \cap R(\Delta)$ . Intuitively,  $R(\Delta)$  is the region "allocated" for the vertices in  $V_{\Delta}$ .

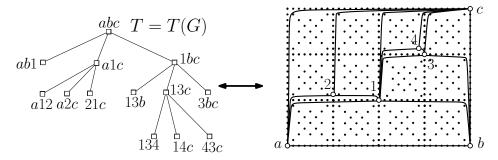


Figure 4: The embedding of a 3-tree G from Fig. 1 on a sparse grid.

When the breath-first traversal of T reaches a node  $\Delta \in V(T)$  such that  $\operatorname{area}(R(\Delta)) > 8n^{\alpha}\operatorname{weight}^{2}(\Delta)$ ,  $w(R(\Delta)) > 2\operatorname{weight}(\Delta)$ , and  $h(R(\Delta)) > \operatorname{weight}(\Delta)$ , then we complete the embedding of the vertices  $V_{\Delta}$  by Lemma 10. We call the set of nodes of T where these conditions are first satisfied the *fringe* of T. We show below that Lemma 10 becomes applicable by the time  $\operatorname{weight}(\Delta)$  drops below  $n^{1-\alpha}$ . For nodes  $\Delta \in V(T)$  below the fringe, there is no need to assign rectangles  $R(\Delta)$ .

When we process a node  $\Delta \in V(T)$  that is a parent of a hub, we shift some of the previously embedded vertices in horizontal or vertical direction (as described below), and shift the corers of rectangles  $R(\Delta')$ corresponding to previously processed nodes  $\Delta' \in V(T)$ , as well. Each shift operation changes the x- or y-coordinate of a point (with respect to the "unstretched" point set  $B_n$ ) by 0,  $n^{\alpha}$ , or  $2n^{\alpha}$ . The number of hubs is at most  $2n^{1-\alpha}$  by Lemma 3, so the x- and y-coordinate of each vertex may be shifted by at most  $2n^{1-\alpha} \cdot 2n^{\alpha} = 4n$ . To allow sufficient space for these operations, we initially start with a  $10n \times 10n$  section of the sparse grid  $B_n$ , and the shift operations may expand the bounding box to up to  $14n \times 14n$ .

**Invariants.** For all nodes  $\Delta \in V(T)$  on or above the fringe of T, we maintain the following invariants.

- $I_1 \ R(\Delta) \subseteq \Box(\Delta).$
- $I_2$  If weight  $(\Delta) \ge n^{\alpha}$ , then the lower-left corner of  $R(\Delta)$  is in a forward diagonal, and the lower-right corner of  $R(\Delta)$  is in a backward diagonal of  $B_n$ .
- $I_3$  At least one of the following two conditions is satisfied:

$$\operatorname{area}(R(\Delta)) \geq 100n \operatorname{weight}(\Delta);$$
(1)  
$$\operatorname{area}(R(\Delta)) > 8n^{\alpha} \operatorname{weight}^{2}(\Delta), w(R(\Delta)) > 2 \operatorname{weight}(\Delta), \text{ and } h(R(\Delta)) > \operatorname{weight}(\Delta).$$
(2)

Condition (2) implies that  $\Delta$  is on the fringe, and the vertices  $V_{\Delta}$  can be embedded by Lemma 10.

**Initialization.** Denote by *abc* the initial triangle of *G*, with *a* labeled left, *b* labeled right and *c* labeled top. Then we have  $T = T_{abc}$ . Let R(abc) be the interior of bounding box of a  $10n \times 10n$  section of  $B_n$ . Embed *a* and *b* to the lower-left and lower-right corners of R(abc), respectively. Embed *c* in the upper-right corner of R(abc) (see Fig. 4). It is clear that invariants  $I_1$ – $I_3$  are satisfied for *abc*.

**One recursive step.** Assume that the vertices of triangle  $\Delta \in V(T)$  have already been embedded and we are given a rectangle  $R(\Delta)$  satisfying invariants  $I_1-I_3$ . If  $\Delta$  is on the fringe of T, then the embedding of the vertices  $V_{\Delta}$  is completed by Lemma 10, and the subtree  $T_{\Delta}$  is removed from further consideration.

In the remainder of this section, we assume that node  $\Delta$  is strictly above the fringe, where invariant  $I_3$  is satisfied with (1) rather than (2). Note that  $w(R(\Delta)) \leq 14n$  and  $h(R(\Delta)) \leq 14n$  since the bounding box of  $B_n$  is a  $14n \times 14n$  square. These upper bounds, combined with (1), yield the following lower bounds for heavy nodes:

$$w(R(\Delta)) > 7 \text{weight}(\Delta)$$
 and  $h(R(\Delta)) > 7 \text{weight}(\Delta)$ . (3)

Since  $\Delta$  does not satisfy (2) despite (3), we have  $\operatorname{area}(R(\Delta)) \leq 8n^{\alpha} \operatorname{weight}^2(\Delta)$ . This, combined with (1), yields

weight(
$$\Delta$$
)  $\ge 12.5n^{1-\alpha}$ . (4)

Ideal location for a vertex. Denote the bottom, left and right child of  $\Delta$ , respectively, by  $\Delta_1$ ,  $\Delta_2$  and  $\Delta_3$ . Suppose that  $R(\Delta) = (a, b) \times (c, d)$ . We wish to place the vertex v corresponding to  $\Delta$  at some point  $p \in B_n \cap R(\Delta)$ . The point  $p \in B_n \cap R(\Delta)$  subdivides  $R(\Delta)$  into a bottom, left, and right rectangle,  $\Box(\Delta_1) \cap R(\Delta)$ ,  $\Box(\Delta_2) \cap R(\Delta)$ , and  $\Box(\Delta_3) \cap R(\Delta)$  corresponding to  $\Delta_1$ ,  $\Delta_2$ , and  $\Delta_3$ . We choose an "ideal" location for v (which may not a point in  $B_n$ ) that would ensure that the area of  $R(\Delta)$  is distributed among the rectangles  $R(\Delta_i)$ , i = 1, 2, 3, proportionally to weight( $\Delta_i$ ), maintaining (1). Refer to Fig. 5a. Recall that

weight(
$$\Delta$$
) = weight( $\Delta_1$ ) + weight( $\Delta_2$ ) + weight( $\Delta_3$ ) + 1

Partition the area of  $R(\Delta)$  into a top and a bottom part by a horizontal line  $\ell_y$  in ratio

$$\left(\operatorname{weight}(\Delta_2) + \operatorname{weight}(\Delta_3) + \frac{2}{3}\right) : \left(\operatorname{weight}(\Delta_1) + \frac{1}{3}\right).$$

Partition the top area of  $R(\Delta)$  into a left and a right part by a vertical line  $\ell_x$  in ratio

$$\left(\operatorname{weight}(\Delta_2) + \frac{1}{3}\right) : \left(\operatorname{weight}(\Delta_3) + \frac{1}{3}\right).$$

The ideal location for vertex v is the intersection point  $\ell_x \cap \ell_y$ . Note that the ideal location is in the interior of  $R(\Delta)$  even if weight $(\Delta_1)$ , weight $(\Delta_3)$ , or weight $(\Delta_3)$  is 0. If we place vertex v at  $\ell_x \cap \ell_y$ , then  $R(\Delta)$  is partitioned among the rectangles  $R(\Delta_i)$ , i = 1, 2, 3, such that

$$\operatorname{area}(R(\Delta_i)) \ge \operatorname{area}(R(\Delta)) \frac{\operatorname{weight}(\Delta_i)}{\operatorname{weight}(\Delta)}.$$
 (5)

It is clear that if  $\Delta$  satisfies (2) and its children satisfy (5) for i = 1, 2, 3, then the children also satisfy (2).

Unfortunately, the ideal location is not necessarily in  $B_n$  (and often not in  $A_n$ ). Inevitably, some of the constraints have to be relaxed. We distinguish several cases: When one of the children of  $\Delta$  is a hub, we snap vertex v to a point in  $B_n$  near the ideal location, and shift some of the previously embedded vertices (as explained below) to restore the lower bounds in (5). When none of the children of  $\Delta$  is a hub, then two or three of its children are light by Lemma 2: we maintain invariant  $I_3$  by establishing either (1) or (2) for every child of  $\Delta$ .

**Case 1: one of the children of**  $\Delta$  **is a hub.** We wish to embed the vertex v corresponding to  $\Delta$  so that invariant  $I_2$  is maintained for all children of  $\Delta$  (at least one of them is a hub). We will shift the previously embedded vertices and rectangles by 0,  $n^{\alpha}$  or  $2n^{\alpha}$ , and embed the vertex v corresponding to  $\Delta$  into a point "near" its ideal location.

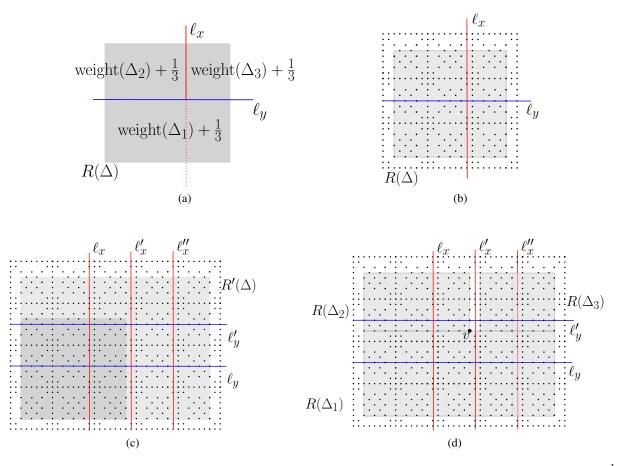


Figure 5: (a) The lines  $\ell_x$  and  $\ell_y$  partition  $\operatorname{area}(R(\Delta))$  proportionally to the weights  $\operatorname{weight}(\Delta_i) + \frac{1}{3}$ , i = 1, 2, 3. (b) The lines  $\ell_x$  and  $\ell_y$  define the ideal location of a vertex v. (c) Shift every corner on the right of  $\ell_x$  by  $2n^{\alpha}$  to the right, and every corner above  $\ell_y$  by  $n^{\alpha}$  up. (d) The location of vertex v, and the rectangles  $R(\Delta_1), R(\Delta_2)$ , and  $R(\Delta_3)$ .

Let  $\ell_x$  and  $\ell_y$  be the vertical and horizontal lines that define the ideal location for v (Fig. 5b). By definition, both intersect the interior of rectangle  $R(\Delta)$ . For all previously embedded vertices and all corners of previously defined rectangles R(.), if they lie on or to the right of of line  $\ell_x$ , then increase their x-coordinates by  $2n^{\alpha}$ ; if they lie on or above the line  $\ell_y$ , then increase their y-coordinates by  $2n^{\alpha}$ . Note that the width (resp., height) of all previously defined rectangles increases by 0 or  $2n^{\alpha}$  (resp., 0 or  $n^{\alpha}$ ). In particular,  $R(\Delta)$  is expanded to a rectangle  $R'(\Delta)$  whose width and height are  $w(R(\Delta)) + 2n^{\alpha}$  and  $h(R(\Delta)) + n^{\alpha}$ , respectively. Let  $\ell'_y$  be a horizontal line at distance  $n^{\alpha}$  above  $\ell_y$ ; and let  $\ell'_x$  and  $\ell''_x$  be two vertical lines at distance  $n^{\alpha}$  and  $2n^{\alpha}$  to the right of  $\ell_x$  (Fig. 5c).

We now embed vertex v at a point  $B_n \cap R'(\Delta)$ , and define rectangles  $R(\Delta_i)$  for i = 1, 2, 3. We shall choose the rectangles  $R(\Delta_i)$ , i = 1, 2, 3, such that their widths and heights are at least as as large as if v were placed at the ideal location in  $R(\Delta)$ . In addition, we also ensure that the lower left (resp., lower right) corner of  $R(\Delta_i)$ , i = 1, 2, 3, lies on a forward diagonal (resp., backward diagonal), thereby establishing invariant  $I_2$  for all children of  $\Delta$ .

We define  $R(\Delta_i)$ , i = 1, 2, 3, as follows (refer to Fig. 5d). The bottom child of  $\Delta$  is  $\Delta_1$ . Let the bottom side of  $R(\Delta_i)$  be the bottom side of  $R'(\Delta)$ , and let its top side be the unique segment between  $\ell_y$  and  $\ell_y$  such that the height of  $R(\Delta_i)$  is a multiple of  $n^{\alpha}$ . Since the lower left (right) corner of both  $R(\Delta)$  and  $R'(\Delta)$  are on a forward (backward) diagonal by invariant  $I_2$ , this is also true for  $R(\Delta_1)$ . Since the height of  $R(\Delta_1)$  is a multiple of  $n^{\alpha}$ , the upper left (right) corner of  $R(\Delta_1)$  is also on a forward (backward) diagonal.

Let the lower left corner of  $R(\Delta_2)$  be the upper left corner of  $R(\Delta_1)$ , and choose x-coordinate of the lower right corner of  $R(\Delta_2)$  between lines  $\ell_x$  and  $\ell'_x$  such that it is on a backward diagonal. Similarly, let the lower right corner of  $R(\Delta_3)$  be the upper right corner of  $R(\Delta_1)$ , and choose the x-coordinate of its lower left corner between lines  $\ell'_x$  and  $\ell''_x$  such that it is on a forward diagonal. Let top side of both  $R(\Delta_2)$  and  $R(\Delta_3)$ be part of the top side of  $R'(\Delta)$ . Finally, embed vertex v at the lower right corner of  $R(\Delta_2)$ .

This ensures  $R(\Delta) \subseteq \Box(\Delta_i) \cap R'(\Delta)$  for i = 1, 2, 3, maintaining invariant  $I_1$ . Note that the width and height of the rectangle  $R(\Delta_i)$  are at least as large as if v were placed at the ideal location within in  $R(\Delta)$ , establishing (3) hence (1) for i = 1, 2, 3. Invariants  $I_1 - I_3$  are maintained for  $\Delta_1, \Delta_2$ , and  $\Delta_3$ .

**Preliminaries for Cases 2 and 3.** In the remaining cases, the children of  $\Delta$  are not hubs. By Lemma 2,  $\Delta$  has at most one heavy child. For the one possible heavy child  $\Delta_i$ ,  $i \in \{1, 2, 3\}$ , we shall choose a rectangle  $R(\Delta_i)$  satisfying (1); and we establish (2) for two light children of  $\Delta$ .

**Case 2: the children of**  $\Delta$  **are not hubs, and the left and right children are light.** In this case, we use the following strategy (refer to Fig. 6a). We choose pairwise disjoint "preliminary" rectangles  $R_0(\Delta_1)$ ,  $R_0(\Delta_2)$ , and  $R_0(\Delta_3)$  in  $R(\Delta)$  such that  $R_0(\Delta_1)$  satisfies (1); and  $R_0(\Delta_2)$  and  $R_0(\Delta_3)$  satisfy (2). We also choose a rectangular region  $Q \subset R(\Delta)$  such that placing v at any point in Q yields  $R_0(\Delta_i) \subset \Box(\Delta_i)$ , for i = 1, 2, 3. Finally, we show that Q contains a point from a full column. We place v at an arbitrary point in  $Q \cap B_n$ , and put  $R(\Delta_i) = \Box(\Delta_i) \cap R(\Delta)$ .

Let  $\delta_1 = \text{weight}(\Delta_2) + \text{weight}(\Delta_3) + 2/3$ . Recall that the horizontal line  $\ell_y$  partitions the area of  $R(\Delta)$  into a top and a bottom part in ratio  $\delta_1$ : (weight( $\Delta_1$ ) + 1/3). Decompose the top part of  $R(\Delta)$  into 6 congruent rectangles by a horizontal line and two vertical lines. Now, let  $R_0(\Delta_2)$  and  $R_0(\Delta_3)$  be the upper left and upper right congruent rectangles, respectively, and let Q be the lower middle rectangle (see Fig. 6a).

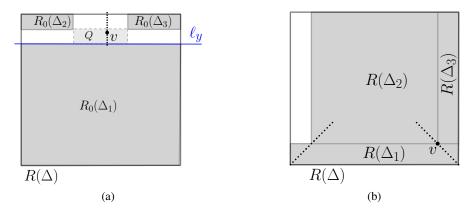


Figure 6: (a) When the left and right children are light (Case 2), vertex v is placed on a full column. (b) When the left or right child is heavy (Case 3), vertex v is placed on a forward or backward diagonal.

The height  $h(Q) = h(R_0(\Delta_2)) = h(R_0(\Delta_3))$  of the congruent rectangles is bounded by

$$h(Q) = \frac{h(R(\Delta))}{2} \cdot \frac{\delta_1}{\operatorname{weight}(\Delta)} \ge \frac{7\operatorname{weight}(\Delta)}{2} \cdot \frac{\delta_1}{\operatorname{weight}(\Delta)} = \frac{7\delta_1}{2} \ge \frac{7(2/3)}{2} = \frac{7}{3}.$$

Their width is  $w(Q) = w(R_0(\Delta_2)) = w(R_0(\Delta_3)) = \frac{1}{3}w(R(\Delta)) > 29n^{1-\alpha}$ , using (3) and (4). Hence  $w(Q) \ge n^{\alpha}$  when  $\alpha \le 1/2$ , and so Q contains a point on a full column of  $B_n$ .

We place v at an arbitrary point in  $Q \cap B_n$ , and put  $R(\Delta_i) = \Box(\Delta_i) \cap R(\Delta)$  for i = 1, 2, 3. The lower left (resp., lower right) corner of  $R(\Delta_1)$  is the same as that of  $R(\Delta)$ , which establishes invariant  $I_2$  for  $\Delta_1$ . Note that  $\Delta_1$  satisfies (1), since  $\operatorname{area}(R(\Delta_1)) \ge \operatorname{area}(R_0(\Delta_1))$ . We show that  $\Delta_2$  and  $\Delta_3$  satisfy (2). For i = 2, 3, we have  $w(R(\Delta_i)) \ge w(R_0(\Delta_i)) \ge 29n^{1-\alpha} \ge n^{\alpha} \ge \operatorname{weight}(\Delta_i)$ ;  $h(R(\Delta_i)) \ge h(R_0(\Delta_i)) \ge \frac{7}{3}\delta_1 \ge \operatorname{weight}(\Delta_i)$ ; and  $\operatorname{area}(R(\Delta_i))$  is bounded by

$$\operatorname{area}(R(\Delta_i)) = w(R(\Delta_i))h(R(\Delta_i)) \ge \frac{w(R(\Delta))}{3} \cdot \frac{h(R(\Delta))\delta_1}{\operatorname{weight}(\Delta_1) + 1/3} \ge \frac{\operatorname{area}(R(\Delta))\delta_1}{3\operatorname{weight}(\Delta)} \\ \ge \frac{100n\operatorname{weight}(\Delta)\delta_1}{3\operatorname{weight}(\Delta)} > 33n\delta_1 > 33n\operatorname{weight}(\Delta_i) \ge 33n^{1-\alpha}\operatorname{weight}^2(\Delta_i),$$

which is more than  $n^{\alpha}$  weight<sup>2</sup> $(\Delta_i)$  when  $\alpha \leq 1/2$ .

Case 3: the children of  $\Delta$  are not hubs, and the left or right child of  $\Delta$  is heavy Assume that  $\Delta_2$  is heavy (the case that  $\Delta_3$  is heavy is treated analogously). Let  $\delta_2 = \text{weight}(\Delta_1) + \text{weight}(\Delta_3) + 1$ . We distinguish between two possibilities.

**Case 3A:**  $4\delta_2 n^{\alpha} \le w(R(\Delta))$  and  $4\delta_2 n^{\alpha} \le h(R(\Delta))$  Refer to Fig. 6b. Place vertex v corresponding to  $\Delta$  at  $(c + 2\delta_2, b - 2\delta_2)$  on a forward diagonal, and assign the rectangles  $R(\Delta_1) = (a, b) \times (c, c + 2\delta_2)$ ,  $R(\Delta_2) := (a + 2\delta_2, b - 2\delta_2) \times (c + 2\delta_2, d)$ ; and  $R(\Delta_3) = (d - 2\delta_2, d) \times (c + 2\delta_2, d)$ . Note that the lower-left (resp., lower-right) corner of  $R(\Delta_2)$  is on a forward (resp., backward) diagonal of  $B_n$ , establishing invariant  $I_3$ .

By construction, rectangles  $R(\Delta_i)$ , i = 1, 2, 3, satisfy invariants  $I_1$  and  $I_2$ . We establish (1) for  $\Delta_2$ :

$$\operatorname{area}(R(\Delta_2)) = [w(R(\Delta)) - 4\delta_2] \cdot [h(R(\Delta)) - 2\delta_2] \ge \operatorname{area}(R(\Delta)) - [2w(\Delta) + 4h(\Delta)]\delta_2$$
  

$$\ge 100n\operatorname{weight}(\Delta) - 6 \cdot 14n\delta_2 \ge 100n(\operatorname{weight}(\Delta) - \delta_2) = 100n\operatorname{weight}(\Delta_2).$$

For  $\Delta_1$  and  $\Delta_3$ , we establish (2). We have  $w(R(\Delta_1)) = w(R(\Delta)) \ge 4\delta_2 n^{\alpha} \ge 4 \text{weight}(\Delta_1) n^{\alpha}$  and  $h(R(\Delta_3)) = h(R(\Delta)) - 2\delta_2 \ge (4\delta_2 - 2\delta_2/n^{\alpha})n^{\alpha} \ge (4\text{weight}(\Delta_3) - 2)n^{\alpha}$ . On the other hand,  $h(R(\Delta_1)) = w(R(\Delta_3)) = 2\delta_2 \ge 2 \text{weight}(\Delta_1) + 2$ ,  $2 \text{weight}(\Delta_3) + 2$  by construction.

**Case 3B:**  $4\delta_2 n^{\alpha} > w(R(\Delta))$  or  $4\delta_2 n^{\alpha} > h(R(\Delta))$  In this case, we follow a strategy similar to Case 2 (refer to Fig. 7b). We choose pairwise disjoint "preliminary" rectangles  $R_0(\Delta_1)$ ,  $R_0(\Delta_2)$ , and  $R_0(\Delta_3)$  in  $R(\Delta)$  such that  $R_0(\Delta_2)$  satisfies (1); and  $R_0(\Delta_1)$  and  $R_0(\Delta_3)$  satisfy (2). We also choose a rectangular region  $Q \subset R(\Delta)$  such that placing vertex v at any point in Q yields  $R_0(\Delta_i) \subset \Box(\Delta_i)$ , for i = 1, 2, 3. Finally, we show that Q contains a point on backward diagonal by Lemma 6. We place v at such a point  $p \in Q$ . Choose  $R(\Delta_3)$  such that  $R_0(\Delta_3) \subseteq R(\Delta_3)$ , its lower right corner is p on a backward diagonal, and its lower left corner is a symmetric point p' on a forward diagonal.

Partition the area of  $R(\Delta)$  into a top and a bottom part by a horizontal line  $\ell_0$  in ratio (Fig. 7a)

$$\left(\operatorname{weight}(\Delta_2) + \frac{2}{3}\delta_2\right) : \frac{\delta_2}{3}$$

Partition the top area of  $R(\Delta)$  into a left, middle, and right part by two vertical lines,  $\ell_1$  and  $\ell_2$ , in ratio

$$\frac{\delta_2}{3}$$
 : weight( $\Delta_2$ ) :  $\frac{\delta_2}{3}$ .

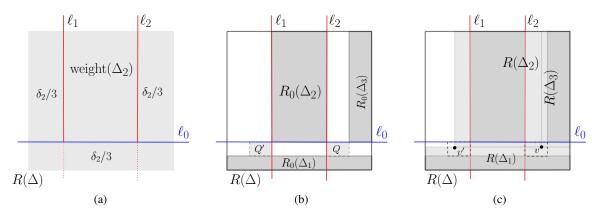


Figure 7: (a) The lines  $\ell_0$ ,  $\ell_1$ , and  $\ell_2$  partition the area of  $R(\Delta)$  proportionally to  $\delta_2/3$ , weight( $\Delta_2$ ),  $\delta_2/3$ , and  $\delta_2/3$ . (b) We define "preliminary" rectangles  $R_0(\Delta_i)$ , i = 1, 2, 3, and a rectangle Q. (c) Vertex v is placed at a point in  $B_n \cap Q$  lying on a backward diagonal.

Let  $R_0(\Delta_1)$  be the lower half of the part of  $R(\Delta)$  below  $\ell_0$ , as indicated in Fig. 7b. Let  $R_0(\Delta_2)$  be the upper middle part of  $R(\Delta)$ . Let  $R_0(\Delta_3)$  be the right half of the upper right part of  $R(\Delta)$ . Note that  $\operatorname{area}(R_0(\Delta_2)) = \operatorname{area}(R(\Delta))\operatorname{weight}(\Delta_2)/\operatorname{weight}(\Delta)$ . We choose Q to be the rectangle above  $R_0(\Delta_1)$ , below  $\ell_0$ , to the right of  $R_0(\Delta_2)$ , and to the left of  $R_0(\Delta_3)$ . Observe that placing vertex v at any point in Q yields  $R_0(\Delta_i) \subset \Box(\Delta_i)$  for i = 1, 2, 3.

We show that Q contains a point on backward diagonal of  $B_n$ . The width of Q is bounded by

$$w(Q) = \frac{1}{2}w(R(\Delta)) \cdot \frac{\delta_2/3}{\operatorname{weight}(\Delta_3) + 2\delta_2/3} \ge \frac{w(R(\Delta))\delta_2}{6\operatorname{weight}(\Delta)}.$$
(6)

Similarly, the height of Q is bounded by

$$h(Q) = \frac{1}{2}h(R(\Delta)) \cdot \frac{\delta_2/3}{\operatorname{weight}(\Delta)} = \frac{h(R(\Delta))\delta_2}{6\operatorname{weight}(\Delta)}.$$
(7)

Using the trivial bound  $\delta_2 \ge 1$  and (3), we derive w(Q) > 7/6 > 1 and h(Q) > 7/6 > 1. However, we have  $4\delta_2 n^{\alpha} > w(R(\Delta))$  or  $4\delta_2 n^{\alpha} > h(R(\Delta))$  in Case 3B. Combining  $4\delta_2 n^{\alpha} > h(R(\Delta))$  with (6), we obtain

$$w(Q) > \frac{w(R(\Delta))h(R(\Delta))}{24n^{\alpha} \text{weight}(\Delta)} = \frac{\operatorname{area}(R(\Delta))}{24n^{\alpha} \text{weight}(\Delta)} \ge \frac{100n \operatorname{weight}(\Delta)}{24n^{\alpha} \operatorname{weight}(\Delta)} = \frac{25n^{1-\alpha}}{6}.$$

Similarly, the combination of  $4\delta_2 n^{\alpha} > w(R(\Delta))$  and (7) gives

$$h(Q) > \frac{h(R(\Delta))w(R(\Delta))}{24n^{\alpha} \text{weight}(\Delta)} = \frac{\operatorname{area}(R(\Delta))}{24n^{\alpha} \text{weight}(\Delta)} \ge \frac{100n \operatorname{weight}(\Delta)}{24n^{\alpha} \operatorname{weight}(\Delta)} = \frac{25n^{1-\alpha}}{6}$$

Consequently, there is a point  $p \in B_n \cap Q$  on a backward diagonal by Lemma 6 when  $\alpha \leq 1/2$ . Since  $R(\Delta)$  satisfies invariant  $I_2$ , there is a point  $p' \in B_n$  on a forward diagonal with the same y-coordinate as p, to the left of  $R_0(\Delta_2)$ . We place vertex v at p; define  $R(\Delta_1) = \Box(\Delta_1) \cap R(\Delta)$ ,  $R(\Delta_3) = \Box(\Delta_3) \cap R(\Delta)$ . Let  $R(\Delta_2)$  be a rectangle in  $\Box(\Delta_2)$  such that its lower left and lower right corners are p' and p, respectively, and its top side is contained in the top side of  $R(\Delta)$ .

Note that  $R_0(\Delta_i) \subset R(\Delta_i)$ , for i = 1, 2, 3. This establishes (1) for  $\Delta_2$ . Since  $\delta_2 = \text{weight}(\Delta_1) + \text{weight}(\Delta_3) + 1$ , this also implies the bound  $\text{area}(R(\Delta_i)) \geq \frac{25}{3}n \text{weight}(\Delta_i)$  for i = 1, 3, which immediately implies (2) for  $\Delta_1$  and  $\Delta_3$ .

This concludes the description of the embedding algorithm. Since all invariants are maintained, our algorithm embeds G into  $B_n$ . The function  $\tau$  maps this embedding to a straight-line embedding in  $S_n$ , completing the proof of Theorem 1.

## 5 Conclusion

We have presented a set  $S_n$  of  $O(n^{3/2} \log n)$  points in the plane such that every *n*-vertex planar 3-tree has a straight-line embedding where the vertices are mapped into  $S_n$ . We do not know what is the minimum size of an *n*-universal point set for planar 3-trees. The point set  $S_n$ ,  $n \in \mathbb{N}$ , certainly admits some other *n*-vertex planar graphs, as well. It remains to be seen whether  $S_n$  is *n*-universal for all *n*-vertex planar graphs.

**Acknowledgements.** We are grateful to Vida Dujmović and David Wood for their encouragement and for repeatedly posing the universal point set problem for 2-trees and planar 3-trees.

## References

- P. Angelini, G. Di Battista, M. Kaufmann, T. Mchedlidze, V. Roselli, and C. Squarcella, Small point sets for simply-nested planar graphs, in: *Proc. 19th Symposium on Graph Drawing (GD'11)*, vol. 7034 of *LNCS*, Springer, 2012, pp. 75–85.
- [2] M. J. Bannister, Z. Cheng, W. E. Devanny, and D. Eppstein, Superpatterns and universal point sets, arXiv:1308.0403.
- [3] T. Biedl, Small drawings of outerplanar graphs, series-parallel graphs, and other planar graphs, *Discrete Computational Geometry* **45** (2011), 141–160.
- [4] T. Biedl and M. Vatshelle, The point-set embeddability problem for plane graphs, in: *Proc. Symposuum on Computational Geometry*, ACM Press, 2011, pp. 41–50.
- [5] T. Biedl and L. E. Ruiz Velázquez, Drawing planar 3-trres with given face areas, *Computational Geometry: Theory and Applications* **46** (2013), 276–285.
- [6] P. Bose, On embedding an outer-planar graph in a point set, *Computational Geometry: Theory and Applications* **23** (3) (2002), 303–312.
- [7] F.-J. Brandenburg, Drawing planar graphs on  $\frac{8}{9}n^2$  area, *Electronic Notes in Discrete Mathematics* **31** (2008), 37–40.
- [8] B. Bukh, J. Matoušek, and G. Nivasch, Lower bounds for weak epsilon-nets and stair-convexity, *Israel Journal of Mathematics* 182 (2011), 199–228.
- [9] S. Cabello, Planar embeddability of the vertices of a graph using a fixed point set is NP-hard, *Journal of Graph Algorithms and Applications* **10** (2) (2006), 353–363.
- [10] M. Chrobak and G. Kant, Convex grid drawings of 3-connected planar graphs, *Internat. J. Comput. Geom. Appl.* 7 (1997), 211–223.
- [11] M. Chrobak and H. J. Karloff, A lower bound on the size of universal sets for planar graphs, SIGACT News 20 (4) (1989), 83–86.
- [12] M. Chrobak and T. Payne, A linear time algorithm for drawing a planar graph on a grid, *Information Processing Letters* **54** (1995), 241–246.
- [13] H. de Fraysseix, J. Pach, and R. Pollack, How to draw a planar graph on a grid, *Combinatorica* **10** (1) (1990), 41–51.
- [14] G. Di Battista and F. Frati, Small area drawings of outerplanar graphs, *Algorithmica* **54** (1) (2009), 25–53.

- [15] D. Dolev, F. T. Leighton, and H. Trickey, Planar embedding of planar graphs, in: Advances in Computing Research, F. Preparata, Ed., vol. 2. JAI Press Inc., London, 1984.
- [16] V. Dujmović, W. Evans, S. Lazard, W. Lenhart, G. Liotta, D. Rappaport, and S. Wismath, On point-sets that support planar graphs, *Computational Geometry: Theory and Applications* **46** (1) (2013), 29–50.
- [17] S. Durocher and D. Mondal, On the hardness of point-set embeddability, in: Proc. 6th Workshop on Algorithms and Computation (WALCOM'12), LNCS 7157, Springer, 2012, pp. 148–159.
- [18] S. Durocher and D. Mondal, Plane 3-trees: embeddability and approximation, in *Proc. 13th Algorithms and Data Structures Symposium (WADS)* LNCS 8037, Springer, 2013, pp. 291–303.
- [19] S. Durocher, D. Mondal, R. I. Nishat, M. S. Rahman, and S. Whitesides, Embedding plane 3-trees in ℝ<sup>2</sup> and ℝ<sup>3</sup>, in: *Proc. 19th Symposium on Graph Drawing (GD'11)*, LNCS 7034, Springer, 2012, pp. 39–51.
- [20] H. Everett, S. Lazard, G. Liotta, and S. Wismath, Universal sets of *n* points for one-bend drawings of planar graphs with *n* vertices, *Discrete and Computational Geometry* **43** (2) (2010), 272–288.
- [21] I. Fáry, On straight lines representation of plane graphs, *Acta Scientiarum Mathematicarum (Szeged)* **11** (1948), 229–233.
- [22] M. I. Hossain, D. Mondal, M. S. Rahman, and S. A. Salma, Universal line-sets for drawing planar 3-trees, in *Proc. 6th Conference on Algorithms and Computation (WALCOM'12)*, LNCS 7157, Springer, 2012, pp 136-147
- [23] F. Frati, Lower bounds on the area requirements of series-parallel graphs, *Discrete Mathematics and Theoretical Computer Science* **12** (5) (2010), 139–174.
- [24] F. Frati and M. Patrignani, A note on minimum-area straight-line drawings of planar graphs, in: *Proc. 15th Symposium on Graph Drawing (GD'07)*, LNCS 4875, Springer, 2008, pp. 339–344.
- [25] P. Gritzmann, B. Mohar, J. Pach, and R. Pollack, Embedding a planar triangulation with vertices at specified positions, *American Mathematic Monthly* 98 (1991), 165–166.
- [26] M. Kurowski, A 1.235 lower bound on the number of points needed to draw all *n*-vertex planar graphs, *Information Processing Letters* **92** (2004), 95–98.
- [27] D. Mondal, Embedding a planar graph on a given point set, M.Sci. thesis, University of Manitoba, Winnipeg, MB, 2012.
- [28] R. Nishat, D. Mondal, and M. S. Rahman, Point-set embeddings of plane 3-trees, *Computational Geometry: Theory and Applications* 45 (3) (2012), 88–98.
- [29] W. Schnyder, Embedding planar graphs in the grid, in: *Proc. 1st Symposium on Discrete Algorithms*, ACM Press, 1990, pp. 138–147.
- [30] X. Zhou, T. Hikino, T. Nishizeki, Small grid drawings of planar graphs with balanced partition, *Journal of Combinatorial Optimization* 24 (2) (2012), pp. 99–115.