Rate-independent dynamics and Kramers-type phase transitions in nonlocal Fokker-Planck equations with dynamical control

Michael Herrmann* Barbara Niethammer Juan J.L. Velázquez November 12, 2018

Abstract

The hysteretic behavior of many-particle systems with non-convex free energy can be modeled by nonlocal Fokker-Planck equations that involve two small parameters and are driven by a time-dependent constraint. In this paper we consider the fast reaction regime related to Kramers-type phase transitions and show that the dynamics in the small-parameter limit can be described by a rate-independent evolution equation with hysteresis. For the proof we first derive mass-dissipation estimates by means of Muckenhoupt constants, formulate conditional stability estimates, and characterize the mass flux between the different phases in terms of moment estimates that encode large deviation results. Afterwards we combine all these partial results and establish the dynamical stability of localized peaks as well as sufficiently strong compactness results for the basic macroscopic quantities.

Keywords: nonlocal Fokker-Planck equations, multi-scale dynamics of PDE and gradient flows,

mass-dissipation estimates, Kramers' formula in time-dependent potentials,

rate-independent models for hysteresis and phase transitions

MSC (2000): 35B40, 35Q84, 82C26, 82C31

Contents

1	Introduction	2		
2	Preliminaries 2.1 Assumptions on the potential, the parameter, and the data 2.2 Existence and properties of solutions 2.3 Heuristic description of the fast reaction regime 2.4 Rate-independent model for the limit dynamics 2.5 Overview on the proof strategy 3.6 3.7 3.8 3.9 3.9 3.9 3.9 3.9 3.9 3.9 3.9 3.9 3.9			
3	Auxiliary results	15		
	3.1 Mass-dissipation estimates	16 18 22 24 25 26 31 31		
4	Justification of the limit dynamics			
	Approximation by stable peaks35Continuity estimates for σ 39Passage to the limit $\nu \to 0$ 40			
A	Solutions to the nonlocal Fokker-Planck equation 43			
в	Solutions to the limit model 48			

^{*}Institute for Computational and Applied Mathematics, University of Münster, michael.herrmann@uni-muenster.de

[†]Institute for Applied Mathematics, University of Bonn, niethammer@iam.uni-bonn.de

[‡]Institute for Applied Mathematics, University of Bonn, velazquez@iam.uni-bonn.de

1 Introduction

It is an ubiquitous and intriguing question in the mathematical analysis under which conditions the dynamics of a given high-dimensional system with small parameters can be described by lowdimensional, reduced evolution equations. In this paper we answer this question, at least partially, for a particular example, namely the Fokker-Planck equation

$$\tau \partial_t \varrho(t, x) = \partial_x \Big(\nu^2 \partial_x \varrho(t, x) + \big(H'(x) - \sigma(t) \big) \varrho(t, x) \Big), \tag{FP_1}$$

where τ and ν are the small parameters and $x \in \mathbb{R}$ is a one-dimensional state variable. Moreover, H is supposed to be a double-well potential and σ is a dynamical multiplier chosen such that the solution complies with

$$\int_{\mathbb{R}} x \varrho(t, x) \, \mathrm{d}x = \ell(t), \tag{FP_2}$$

where ℓ is a prescribed control function. This dynamical constraint is, for admissible initial data, equivalent to the mean-field formula

$$\sigma(t) = \int_{\mathbb{R}} H'(x)\varrho(t, x) dx + \tau \dot{\ell}(t), \tag{FP'_2}$$

which turns (FP₁) into a nonlocal, nonlinear, and non-autonomous PDE.

Nonlocal Fokker-Planck equations like (FP₁)+(FP₂) have been introduced in [DGH11] in order to model the hysteretic behavior of many-particle storage systems such as modern Lithium-ion batteries (for the physical background, we also refer to [DJG⁺10]). In this context, $x \in \mathbb{R}$ describes the thermodynamic state of a single particle (nano-particle made of iron-phosphate in the battery case), H is the free energy of each particle, and ν accounts for entropic effects. Moreover, ϱ is the probability density of a many-particle ensemble and the dynamical control ℓ reflects that the whole system is driven by some external process (charging or discharging of the battery).

Since H is non-convex, the dynamics of (FP₁)+(FP₂) can be rather involved as they are related to three different time scales, namely the small relaxation time τ , the time scale of the control ℓ (which is supposed to be of order 1), and the Kramers time scale. The latter is given by

$$\tau \exp\left(\frac{\min\{h_{-}(\sigma), h_{+}(\sigma)\}}{\nu^2}\right) \tag{1}$$

and corresponds, as discussed below, to probabilistic transitions between the different wells of the time-dependent effective potential with energy barriers $h_{-}(\sigma)$, $h_{+}(\sigma)$.

In this paper we restrict our considerations to the fast reaction regime, in which the particular scaling relation between τ and ν guarantees that the time scale (1) is of order 1 for certain values of σ , and study the small-parameter limit $\tau, \nu \to 0$. Our main result is that the microscopic PDE $(FP_1)+(FP_2)$ can be replaced by a low-dimensional dynamical system which governs the evolution of the dynamical multiplier σ and the phase fraction

$$\mu(t) := \int_{\text{right stable region}} \varrho(t, x) \, \mathrm{d}x - \int_{\text{left stable region}} \varrho(t, x) \, \mathrm{d}x,$$

where the stable regions (or 'phases') are the connected components of $\{x \in \mathbb{R} : H''(x) > 0\}$. The micro-to-macro transition studied here has much in common with those in [PT05, Mie11b, MT12], which likewise derive macroscopic models for the dynamics of phase transitions from microscopic gradient flows with non-convex energy and external driving. Our microscopic system, however, is different as it involves the diffusive term $\nu^2 \partial_x^2 \varrho$, which causes specific effects and necessitates the use of different methods.

Many-particle interpretation It is well-known, see for instance [Ris89], that the linear Fokker-Planck equation (FP₁) with $\sigma \equiv 0$ is equivalent to the Langevin equation $\tau \, \mathrm{d} x = -H'(x) \, \mathrm{d} t + \sqrt{2} \nu \, \mathrm{d} W$, where W denotes a standard Brownian motion in \mathbb{R} . In other words, ϱ describes for $\sigma \equiv 0$ the statistics of a large ensemble of identical particles, where each single particle is driven by the gradient flow of H but also affected by stochastic fluctuations. If both τ and ν are small, the deterministic force is very strong and dominates the stochastic term. Most of the particles are therefore located near either one of the two local minima of H and random transitions between these wells are very unlikely. For the linear Fokker-Planck equation this means that ϱ quickly approaches a meta-stable state composed of two narrow peaks; the time scale of this fast relaxation process is τ , the width of the peaks scales with ν , and the mass distribution between the meta-stable peaks depends on the initial data for ϱ . In the long run, however, the stochastic fluctuations imply that the mass distribution between the peaks converges to its unique equilibrium value. Kramers investigated this problem in the context of chemical reactions in [Kra40] and derived his seminal formula for the effective mass flux between the two phases, see formula (11) below. For more details on Kramers' formula and the connection to the theory of large deviations we refer, for instance, to [HTB90, Ber13].

For the nonlocal Fokker-Planck equation (FP₁), the dynamical constraint (FP₂) augments the deterministic force by the nonlocal coupling term σ . The energy landscape for the single-particle evolution is therefore no longer given by H but by the effective potential

$$H_{\sigma}(x) := H(x) - \sigma x,\tag{2}$$

which is, depending on the value of σ , either a non-convex single-well or a double-well potential. The crucial point is that the number, the positions, and the energies of local minima of H_{σ} are time-dependent as σ is non-constant. Moreover, we have no a priori information about the evolution of H_{σ} because σ is not given explicitly but only implicitly via (FP'₂). Any asymptotic statement about the small-parameter dynamics of nonlocal Fokker-Planck equations therefore requires a careful analysis of the time scale on which σ is changing. In the parameter regime studied below we are able to establish a substitute to $|\dot{\sigma}| \leq O(\dot{\ell}) = O(1)$, which then implies, roughly speaking, that σ evolves regularly and hence that there is always a clear but state-dependent relation between the different time scales in the problem.

Parameter regimes The different dynamical regimes for $0 < \nu, \tau \ll 1$ have been investigated by the authors in [HNV12] using formal asymptotic analysis. According to these results, there exist two main regimes, called *slow reactions* and *fast reactions*, as well as several sub-regimes related to limiting or borderline cases, see Table 1. In each small-parameter regime, numerical simulations as well as heuristic arguments indicate that the probability density $\varrho(t,\cdot)$ can – at least at most of the times t – be described by either one or two narrow and localized peaks. We therefore expect that the small-parameter dynamics can always be characterized in terms of the positions and masses of these peaks. The key dynamical features, however, depend very much on the scaling relation between τ and ν and the temporal behavior of the macroscopic quantities σ and μ is rather different for $0 < \tau \ll \nu^{2/3} \ll 1$ and $0 < \nu^{2/3} \ll \tau \ll 1$; see Figure 1 for an illustration and [HNV12] for further numerical results.

In the fast reaction regime, each localized peak is always confined to one of the stable regions and only a very small fraction of the mass is inside the spinodal interval $\{x: H''(x) < 0\}$. Moreover, for most values of σ the mass distribution between both peaks does not change and the dynamical constraint just alters the peak positions by adapting them to the instantaneous values of ℓ . For certain values of σ , however, the peaks do exchange mass since the particles that pass through the spinodal region by stochastic fluctuations produce a non-negligible mass flux between the different phases. This 'leaking' or 'tunneling' process is governed by Kramers formula and described in §2.3 in more detail.

The peak dynamics in the slow reaction regime is completely different for two reasons. First, Kramers-type phase transitions are not feasible anymore since the corresponding time scale (1) is, for all relevant values of σ , much larger than 1. The second important observation is that the

scaling law	regime	
$\tau = \frac{a_\#}{\log 1/\nu}$	slow reactions	single-peak limit for $a_{\#} \geq a_{\text{thres}}$
$\tau = \nu^{p_\#}$	borderline regime	either $a_{\#} \to 0$ (for $p_{\#} < \frac{2}{3}$) or $h_{\#} \to 0$ (for $p_{\#} > \frac{2}{3}$)
$\tau = \exp\left(-\frac{h_\#}{\nu^2}\right)$	fast reactions	quasi-stationary limit for $h_{\#} \geq h_{\text{thres}}$

Table 1: The different small-parameters regimes as described in [HNV12], where $a_{\#}$, $p_{\#}$, and $h_{\#}$ denote positive scaling parameters which are, at least to leading order, independent of ν ; the borderline regime can be viewed as the limiting case in which either $a_{\#}$ or $h_{\#}$ tends to 0 as $\nu \to 0$.

dynamical constraint (FP₂) can drive a localized peak with positive mass into the spinodal region. The emerging unstable peak remains narrow for a while but splits suddenly into two stable peaks due to a subtle interplay between the parabolic and the kinetic terms of (FP₁); see [HNV12] for more

The macroscopic behavior in the borderline regime can be regarded as the limiting case of both the fast and the slow reaction regime; see also the respective comments in the caption of Figure 1. More precisely, for algebraic scaling relations $\tau \sim \nu^{p_{\#}}$ with $0 < p_{\#} < 2/3$, the localized peaks can still penetrate the spinodal interval but they split into stable peaks after a short time depending on ν . For $p_{\#} > 2/3$, however, the Kramers mechanism still produces macroscopic phase transitions but only when the minimal energy barrier of H_{σ} is algebraically small in ν . Finally, phase transitions happen in the quasi-stationary limit whenever the two wells of H_{σ} have the same energy, that means when σ attains a certain value which depends on H but not on $h_{\#}$.

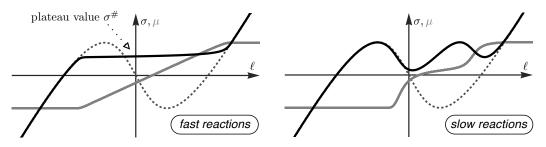


Figure 1: Two typical numerical solutions for strictly increasing ℓ and an even double-well potential H, see [HNV12] for more details. The black and gray solid lines represent the curves $t \mapsto (\ell(t), \sigma(t))$ and $t \mapsto (\ell(t), \mu(t))$, respectively; the dashed line is the graph of the bistable function H'. Left. In the fast reaction regime, there exists a time interval in which σ is basically constant with value $\sigma^{\#}$, where $\sigma^{\#}$ is determined by the scaling parameter $h_{\#}$. During this 'plateau dynamics', a Kramers-type phase transition transfers mass form the left stable region to the right stable one. Right. In the slow reaction regime, the function σ is oscillatory since the phase transition is now driven by different phenomena, namely the formation and eventual splitting of unstable peaks (which requires a different definition of the phase fraction μ). Remark on limiting cases. The borderline regime $\tau = \nu^{p\#}$ corresponds to the maximal plateau value $\sigma^{\#} = \sigma^{*}$, where σ^{*} is the local maximum of H'. For $p_{\#} < \frac{2}{3}$, however, this maximal plateau is superimposed by many oscillations with very small amplitudes. In the quasi-stationary limit $h_{\#} \geq h_{\text{thres}}$ we find the minimal plateau value $\sigma^{\#}=0.$

Limit dynamics In what follows we solely consider the fast reaction regime, that means we suppose that τ and μ are coupled as in the bottom row of Table 1 by some positive scaling parameter $h_{\#}$, which is basically independent of ν but not too large (see Assumption 4 below). The key dynamical observation is that Kramers-type phase transitions can manifest on the macroscopic scale only if the dynamical multiplier σ attains one of two critical values $\sigma_{\#}$ and $\sigma^{\#}$, which depend on H and $h_{\#}$, because otherwise the corresponding microscopic mass flux between the two phases is either too small or too large. The limit dynamics for $\nu \to 0$ is therefore completely characterized by the flow rule

$$\dot{\mu}(t) \leq 0$$
 for $\sigma(t) = \sigma_{\#}$, $\dot{\mu}(t) \geq 0$ for $\sigma(t) = \sigma^{\#}$, $\dot{\mu}(t) = 0$ otherwise,

and pointwise relations $\ell(t) = \mathcal{L}(\sigma(t), \mu(t))$ that encode the dynamical constraint (FP₂). These findings can be summarized as follows.

Main result. Under natural assumptions on H, the control ℓ , and the initial data, the triple (ℓ, σ, μ) satisfies in the limit $\nu \to 0$ of the fast reaction regime a closed rate-independent evolution equation with hysteresis. Moreover, the limit solution is unique provided that the initial data are well-prepared.

We expect that our methods and results can be generalized to both the borderline regime and the quasi-stationary limit for the price of more notational and analytical effort; see the discussion at the end of §2.4. The small-parameter dynamics of the slow reaction regime, however, has to be studied in a completely different framework; it is currently unclear, at least to the authors, how the formal results from [HNV12] can be justified rigorously.

The rest of the paper is organized as follows. In §2 we give a more detailed introduction to the problem. More precisely, in §2.1 and §2.2 we specify our assumptions and review the existence theory for $(FP_1)+(FP_2')$ with arbitrary $\nu,\tau>0$ as it is developed in Appendix A. In §2.3 we then explain heuristically the key dynamical features in the fast reaction regime and proceed with a precise formulation of the limit model in §2.4. The main analytical work is done in §3 and §4 but we postpose the discussion of the underlying ideas to §2.5.

2 Preliminaries

In this section we introduce our assumption on H, ℓ , and the initial data, and summarize some important properties of solutions to the non-local Fokker-Plank equation. Moreover, we discuss the dynamics in the fast reaction regime on a heuristic level and formulate the rate-independent limit model.

2.1 Assumptions on the potential, the parameter, and the data

Throughout this paper we assume that H is a double-well potential with the following properties, see Figure 2 for an illustration.

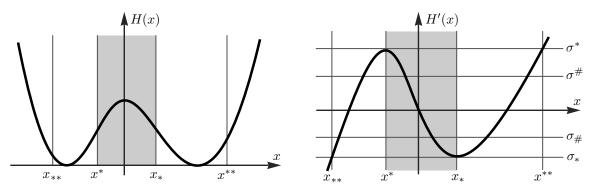


Figure 2: Cartoon of a double-well potential H that satisfies Assumption 1 with $\sigma_{\#}$ and $\sigma^{\#}$ as in Assumption 4. The shaded regions illustrate the spinodal (or unstable) interval (x^*, x_*) .

Assumption 1 (properties of H).

1. H is three times continuously differentiable, attains a local maximum at x = 0 and its global minimum at precisely two points.

- 2. H" has only two zeros x^* , x_* with $x^* < 0 < x_*$ such that
 - (a) H''(x) < 0 for any x with $x^* < x < x_*$, and
 - (b) H''(x) > 0 for all $x < x^*$ and all $x > x_*$.

We set $\sigma^* := H'(x^*)$, $\sigma_* := H'(x_*)$ and the properties of H'' imply $\sigma_* < 0 < \sigma^*$.

3. H' is asymptotically linear in the sense of $\lim_{x\to\pm\infty} H'''(x) = 0$ and $\lim_{x\to\pm\infty} H''(x) = c_{\pm}$ for some constants c_{\pm} . In particular, there exist unique numbers x^{**} and x_{**} such that

$$H'(x_{**}) = H'(x_*), \qquad H'(x^{**}) = H'(x^*)$$

as well as $x_{**} < x^*, x^{**} > x_*$.

The assumption that the two wells of H are global minima is not crucial and can always be guaranteed by means of elementary transformations. In fact, (FP₁) and (FP'₂) are, for any given $c \in \mathbb{R}$, invariant under $H \rightsquigarrow H + cx$, $\sigma \leadsto \sigma + c$. Moreover, by an appropriate shift in x we can always ensure that the local maximum is attained at x = 0. The assumption that H grows quadratically at infinity is of course more restrictive and excludes, for instance, polynomial double-well potentials. We made this assumption in order to simplify some technical arguments, especially in the context of moment estimates, as it allows us control the tail contributions of ϱ quite easily. However, we expect that our convergence result is also true for more general double-well potentials H provided that those grow super-quadratically or that the initial data decay sufficiently fast.

As a direct consequence of Assumption 1 we can define three functions X_- , X_0 , and X_+ such that $H' \circ X_j = \mathrm{id}$.

Remark 2 (functions X_- , X_0 , and X_+). The inverse of H' has three strictly monotone and smooth branches

$$X_{-}: (-\infty, \sigma^{*}] \to (-\infty, x^{*}], \quad X_{0}: [\sigma_{*}, \sigma^{*}] \to [x^{*}, x_{*}], \quad X_{+}: [\sigma_{*}, +\infty) \to [x_{*}, +\infty).$$

In particular, we have

- 1. $X_{+}(\sigma) X_{-}(\sigma) \geq c \text{ for all } \sigma \in [\sigma_{*}, \sigma^{*}],$
- 2. $c \leq X'_{+}(\sigma) \leq C_{\varepsilon}$ for all $\sigma \in [\sigma_{*} + \varepsilon, \sigma^{*} \varepsilon]$,
- 3. $|\sigma_2 \sigma_1| \leq C|X_{\pm}(\sigma_2) X_{\pm}(\sigma_1)|$ for all σ_1, σ_2 in the domain of X_{\pm} ,

for any ε with $0 < \varepsilon < \frac{1}{2}(\sigma^* - \sigma_*)$ and some constants c, C and C_{ε} .

We also observe that the effective potential H_{σ} from (2) is a genuine double-well potential for $\sigma \in (\sigma_*, \sigma^*)$, where the two energy barriers are given by

$$h_{\pm}(\sigma) := H_{\sigma}(X_0(\sigma)) - H_{\sigma}(X_{\pm}(\sigma)) \tag{3}$$

and feature prominently in Kramers' formula for the mass flux between the two phases; see Figure 3 and discussion in §2.3. For $\sigma < \sigma_*$ and $\sigma > \sigma^*$, however, H_{σ} has only a single well located at $X_{-}(\sigma)$ and $X_{+}(\sigma)$, respectively.

Remark 3 (properties of h_{\pm}). The functions h_{-} and h_{+} are well-defined and smooth on the interval $[\sigma_*, \sigma^*]$ with $h_{-}(0) = h_{+}(0) > 0$. Moreover, h_{-} is strictly decreasing with $h_{-}(\sigma^*) = 0$ and h_{+} is strictly increasing with $h_{+}(\sigma_*) = 0$.

We finally describe the coupling between τ and ν and introduce the values $\sigma_{\#}$ and $\sigma^{\#}$.

Assumption 4 (coupling between τ and ν). The parameter τ is positive, depends on ν , and satisfies

$$u^2 \ln \tau \xrightarrow{\nu \to 0} -h_\#$$

for some $h_{\#}$ with $0 < h_{\#} < h_{thres} := h_{\pm}(0)$. In particular, there exist $\sigma_{\#}$ and $\sigma^{\#}$ such that

$$\sigma_* < \sigma_\# < 0 < \sigma^\# < \sigma^*, \qquad h_\# = h_-(\sigma^\#) = h_+(\sigma_\#),$$

and hence $h_{\#} < h_{\text{thres}} < \min\{h_{-}(\sigma_{\#}), h_{+}(\sigma^{\#})\}.$

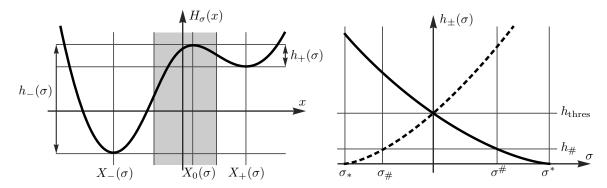


Figure 3: Left panel. Cartoon of the effective potential H_{σ} for $\sigma_* < \sigma < 0$. For $0 < \sigma < \sigma^*$, the barrier h_+ exceeds h_- , while $\sigma < \sigma_*$ or $\sigma > \sigma^*$ implies that H_{σ} is a nonconvex single-well potential. Right panel. The energy barriers h_- (solid line) and h_+ (dashed line) as functions of σ . The values $\sigma_{\#}$ and $\sigma^{\#}$ are defined by $h_-(\sigma^{\#}) = h_+(\sigma_{\#}) = h_{\#}$ with $h_{\#} = -\lim_{\nu \to 0} \nu^2 \ln \tau$.

2.2 Existence and properties of solutions

It is well established, see [JKO97, JKO98], that the linear Fokker-Planck equation without dynamical constraint – that is (FP₁) with $\sigma(t) \equiv 0$ – is the Wasserstein gradient flow of the energy

$$\mathcal{E}(t) := \nu^2 \int_{\mathbb{R}} \varrho(t, x) \ln \varrho(t, x) \, \mathrm{d}x + \int_{\mathbb{R}} H(x) \varrho(t, x) \, \mathrm{d}x. \tag{4}$$

Similarly, the non-driven variant of the nonlocal Fokker-Planck equations – that is $(FP_1)+(FP_2')$ with $\dot{\ell}(t) \equiv 0$ – can be regarded as the Wasserstein gradient flow of \mathcal{E} restricted to the constraint manifold $\int_{\mathbb{R}} x \varrho \, \mathrm{d}x = \ell$. In the general case $\dot{\ell} \neq 0$, however, the energy \mathcal{E} is no longer strictly decreasing as (FP_1) and (FP_2') imply the energy law

$$\tau \dot{\mathcal{E}}(t) = \int_{\mathbb{R}} \tau \partial_t \varrho(t, x) \left(\nu^2 \ln \varrho(t, x) + \nu^2 + H(x) \right) dx$$

$$= -\int_{\mathbb{R}} \left(\nu^2 \partial_x \varrho(t, x) + \left(H'(x) - \sigma(t) \right) \varrho(t, x) \right) \left(\nu^2 \frac{\partial_x \varrho(t, x)}{\varrho(t, x)} + H'(x) \right) dx$$

$$= -\mathcal{D}(t) - \sigma(t) \int_{\mathbb{R}} \left(H'(x) - \sigma(t) \right) \varrho(t, x) dx$$

$$= -\mathcal{D}(t) + \tau \sigma(t) \dot{\ell}(t), \tag{5}$$

where the dissipation is given by

$$\mathcal{D}(t) := \int_{\mathbb{R}} \frac{\left(\nu^2 \partial_x \varrho(t, x) + \left(H'(x) - \sigma(t)\right)\varrho(t, x)\right)^2}{\varrho(t, x)} \, \mathrm{d}x. \tag{6}$$

In particular, the inequality $dE \leq \sigma d\ell$ holds along each trajectory and can be viewed as the Second Law of Thermodynamics, evaluated for the free energy of the many-particle ensemble in the presence of the dynamical control (FP₂); see [DGH11] for the physical interpretation of (4) and (5). Moreover, it has been shown in [DHM⁺14] that the nonlocal equations (FP₁)+(FP₂) can in fact be interpreted as a constraint gradient system with proper Lagrangian multiplier σ .

The energy-dissipation relation (5) is essential for passing to the limit $\nu \to 0$ since it reveals that the dissipation \mathcal{D} is very small with respect to the L¹-norm and hence, loosely speaking, also small at most of the times. For linear Fokker-Planck equations without constraint, the underlying gradient structure can be used to establish Γ -convergence as $\tau \to 0$. The resulting evolution equation is a one-dimensional reaction ODE for the phase fraction μ and equivalent to Kramers' celebrated formula, see [PSV10, AMP⁺12, HN11]. However, it is not clear to us whether this variational approach can be adapted to the present case with dynamical constraint; the methods developed here employ the estimate for \mathcal{D} but make no further use of the gradient flow interpretation of (FP₁)+(FP₂).

Since the system (FP₁)+(FP'₂) is a nonlinear and nonlocal PDE, it is not clear a priori that the initial value problem is well-posed in an appropriate function space. In the case of a bounded spatial domain and Neumann boundary conditions, the existence and uniqueness of solutions has been established in [Hut12, DHM⁺14] using an L^q-setting for ϱ with q > 1. Since here we are interested in solutions that are defined on the whole real axis, we sketch an alternative existence and uniqueness proof in Appendix A. The key idea there is to obtain solutions as unique fixed points of a rather natural iteration scheme on the state space of all probability measures with bounded variance. Moreover, adapting standard techniques for parabolic PDE we derive in Appendix A several bounds to reveal how these solutions depend on ν . We finally mention that well-posedness with $\varrho(t, \cdot) \in \mathsf{L}^1(\mathbb{R})$ has recently be shown in [Ebe13] using a gradient flow approach.

Our assumptions and key findings concerning the existence and regularity of solutions to the nonlocal Fokker-Planck equation $(FP_1)+(FP_2)$ can be summarized as follows.

Assumption 5 (dynamical control ℓ). The final time T with $0 < T < \infty$ is independent of ν . The control ℓ is also independent of ν and twice continuously differentiable on [0, T]. In particular, we have

$$\sup_{t \in [0,T]} \left(\left| \ell(t) \right| + \left| \dot{\ell}(t) \right| + \left| \ddot{\ell}(t) \right| \right) \le C$$

for some constant C independent of ν .

Assumption 6 (initial data). The initial data are nonnegative and satisfy

$$\int_{\mathbb{R}} \varrho(0, x) \, \mathrm{d}x = 1, \qquad \int_{\mathbb{R}} x \varrho(0, x) \, \mathrm{d}x = \ell(0), \qquad \int_{\mathbb{R}} x^2 \varrho(0, x) \, \mathrm{d}x \leq C$$

for some constant C independent of ν .

Lemma 7 (existence and properties of solution). For any ν with $0 < \nu \le 1$ and given initial data there exists a unique solution ϱ to the initial value problem $(FP_1)+(FP_2')$ which is nonnegative and smooth for t > 0, and satisfies

$$\int_{\mathbb{R}} \varrho(t, x) \, dx = 1, \qquad \int_{\mathbb{R}} x \varrho(t, x) \, dx = \ell(t)$$

for all $t \in [0, T]$. Moreover, each solution satisfies

$$\sup_{t \in [0,T]} \left(\left| \sigma(t) \right| + \int_{\mathbb{R}} x^2 \varrho(t,x) \, \mathrm{d}x \right) + \sup_{t \in [t_*,T]} \nu^2 \, \|\varrho(t,\cdot)\|_{\infty} + \tau^{-1} \int_{t_*}^T \mathcal{D}(t) \, \mathrm{d}t \le C$$

with $t_* := \nu^2 \tau$ for some constant C which depends only on H, ℓ and $\int_{\mathbb{R}} x^2 \varrho(0, x) dx$.

Proof. All claims follow from Proposition 31 and Proposition 32 in Appendix A.

The assertions of Lemma 7 reflect the existence of an initial transient regime. At first we have to wait for the time t_* before we can guarantee that $\|\varrho(t,\cdot)\|_{\infty} \leq C/\nu^2$ and $\int_{t_*}^T \mathcal{D}(t) \, \mathrm{d}t \leq C\tau$. The first estimate is needed within §3 in order to show that no mass can penetrate the spinodal region from outside, and that there is no mass flux through the spinodal region for subcritical $\sigma \in (\sigma_\#, \sigma^\#)$. Furthermore, it is in general not before a time of order $\tau^{1-\beta}$ that the dissipation $\mathcal{D}(t)$ is eventually smaller than τ^β (the exponent $0 < \beta < 1$ will be identified below). In §4 we prove that the solutions to the nonlocal Fokker-Planck equation behave nicely after the second time, even though we are not able to exclude that $\mathcal{D}(t)$ becomes large (again) at some later time.

The initial transient regime corresponds to very fast relaxation processes during which the system dissipates a large amount of energy leading to rapid changes of especially the multiplier σ and the phase fraction μ . For generic initial data, we therefore expect to find several limit solutions as $\nu \to 0$ depending on the microscopic details of the initial data. The only possibility to avoid such non-uniqueness is to start with well-prepared initial data.

Definition 8 (well-prepared initial data). The initial data from Assumption 6 are well-prepared, if they additionally satisfy

$$\nu^2 \| \rho(0, \cdot) \|_{\infty} + \tau^{-1} \mathcal{D}(0) \le C$$

for some constant C independent of ν , and if we have

$$\sigma(0) \xrightarrow{\nu \to 0} \sigma_{\rm ini}$$

for some $\sigma_{\text{ini}} \in \mathbb{R}$.

Remark 9. For well prepared initial data we can choose $t_* = 0$ in Lemma 7. Moreover, we have

$$\varrho(0,\,x) \quad \xrightarrow{\nu \to 0} \quad \varrho_{\mathrm{ini}} := \frac{1-\mu_{\mathrm{ini}}}{2} \delta_{X_{-}(\sigma_{\mathrm{ini}})}(x) + \frac{1+\mu_{\mathrm{ini}}}{2} \delta_{X_{+}(\sigma_{\mathrm{ini}})}(x)$$

in the sense of weak* convergence of measures, where δ_X denotes the Dirac distribution at $X \in \mathbb{R}$ and $\mu_{\text{ini}} := \int_{-\infty}^{x^*} \varrho_{\text{ini}}(x) \, \mathrm{d}x - \int_{x_*}^{+\infty} \varrho_{\text{ini}}(x) \, \mathrm{d}x$.

Proof. The assertions follow from Lemma 33 and the mass dissipation estimates formulated in Lemma 17 and Lemma 18. \Box

2.3 Heuristic description of the fast reaction regime

In order to highlight the key ideas for our convergence proof, we now give an informal overview on the effective dynamics for $\nu \ll 1$. For numerical simulations as well as formal asymptotic analysis we refer again to [HNV12].

As explained above, the underlying gradient structure ensures that the system approaches – after a short initial transient regime with large dissipation – at time $0 < t_0 \ll 1$ a state with small dissipation. Assuming that $\mathcal{D}(t)$ remains small for all times $t \geq t_0$, we can characterize the probability measures $\varrho(t,\cdot)$ for $\nu \ll 1$ as follows.

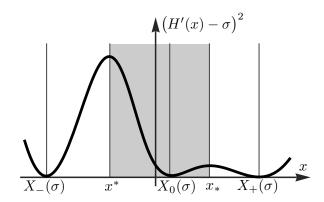


Figure 4: Moment weight for the definition of ξ with $\sigma_* < \sigma < 0$. For $\sigma \in (\sigma_*, \sigma^*)$ and $\xi \ll 1$, almost all of the total mass is concentrated in three narrow peaks located at $X_-(\sigma)$, $X_0(\sigma)$, and $X_+(\sigma)$, but only the peaks at $X_{\pm}(\sigma)$ are dynamically stable. For $\sigma < \sigma_*$ and $\sigma > \sigma_*$, the mass is concentrated for $\xi \ll 1$ in a single stable peak at $X_-(\sigma)$ and $X_+(\sigma)$, respectively.

Formation of peaks The small dissipation assumption implies (see also Lemma 19 below) that the moment

$$\xi(t) := \int_{\mathbb{R}} \left(H'(x) - \sigma(t) \right)^2 \varrho(t, x) \, \mathrm{d}x \tag{7}$$

is also small, and we conclude that all the mass of the system must be concentrated in narrow peaks located at the solutions to $H'(x) = \sigma(t)$, which are illustrated in Figure 4 and provided by the functions X_i from Remark 2. We can therefore (at least in a weak*-sense) approximate

$$\varrho(t, x) \approx \delta_{X_{-}(\sigma(t))}$$
 for $\sigma(t) < \sigma_*$, $\varrho(t, x) \approx \delta_{X_{+}(\sigma(t))}$ for $\sigma(t) > \sigma^*$ (8)

as well as

$$\varrho(t, x) \approx \sum_{i \in \{-, 0, +\}} m_i(t) \delta_{X_i(\sigma(t))}(x) \quad \text{for} \quad \sigma(t) \in (\sigma_*, \sigma^*),$$
(9)

where the partial masses are defined by

$$m_{-}(t) := \int_{-\infty}^{x^{*}} \varrho(t, x) \, \mathrm{d}x, \qquad m_{0}(t) := \int_{x^{*}}^{x_{*}} \varrho(t, x) \, \mathrm{d}x, \qquad m_{+}(t) := \int_{x_{*}}^{+\infty} \varrho(t, x) \, \mathrm{d}x.$$
 (10)

Notice that $m_-(t) + m_0(t) + m_+(t) = 1$ holds by construction and that the moment ξ can be regarded as the formal limit of the dissipation as $\nu \to 0$.

Thanks to (8), we have $m_0(t) \approx m_+(t) \approx 0$ for $\sigma(t) < \sigma_*$ and the dynamical constraint (FP₂) implies $X_-(\sigma(t)) \approx \ell(t)$, which determines the evolution of σ . Similarly, with $\sigma(t) > \sigma^*$ we find $m_-(t) \approx m_0(t) \approx 0$ and $X_+(\sigma(t)) \approx \ell(t)$. These results reflect that H_σ is a single-well potential for both $\sigma < \sigma_*$ and $\sigma > \sigma^*$ attaining the global minimum at $X_-(\sigma)$ and $X_+(\sigma)$, respectively.

In the case of $\sigma(t) \in (\sigma_*, \sigma^*)$, the corresponding effective potential has two local minima and a local maximum corresponding to the three possible peak positions in (9). The peaks located at $X_{\pm}(\sigma(t))$ are dynamically stable because adjacent characteristics of the transport operator in (FP₁) approach each other exponentially fast for H''(x) > 0. Moreover, asymptotic analysis of the entropic effects reveals that each stable peak is basically a rescaled Gaussian with width of order $\nu/\sqrt{H''}(X_{\pm}(\sigma))$. A peak at the center position $X_0(\sigma)$, however, is dynamically unstable because the spinodal characteristics separate exponentially fast with local rate proportional to τ^{-1} , and because the width of each peak is at least of order ν . Each possible initial peak at $X_0(0)$ therefore disappears rapidly, and by enlarging t_0 if necessary we can assume that $m_0(t) \approx 0$ for all $t \geq t_0$. (This is different to the slow reaction regime, in which unstable peaks can survive for a long time due to $0 < \nu \ll \tau \ll 1$).

In summary, for any time $t \ge t_0$ with $\sigma(t) \in (\sigma_*, \sigma^*)$ we expect that the mass is concentrated in the two stable peaks at $X_{\pm}(\sigma(t))$. In the limit $\nu \to 0$, we therefore have $m_0(t) = 0$ and hence

$$m_{-}(t) + m_{+}(t) = 1,$$
 $\ell(t) = m_{-}(t)X_{-}(\sigma(t)) + m_{+}(t)X_{+}(\sigma(t)),$

where the last identity stems from the dynamical constraint (FP₂). Notice that these formulas hold also for $\sigma(t) < \sigma_*$ and $\sigma(t) > \sigma^*$ with $m_+(t) = 0$ and $m_-(t) = 0$, respectively.

Dynamics of peaks It remains to understand the dynamics of the multiplier $\sigma(t)$ and the partial masses $m_{\pm}(t)$ in the case of $\sigma(t) \in (\sigma_*, \sigma^*)$. To this end we also suppose, at least for times $t \geq t_0$, that σ is changing regularly, that means on the time scale 1. The underlying idea is that the instantaneous probability density $\varrho(t,\cdot)$ corresponds to a meta-stable state of the linear Fokker-Planck equation with frozen σ , and hence that the mass flux between the different phases can in fact be related to Kramers formula. On a heuristic level it is clear that this regularity assumption on σ is connected with our first assumption on the smallness of the dissipation since both predict the formation of two narrow peaks, but it is not clear whether there exists a corresponding rigorous estimate.

As already mentioned in §1, the key observation for $\sigma(t) \in (\sigma_*, \sigma^*)$ is that the two spatially separated peaks can exchange mass by a Kramers-type phase transition, that means because the stochastic fluctuations allow the particles to cross the energetic barriers of the effective potential (2). Using the energy barriers $h_{\pm}(\sigma)$ from (3), the resulting net mass flux can be quantified by

$$-\dot{m}_{-}(t) \approx +\dot{m}_{+}(t) \approx m_{-}(t)F_{-}(t) - m_{+}(t)F_{+}(t), \qquad \tau F_{\pm} \approx C_{\pm}(\sigma) \exp\left(-\frac{h_{\pm}(\sigma)}{\nu^{2}}\right),$$
 (11)

which is a variant of Kramers' celebrated asymptotic formula, see [HNV12] for the details. Notice also that the precise values of the constants $C_{\pm}(\sigma)$, which can be computed explicitly, are not important in our context because the dominant effects are, as discussed below, the dynamical constraint and time dependence of the energy barriers h_{+} .

We next discuss the implications of (11) for the different ranges of σ . In particular, we argue that Kramers-type phase transitions can change the partial masses m_{\pm} in the limit $\nu \to 0$ if and only if σ attains one of the two critical values $\sigma_{\#}$, $\sigma^{\#}$.

<u>Subcritical case:</u> For $\sigma(t) \in (\sigma_{\#}, \sigma^{\#})$, both energetic barriers of H_{σ} exceed the critical value, that means we have $h_{-}(\sigma(t)) > h_{\#}$ and $h_{+}(\sigma(t)) > h_{\#}$. Combining this with $\tau^{-1} \approx \exp(h_{\#}/\nu^{2})$, see Assumption 4, we then obtain

$$F_{\pm}(t) \approx \tau^{-1} \exp\left(-\frac{h_{\pm}(\sigma(t))}{\nu^2}\right) = \exp\left(\frac{h_{\#} - h_{\pm}(\sigma(t))}{\nu^2}\right) \ll 1$$

and conclude that there is virtually no mass exchange between both phases. The macroscopic dynamics therefore reduces to

$$\dot{m}_{\pm}(t) = 0, \qquad \dot{\ell}(t) = \dot{\sigma}(t) \Big(m_{-}(t) X_{-}' \big(\sigma(t) \big) + m_{+}(t) X_{+}' \big(\sigma(t) \big) \Big)$$

and describes that the localized peaks are just transported by the dynamical constraint (FP'_2) , see the right panel in Figure 5.

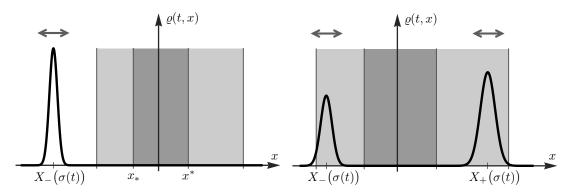


Figure 5: Left panel: For supercritical $\sigma < \sigma_{\#}$, all the mass is contained in a single stable peak, which is located at $X_{-}(\sigma)$ and transported by the dynamical constraint (FP₂). (A similar statement holds for supercritical $\sigma > \sigma_{\#}$.) Right panel: For subcritical $\sigma \in (\sigma_{\#}, \sigma^{\#})$, the mass is in general concentrated in two stable peaks, which are located at $X_{\pm}(\sigma)$ and move according to the dynamics of ℓ . Both panels: The width of each peak is proportional to $\nu/\sqrt{H''(X)}$, where X denotes the position, and the arrows indicate that the peaks can move either to the left (for $\ell < 0$) or to the right (for $\ell > 0$). The shaded regions in light and dark gray represent the intervals $[X_{-}(\sigma_{\#}), X_{+}(\sigma^{\#})]$ and $[x^*, x_*]$, respectively.

<u>Critical cases:</u> For $\sigma(t) = \sigma_{\#}$, we obtain $h_{+}(\sigma(t)) = h_{\#} < h_{-}(\sigma(t))$ and hence

$$F_{-}(t) \ll 1 \approx F_{+}(t)$$
.

In other words, the particles can move from the well at $X_+(\sigma(t))$ towards the well at $X_-(\sigma(t))$ but not the other way around. Kramers-type phase transitions are therefore feasible and correspond to time intervals of positive length in which the limit $\nu \to 0$ provides

$$\sigma(t) = \sigma_{\#}, \qquad +\dot{m}_{+}(t) = -\dot{m}_{-}(t) \leq 0, \qquad \dot{\ell}(t) = \dot{m}_{-}(t)X_{-}\left(\sigma_{\#}\right) + \dot{m}_{+}(t)X_{+}\left(\sigma_{\#}\right).$$

Notice that the macroscopic dynamics of m_{\pm} is completely determined by the evolution of ℓ and hence independent of the prefactor $C_{+}(\sigma_{\#})$ in Kramers formula (11). This seems to be surprising at a first glance but can be understood as follows. For $\nu > 0$, small fluctuations around $\sigma_{\#}$ – this

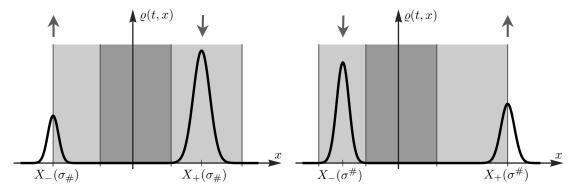


Figure 6: For critical σ , the coexisting stable peaks exchange mass by a Kramers-type phase transition, where $\sigma = \sigma_{\#}$ (left panel) and $\sigma = \sigma^{\#}$ (right panel) correspond to negative and positive mass flux, respectively.

means $\sigma(t) = \sigma_{\#} + \nu^2 \tilde{\sigma}(t)$ with $\tilde{\sigma}(t) = O(1)$ – can change $\dot{m}_{\pm}(t)$ considerably and are hence capable of adjusting the mass flux to the dynamical constraint (FP₂).

The discussion of the second critical case $\sigma = \sigma^{\#}$ is entirely similar. The macroscopic dynamics in this case is given by

$$\sigma(t) = \sigma^{\#}, \qquad +\dot{m}_{+}(t) = -\dot{m}_{-}(t) \geq 0, \qquad \dot{\ell}(t) = \dot{m}_{-}(t)X_{-}\left(\sigma^{\#}\right) + \dot{m}_{+}(t)X_{+}\left(\sigma^{\#}\right)$$

and reflects an effective mass flux from the well at $X_{-}(\sigma^{\#})$ towards the well at $X_{+}(\sigma^{\#})$. Both critical cases are illustrated in Figure 6.

Supercritical cases: For $\sigma(t) \in (\sigma_*, \sigma_\#)$, we verify

$$h_{+}(\sigma(t)) < h_{\#} < h_{-}(\sigma(t)), \qquad F_{-}(t) \ll 1 \ll F_{+}(t)$$

and conclude that particles escape very rapidly from the well at $X_{+}(\sigma(t))$ but are trapped inside the other well at $X_{-}(\sigma(t))$. The only consistent choice for the macroscopic dynamics in this case is

$$m_{-}(t) = 1,$$
 $m_{+}(t) = 0,$ $\dot{\ell}(t) = X'_{-}(\sigma(t))\dot{\sigma}(t),$

which describes the transport of a single stable peak, see the left panel from Figure 5. To be more precise, for states with $\sigma(t) \in (\sigma_*, \sigma_\#)$ and $m_+(t) > 0$, the mass-dissipation estimates derived below imply that $\mathcal{D}(t)$ is large, and hence we expect that such states cannot be reached dynamically. (If such states are imposed as initial data, a very rapid mass transfer during the initial transient regime produces $m_-(t_0) \approx 0$.) Similarly, for $\sigma(t) \in (\sigma^\#, \sigma^*)$ the macroscopic evolution reads

$$m_{-}(t) = 0,$$
 $m_{+}(t) = 1,$ $\dot{\ell}(t) = X'_{+}(\sigma(t))\dot{\sigma}(t)$

and can be justified by analogous arguments. Notice that the limit dynamics in the supercritical cases is the same as in the single-well cases $\sigma(t) < \sigma_*$ and $\sigma(t) > \sigma^*$.

2.4 Rate-independent model for the limit dynamics

The above formulas for the limit dynamics can be translated into closed evolution equations for ℓ , σ , and the phase fraction $\mu := m_+ - m_-$. These equations are illustrated in Figure 7 and turn out to be rate-independent because the macroscopic solution corresponding to $\tilde{\ell}(t) = \ell(ct)$ with c > 0 is given by $\tilde{\sigma}(t) = \sigma(ct)$ and $\tilde{\mu}(t) = \mu(ct)$. For more details on the general theory of rate-independent systems and the different solution concepts we refer to [Mie11a]. Moreover, the limit dynamics exhibit hysteresis in the sense that the value of the output σ at time t depends not only on the instantaneous value of the input ℓ but also on the history of the evolution (or, equivalently, on the state of the internal variable μ).

In order to give a precise formulation of our limit model, we now define an appropriate notion of solutions in the space of Lipschitz-continuous functions. To this end we observe that the parameter

constraints

$$\mu \in [-1, 1], \qquad \sigma \in \mathbb{R}, \qquad \ell \in \begin{cases} \{X_{-}(\sigma)\} & \text{for } \sigma < \sigma_{\#}, \\ [X_{-}(\sigma), X_{+}(\sigma)] & \text{for } \sigma \in [\sigma_{\#}, \sigma^{\#}], \\ \{X_{+}(\sigma)\} & \text{for } \sigma > \sigma^{\#} \end{cases}$$
(12)

define the macroscopic state space

$$\Omega := \left\{ (\ell, \, \sigma, \, \mu) \in \mathbb{R}^3 \quad \text{satisfying} \quad (12) \right\} \tag{13}$$

and that the macroscopic analogue to the dynamical constraint (FP₂) can be written as $\ell = \mathcal{L}(\sigma, \mu)$ with

$$\mathcal{L}(\sigma, \mu) := \frac{1 - \mu}{2} X_{-}(\sigma) + \frac{1 + \mu}{2} X_{+}(\sigma). \tag{14}$$

We also recall that any Lipschitz function admits a classical derivative in almost all points (Rademacher's Theorem, see for instance [DiB02, Proposition 23.2]).

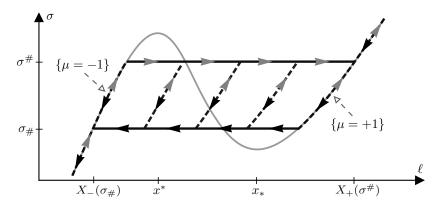


Figure 7: Cartoon of the macroscopic limit dynamics in the (ℓ, σ) -plane. The gray solid curve is the graph of H', the dashed black lines represent the level curves of μ , and the solid black lines correspond to the critical values $\sigma_{\#}$ and $\sigma^{\#}$, for which mass transfer according to a Kramers-type phase transition is feasible. The black and gray arrows indicate the evolution for decreasing and increasing ℓ , respectively. Microscopic dynamics for small ν : The evolution of ϱ along the level sets of μ is illustrated in Figure 5, whereas the panels in Figure 6 correspond to $\sigma(t) = \sigma_{\#}$ and $\sigma(t) = \sigma^{\#}$.

Definition 10 (solutions to the limit model). A pair $(\sigma, \mu) \in C^{0,1}([0, T]; \mathbb{R}^2)$ is called a solution to the limit problem for given $\ell \in C^{0,1}([0, T])$, if the pointwise relations

$$(\ell(t), \sigma(t), \mu(t)) \in \Omega \quad with \quad \ell(t) = \mathcal{L}(\sigma(t), \mu(t))$$
 (15)

are satisfied for all $t \in [0, T]$, and if the dynamical relations

$$\dot{\mu}(t) = 0 \quad \text{if} \quad \sigma(t) \notin \{\sigma_{\#}, \sigma^{\#}\}, \qquad \dot{\mu}(t) \le 0 \quad \text{if} \quad \sigma(t) = \sigma_{\#}, \qquad \dot{\mu}(t) \ge 0 \quad \text{if} \quad \sigma(t) = \sigma^{\#} \quad (16)$$

hold for almost all $t \in [0, T]$.

In Appendix B, Proposition 34 we prove that for each ℓ as in Assumption 5 and any admissible choice of the initial data $(\sigma(0), \mu(0))$ there exists a unique solution to the limit model, which is moreover piecewise continuously differentiable. We also mention that the limit model is equivalent to a constrained variational inequality. More precisely, introducing the convex functionals

$$\mathcal{R}(\dot{\mu}) := \dot{\mu} \left\{ \begin{array}{ll} \sigma_{\#} & \text{if} \quad \dot{\mu} \leq 0, \\ \sigma^{\#} & \text{if} \quad \dot{\mu} \geq 0, \end{array} \right. \qquad \mathcal{I}(\mu) := \left\{ \begin{array}{ll} 0 & \text{if} \quad -1 \leq \mu \leq +1, \\ +\infty & \text{else}, \end{array} \right.$$

the dynamical relations (16) can be formulated as

$$\sigma(t) \in \partial_{\dot{\mu}} \mathcal{R}(\dot{\mu}(t)) + \partial_{\mu} \mathcal{I}(\mu(t)).$$

Here, ∂ means the set-valued derivative in the sense of subgradients, and the dynamical constraint enters via the pointwise relations (15).

We finally emphasize that the above limit model also governs the macroscopic evolution in the borderline regime and in the quasi-stationary limit. Specifically, the case $\tau \sim \nu^{p\#}$ corresponds to $\sigma_{\#} = \sigma_{*}$ and $\sigma^{\#} = \sigma^{*}$, whereas for $h_{\#} \geq h_{\rm thres} = h_{\pm}(0)$ we set $\sigma_{\#} = \sigma^{\#} = 0$. We also expect that our proof strategy as summarized in §2.5 can be generalized to these extreme cases but important details would be different. In the quasi-stationary limit, our arguments can even be simplified since there is no subcritical regime at all. In the borderline regime, however, many of the asymptotic estimates in §3 and §4 must be formulated more carefully since the mass can now be concentrated near x_{*} or x^{*} and because some of error terms decay, as $\nu \to 0$, no longer exponentially but only algebraically.

2.5 Overview on the proof strategy

The heuristic derivation of the limit dynamics in §2.3 relies on two crucial assumptions for $t \geq t_0$, namely (a) that the dissipation $\mathcal{D}(t)$ is pointwise small, and (b) that $\dot{\sigma}(t)$ is pointwise of order 1. In numerical simulations one observes such a nice behavior but our convergence proof is based on weaker statements, which are, however, sufficient for passing to the limit $\nu \to 0$. Specifically, below we only show (a) that the moment $\xi(t) + m_0(t)$ remains small, and (b) that the dynamical multiplier σ is Lipschitz continuous up to small error terms.

A further technical difficulty is that the constants in many of the asymptotic estimates derived below degenerate if σ approaches one of the critical values $\{\sigma_{\#}, \sigma^{\#}\}$ because the Kramers time scale (1) is then of order 1. Our strategy in §3 and §4 is therefore as follows. We introduce an artificial parameter $\varepsilon > 0$ and establish most of our results concerning the effective dynamics for $0 < \nu \ll 1$ under the assumptions (i) that ε is small but independent of ν and (ii) that σ remains outside of the ε -neighborhood of σ_* and/or σ^* . In this way we obtain strong results for both the subcritical and the supercritical evolution but have only incomplete control over the dynamics whenever $\sigma(t) \approx \sigma_{\#}$ or $\sigma(t) \approx \sigma^{\#}$. In the final step we then pass to the limit $\nu \to 0$ along sequences $(\varepsilon_n)_{n \in \mathbb{N}}$ and $(\nu_n)_{n \in \mathbb{N}}$ with $\varepsilon_n \to 0$ and $0 < \nu_n \le \bar{\nu}(\varepsilon_n) \to 0$, where the critical value $\bar{\nu}(\varepsilon_n)$ will be identified in the proof of Theorem 29.

We proceed with a more detailed overview about the basic ideas for the rigorous justification of the limit dynamics as used in §3 and §4.

Mass dissipation estimates. In order to control the amount of mass that is concentrated near the stable peak positions, we establish in §3.1.1, see Lemma 13 and also (27), the estimate

$$\int_{J} \varrho(t, x) \, \mathrm{d}x \le C_1 \mathcal{D}(t) + C_2 \int_{I} \varrho(t, x) \, \mathrm{d}x,\tag{17}$$

where the constants C_1 and C_2 depend crucially on ν , the instantaneous value of σ , and the choice of the intervals $J \subseteq I \subseteq \mathbb{R}$. More precisely, denoting by γ_{σ} the (re-scaled) equilibrium solution of the linearized Fokker Plank equation with frozen σ – see (19) for a precise definition – the constant C_1 from (17) is basically the Poincaré constant of γ_{σ} restricted to I and C_2 measures the equilibrium mass inside J. For our analysis it is essential to quantify these constants for small values of ν . While the computation of C_2 is rather straight forward, the asymptotic analysis of C_1 is more involved and requires to estimate the so-called Muckenhoupt constants of $\gamma_{\sigma}|_{I}$; see (24) and the proofs in §3.1.2. In §3.1.3 we finally formulate two particular mass-dissipation estimates that cover different ranges for σ and correspond to different choices of J and I. Specifically, in Lemma 17 we assume that H_{σ} is a genuine double-well potential and control the mass outside the two stable peaks, whereas Lemma 18 estimates the mass outside a single peak located at the global minimum of H_{σ} .

Dynamical stability estimates. Since we lack pointwise estimates for $\mathcal{D}(t)$, mass-dissipation estimates like (17) are not sufficient for passing to the limit $\nu \to 0$. Our arguments are therefore also based on pointwise upper bounds for $\xi(t) + m_0(t)$ as these imply the dynamical stability of localized peaks (in a weak sense). In §3.2 we start these stability investigations and derive some preliminary results using moment ODEs as well as the maximum principle for linear Fokker-Planck equations. In particular, in Lemma 23 and Lemma 24 we control the evolution of $\xi(t) + m_0(t)$ under the assumption that σ remains confined to certain ranges depending on ε .

Monotonicity relations. Further building blocks for the limit $\nu \to 0$ are discussed in §3.3 and provide monotonicity relations that control the evolution of the partial masses m_{\pm} up to small error terms. In the proof of Lemma 25 we deduce from certain moment equations that m_{-} and m_{+} are essentially decreasing at all times t with $\sigma(t) > \sigma_{\#} + \varepsilon$ and $\sigma(t) < \sigma^{\#} - \varepsilon$, respectively. These results can be regarded as the rigorous analogue to the informal discussion about the orders of magnitude in Kramers formula (11). In particular, they guarantee that there is virtually no mass flux as long as σ remains confined to the subcritical range $(\sigma_{\#} + \varepsilon, \sigma^{\#} - \varepsilon)$ and give moreover rise to monotonicity relations between the dynamical control ℓ and the dynamical multiplier σ ; see Lemma 26.

Approximation by stable peaks. In §4.1 we continue our investigations on the dynamical peak stability and provide a corresponding approximation result that holds for all values of $\sigma(t)$ and ensures additionally that almost all mass is contained in a single peak as long as $\sigma(t)$ is strictly supercritical. More precisely, in Lemma 27 we show that $\mathcal{D}(t_0) \leq \tau^{\beta}$ with $\beta \in (0, 1)$ implies that the moment

$$\zeta(t) := \xi(t) + m_0(t) + \begin{cases}
 m_+(t) & \text{for } \sigma(t) \in (-\infty, \sigma_\# - \varepsilon], \\
 0 & \text{for } \sigma(t) \in (\sigma_\# - \varepsilon, \sigma^\# + \varepsilon), \\
 m_-(t) & \text{for } \sigma(t) \in [\sigma^\# + \varepsilon, +\infty),
\end{cases}$$
(18)

is bounded by $C\nu^2$ for all times $t \in [t_0, T]$. The proof combines all auxiliary results from §3 for the different σ -ranges and relies additionally on the following key observation: The L¹-bound for the dissipation ensures that each time interval with length of order 1 contains at least one time t at which the instantaneous state $\varrho(t,\cdot)$ can be controlled by mass-dissipation estimates.

Continuity estimates for σ . Since our asymptotic results for small ν do not provide uniform bounds for $\dot{\sigma}(t)$, we describe in §4.2 the evolution of σ by combining the moment estimates for ζ with the monotonicity relations from §3 and the dynamical constraint (FP₂). In particular, Lemma 28 reveals that σ is almost Lipschitz continuous in the sense that $|\sigma(t_2) - \sigma(t_1)|$ can be bounded by $C|t_2 - t_1| + E$ for some constant C independent of ν , where the error term E depends nicely on ν and ε . These Lipschitz-type estimates not only allow us to verify the dynamical constraint in the limit $\nu = 0$ but also provide the compactness of σ as $\nu \to 0$.

Passage to the limit. In §4.3 we finally take the limit $\nu \to 0$. We first justify the limit model from §2.4 along subsequences $\varepsilon_n, \nu_n \to 0$ and discuss afterwards the case of well-prepared initial data, see Theorems 29 and 30, respectively.

3 Auxiliary results

The quantities c, C, and α always denote positive but generic constants (so their value may change from line to line) which are independent of ν but can depend on H, ℓ , T, the constant from Assumption 6, and other parameters to be introduced below. Notice that the scaling law between τ and ν , see Assumption 4, implies that a given positive quantity is exponentially small with respect to ν if and only if it is bounded by $C\tau^{\alpha}$ for some constants α and C independent of ν .

3.1 Mass-dissipation estimates

In this section we derive mass-dissipation estimates, this means we show that small dissipation requires the total mass of the system to be concentrated near either both or one of the stable peak positions $X_{-}(\sigma)$ and $X_{+}(\sigma)$. These estimates become important in §4 because they guarantee (in

combination with the L¹-bound for \mathcal{D}) that for each time t_1 there exists another time $t_2 \in [t_1, t_1 + \tau^{\beta}]$ with $0 < \beta < 1$ such that $\varrho(t_2, \cdot)$ consists of two narrow peaks located at $X_{-}(\sigma(t_2))$ and $X_{+}(\sigma(t_2))$. In the present section, however, all arguments and results hold pointwise in t and thus we omit the time dependence in all quantities.

For the following considerations we introduce, for each $\sigma \in \mathbb{R}$, the relative equilibrium density

$$\gamma_{\sigma}(x) := \exp\left(-\frac{H_{\sigma}(x)}{\nu^2}\right), \quad z_{\sigma} := \int_{\mathbb{R}} \gamma_{\sigma}(x) \, \mathrm{d}x$$
(19)

see Figure 8 for an illustration, and denote by $\gamma_{\sigma,-}$ and $\gamma_{\sigma,+}$ the restriction of γ_{σ} to the intervals

$$I_{\sigma,-} := (-\infty, X_0(\sigma)) \quad \text{and} \quad I_{\sigma,+} := (X_0(\sigma), +\infty), \tag{20}$$

respectively. The functions γ_{σ} are naturally related to states with small dissipation. In fact, $\gamma_{\sigma}/z_{\sigma}$ is the global equilibrium of the linear Fokker-Planck equation (FP₁) with $\sigma(t) = \sigma = \text{const}$, and the modified energy functional

$$\mathcal{E}_{\sigma}(\varrho) := \nu^2 \int_{\mathbb{R}} \varrho(x) \ln \varrho(x) \, \mathrm{d}x + \int_{\mathbb{R}} H_{\sigma}(x) \varrho(x) \, \mathrm{d}x, \tag{21}$$

just gives the relative entropy of ϱ with respect to γ_{σ} , that is

$$\mathcal{E}_{\sigma}(\varrho) = \nu^2 \int_{\mathbb{R}} \varrho(x) \ln \left(\frac{\varrho(x)}{\gamma_{\sigma}(x)} \right) dx.$$
 (22)

Notice that the definition of the modified energy \mathcal{E}_{σ} involves H_{σ} instead of H, so the total energy \mathcal{E} from (4) is given by $\mathcal{E}_{\sigma} + \sigma \ell$.

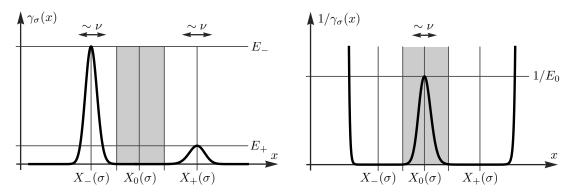


Figure 8: The relative equilibrium density γ_{σ} for $\sigma_* < \sigma < 0$, where $E_j := \exp\left(-H_{\sigma}(X_j(\sigma))/\nu^2\right)$. For $0 < \nu \ll 1$, the density γ_{σ} exhibits two peaks located at $X_{-}(\sigma)$ and $X_{+}(\sigma)$. The width of these peaks is of order $O(\nu)$ and the mass ratio between the peaks scales with $\exp\left((h_{-}(\sigma) - h_{+}(\sigma))/\nu^2\right)$. The inverse density $1/\gamma_{\sigma}$ has a peak at $X_0(\sigma)$ and grows very rapidly for $x \to \pm \infty$.

3.1.1 On Poincaré and Muckenhoupt constants

We now summarize some well-known facts about L¹-measures which then allow us to establish massdissipation estimates in §3.1.3. Within this section, let $I = (x_-, x_+)$ be some (bounded or unbounded) interval, γ be a positive L¹-function on the interval I, and $C_P(\gamma)$ the Poincaré constant of γ . The latter reads

$$\frac{1}{C_P(\gamma)} := \inf_{w \in \mathsf{L}^2(\gamma \, \mathrm{d}x)} \frac{\int_I \left(w'(x) \right)^2 \gamma(x) \, \mathrm{d}x}{\int_I \left(w(x) - w_{\mathrm{av}} \right)^2 \gamma(x) \, \mathrm{d}x}, \qquad w_{\mathrm{av}} := \frac{\int_I w(x) \gamma(x) \, \mathrm{d}x}{\int_I \gamma(x) \, \mathrm{d}x}, \tag{23}$$

where w' abbreviates the derivative of w with respect to x and $\mathsf{L}^2(\gamma\,\mathrm{d} x):=\{w:\int_I w(x)^2\gamma(x)\,\mathrm{d} x<\infty\}$. For each $x_0\in I$, we also introduce the one-sided Muckenhoupt constants $C_M^\pm(\gamma,\,x_0)$ by

$$C_{M}^{-}(\gamma, x_{0}) := \sup_{x \in (x_{-}, x_{0}]} \left(\int_{x}^{x_{0}} \frac{1}{\gamma(y)} \, \mathrm{d}y \right) \left(\int_{x_{-}}^{x} \gamma(y) \, \mathrm{d}y \right),$$

$$C_{M}^{+}(\gamma, x_{0}) := \sup_{x \in [x_{0}, x_{+})} \left(\int_{x_{0}}^{x} \frac{1}{\gamma(y)} \, \mathrm{d}y \right) \left(\int_{x}^{x_{+}} \gamma(y) \, \mathrm{d}y \right).$$
(24)

It is known, see the discussion in [Fou05, Sch12], that γ admits a finite Poincaré constant if and only if the Muckenhoupt constants are bounded. More precisely, a lower bound is given by

$$C_P(\gamma) \ge \frac{1}{2} \max \left\{ C_M^-(\gamma, x_{\text{med}}), C_M^+(\gamma, x_{\text{med}}) \right\},$$

where the median x_{med} is uniquely defined by $\int_{x_{-}}^{x_{\text{med}}} \gamma(y) dy = \int_{x_{\text{med}}}^{x^{+}} \gamma(y) dy$, and an upper bound can be formulated as follows.

Lemma 11 (Muckenhoupt constants bound Poincaré constant). We have

$$C_P(\gamma) \le 4 \max \left\{ C_M^-(\gamma, x_0), C_M^+(\gamma, x_0) \right\}$$

for all γ and any $x_0 \in I$.

Proof. The proof can be found in [Sch12, Proposition 5.21].

We also mention that the Muckenhoupt constants can easily be estimated for logarithmically concave functions γ .

Lemma 12 (C_M^{\pm}) for logarithmically concave γ). Let $\gamma(x) = \exp(-V(x))$. For any convex and strictly increasing potential $V: [x_0, +\infty) \to \mathbb{R}$ we have

$$C_M^+(\gamma, x_0) \le \sup_{x > x_0} \frac{x - x_0}{V'(x)}.$$

Similarly, the estimate

$$C_M^-(\gamma, x_0) \le \sup_{x < x_0} \frac{x - x_0}{V'(x)}$$

holds provided that $V:(-\infty, x_0] \to \mathbb{R}$ is convex and strictly decreasing.

Proof. By symmetry it is sufficient to study the first case only. For $x \geq x_0$ we estimate

$$\int_{x_0}^x \frac{1}{\gamma(y)} \, \mathrm{d}y = \int_{x_0}^x \exp\left(V(y)\right) \, \mathrm{d}y \le \exp\left(V(x)\right)(x - x_0).$$

Moreover, employing Taylor expansion of V at x as well as the monotonicity of V' we find

$$\int_{x}^{\infty} \gamma(y) \, \mathrm{d}y = \int_{x}^{\infty} \exp\left(-V(y)\right) \, \mathrm{d}y$$

$$\leq \exp\left(-V(x)\right) \int_{x}^{\infty} \exp\left(-V'(x)(y-x)\right) \, \mathrm{d}y = \frac{\exp\left(-V(x)\right)}{V'(x)},$$

and the claim follows immediately.

The mass-dissipation estimates derived below rely on asymptotic expressions for the Muckenhoupt constants of γ_{σ} and the following observation.

Lemma 13 (variant of the Poincaré inequality). For any γ , the estimate

$$\int_{J} w(x)^{2} \gamma(x) dx \leq 2C_{P}(\gamma) \int_{I} (w'(x))^{2} \gamma(x) dx + 2C_{J}(\gamma) \int_{I} w(x)^{2} \gamma(x) dx, \qquad C_{J}(\gamma) := \frac{\int_{J} \gamma(x) dx}{\int_{I} \gamma(x) dx}$$

holds for all $w \in L^2(\gamma dx)$ and any subinterval $J \subseteq I$.

Proof. Thanks to $2ab \leq \eta a^2 + \eta^{-1}b^2$ and Hölder's inequality we have

$$2w_{\mathrm{av}} \int_J w(x)\gamma(x) \,\mathrm{d}x \le \eta w_{\mathrm{av}}^2 + \eta^{-1} \left(\int_J w(x)^2 \gamma(x) \,\mathrm{d}x \right) \left(\int_J \gamma(x) \,\mathrm{d}x \right),$$

where $w_{\rm av}$ is defined in (23), and with $\eta := 2 \int_I \gamma(x) \, \mathrm{d}x$ we estimate

$$\int_{I} (w(x) - w_{\text{av}})^{2} \gamma(x) \, \mathrm{d}x \ge \int_{J} (w(x) - w_{\text{av}})^{2} \gamma(x) \, \mathrm{d}x$$

$$= \int_{J} w(x)^{2} \gamma(x) \, \mathrm{d}x + w_{\text{av}}^{2} \int_{J} \gamma(x) \, \mathrm{d}x - 2w_{\text{av}} \int_{J} w(x) \gamma(x) \, \mathrm{d}x$$

$$\ge \frac{1}{2} \int_{J} w(x)^{2} \gamma(x) \, \mathrm{d}x - w_{\text{av}}^{2} \int_{J} \gamma(x) \, \mathrm{d}x.$$

Hölder's inequality also implies

$$w_{\text{av}}^2 \le \frac{\int_I w(x)^2 \gamma(x) \, \mathrm{d}x}{\int_I \gamma(x) \, \mathrm{d}x},$$

and combining the latter two estimates with the Poincaré estimate for w and γ , see again (23), we arrive at the desired result.

3.1.2 Asymptotics of Poincaré constants for γ_{σ}

In this section we derive upper bounds for the Poincaré constants of the functions γ_{σ} and $\gamma_{\sigma,\pm}$ which have been introduced in (19) and (20), respectively. To this end we first mention that standard methods from asymptotic analysis allows one to justify the following statements concerning the ν -dependence for any fixed value of σ :

1. For $\sigma > \sigma^*$ or $\sigma < \sigma_*$, the effective potential H_{σ} from (2) is a single-well potential which grows quadratically at infinity, and this implies

$$C_P(\gamma_\sigma) \sim \nu^2 (1 + o(1)),$$

where o(1) means as usual arbitrary small for small ν .

2. For $\sigma \in (\sigma_*, \sigma^*)$, the effective potential is a genuine double-well potential with energy barriers (3). The Poincaré constant of γ_{σ} is therefore given by

$$C_P(\gamma_\sigma) \sim \exp\left(\frac{\min\left\{h_-(\sigma), h_+(\sigma)\right\}}{\nu^2}\right) (1 + o(1)),$$
 (25)

while the Poincaré constants of $\gamma_{\sigma,-}$ and $\gamma_{\sigma,+}$ are of order O(1). Notice that (25) involves the same exponential terms as Kramers formula (11), this means $C_P(\gamma_{\sigma})$ determines the time scale on which probabilistic transitions between the different wells of H_{σ} become relevant. In particular, we have

- (a) $C_P(\gamma_\sigma) \ll 1/\tau$ for supercritical σ as the minimal energy barrier $\min\{h_-(\sigma), h_+(\sigma)\}$ is smaller than the critical value $h_\# = h_-(\sigma^\#) = h_+(\sigma_\#)$, but
- (b) $C_P(\gamma_\sigma) \gg 1/\tau$ for subcritical σ since both $h_-(\sigma)$ and $h_+(\sigma)$ exceed $h_\#$.

For our purposes, the above asymptotic results are not sufficient since both the leading order constants and the next-to-leading order corrections depends on σ . In the subsequent series of lemmata we therefore establish (non-optimal) upper bounds for the Poincaré constant C_P that hold uniform in certain ranges of σ .

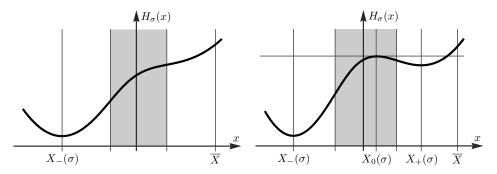


Figure 9: Examples of the effective potential H_{σ} with $\sigma < \sigma_*$ (left panel) and $\sigma_* < \sigma < 0$ (right panel). The Muckenhoupt constants $C_M^{\pm}(\gamma_{\sigma}, X_{-}(\sigma))$ are estimated in the proofs of Lemma 15 and Lemma 16

Lemma 14 (Poincaré constants of $\gamma_{\sigma,\pm}$ if H_{σ} is a double-well potential). For each ε with $0 < \varepsilon < \frac{1}{2}(\sigma^* - \sigma_*)$ there exists a constant C, which depends only on ε and H, such that

$$C_P(\gamma_{\sigma,\pm}) \le C$$

holds for all $0 < \nu \le 1$ and $\sigma \in [\sigma_* + \varepsilon, \sigma^* - \varepsilon]$.

Proof. Let $\sigma \in [\sigma_* + \varepsilon, \sigma^* - \varepsilon]$ be given. Since the effective potential H_{σ} is strongly convex and strictly decreasing on the interval $(-\infty, X_{-}(\sigma)]$, Lemma 12 provides

$$C_{M}^{-}(\gamma_{\sigma,-}, X_{-}(\sigma)) = \sup_{x \leq X_{-}(\sigma)} \left(\int_{x}^{X_{-}(\sigma)} \exp\left(+\frac{H_{\sigma}(y)}{\nu^{2}}\right) dy \right) \left(\int_{-\infty}^{x} \exp\left(-\frac{H_{\sigma}(y)}{\nu^{2}}\right) dy \right)$$

$$\leq \nu^{2} \sup_{x \leq X_{-}(\sigma)} \frac{x - X_{-}(\sigma)}{H'_{\sigma}(x)} = \nu^{2} \sup_{x \leq X_{-}(\sigma)} \frac{x - X_{-}(\sigma)}{H'(x) - H'(X_{-}(\sigma))}$$

$$\leq \frac{\nu^{2}}{\inf_{x \leq X_{-}(\sigma)} H''(x)} \leq \frac{\nu^{2}}{\inf_{x \leq X_{-}(\sigma^{*} - \varepsilon)} H''(x)} = C\nu^{2}.$$

Moreover, H_{σ} is strictly increasing on the interval $[X_{-}(\sigma), X_{0}(\sigma)]$, and thus we estimate

$$C_{M}^{+}(\gamma_{\sigma,-}, X_{-}(\sigma)) = \sup_{x \in [X_{-}(\sigma), X_{0}(\sigma)]} \left(\int_{X_{-}(\sigma)}^{x} \exp\left(+\frac{H_{\sigma}(y)}{\nu^{2}}\right) dy \right) \left(\int_{x}^{X_{0}(\sigma)} \exp\left(-\frac{H_{\sigma}(y)}{\nu^{2}}\right) dy \right)$$

$$\leq \sup_{x \in [X_{-}(\sigma), X_{0}(\sigma)]} \left(\exp\left(+\frac{H_{\sigma}(x)}{\nu^{2}}\right) \left(x - X_{-}(\sigma)\right) \right) \left(\exp\left(-\frac{H_{\sigma}(x)}{\nu^{2}}\right) \left(X_{0}(\sigma) - x\right) \right)$$

$$= \sup_{x \in [X_{-}(\sigma), X_{0}(\sigma)]} \left(x - X_{-}(\sigma)\right) \left(X_{0}(\sigma) - x\right)$$

$$\leq \left(X_{0}(\sigma) - X_{-}(\sigma)\right)^{2} \leq C.$$

From Lemma 11 we now conclude that

$$C_P(\gamma_{\sigma,-}) \le \max\{C\nu^2, C\},$$

and the corresponding estimate for $\gamma_{\sigma,+}$ follows by symmetry.

Lemma 15 (Poincaré constant of γ_{σ} if H_{σ} is a single-well potential). For each $\varepsilon > 0$ there exists a constant C, which depends only on ε and H, such that

$$C_P(\gamma_\sigma) \leq C$$

holds for all $0 < \nu \le 1$ and $\sigma \in [\sigma_* - 1/\varepsilon, \sigma_*] \cup [\sigma^*, \sigma^* + 1/\varepsilon]$.

Proof. Let $\overline{X} > x_*$ be arbitrary but fixed and choose $\sigma \in [\sigma_* - 1/\varepsilon, \sigma_*]$. The potential H_σ is strongly convex and strictly decreasing on the interval $(-\infty, X_-(\sigma)]$, and hence we show

$$C_M^-(\gamma_\sigma, X_-(\sigma)) \le \frac{\nu^2}{\inf_{x < X_-(\sigma_*)} H''(x)} = C\nu^2$$

as in the proof of Lemma 14. In order to estimate

$$C_M^+(\gamma_\sigma, X_-(\sigma)) = \sup_{x \ge X_-(\sigma)} \left(\int_{X_-(\sigma)}^x \exp\left(+ \frac{H_\sigma(y)}{\nu^2} \right) \mathrm{d}y \right) \left(\int_x^{+\infty} \exp\left(- \frac{H_\sigma(y)}{\nu^2} \right) \mathrm{d}y \right)$$

we notice that H_{σ} is strongly convex and strictly increasing on $[\overline{X}, +\infty)$, see Figure 9. We therefore find

$$\inf_{x \geq \overline{X}} \frac{H'_{\sigma}(x)}{x - \overline{X}} \geq \inf_{x \geq \overline{X}} \frac{H'_{\sigma}(\overline{X}) + c(x - \overline{X})}{x - \overline{X}} \geq c,$$

with $c := \inf_{x > \overline{X}} H''(x) > 0$, and Lemma 12 yields

$$\sup_{x>\overline{X}} \left(\int_{\overline{X}}^x \frac{1}{\gamma_{\sigma}(y)} \, \mathrm{d}y \right) \left(\int_x^{+\infty} \gamma_{\sigma}(y) \, \mathrm{d}y \right) \leq C \nu^2.$$

For $x \geq \overline{X}$ we therefore obtain

$$\left(\int_{X_{-}(\sigma)}^{x} \frac{1}{\gamma_{\sigma}(y)} dy\right) \left(\int_{x}^{+\infty} \gamma_{\sigma}(y) dy\right) \leq C_{\sigma} + C\nu^{2},$$

where

$$C_{\sigma} := \left(\int_{X_{-}(\sigma)}^{\overline{X}} \frac{1}{\gamma_{\sigma}(y)} \, \mathrm{d}y \right) \left(\int_{\overline{X}}^{+\infty} \gamma_{\sigma}(y) \, \mathrm{d}y \right).$$

Moreover, for $x \in [X_{-}(\sigma), \overline{X}]$ we estimate

$$\left(\int_{X_{-}(\sigma)}^{x} \frac{1}{\gamma_{\sigma}(y)} dy\right) \left(\int_{x}^{+\infty} \gamma_{\sigma}(y) dy\right) \leq \left(\int_{X_{-}(\sigma)}^{x} \frac{1}{\gamma_{\sigma}(y)} dy\right) \left(\int_{x}^{\overline{X}} \gamma_{\sigma}(y) dy\right) + C_{\sigma}$$

$$\leq \left(x - X_{-}(\sigma)\right) \left(\overline{X} - x\right) + C_{\sigma}$$

$$\leq \left(\overline{X} - X_{-}(\sigma)\right)^{2} + C_{\sigma} \leq C + C_{\sigma},$$

where we used that γ_{σ} is strictly decreasing on $[X_{-}(\sigma), \overline{X}]$ and that the assumed bounds for σ as well as the monotonicity of X_{-} guarantee $X_{-}(\sigma_{*}-1/\varepsilon) \leq X_{-}(\sigma) < X_{-}(\sigma_{*}) = x_{**} < \overline{X}$. Combining all estimates derived so far with Lemma 11 gives

$$C_P(\gamma_\sigma) \le C(1+\nu^2) + C_\sigma,$$

and thus it remains to bound C_{σ} . To this end we employ the monotonicity properties of H_{σ} and H'_{σ} to find

$$C_{\sigma} = \left(\int_{X_{-}(\sigma)}^{\overline{X}} \exp\left(\frac{H_{\sigma}(y) - H_{\sigma}(\overline{X})}{\nu^{2}} \right) dy \right) \left(\int_{\overline{X}}^{+\infty} \exp\left(\frac{H_{\sigma}(\overline{X}) - H_{\sigma}(y)}{\nu^{2}} \right) dy \right)$$

$$\leq \left(\overline{X} - X_{-}(\sigma) \right) \int_{\overline{X}}^{+\infty} \exp\left(\frac{-H_{\sigma}'(\overline{X}) \left(y - \overline{X} \right)}{\nu^{2}} \right) dy \leq C \frac{\nu^{2}}{H_{\sigma}'(\overline{X})} \leq C.$$

The discussion in the case of $\sigma \in [\sigma^*, \sigma^* + 1/\varepsilon]$ is analogous.

Lemma 16 (Poincaré constant of γ_{σ} if H_{σ} is a supercritical double-well potential). For each ε with $0 < \varepsilon < \min\{\sigma_{\#} - \sigma_{*}, \sigma^{*} - \sigma^{\#}\}$ there exist constants α and C which depend only on ε and H such that

$$C_P(\gamma_\sigma) \le C\tau^{\alpha-1}$$

holds for all $\sigma \in [\sigma_*, \sigma_\# - \varepsilon] \cup [\sigma^\# + \varepsilon, \sigma^*]$ and all sufficiently small $\nu > 0$.

Proof. By symmetry and continuity, it is sufficient to consider the case $\sigma \in (\sigma_*, \sigma_\# - \varepsilon]$. As in the proof of Lemma 14 we first estimate

$$C_M^-(\gamma_\sigma, X_-(\sigma)) \le \frac{\nu^2}{\inf_{x < X_-(\sigma_\#)} H''(x)} = C_0 \nu^2.$$

Afterwards we choose \overline{X} sufficiently large such that

$$H_{\sigma}(X_0(\sigma)) \le H_{\sigma}(\overline{X}), \qquad X_{+}(\sigma) \le \overline{X}$$

holds for all $\sigma \in (\sigma_*, \sigma_\# - \varepsilon]$, and as in the proof of Lemma 15 we verify that

$$\sup_{x \ge \overline{X}} \left(\int_{\overline{X}}^x \frac{1}{\gamma_{\sigma}(y)} \, \mathrm{d}y \right) \left(\int_x^{+\infty} \gamma_{\sigma}(y) \, \mathrm{d}y \right) \le C_1 \nu^2,$$

where we used that H_{σ} is strictly increasing and convex in the interval $[\overline{X}, \infty)$, see Figure 9. Due to the monotonicity properties of H_{σ} and H'_{σ} , and thanks to our choice of \overline{X} , we further obtain

$$\left(\int_{X_{-}(\sigma)}^{\overline{X}} \frac{1}{\gamma_{\sigma}(y)} \, \mathrm{d}y\right) \left(\int_{\overline{X}}^{+\infty} \gamma_{\sigma}(y) \, \mathrm{d}y\right) = \left(\int_{X_{-}(\sigma)}^{\overline{X}} \frac{\gamma_{\sigma}(\overline{X})}{\gamma_{\sigma}(y)} \, \mathrm{d}y\right) \left(\int_{\overline{X}}^{+\infty} \frac{\gamma_{\sigma}(y)}{\gamma_{\sigma}(\overline{X})} \, \mathrm{d}y\right) \\
\leq \left(\overline{X} - X_{-}(\sigma)\right) \int_{\overline{X}}^{+\infty} \exp\left(\frac{-H'_{\sigma}(\overline{X})(y - \overline{X})}{\nu^{2}}\right) \, \mathrm{d}y \\
\leq C_{2}\nu^{2}$$

as well as

$$\left(\int_{X_{-}(\sigma)}^{X_{+}(\sigma)} \frac{1}{\gamma_{\sigma}(y)} \, \mathrm{d}y \right) \left(\int_{X_{0}(\sigma)}^{\overline{X}} \gamma_{\sigma}(y) \, \mathrm{d}y \right) \leq \left(C \exp\left(\frac{H_{\sigma}(X_{0}(\sigma))}{\nu^{2}} \right) \right) \left(C \exp\left(-\frac{H_{\sigma}(X_{+}(\sigma))}{\nu^{2}} \right) \right) \\
\leq C_{3} \exp\left(\frac{h_{+}(\sigma)}{\nu^{2}} \right).$$

We now abbreviate

$$f_{\sigma}(x) := \left(\int_{X_{-}(\sigma)}^{x} \frac{1}{\gamma_{\sigma}(y)} dy \right) \left(\int_{x}^{+\infty} \gamma_{\sigma}(y) dy \right)$$

and discuss four different cases: With $x \geq \overline{X}$ we estimate

$$f_{\sigma}(x) = \left(\int_{X_{-}(\sigma)}^{\overline{X}} \frac{1}{\gamma_{\sigma}(y)} \, \mathrm{d}y \right) \left(\int_{x}^{+\infty} \gamma_{\sigma}(y) \, \mathrm{d}y \right) + \left(\int_{\overline{X}}^{x} \frac{1}{\gamma_{\sigma}(y)} \, \mathrm{d}y \right) \left(\int_{x}^{+\infty} \gamma_{\sigma}(y) \, \mathrm{d}y \right) \leq \left(C_{2} + C_{1} \right) \nu^{2}.$$

For $x \in [X_{+}(\sigma), \overline{X}]$ we find

$$f_{\sigma}(x) \leq \left(\int_{X_{-}(\sigma)}^{x} \frac{1}{\gamma_{\sigma}(y)} \, \mathrm{d}y \right) \left(\int_{x}^{\overline{X}} \gamma_{\sigma}(y) \, \mathrm{d}y \right) + C_{2} \nu^{2}$$

$$\leq \left(\int_{X_{+}(\sigma)}^{x} \frac{1}{\gamma_{\sigma}(y)} \, \mathrm{d}y \right) \left(\int_{x}^{\overline{X}} \gamma_{\sigma}(y) \, \mathrm{d}y \right) + C_{3} \exp\left(\frac{h_{+}(\sigma)}{\nu^{2}} \right) + C_{2} \nu^{2},$$

and since H_{σ} is strictly increasing on the interval $[X_{+}(\sigma), \overline{X}]$, there exists a constant C_4 such that

$$f_{\sigma}(x) \le C_4 \left(1 + \nu^2 + \exp\left(\frac{h_{+}(\sigma)}{\nu^2}\right)\right).$$

In the case of $x \in [X_0(\sigma), X_+(\sigma)]$ we verify

$$f_{\sigma}(x) \le \left(\int_{X_{-}(\sigma)}^{x} \frac{1}{\gamma_{\sigma}(y)} \, \mathrm{d}y \right) \left(\int_{x}^{\overline{X}} \gamma_{\sigma}(y) \, \mathrm{d}y \right) + C_{2} \nu^{2}$$
$$\le C_{3} \exp\left(\frac{h_{+}(\sigma)}{\nu^{2}} \right) + C_{2} \nu^{2},$$

and for $x \in [X_{-}(\sigma), X_{0}(\sigma)]$ we finally get

$$f_{\sigma}(x) \leq \left(\int_{X_{-}(\sigma)}^{x} \frac{1}{\gamma_{\sigma}(y)} \, \mathrm{d}y\right) \left(\int_{x}^{\overline{X}} \gamma_{\sigma}(y) \, \mathrm{d}y\right) + C_{2}\nu^{2}$$

$$\leq \left(\int_{X_{-}(\sigma)}^{x} \frac{1}{\gamma_{\sigma}(y)} \, \mathrm{d}y\right) \left(\int_{x}^{X_{0}(\sigma)} \gamma_{\sigma}(y) \, \mathrm{d}y\right) + C_{3} \exp\left(\frac{h_{+}(\sigma)}{\nu^{2}}\right) + C_{2}\nu^{2}$$

$$\leq C_{5} \left(1 + \nu^{2} + \exp\left(\frac{h_{+}(\sigma)}{\nu^{2}}\right)\right),$$

where the last inequality holds since H_{σ} is strictly increasing on the interval $[X_{-}(\sigma), X_{0}(\sigma)]$. Taking the supremum over all $x \geq X_{-}(\sigma)$ we now obtain, thanks to Lemma 11, the bound

$$C_P(\gamma) \le \max \left\{ C_M^-(\gamma_\sigma, X_-(\sigma)), C_M^+(\gamma_\sigma, X_-(\sigma)) \right\} \le C \left(1 + \nu^2 + \exp \left(\frac{h_+(\sigma)}{\nu^2} \right) \right).$$

The claim now follows because Assumption 4 implies

$$\tau = \exp\left(-\frac{h_{\#}(1+o(1))}{\nu^2}\right)$$

and since we have $0 \le h_+(\sigma) \le h_\# - c$ for some c > 0 depending on ε .

3.1.3 Estimates for the mass near the stable peak positions

In order to establish the mass-dissipation estimates, we introduce the dissipation functional

$$\mathcal{D}_{\sigma}(\varrho) := \int_{\mathbb{R}} \frac{\left(\nu^2 \partial_x \varrho(x) + \left(H'(x) - \sigma\right)\varrho(x)\right)^2}{\varrho(x)} \, \mathrm{d}x. \tag{26}$$

This definition is consistent with (6) and implies

$$\mathcal{D}_{\sigma}(\varrho) = 4\nu^4 \int_{\mathbb{R}} (\partial_x w)^2 \gamma_{\sigma} \, \mathrm{d}x, \quad \int_{J} \varrho \, \mathrm{d}x = \int_{J} w^2 \gamma_{\sigma} \, \mathrm{d}x \qquad \text{for} \quad \varrho = w^2 \gamma_{\sigma}.$$
 (27)

Our first mass-dissipation estimate implies for each $\sigma \in (\sigma_*, \sigma^*)$ that the mass is concentrated near the stable peak positions $X_-(\sigma)$ and $X_+(\sigma)$ provided that the dissipation is sufficiently small.

Lemma 17 (upper bound for the mass outside the stable peaks). For each ε and any η with

$$0 < \varepsilon < \frac{1}{2}(\sigma^* - \sigma_*), \qquad 0 < \eta < \min\left\{x^* - X_-(\sigma^* - \varepsilon), X_+(\sigma_* + \varepsilon) - x_*\right\}$$

there exist constants α and C, which depend only on ε and η , such that

$$\int_{\mathbb{R}\backslash B_n(X_-(\sigma))\cup B_n(X_+(\sigma))} \varrho(x) \, \mathrm{d}x \le C\tau^{\alpha} \left(\frac{\mathcal{D}_{\sigma}(\varrho)}{\tau} + 1\right)$$

for all $\sigma \in (\sigma_* + \varepsilon, \sigma^* - \varepsilon)$, any smooth probability measure ϱ , and all sufficiently small $\nu > 0$.

Proof. Due to the imposed bounds for η , the definitions of γ_{σ} and $I_{\sigma,\pm}$ – see equations (19) and (20) as well as Figure 8 – imply the existence of constants C > 0 and $0 < \alpha < 1$ such that

$$\frac{\int_{I_{\sigma,-}\setminus B_{\eta}(X_{-}(\sigma))} \gamma_{\sigma}(x) dx}{\int_{I_{\sigma,-}} \gamma_{\sigma}(x) dx} + \frac{\int_{I_{\sigma,+}\setminus B_{\eta}(X_{+}(\sigma))} \gamma_{\sigma}(x) dx}{\int_{I_{\sigma,+}} \gamma_{\sigma}(x) dx} \le C\tau^{\alpha}$$

holds for all sufficiently small $\nu > 0$. In other words, the mass of the equilibrium density $\gamma_{\sigma}/z_{\sigma}$ is almost completely located near the stable peak positions $X_{-}(\sigma)$ and $X_{+}(\sigma)$, see Figure 8. Using Lemma 13 twice with

$$\gamma = \gamma_{\sigma,\pm}, \qquad I = I_{\sigma,\pm}, \qquad w^2 = \varrho/\gamma_{\sigma}, \qquad J = I_{\sigma,\pm} \setminus B_{\eta}(X_{\pm}(\sigma))$$

we therefore arrive – see also (27) and recall that $\int_{I_{\sigma,\pm}} w^2 \gamma_\sigma \, \mathrm{d}x \le \int_{\mathbb{R}} \varrho \, \mathrm{d}x = 1$ – at the estimate

$$\int_{\mathbb{R}\setminus \left(B_{\eta}(X_{-}(\sigma))\cup B_{\eta}(X_{+}(\sigma))\right)} \varrho(x) \, \mathrm{d}x \le 2\left(C_{P}(\gamma_{\sigma,-}) + C_{P}(\gamma_{\sigma,+})\right) \frac{\mathcal{D}_{\sigma}(\varrho)}{4\nu^{4}} + C\tau^{\alpha}.$$

The assertion now follows since Lemma 14 provides $C_P(\gamma_{\sigma,\pm}) \leq C$ and because Assumption 4 yields $\nu^{-4}\tau \leq \tau^{\alpha}$ for all sufficiently small $\nu > 0$.

The second mass-dissipation estimate applies to strictly supercritical σ and reveals that the dissipation controls the mass near the global minimizer of H_{σ} , which is $X_{-}(\sigma)$ or $X_{+}(\sigma)$ for $\sigma < \sigma_{\#}$ or $\sigma > \sigma^{\#}$, respectively, see Remark 2.

Lemma 18 (upper bound for the mass outside the most stable peak). For each $\varepsilon > 0$ and any η with

$$0 < \eta < \left\{ x^* - X_-(\sigma^\# - \varepsilon), X_+(\sigma_\# + \varepsilon) - x_* \right\}$$

there exist constants α and C, which depend only on ε and η , such that the implications

$$\sigma \in \left[\sigma^{\#} + \varepsilon, \, \sigma^{\#} + 1/\varepsilon\right] \quad \Longrightarrow \quad \int_{B_{\eta}(X_{+}(\sigma))} \varrho \, \mathrm{d}x \ge 1 - C\tau^{\alpha} \left(\frac{\mathcal{D}_{\sigma}(\varrho)}{\tau} + 1\right)$$

and

$$\sigma \in [\sigma_{\#} - 1/\varepsilon, \, \sigma_{\#} - \varepsilon] \quad \Longrightarrow \quad \int_{B_{\eta}(X_{-}(\sigma))} \varrho \, \mathrm{d}x \ge 1 - C\tau^{\alpha} \left(\frac{\mathcal{D}_{\sigma}(\varrho)}{\tau} + 1 \right)$$

hold for any smooth probability measure ϱ and all sufficiently small ν .

Proof. We only prove the first implication; the second one follows by analogous arguments. By Lemma 15 and Lemma 16, there exist positive constants C and α such that

$$\frac{C_P(\gamma_\sigma)\tau}{\nu^4} \le C\tau^\alpha.$$

Making α smaller and C larger (if necessary) we can also assume – see again Figure 8 – that

$$\frac{\int_{\mathbb{R}\backslash B_{\eta}(X_{+}(\sigma))} \gamma_{\sigma}(x) \, \mathrm{d}x}{\int_{\mathbb{R}} \gamma_{\sigma}(x) \, \mathrm{d}x} \le C\tau^{\alpha}$$

for all sufficiently small ν . The assertion now follows by applying Lemma 13 with $\gamma = \gamma_{\sigma}$, $I = \mathbb{R}$, and $J = \mathbb{R} \setminus B_{\eta}(X_{+}(\sigma))$.

3.2 Dynamical stability of peaks

In our convergence proof we have to guarantee that any solution to the nonlocal Fokker-Planck equation (FP₁)+(FP'₂) can – at each sufficiently large time t and depending on the value of $\sigma(t)$ – be approximated by either two or one stable peaks located at $X_{-}(\sigma(t))$ and/or $X_{+}(\sigma(t))$. In view of the mass-dissipation estimates from §3.1 it is clear that such an approximation is possible if the dissipation is small but our approach lacks pointwise estimates for $\mathcal{D}(t)$. As already mention in §2.5, we therefore control the approximation error by certain combinations of the moment ξ and the partial masses m_{-} , m_{0} , and m_{+} because these quantities can be bounded pointwise in time. We also recall that ξ and the masses m_{i} are defined in (7) and (10), respectively, and that $m_{-}(t)+m_{0}(t)+m_{+}(t)=1$ holds by construction.

In this section we derive upper bounds for $\xi(t) + m_0(t)$ and discuss the evolution of m_- and m_+ afterwards in §3.3. We start with some auxiliary results which hold pointwise in time and do not rely on dynamical arguments.

Lemma 19 (dissipation bounds ξ). There exists a constant C such that

$$\xi(t) \le \mathcal{D}(t) + C\nu^2$$

holds for all $t \geq 0$ and $\nu > 0$.

Proof. From the definition of the dissipation, see (6), we infer that

$$\mathcal{D}(t) = \int_{\mathbb{R}} \left(\left(H'(x) - \sigma \right)^2 \varrho(t, x) + \nu^4 \frac{\left(\partial_x \varrho(t, x) \right)^2}{\varrho(t, x)} + 2\nu^2 \left(H'(x) - \sigma \right) \partial_x \varrho(t, x) \right) dx$$

$$\geq \int_{\mathbb{R}} \left(H'(x) - \sigma \right)^2 \varrho(t, x) dx - 2\nu^2 \int_{\mathbb{R}} H''(x) \varrho(t, x) dx,$$

and this gives the desired result since Assumption 1 implies $|H''(x)| \leq C$ for all $x \in \mathbb{R}$.

Lemma 20 (relations between ℓ , σ , and m_{\pm}). For each ε with $0 < \varepsilon < \frac{1}{2}(\sigma^* - \sigma_*)$ there exists a constant C, which depends on ε but not on ν , such that the implications

$$\sigma(t) \in (-\infty, \sigma^* - \varepsilon] \implies |\ell(t) - X_-(\sigma(t))| \le C\sqrt{\xi(t) + m_0(t) + m_+(t)}$$

as well as

$$\sigma(t) \in [\sigma_* + \varepsilon, \, \sigma^* - \varepsilon] \quad \Longrightarrow \quad \left| \ell(t) - m_-(t) X_- \left(\sigma(t) \right) - m_+(t) X_+ \left(\sigma(t) \right) \right| \le C \sqrt{\xi(t) + m_0(t)}$$

and

$$\sigma(t) \in [\sigma_* + \varepsilon, +\infty) \implies |\ell(t) - X_+(\sigma(t))| \le C\sqrt{\xi(t) + m_-(t) + m_0(t)}$$

hold for all $0 \le t \le T$ and all $\nu > 0$.

Proof. We only prove the first implication; the derivations of the second and the third one are similar. From the definitions of the partial masses m_i with $i \in \{-, 0, +\}$, see again (10), and the functions X_i , see Remark 2, we infer that

$$\ell(t) - X_{-}(\sigma(t)) = -(m_0(t) + m_{+}(t))X_{-}(\sigma(t)) + \int_{-\infty}^{x^*} (x - X_{-}(\sigma(t)))\varrho(t, x) dx + \int_{x^*}^{+\infty} x\varrho(t, x) dx.$$

Thanks to $\sigma(t) \leq \sigma^* - \varepsilon$ and the uniform bounds for $|\sigma(t)|$, see Lemma 7, we have

$$-C < X_{-}(\sigma(t)) < x^* - c$$

for some positive constants c and C. In view of the properties of H' and H'', see Assumption 1, we therefore get

$$|x - X_{-}(\sigma(t))| \le C |H'(x) - \sigma(t)|$$
 for all $x \le x^*$

and hence

$$\left| \ell(t) - X_{-}(\sigma(t)) \right| \le C \left(m_0(t) + m_+(t) + \int_{-\infty}^{x^*} \left| H'(x) - \sigma(t) \right| \varrho(t, x) \, \mathrm{d}x + \int_{x^*}^{+\infty} x \varrho(t, x) \, \mathrm{d}x \right).$$

Moreover, Hölder's inequality yields

$$\int_{-\infty}^{x^*} |H'(x) - \sigma(t)| \varrho(t, x) \, \mathrm{d}x \le \left(m_-(t) \int_{-\infty}^{x^*} |H'(x) - \sigma(t)|^2 \varrho(t, x) \, \mathrm{d}x \right)^{1/2} \le \sqrt{\xi(t)}$$

thanks to $m_{-}(t) \leq 1$, as well as

$$\int_{x^*}^{+\infty} x \varrho(t, x) \, \mathrm{d}x \le \left(m_0(t) + m_+(t) \right)^{1/2} \left(\int_{x^*}^{+\infty} x^2 \varrho(t, x) \, \mathrm{d}x \right)^{1/2} \le C \sqrt{m_0(t) + m_+(t)}$$

due to the uniform moment estimates from Lemma 7. The first implication now follows from these results since we have $m_i(t) \leq \sqrt{m_i(t)}$ and because $\sqrt{a} + \sqrt{b} \leq \sqrt{2}\sqrt{a+b}$ holds for all $a, b \geq 0$.

The assertions and the proof of Lemma 20 can easily be generalized to other moments.

Remark 21. For any continuous moment weight ψ that grows at most linearly and each ε as in Lemma 20 there exists a constant C, which depends on ε and ψ but not on ν , such that

$$\left| \int_{\mathbb{R}} \psi(x) \varrho(t, x) \, \mathrm{d}x - \sum_{j \in \{-, +\}} m_j(t) \psi\left(X_j(\sigma(t))\right) \right| \le C \sqrt{\xi(t) + m_0(t)}$$

holds for all sufficiently small ν as long as $\sigma(t) \in [\sigma_* + \varepsilon, \sigma^* - \varepsilon]$. Moreover, similar results hold in the cases $\sigma(t) \in (-\infty, \sigma^* - \varepsilon]$ and $\sigma(t) \in [\sigma_* + \varepsilon, +\infty)$.

3.2.1 Evolution of the moment ξ

We next study the dynamics of the moment ξ from (7) and establish an upper bound in terms of the auxiliary mass

$$m_{\eta}(t) := \int_{x^* - \eta}^{x_* + \eta} \varrho(t, x) \, \mathrm{d}x,$$

where $\eta > 0$ denotes a free parameter. To this end we derive the moment balance for ξ from the Fokker-Planck equation (FP₁)+(FP'₂), estimate the arising integrals to obtain appropriate bounds for $\dot{\xi}$, and finally apply simple ODE arguments.

Lemma 22 (pointwise estimate for ξ). For each $\eta > 0$ there exists a constant C, which depends on η but not on ν , such that

$$\sup_{t \in [t_1, t_2]} \xi(t) \le \xi(t_1) + C\left(\nu^2 + \sup_{t \in [t_1, t_2]} m_{\eta}(t)\right)$$

holds for all $0 \le t_1 < t_2 < T$ and all sufficiently small $\nu > 0$.

Proof. Using the abbreviation $\psi(t, x) := (H'(x) - \sigma(t))^2$ as well as (FP'_2) and integration by parts, we easily compute

$$\tau \dot{\xi}(t) = -2\tau \dot{\sigma}(t) \int_{\mathbb{R}} \left(H'(x) - \sigma(t) \right) \varrho(t, x) \, \mathrm{d}x + \int_{\mathbb{R}} \psi(t, x) \tau \partial_t \varrho(t, x) \, \mathrm{d}x$$

$$= 2\tau^2 \dot{\sigma}(t) \dot{\ell}(t) + \int_{\mathbb{R}} \psi(t, x) \partial_x \left(\nu^2 \partial_x \varrho(t, x) + \left(H'(x) - \sigma(t) \right) \varrho(t, x) \right) \, \mathrm{d}x$$

$$= 2\tau^2 \dot{\sigma}(t) \dot{\ell}(t) + \nu^2 \int_{\mathbb{R}} \psi''(t, x) \varrho(t, x) \, \mathrm{d}x - 2 \int_{\mathbb{R}} H''(x) \psi(t, x) \varrho(t, x) \, \mathrm{d}x,$$

as well as

$$\tau \dot{\sigma}(t) = \tau \ddot{\ell}(t) + \nu^2 \int_{\mathbb{R}} H'''(x) \varrho(t, x) dx - \int_{\mathbb{R}} H''(x) \big(H'(x) - \sigma(t) \big) \varrho(t, x) dx.$$

In view of

$$|H''(x)| + |H'''(x)| \le C, \qquad |\psi''(t, x)| + |H'(x)| \le C(1 + |x|), \qquad |\psi(t, x)| \le C(1 + x^2)$$

and

$$|\dot{\ell}(t)| + |\ddot{\ell}(t)| + |\sigma(t)| + \int_{\mathbb{R}} (1+x^2)\varrho(t,x) dx \le C,$$

see Assumption 1, Assumption 5, and Lemma 7, we therefore find

$$\tau \dot{\xi}(t) \le C(\nu^2 + \tau) - 2 \int_{\mathbb{R}} H''(x)\psi(t, x)\varrho(t, x) dx.$$

Moreover, since H is smooth by Assumption 1 there exist constants c and C such that

$$H''(x) \ge c$$
 for all $x \in \mathbb{R} \setminus [x^* - \eta, x_* + \eta],$ $|H''(x)| \le C$ for all $x \in [x^* - \eta, x_* + \eta],$ and this implies

$$\int_{\mathbb{R}} H''(x)\psi(t, x)\varrho(t, x) dx \ge \int_{\mathbb{R}\setminus[x^*-\eta, x_*+\eta]} H''(x)\psi(t, x)\varrho(t, x) dx + \int_{x^*-\eta}^{x_*+\eta} H''(x)\psi(t, x)\varrho(t, x) dx$$

$$\ge c \int_{\mathbb{R}\setminus[x^*-\eta, x_*+\eta]} \psi(t, x)\varrho(t, x) dx - Cm_{\eta}(t) = c\,\xi(t) - CM_{\eta},$$

where M_{η} is shorthand for $\sup_{t \in [t_1, t_2]} m_{\eta}(t)$. Combining all partial results we finally get

$$\tau \dot{\xi}(t) \le -c\xi(t) + C(\nu^2 + \tau + M_\eta)$$

for all $t \in [t_1, t_2]$, and the comparison principle for scalar ODE finishes the proof.

3.2.2 Conditional stability estimates

We are now able to establish partial results on the dynamical stability of peaks. More precisely, assuming that the dynamical multiplier $\sigma(t)$ from (FP'₂) remains confined to certain intervals we derive estimates that control the evolution of the moment $\xi(t) + m_0(t)$. In the proof we employ – apart from the upper bounds for ξ derived in Lemma 22 – local comparison principles for linear Fokker-Planck equations in order to show that only a very small amount of mass can flow into the unstable interval (x^*, x_*) . In this context we recall that $\|\varrho(t, \cdot)\|_{\infty} \leq C\nu^{-2}$ holds for all times $t \geq t_*$, where

$$t_* = \nu^2 \tau$$
 and $t_* = 0$

for generic and well-prepared initial data, respectively, see Proposition 7 and Remark 9.

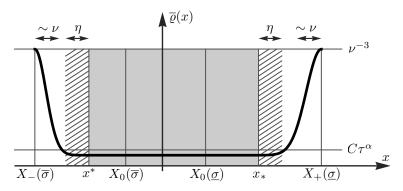


Figure 10: Cartoon of the supersolution $\overline{\varrho}$ and the characteristic lengths from the proof of Lemma 23; the hatched regions indicate intervals of length η . The strictly decreasing and increasing branches are given by the rescaled equilibrium densities $\gamma_{\overline{\sigma}}$ and $\gamma_{\underline{\sigma}}$, respectively. For $0 < \nu \ll 1$, $\bar{\varrho}$ is therefore very small in $[x^* - \eta, x_* + \eta]$ and exhibits boundary layers with width of order ν near $X_-(\bar{\sigma})$ and $X_+(\underline{\sigma})$.

Lemma 23 (first conditional estimate for $\xi + m_0$). For each ε with $0 < \varepsilon < \frac{1}{2}(\sigma^* - \sigma_*)$ there exists a positive constant C, which depends on ε but not on ν , such that the implication

$$\sigma(t) \in [\sigma_* + \varepsilon, \sigma^* - \varepsilon] \quad \text{for all } t \in [t_1, t_2] \quad \Longrightarrow \quad \sup_{t \in [t_1, t_2]} \left(\xi(t) + m_0(t) \right) \le C \left(\xi(t_1) + m_0(t_1) + \nu^2 \right)$$

holds for all $t_* \le t_1 < t_2 \le T$ and all sufficiently small $\nu > 0$.

Proof. Within this proof we regard (FP₁) as a non-autonomous but linear PDE for ϱ , that means we ignore (FP'₂) and regard σ as a given function of time.

<u>Preliminaries:</u> We first choose $\underline{\sigma}, \overline{\sigma} \in (\sigma_*, \sigma^*)$ such that

$$h_{+}(\underline{\sigma}) = h_{-}(\overline{\sigma}) = \frac{1}{2} \min \{ h_{+}(\sigma_{*} + \varepsilon), h_{-}(\sigma^{*} - \varepsilon) \},$$

and the monotonicity properties of h_- and h_+ – see Figure 3 – ensure that $\underline{\sigma} \in (\sigma_*, \sigma_* + \varepsilon)$ and $\overline{\sigma} \in (\sigma^* - \varepsilon, \sigma^*)$. Employing the monotonicity of X_- , X_0 , and X_+ we verify – see Remark 2 and Figure 10 – the order relations

$$X_{-}(\sigma^* - \varepsilon) < X_{-}(\overline{\sigma}) < x^* < X_0(\overline{\sigma}) < X_0(\sigma^* - \varepsilon)$$

and

$$X_0(\sigma_* + \varepsilon) < X_0(\underline{\sigma}) < x_* < X_+(\underline{\sigma}) < X_+(\sigma_* + \varepsilon)$$

and thus we can choose $\eta>0$ sufficiently small such that the distance between any two adjacent points in these chains is larger than ν . In particular, there exists a constant C which depends only on H and ε such that

$$\chi_{[X_{-}(\overline{\sigma}), X_{+}(\underline{\sigma})]}(x) \le C\Big(\big(H'(x) - \sigma\big)^2 + \chi_{[x^*, x_*]}(x)\Big)$$
(28)

holds for all $x \in \mathbb{R}$ and any $\sigma \in [\sigma_* + \varepsilon, \sigma^* - \varepsilon]$, where χ_I denotes as usual the indicator function of the interval I.

<u>Construction of a supersolution:</u> We define a local supersolution $\overline{\varrho}$ on the interval $[X_{-}(\overline{\sigma}), X_{+}(\underline{\sigma})]$ by combining rescaled versions of the monotone branches of $\gamma_{\overline{\sigma}}$ and $\gamma_{\underline{\sigma}}$, where the latter are defined in (19). More precisely, we set

$$\overline{\varrho}(x) := \nu^{-3} \begin{cases} \exp\left(\frac{H_{\overline{\sigma}}(X_{-}(\overline{\sigma})) - H_{\overline{\sigma}}(x)}{\nu^{2}}\right) & \text{for } X_{-}(\overline{\sigma}) \leq x \leq X_{0}(\overline{\sigma}), \\ \exp\left(\frac{-h_{-}(\overline{\sigma})}{\nu^{2}}\right) & \text{for } X_{0}(\overline{\sigma}) \leq x \leq X_{0}(\underline{\sigma}), \\ \exp\left(\frac{H_{\underline{\sigma}}(X_{+}(\underline{\sigma})) - H_{\underline{\sigma}}(x)}{\nu^{2}}\right) & \text{for } X_{0}(\underline{\sigma}) \leq x \leq X_{+}(\underline{\sigma}). \end{cases}$$

Our choice of $\overline{\sigma}$ and $\underline{\sigma}$ implies that $\overline{\varrho}$ is continuous with

$$\overline{\varrho}(X_{-}(\overline{\sigma})) = \overline{\varrho}(X_{+}(\underline{\sigma})) = \nu^{-3}$$

and the smallness of η guarantees the existence of constants α and C such that

$$\overline{\varrho}(x) \le C\tau^{\alpha}$$
 for all $x \in [x^* - \eta, x_* + \eta]$

and all sufficiently small ν . Moreover, $\overline{\varrho}$ is continuously differentiable and piecewise twice continuously differentiable with

$$\partial_x \Big(\nu^2 \partial_x \overline{\varrho}(x) + \big(H'(x) - \sigma(t) \big) \overline{\varrho}(x) \Big) = \begin{cases} (\overline{\sigma} - \sigma(t)) \partial_x \overline{\varrho}(x) & \text{for } X_{-}(\overline{\sigma}) < x < X_0(\overline{\sigma}), \\ H''(x) \overline{\varrho}(x) & \text{for } X_0(\overline{\sigma}) < x < X_0(\underline{\sigma}), \\ (\underline{\sigma} - \sigma(t)) \partial_x \overline{\varrho}(x) & \text{for } X_0(\underline{\sigma}) < x < X_{+}(\underline{\sigma}). \end{cases}$$

Combining this with

$$\underline{\sigma} \leq \sigma(t) \leq \overline{\sigma}$$
 for $t \in [t_1, t_2]$, $H''(x) \leq 0$ for $x \in [X_0(\overline{\sigma}), X_0(\underline{\sigma})]$

and

$$\partial_x \overline{\varrho}(x) \leq 0$$
 for $x \in [X_-(\overline{\sigma}), X_0(\overline{\sigma})], \quad \partial_x \overline{\varrho}(x) \geq 0$ for $x \in [X_0(\underline{\sigma}), X_+(\underline{\sigma})]$

gives

$$\partial_x \Big(\nu^2 \partial_x \overline{\varrho}(x) + \big(H'(x) - \sigma(t) \big) \overline{\varrho}(x) \Big) \le 0 = \tau \partial_t \overline{\varrho}(x),$$

and we conclude that $\overline{\varrho}$ is in fact a supersolution to the linear Fokker-Planck equation (FP₁) on the time-space domain $[t_1, t_2] \times [X_{-}(\overline{\sigma}), X_{+}(\underline{\sigma})]$.

<u>Moment estimates:</u> We next define three solutions ϱ_- , ϱ_0 , and ϱ_+ to the linear PDE (FP₁) on the time interval $[t_1, t_2]$ by imposing the initial conditions

$$\varrho_{-}(t_1, x) = \varrho(t_1, x)\chi_{(-\infty, X_{-}(\overline{\sigma})]}(x),
\varrho_{0}(t_1, x) = \varrho(t_1, x)\chi_{(X_{-}(\overline{\sigma}), X_{+}(\underline{\sigma})]}(x),
\varrho_{+}(t_1, x) = \varrho(t_1, x)\chi_{[X_{+}(\sigma), +\infty)}(x).$$

All three functions are nonnegative and satisfy $\varrho_- + \varrho_- + \varrho_+ = \varrho$ by construction. Thanks to $t_1 \geq t_*$ and the L^{∞} -estimates from Lemma 7 we therefore get

$$\varrho_{\pm}(t, x) \leq \varrho(t, x) \leq \frac{C}{\nu^2}$$
 for all $(t, x) \in [t_1, t_2] \times \mathbb{R}$,

and this implies

$$\varrho_{\pm}(t,\,X_{-}(\overline{\sigma})) \leq \nu^{-3} = \overline{\varrho}(X_{-}(\overline{\sigma})), \qquad \varrho_{\pm}(t,\,X_{+}(\underline{\sigma})) \leq \nu^{-3} = \overline{\varrho}(X_{+}(\underline{\sigma}))$$

for all $t \in [t_1, t_2]$ and all sufficiently small ν . Since we also have $0 = \varrho_{\pm}(t_1, x) < \overline{\varrho}(x)$ for all $x \in [X_{-}(\overline{\sigma}), X_{+}(\underline{\sigma})]$, the comparison principle for linear and parabolic PDEs yields

$$\varrho_{\pm}(t, x) \leq \overline{\varrho}(t, x)$$
 for all $(t, x) \in [t_1, t_2] \times [X_{-}(\overline{\varrho}), X_{+}(\underline{\varrho})]$

and hence

$$\int_{x^*-\eta}^{x_*+\eta} \left(\varrho_-(t, x) + \varrho_+(t, x) \right) \mathrm{d}x \le 2 \int_{x^*-\eta}^{x_*+\eta} \overline{\varrho}(x) \, \mathrm{d}x \le C\tau^{\alpha} \qquad \text{for all} \quad t \in [t_1, t_2].$$

On the other hand, using the mass conservation property of (FP_1) we estimate

$$\int_{x^* - \eta}^{x_* + \eta} \varrho_0(t, x) \, \mathrm{d}x \le \int_{-\infty}^{+\infty} \varrho_0(t, x) \, \mathrm{d}x = \int_{-\infty}^{+\infty} \varrho_0(t_1, x) \, \mathrm{d}x = \int_{X_-(\overline{\varrho})}^{X_+(\underline{\varrho})} \varrho(t_1, x) \, \mathrm{d}x,$$

and (28) combined with the definition of ξ and m_0 , see (7) and (10), provides

$$\int_{X_{-}(\overline{\sigma})}^{X_{+}(\underline{\sigma})} \varrho(t_{1}, x) dx \leq C(\xi(t_{1}) + m_{0}(t_{1})).$$

In view of $\varrho = \varrho_- + \varrho_0 + \varrho_+$ and by taking the supremum over t we finally get

$$\sup_{t \in [t_1, t_2]} \int_{x^* - \eta}^{x_* + \eta} \varrho(t, x) \, \mathrm{d}x \le C \left(\int_{X_-(\overline{\sigma})}^{X_+(\underline{\sigma})} \varrho(t_1, x) \, \mathrm{d}x + \tau^{\alpha} \right) \le C \left(\xi(t_1) + m_0(t_1) + \nu^2 \right), \tag{29}$$

where we used that $\tau^{\alpha} \leq \nu^2$. The desired result is now provided by (29) and Lemma 22.

Lemma 23 allows us to control the evolution of $\xi + m_0$ as long as σ is strictly between the bifurcation values σ_* and σ^* , that means as long as the effective potential H_{σ} has two proper wells. We next derive two similar results that cover time intervals in which H_{σ} is either a single-well or a degenerate double-well potential. The corresponding pointwise upper bounds for $\xi(t) + m_0(t)$, however, depend additionally on either $m_-(t_1)$ or $m_+(t_1)$.

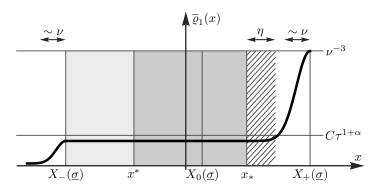


Figure 11: Cartoon of the function $\overline{\varrho}_1$ from the proof of Lemma 24, which provides a local supersolution on both $(-\infty, X_{-}(\underline{\sigma})]$ and $[x^*, X_{+}(\underline{\sigma})]$ but not on the interval $[X_{-}(\underline{\sigma}), x^*]$ (light gray area). The corresponding defect term, however, can be compensated by a small time-dependent function $\overline{\varrho}_2$.

Lemma 24 (second and third conditional estimate for $\xi + m_0$). For each $\varepsilon > 0$ there exists a positive constant C, which depends on ε but not on ν , such that the implications

$$\sigma(t) \ge \sigma^{\#} + \varepsilon \text{ for all } t \in [t_1, t_2] \quad \Longrightarrow \quad \sup_{t \in [t_1, t_2]} \left(\xi(t) + m_0(t) \right) \le C \left(\xi(t_1) + m_0(t_1) + m_-(t_1) + \nu^2 \right)$$

and

$$\sigma(t) \le \sigma_{\#} - \varepsilon \text{ for all } t \in [t_1, t_2] \quad \Longrightarrow \quad \sup_{t \in [t_1, t_2]} \left(\xi(t) + m_0(t) \right) \le C \left(\xi(t_1) + m_0(t_1) + m_+(t_1) + \nu^2 \right)$$

hold for all $t_* \le t_1 < t_2 \le T$ and all sufficiently small $\nu > 0$.

Proof. As in the proof of Lemma 23, we justify the first implication by constructing appropriate supersolutions to the linear PDE (FP₁) and by splitting the function ϱ ; the second implication can be proven along the same lines.

Construction of a supersolution: We set

$$\underline{\sigma} := \sigma^{\#} + \frac{1}{2}\varepsilon,$$

assume without loss of generality that $\underline{\sigma} < \sigma^*$ (for $\underline{\sigma} \geq \sigma^*$, our arguments can even be simplified considerably), and fix $\eta > 0$ sufficiently small such that

$$2\eta \le X_{+}(\underline{\sigma}) - x_{*}, \qquad 2\eta \le X_{+}(\sigma^{\#} + \varepsilon) - X_{+}(\underline{\sigma}).$$

We also define – see Figure 11 for an illustration – a piecewise smooth and continuously differentiable function $\overline{\varrho}_1:(-\infty,X_+(\underline{\sigma})]\to\mathbb{R}$ by

$$\overline{\varrho}_{1}(x) := \nu^{-3} \begin{cases}
\exp\left(\frac{H_{\overline{\sigma}}(X_{-}(\underline{\sigma})) - h_{+}(\underline{\sigma}) - H_{\underline{\sigma}}(x)}{\nu^{2}}\right) & \text{for } -\infty < x \le X_{-}(\underline{\sigma}), \\
\exp\left(\frac{-h_{+}(\underline{\sigma})}{\nu^{2}}\right) & \text{for } X_{-}(\underline{\sigma}) \le x \le X_{0}(\underline{\sigma}), \\
\exp\left(\frac{H_{\underline{\sigma}}(X_{+}(\underline{\sigma})) - H_{\underline{\sigma}}(x)}{\nu^{2}}\right) & \text{for } X_{0}(\underline{\sigma}) \le x \le X_{+}(\underline{\sigma}),
\end{cases}$$

and find – thanks to $h_{+}(\underline{\sigma}) > h_{+}(\sigma^{\#}) = h_{\#}$ and our choice of η – two positive constants C, α such that

$$\sup_{x \in (-\infty, x_* + \eta]} \overline{\varrho}_1(x) \le C\tau^{1+\alpha}$$

holds all sufficiently small $\nu > 0$. Moreover, by direct computations as in the proof of Lemma 23 we arrive at

$$\partial_x \Big(\nu^2 \partial_x \overline{\varrho}_1(x) + \big(H'(x) - \sigma(t) \big) \overline{\varrho}_1(x) \Big) \le C \tau^{1+\alpha} \chi_{[X_-(\underline{\sigma}), x^*]}(x)$$

for all t with $\sigma(t) > \underline{\sigma}$, and conclude that ϱ_1 satisfies the differential inequality for a supersolution on $(-\infty, X_{+}\underline{\sigma}]$ up to very small error terms. In order to eliminate the latter, we denote by $\overline{\varrho}_2$: $[t_1, t_2] \times \mathbb{R} \to \mathbb{R}$ the solution to the linear and inhomogeneous initial value problem

$$\tau \partial_t \overline{\varrho}_2(t, x) = \partial_x \Big(\nu^2 \partial_x \overline{\varrho}_2(t, x) + \big(H'(x) - \sigma(t) \big) \overline{\varrho}_2(t, x) \Big) + C \tau^{1+\alpha} \chi_{[X_-(\underline{\sigma}), x^*]}(x), \qquad \overline{\varrho}_2(t_1, x) = 0.$$

The function $\overline{\varrho}(t, x) := \overline{\varrho}_1(x) + \overline{\varrho}_2(t, x)$ is then a time-dependent supersolution to the linear Fokker-Planck equation (FP₁) on the time-space domain $[t_1, t_2] \times (-\infty, X_+(\underline{\sigma})]$. Moreover, since $\overline{\varrho}_2$ is non-negative and satisfies

$$\tau \frac{\mathrm{d}}{\mathrm{d}t} \int_{\mathbb{T}} \overline{\varrho}_2(t, x) \, \mathrm{d}x \le C \tau^{1+\alpha},$$

we also get

$$\overline{\varrho}(t, X_{+}(\underline{\sigma})) \ge \overline{\varrho}_{1}(X_{+}(\underline{\sigma})) = \nu^{-3}$$

as well as

$$\int_{-\infty}^{x_* + \eta} \overline{\varrho}(t, x) \, \mathrm{d}x \le \int_{-\infty}^{x_* + \eta} \overline{\varrho}_1(x) \, \mathrm{d}x + \int_{\mathbb{R}} \overline{\varrho}_2(t, x) \, \mathrm{d}x \le C\tau^{\alpha}$$

for all $t \in [t_1, t_2]$.

Moment estimates: The initial conditions

$$\varrho_{-0}(t_1, x) = \varrho(t_1, x)\chi_{(-\infty, X_{+}(\sigma))}(x), \qquad \varrho_{+}(t_1, x) = \varrho(t_1, x)\chi_{[X_{+}(\sigma), +\infty)}(x),$$

define two solutions ϱ_{-0} and ϱ_{+} to (FP₁), which are defined on $[t_1, t_2] \times \mathbb{R}$ and satisfy $\varrho_{-0} + \varrho_{+} = \varrho$ along with

$$0 \le \rho_{-0}(t, x), \, \rho_{+}(t, x) \le \nu^{-3}$$

for all sufficiently small $\nu > 0$, see Lemma 7. The comparison principle – applied to (FP₁) and with respect to the time-space domain $[t_1, t_2] \times (-\infty, X_+(\underline{\sigma})]$ – now yields $\varrho_+ \leq \overline{\varrho}$ and hence

$$\int_{x^*-\eta}^{x_*+\eta} \varrho_+(t, x) \, \mathrm{d}x \le \int_{x^*-\eta}^{x_*+\eta} \overline{\varrho}(t, x) \, \mathrm{d}x \le C\tau^\alpha,$$

while the estimate

$$\int_{x^* - \eta}^{x_* + \eta} \varrho_{-0}(t, x) \, \mathrm{d}x \le \int_{-\infty}^{\infty} \varrho_{-0}(t_1, x) \, \mathrm{d}x = \int_{-\infty}^{X_+ (\underline{\sigma})} \varrho(t_1, x) \, \mathrm{d}x \\
\le \int_{x^*}^{x_*} \varrho(t_1, x) \, \mathrm{d}x + C \int_{\mathbb{P}} \left(H'(x) - \sigma(t_1) \right) \varrho(t_1, x) \, \mathrm{d}x \le C(m_0(t_1) + \xi(t_1))$$

holds due to our choice of $\underline{\sigma}$ and η . In summary, we have

$$\sup_{t \in [t_1, t_2]} \int_{x^* - \eta}^{x_* + \eta} \varrho(t, x) \, \mathrm{d}x \le C \big(m_0(t_1) + \xi(t_1) + \tau^{\alpha} \big),$$

and the desired result is a consequence of Lemma 22.

3.3 Monotonicity relations

In this section we complement the stability estimates from §3.2 by dynamical monotonicity relations for the partial masses m_- , m_+ and the dynamical multiplier σ . These results allow us to bound the moment ζ from (18) for all sufficiently large t, see §4.1.

3.3.1 Mass transfer between the stable regions

We first investigate the evolution of the partial masses m_- and m_+ for $t \ge t_*$ by means of appropriate moment equations. The resulting estimates imply for $0 < \nu \ll 1$ that the mass flux from the left stable interval $(-\infty, x^*]$ towards the right one $[x_*, +\infty)$ is – up to small correction terms – positive for $\sigma(t) > \sigma_\#$ but negative for $\sigma(t) < \sigma^\#$, and hence that there is essentially no mass transfer in the subcritical regime $\sigma(t) \in (\sigma_\#, \sigma^\#)$. These findings perfectly agree with the large deviations results that we obtained in §2.3 by analyzing the orders of magnitude in Kramers formula (11).

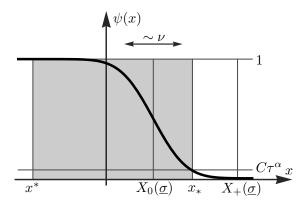


Figure 12: Cartoon of the moment weight ψ that is used in the proof of Lemma 25. The strictly decreasing branch of ψ on the interval $[x^*, X_+(\underline{\sigma})]$ is given by the rescaled and shifted primitive of $-1/\gamma_{\underline{\sigma}}$ and has effective width of order ν . For $0 < \nu \ll 1$, the function ψ is therefore close to the indicator function of $(-\infty, X_0(\underline{\sigma}))$.

Lemma 25 (monotonicity estimates for m_{\pm}). For each ε with

$$0 < \varepsilon < \min\{\sigma^* - \sigma_\#, \ \sigma^\# - \sigma_*\}$$

there exist constants α and C, which depend on ε but not on ν , such that the implications

$$\sigma(t) \ge \sigma_{\#} + \varepsilon \quad \text{for all} \quad t \in [t_1, t_2] \quad \implies \quad \sup_{t \in [t_1, t_2]} m_{-}(t) \le m_{-}(t_1) + m_0(t_1) + C\tau^{\alpha}$$

and

$$\sigma(t) \le \sigma^{\#} - \varepsilon \quad \text{for all} \quad t \in [t_1, t_2] \quad \Longrightarrow \quad \sup_{t \in [t_1, t_2]} m_+(t) \le m_+(t_1) + m_0(t_1) + C\tau^{\alpha}$$

hold for $t_* \le t_1 < t_2 \le T$ and all sufficiently small $\nu > 0$.

Proof. We demonstrate the first implication only; the second one follows analogously. Our strategy in this proof is to control the evolution of a certain upper bound for m_{-} , namely of the moment

$$\overline{m}_{-}(t) := \int_{\mathbb{R}} \psi(x) \varrho(t, x) \, \mathrm{d}x.$$

Here, the weight ψ is defined as piecewise constant continuation of an appropriately rescaled and shifted primitive of $-1/\gamma_{\sigma}$, where $\underline{\sigma}$ is shorthand for $\sigma_{\#} + \varepsilon$. More precisely, in view of (19) we set

$$\psi(x) := \begin{cases} 1 & \text{for } x \leq x^*, \\ \int_x^{X_+(\underline{\sigma})} \exp\left(\frac{H_{\underline{\sigma}}(y)}{\nu^2}\right) dy & \\ \int_{x^*}^{X_+(\underline{\sigma})} \exp\left(\frac{H_{\underline{\sigma}}(y)}{\nu^2}\right) dy & \\ 0 & \text{for } x \geq X_+(\underline{\sigma}), \end{cases}$$

and refer to Figure 12 for an illustration. Since the function ψ is continuous as well as piecewise twice continuously differentiable, we derive – using (FP₁) as well as integration by parts – the moment balance

$$\tau \dot{\overline{m}}_{-}(t) = -\int_{\mathbb{R}} \psi'(x) \Big(\nu^{2} \partial_{x} \varrho(t, x) + \big(H'(x) - \sigma(t) \big) \varrho(t, x) \Big) \, \mathrm{d}x$$

$$= -\int_{x^{*}}^{X_{+}(\underline{\sigma})} \psi'(x) \Big(\nu^{2} \partial_{x} \varrho(t, x) + \big(H'(x) - \sigma(t) \big) \varrho(t, x) \Big) \, \mathrm{d}x$$

$$= \mathrm{b.t.} + \int_{x^{*}}^{X_{+}(\underline{\sigma})} \Big(\nu^{2} \psi''(x) + \big(\sigma(t) - H'(x) \big) \psi'(x) \Big) \varrho(t, x) \, \mathrm{d}x.$$

The boundary terms are given by

b.t. =
$$\nu^2 \psi'(x^* + 0) \varrho(t, x^*) - \nu^2 \psi'(X_+(\underline{\sigma}) - 0) \varrho(t, X_+(\underline{\sigma})),$$

and the notation ± 0 indicates that the boundary values of ψ' are taken with respect to the interval $[x^*, X_+(\underline{\sigma})]$.

It remains to estimate $\dot{\overline{m}}_{-}(t)$ for all $t \in [t_1, t_2]$, that means for $\sigma(t) \geq \underline{\sigma}$. We first infer from the above definition of ψ and the properties of the effective potential H_{σ} that

$$\psi'(x) \le 0,$$
 $\nu^2 \psi''(x) + (\underline{\sigma} - H'(x))\psi'(x) = 0$

holds for all $x \in [x^*, X_+(\underline{\sigma})]$, and this implies

$$\tau \dot{\overline{m}}_{-}(t) \leq \nu^{2} |\psi'(X_{+}(\underline{\sigma}) - 0)| \varrho(t, X_{+}(\underline{\sigma})).$$

We then observe that the asymptotic properties of γ_{σ} – see Figure 8 – imply

$$\int_{x^*}^{X_+(\underline{\sigma})} \exp\left(\frac{H_{\underline{\sigma}}(y)}{\nu^2}\right) dy \ge c\nu \exp\left(\frac{H_{\underline{\sigma}}(X_0(\underline{\sigma}))}{\nu^2}\right)$$

for some sufficiently small constant c > 0, and in view of $h_{+}(\underline{\sigma}) > h_{+}(\sigma_{\#}) = h_{\#}$ and the scaling relation from Assumption 4 we verify that the estimates

$$\left|\psi'(X_{+}(\underline{\sigma}) - 0)\right| \leq \frac{C}{\nu} \exp\left(\frac{H_{\underline{\sigma}}(X_{+}(\underline{\sigma})) - H_{\underline{\sigma}}(X_{0}(\underline{\sigma}))}{\nu^{2}}\right)$$

$$= \frac{C}{\nu} \exp\left(\frac{-h_{+}(\underline{\sigma})}{\nu^{2}}\right)$$

$$= \frac{C}{\nu} \exp\left(\frac{-h_{\#}}{\nu^{2}}\right) \exp\left(\frac{h_{\#} - h_{+}(\underline{\sigma})}{\nu^{2}}\right) \leq C\tau^{1+\alpha}$$

and

$$\sup_{x \ge x_*} \psi(x) = \psi(x_*) \le C \exp\left(\frac{H_{\underline{\sigma}}(x_*) - H_{\underline{\sigma}}(X_0(\underline{\sigma}))}{\nu^2}\right) \le C\tau^{\alpha}$$

hold for some positive constants α , C and all sufficiently small $\nu > 0$. Moreover, Lemma 7 ensures that $\varrho(t, X_{+}(\underline{\sigma})) \leq C\nu^{-2}$. Combining all estimates derived so far we finally obtain $\dot{\overline{m}}_{-}(t) \leq C\tau^{\alpha}$, and hence

$$\sup_{t \in [t_1, t_2]} m_-(t) \le \sup_{t \in [t_1, t_2]} \overline{m}_-(t) \le \overline{m}_-(t_1) + C\tau^{\alpha} \le m_-(t_1) + m_0(t_1) + C\tau^{\alpha},$$

where we used that $t_2 - t_1 \leq T$ and $\overline{m}_-(t_1) \leq m_-(t_1) + m_0(t_1) + \sup_{x \geq x_*} \psi(x)$.

3.3.2 Dynamical relations between σ and ℓ

As an important consequence of the monotonicity relations for m_- and m_+ we now establish, up to some small error terms, monotonicity relations between the dynamical control ℓ and the dynamical multiplier σ . These results have three important implications, which can informally be summarized as follows:

- 1. If $\sigma(t) \approx \sigma_{\#}$ or $\sigma(t) \approx \sigma^{\#}$ holds for all t in some interval $[t_1, t_2]$, then ℓ must be essentially decreasing or increasing, respectively, on this interval. The dynamical constraint (FP₂) then implies in the limit $\nu \to 0$ that the phase fraction $\mu = m_+ m_-$ is decreasing and increasing for $\sigma = \sigma_{\#}$ and $\sigma = \sigma^{\#}$, respectively.
- 2. If $[t_1, t_2]$ is some time interval such that σ behaves nicely and
 - (a) crosses $\sigma_{\#}$ from above in the sense of $\sigma(t_2) < \sigma_{\#} < \sigma(t_1) < \sigma^{\#}$, or
 - (b) crosses $\sigma^{\#}$ from below via $\sigma_{\#} < \sigma(t_1) < \sigma^{\#} < \sigma(t_2)$,

then $t_2 - t_1$ can be bounded from below by $|\sigma(t_2) - \sigma(t_1)|$. This implies, roughly speaking, that solutions for small ν cannot change too rapidly from subcritical σ to supercritical σ .

3. If $[t_1, t_2]$ is some time interval such that σ stays inside the subcritical range $(\sigma_{\#}, \sigma^{\#})$, then $|\sigma(t_2) - \sigma(t_1)|$ can be bounded from above by $|\ell(t_2) - \ell(t_1)|$, and this gives rise to Lipschitz estimates for subcritical σ in the limit $\nu \to 0$.

Lemma 26 (conditional monotonicity relations). Let ε be fixed with $0 < \varepsilon < \frac{1}{2} (\sigma^{\#} - \sigma_{\#})$. Then the implications

$$\sigma(t) \in \left[\frac{1}{2}(\sigma_* + \sigma_\#), \, \sigma^\# - \varepsilon\right] \quad \text{for all} \quad t \in [t_1, \, t_2] \quad \implies \quad g\left(\sigma(t_1) - \sigma(t_2)\right) \le \ell(t_1) - \ell(t_2) + \text{e.t.}$$

and

$$\sigma(t) \in \left[\sigma_{\#} + \varepsilon, \, \frac{1}{2}(\sigma^{\#} + \sigma^{*})\right] \quad \text{for all} \quad t \in [t_1, \, t_2] \quad \Longrightarrow \quad g\left(\sigma(t_2) - \sigma(t_1)\right) \leq \ell(t_2) - \ell(t_1) + \text{e.t.}$$

hold with error terms

e.t. :=
$$C\left(\sqrt{\xi(t_1) + m_0(t_1)} + \sqrt{\xi(t_2) + m_0(t_2)}\right) + C\tau^{\alpha}$$

for all $t_* \le t_1 \le t_2 \le T$ and all sufficiently small $\nu > 0$. Here, the constants α , C depend on ε but not on ν , and g is the increasing and piecewise linear function $g(s) = C_{\operatorname{sgn}(s)}s$, where the constants $C_-, C_+ > 0$ are independent of both ε and ν .

Proof. We derive the first implication only; the arguments for the second one are similar. For the proof we suppose that $\sigma(t) \in \left[\frac{1}{2}(\sigma_* + \sigma_\#), \sigma^\# - \varepsilon\right]$ holds for all $t \in [t_1, t_2]$ and set $x_{\pm}(t) := X_{\pm}(\sigma(t))$ as well as

$$\tilde{\ell}(t) := m_{-}(t)x_{-}(t) + m_{+}(t)x_{+}(t), \qquad \bar{e} := \sqrt{\xi(t_{1}) + m_{0}(t_{1})} + \sqrt{\xi(t_{2}) + m_{0}(t_{2})}.$$

Lemma 20 yields $|\ell(t_i) - \tilde{\ell}(t_i)| \leq C\bar{e}$, and we conclude that

$$C\bar{e} + \ell(t_1) - \ell(t_2) \ge \tilde{\ell}(t_1) - \tilde{\ell}(t_2)$$

$$= \sum_{j \in \{-,+\}} (m_j(t_1) - m_j(t_2)) x_j(t_1) + \sum_{j \in \{-,+\}} m_j(t_2) (x_j(t_1) - x_j(t_2)).$$
(30)

Thanks to $m_{-}(t) + m_{0}(t) + m_{+}(t) = 1$, see (10), we find

$$m_{-}(t_1) - m_{-}(t_2) = -(m_0(t_1) - m_0(t_2)) - (m_{+}(t_1) - m_{+}(t_2))$$

and hence

$$\sum_{j \in \{-,+\}} \left(m_j(t_1) - m_j(t_2) \right) x_j(t_1) \ge \left(m_+(t_1) - m_+(t_2) \right) \left(x_+(t_1) - x_-(t_1) \right) - C\bar{e},$$

where we used that $|x_{\pm}(t_1)| \leq C$ and $m_0(t_1), m_0(t_2) \leq \bar{e}$. Moreover, Lemma 25 provides constants α and C such that

$$m_{+}(t_1) - m_{+}(t_2) \ge -C(\bar{e} + \tau^{\alpha})$$

holds for all sufficiently small ν , and in view of $x_{+}(t_1) > x_{-}(t_1)$, see Remark 2, we arrive at

$$\sum_{j \in \{-,+\}} \left(m_j(t_1) - m_j(t_2) \right) x_j(t_1) \ge -C(\bar{e} + \tau^{\alpha}). \tag{31}$$

It remains to estimate the second sum on the right hand side of (30) depending on the sign of $\sigma(t_1) - \sigma(t_2)$. In the case of $\sigma(t_1) - \sigma(t_2) \ge 0$ we have $x_j(t_1) > x_j(t_2)$ thanks to the monotonicity of X_{\pm} , so the Mean Value Theorem implies

$$x_j(t_1) - x_j(t_2) = X_j'(\tilde{\sigma})(\sigma(t_1) - \sigma(t_2)) \ge C_+(\sigma(t_1) - \sigma(t_2)), \qquad C_+ := \min_{\tilde{\sigma} \in S} \min_{j \in \{-, +\}} X_j'(\tilde{\sigma}),$$

where S abbreviates the interval $\left[\frac{1}{2}(\sigma_* + \sigma_\#), \frac{1}{2}(\sigma^\# + \sigma^*)\right]$. Similarly, for $\sigma(t_1) - \sigma(t_2) < 0$ we get

$$x_j(t_2) - x_j(t_1) \le C_-(\sigma(t_2) - \sigma(t_1)), \qquad C_- := \max_{\tilde{\sigma} \in S} \max_{j \in \{-, +\}} X'_j(\tilde{\sigma}).$$

In summary, in both cases we have

$$x_j(t_1) - x_j(t_2) \ge C_{\text{sgn}(\sigma(t_1) - \sigma(t_2))} (\sigma(t_1) - \sigma(t_2)) = g(\sigma(t_1) - \sigma(t_2))$$

and hence

$$\sum_{j \in \{-,+\}} m_j(t_2) (x_j(t_1) - x_j(t_2)) \ge g(\sigma(t_1) - \sigma(t_2)) (m_-(t_1) + m_+(t_1))$$

$$\ge g(\sigma(t_1) - \sigma(t_2)) - C\bar{e}.$$

The desired implication now follows by combining the latter estimate with (30) and (31).

4 Justification of the limit dynamics

In this section we finally combine all partial results from §3 in order to justify the limit model from §2.4. To this end we fix $\varepsilon_* > 0$ such that

$$\varepsilon_* \le \frac{1}{2} \min \{ \sigma^* - \sigma^\#, \ \sigma_\# - \sigma_*, \ \sigma^\#, \ -\sigma_\# \}, \qquad \sup_{t \in [0, T]} |\sigma(t)| \le \frac{1}{\varepsilon_*}.$$
 (32)

holds for all $0 < \nu \le 1$, and assume from now on that $0 < \varepsilon < \varepsilon_*$. Notice that the uniform bounds from Lemma 7 ensure that such an $\varepsilon_* > 0$ does in fact exist.

4.1 Approximation by stable peaks

Heuristically it is clear that the small-parameter dynamics of the nonlocal Fokker-Planck equation can be described by the rate-independent limit model from §2.4 if and only if the state $\varrho(t,\cdot)$ of the system can be approximated by

- 1. two narrow peaks located at $X_{-}(t)$ and $X_{+}(t)$ as long as $\sigma(t) \in (\sigma_{\#}, \sigma^{\#})$,
- 2. a single narrow peak located at $X_{-}(t)$ or $X_{+}(t)$ for $\sigma(t) \in (-\infty, \sigma_{\#})$ or $\sigma(t) \in (\sigma^{\#}, +\infty)$, respectively.

In this section we establish an ε -variant of this approximation result. More precisely, we now prove that the moment $\zeta(t)$ from (18) is small for all times $t \geq t_0$ provided that the dissipation is small at time t_0 and that ν is sufficiently small. This conclusion is in fact at the very core of our approach as it allows us to convert the L¹-bound for the dissipation into moment estimates that hold pointwise in time.

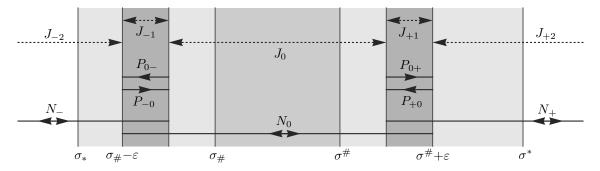


Figure 13: Schematic representation of the intervals J_i as well as the σ -domains for the cases N_j and P_j as used in the proof of Lemma 27. For $\varepsilon \to 0$, we have $J_{-2} \to (-\infty, \sigma_{\#}], J_0 \to [\sigma_{\#}, \sigma^{\#}], J_{+2} \to [\sigma^{\#}, +\infty)$ as well as $J_{-1} \to {\sigma_{\#}}$ and $J_{+1} \to {\sigma^{\#}}$.

Lemma 27 (pointwise upper bound for ζ). For each $\varepsilon \in [0, \varepsilon_*]$ there exist positive constants $\beta < 1$ and C, which depend on ε but not on ν , such that the implication

$$\mathcal{D}(t_0) \le \tau^{\beta} \quad \Longrightarrow \quad \sup_{t \in [t_0, T]} \zeta(t) \le C\nu^2 \tag{33}$$

holds for all $t_* \leq t_0 \leq T$ and all sufficiently small $\nu > 0$, where ε_* and t_* have been introduced in (32) and Proposition 7.

Proof. We consider the intervals

$$J_{-2} = (-\infty, \, \sigma_{\#} - \varepsilon], \qquad J_{-1} = \left[\sigma_{\#} - \varepsilon, \, \sigma_{\#} - \frac{1}{2}\varepsilon\right],$$

as well as $J_0 := \left[\sigma_{\#} - \frac{1}{2} \varepsilon, \, \sigma^{\#} + \frac{1}{2} \varepsilon \right]$ and

$$J_{+1} = \left[\sigma^{\#} + \frac{1}{2}\varepsilon, \, \sigma^{\#} + \varepsilon\right], \qquad J_{+2} = \left[\sigma^{\#} + \varepsilon, \, +\infty\right).$$

These intervals and the different cases considered in this proof are illustrated in Figure 13. We also recall that the two definitions (6) and (26) of the dissipation are consistent in the sense that $\mathcal{D}(t) = \mathcal{D}_{\sigma(t)}(\varrho(t,\cdot))$ holds for all $t \geq 0$.

<u>Part 1:</u> We first prove statements like (33) under the assumption that σ remains confined to at most two or three neighboring intervals from $\{J_{-2}, J_{-1}, J_0, J_{+1}, J_{+2}\}$, and start with the case

$$\sigma(t) \in J_{-2} \cup J_{-1} \quad \text{for all} \quad t \in [t_1, t_2],$$
 (N_)

where $t_0 \le t_1 < t_2 \le T$. Lemma 24 and Lemma 25 then provide constants α_1 and C_1 such that

$$\sup_{t \in [t_1, t_2]} \left(\xi(t) + m_0(t) \right) \le C_1 \left(\xi(t_1) + m_+(t_1) + m_0(t_1) + \nu^2 \right) \tag{34}$$

as well as

$$\sup_{t \in [t_1, t_2]} m_+(t) \le m_+(t_1) + m_0(t_1) + C_1 \tau^{\alpha_1}, \tag{35}$$

and by Lemma 18 there exist constants α_2 and C_2 such that

$$m_0(t_1) + m_+(t_1) \le C_2 \tau^{\alpha_2} \Big(\tau^{-1} \mathcal{D}(t_1) + 1 \Big).$$

Moreover, Lemma 19 yields a constant C_3 with

$$\xi(t_1) \le \mathcal{D}(t_1) + C_3 \nu^2,$$

and combining all these estimates we finally arrive at

$$\sup_{t \in [t_1, t_2]} \zeta(t) \leq \sup_{t \in [t_1, t_2]} (\xi(t) + m_0(t) + m_+(t))
\leq (C_1 + C_2(C_1 + 1)\tau^{\alpha_2 - 1}) \mathcal{D}(t_1) + C_1 \tau^{\alpha_1} + C_2(C_1 + 1)\tau^{\alpha_2} + C_1(C_3 + 1)\nu^2.$$

We next choose $\beta_1 \in (0, 1)$ sufficiently large such that $\alpha_2 + \beta_1 - 1 > 0$ and this guarantees that the implication

$$(N_{-})$$
 and $\mathcal{D}(t_1) \le \tau^{\beta_1}$ \Longrightarrow $\sup_{t \in [t_1, t_2]} \zeta(t) \le \sup_{t \in [t_1, t_2]} (\xi(t) + m_0(t) + m_+(t)) \le C_4 \nu^2$ (36)

holds for all sufficiently small $\nu > 0$, where C_4 can be chosen as $C_4 := 1 + C_1(C_3 + 1)$.

The arguments for the case

$$\sigma(t) \in J_{+1} \cup J_{+2} \quad \text{for all} \quad t \in [t_1, t_2] \tag{N_+}$$

are entirely similar. In particular, possibly changing all constants introduced so far, we readily demonstrate that

$$(N_{+})$$
 and $\mathcal{D}(t_{1}) \leq \tau^{\beta_{1}}$ \Longrightarrow $\sup_{t \in [t_{1}, t_{2}]} \zeta(t) \leq \sup_{t \in [t_{1}, t_{2}]} \left(\xi(t) + m_{-}(t) + m_{0}(t)\right) \leq C_{4}\nu^{2}$ (37)

holds for all sufficiently small $\nu > 0$.

We next study the case

$$\sigma(t) \in J_{-1} \cup J_0 \cup J_{+1} \quad \text{for all} \quad t \in [t_1, t_2],$$
 (N₀)

and first observe that Lemma 23 provides a constant C_5 such that

$$\sup_{t \in [t_1, t_2]} (\xi(t) + m_0(t)) \le C_5(\xi(t_1) + m_0(t_1) + \nu^2).$$
(38)

By Lemma 17 we find further constants α_6 and C_6 such that

$$m_0(t_1) \le C_6 \tau^{\alpha_6} \Big(\tau^{-1} \mathcal{D}(t_1) + 1 \Big),$$

and we choose $\beta_2 \in (0, 1)$ sufficiently close to 1 such that $\alpha_6 + \beta_2 - 1 > 0$. This ensures (using also (35)) that the implication

$$(N_0)$$
 and $\mathcal{D}(t_1) \le \tau^{\beta_2}$ \Longrightarrow $\sup_{t \in [t_1, t_2]} \zeta(t) = \sup_{t \in [t_1, t_2]} (\xi(t) + m_0(t)) \le C_7 \nu^2$ (39)

holds for all sufficiently small $\nu > 0$ and $C_7 := C_5(C_3 + 3)$.

 $\underline{Part\ 2:}$ We set

$$\beta := \max \{\beta_1, \beta_2\} \in (0, 1), \qquad C := \max \{C_4, C_7\}.$$

Our next goal is to demonstrate that whenever the systems passes for $t \in [t_3, t_4] \subseteq [t_*, T]$ through one of the intervals J_{-1} or J_{+1} , then there exist at least one time t in between t_3 and t_4 such that $\mathcal{D}(t) \leq \tau^{\beta}$. To this end, we have to discuss the four cases

$$\sigma(t) \in J_{-1}$$
 for all $t \in [t_3, t_4]$, $\sigma(t_3) = \sigma_\# - \varepsilon$, $\sigma(t_4) = \sigma_\# - \frac{1}{2}\varepsilon$ (P_{-0})

and

$$\sigma(t) \in J_{-1}$$
 for all $t \in [t_3, t_4]$, $\sigma(t_3) = \sigma_\# - \frac{1}{2}\varepsilon$, $\sigma(t_4) = \sigma_\# - \varepsilon$ (P_{0-})

as well as

$$\sigma(t) \in J_{+1}$$
 for all $t \in [t_3, t_4]$, $\sigma(t_3) = \sigma^\# + \varepsilon$, $\sigma(t_4) = \sigma^\# + \frac{1}{2}\varepsilon$ (P_{+0})

and

$$\sigma(t) \in J_{+1}$$
 for all $t \in [t_3, t_4]$, $\sigma(t_3) = \sigma^{\#} + \frac{1}{2}\varepsilon$, $\sigma(t_4) = \sigma^{\#} + \varepsilon$ (P_{0+})

but by symmetry it is sufficient to study (P_{-0}) and (P_{0-}) only. To discuss the case (P_{0-}) , we suppose that

$$\zeta(t_3) = \xi(t_3) + m_0(t_3) \le C\nu^2,$$

and notice that our arguments for the case (N_0) – see (38) with $t_1 = t_3$, $t_2 = t_4$ – imply

$$\xi(t_4) + m_0(t_4) \le C_5(C+1)\nu^2.$$

Lemma 26 combined with the uniform bounds for $|\dot{\ell}(t)|$ from Assumption 5 yields constants c_8 and C_9 such that

$$\frac{1}{2}\varepsilon = \sigma(t_3) - \sigma(t_4) \le C_8 |t_4 - t_3| + C_9 \nu$$

and we conclude that there exists a positive constant c_{10} such that $t_4 - t_3 \ge c_{10}$ holds for all sufficiently small $\nu > 0$. Moreover, since Lemma 7 provides $\int_{t_3}^{t_4} \mathcal{D}(t) dt \le C_{11}\tau$ we find at least one time $t \in [t_3, t_4]$ (which depends on ν and ε) such that

$$\mathcal{D}(t) \le \frac{C_{11}}{c_{10}} \tau \le \tau^{\beta}$$

for all sufficiently small $\nu > 0$. In summary, the implication

$$(P_{0\mp})$$
 and $\zeta(t_3) \le C\nu^2$ \Longrightarrow $\mathcal{D}(t) \le \tau^\beta$ for some $t \in [t_3, t_4]$ (40)

holds for all sufficiently small $\nu > 0$.

In the case (P_{-0}) we assume that

$$\zeta(t_3) = \xi(t_3) + m_0(t_3) + m_+(t_3) \le C\nu^2.$$

Similar to the above discussion for the case (N_{-}) , we exploit Lemma 24 and Lemma 25 – see (34) and (35) with $t_1 = t_3$, $t_2 = t_4$ – and show that there is a constant C_{12} such that

$$\xi(t_4) + m_0(t_4) + m_+(t_4) \le C_{12}\nu^2$$

holds for all sufficiently small $\nu > 0$. From this and Lemma 20 we further infer that there is a constant C_{13} such that

$$|X_{-}(\sigma(t_4)) - X_{-}(\sigma(t_3))| \le |\ell(t_4) - \ell(t_3)| + C_{13}\nu,$$

and the properties of X_- and ℓ imply that $t_4 - t_3 \ge c_{14}$ holds for all sufficiently small $\nu > 0$ and some constant c_{14} . In particular, using $\int_{t_3}^{t_4} \mathcal{D}(t) dt \le C_{11}\tau$ once more, we show that the implication

$$(P_{\mp 0})$$
 and $\zeta(t_3) \le C\nu^2$ \Longrightarrow $\mathcal{D}(t) \le \tau^{\beta}$ for some $t \in [t_3, t_4]$ (41)

holds for all sufficiently small $\nu > 0$. We finally recall that

$$(P_{0\pm})$$
 or $(P_{\pm 0}) \implies t_4 - t_3 \ge \min\{c_{10}, c_{14}\} > 0$ (42)

holds for all sufficiently small $\nu > 0$.

<u>Part 3:</u> We finally return to the time interval $[t_0, T]$ and establish a recursive argument that allows us to finish the proof after a finite number of iterations. More precisely, we show that we are either done since the assertion (33) is satisfied for given $t_0 < T$ or can replace t_0 by a larger time $\bar{t}_0 \in (t_0, T)$ with

$$\sup_{t \in [t_0, \bar{t}_0]} \zeta(t) \le C\nu^2 \quad \text{and} \quad \mathcal{D}(\bar{t}_0) \le \tau^{\beta}. \tag{43}$$

Suppose at first that $\sigma(t_0) \in J_{-2}$. If $\sigma(t) \in J_{-2} \cup J_{-1}$ holds for all $t \in [t_0, T]$, then we are done as (36) with $t_1 = t_0$ and $t_2 = T$ implies (33). Otherwise we consider the times

$$t_4 := \inf \left\{ t \in [t_0, T] : \sigma(t) = \sigma_\# - \frac{1}{2}\varepsilon \right\}, \qquad t_3 := \sup \left\{ t \in [t_0, t_4] : \sigma(t) = \sigma_\# - \varepsilon \right\},$$

which are well-defined as σ is continuous. By construction, the intervals $[t_0, t_3]$ and $[t_3, t_4]$ corresponds to the cases (N_-) and (P_{-0}) , respectively, and the existence of $\bar{t}_0 \in [t_3, t_4]$ with (43) is a consequence of (36) and (41). Similarly, the case $\sigma(t_0) \in J_{+2}$ can be traced back to the cases (N_+) and (P_{+0}) , and \bar{t}_0 is provided by (37) and (41).

Now suppose that $\sigma(t_0) \in J_0$. If $\sigma(t) \in J_{-1} \cup J_0 \cup J_{+1}$ holds for all $t \in [t_0, T]$, then we are done as (33) follows from (39) with $t_1 = t_0$ and $t_2 = T$. Otherwise we find times $t_3 < t_4$ such that $[t_0, t_3]$ corresponds to (N_0) and $[t_3, t_4]$ to either (P_{0-}) or (P_{0+}) , and the existence of \bar{t}_0 is implied by (39) and (40).

For $\sigma(t_0) \in J_{\pm 1}$, we are either done via $\sigma(t) \in J_{\pm 1}$ for all $[t_0, T]$, or we find a time t_1 such that $\sigma(t) \in J_{\pm 1}$ for all $t \in [t_0, t_1]$ and either $\sigma(t_1) = \sigma_\# \pm \varepsilon$ or $\sigma(t_1) = \sigma_\# \pm \frac{1}{2}\varepsilon$. Depending on the value of $\sigma(t_1)$ we can now argue as for $\sigma(t_0) \in J_{\pm 2}$ or $\sigma(t_0) \in J_0$.

We have now established the recursive argument from above and argue iteratively. In particular, between two subsequent iterations $t_0 \rightsquigarrow \bar{t}_0$ and $\bar{t}_0 \rightsquigarrow \bar{t}_0$ the system runs through at least one of the four cases $\{P_{-0}, P_{0-}, P_{0+}, P_{+0}\}$ and (42) provides a lower bound for $\bar{t}_0 - t_0$.

4.2 Continuity estimates for σ

As further key ingredient to the derivation of the limit model we next show that the dynamical multiplier σ from (FP'₂) is, up to some error terms, globally Lipschitz continuous in time. These estimates become important when establishing the limit $\nu \to 0$ because they imply the existence of convergent subsequences as well as the Lipschitz continuity of any limit function.

Lemma 28 (Lipschitz continuity of σ up to small error terms). For each $\varepsilon \in [0, \varepsilon_*]$ there exist constants α and C, which depend on ε but not on ν , as well as a constant C_0 , which is independent of both ε and ν , such that

$$\left| \sigma(t_2) - \sigma(t_1) \right| \le C_0 \left(|t_2 - t_1| + \varepsilon \right) + C \left(\tau^{\alpha} + \sup_{t \in [t_1, t_2]} \sqrt{\zeta(t)} \right)$$

holds for all $t_* \le t_1 \le t_2 \le T$ and all sufficiently small ν , where ε_* and t_* have been introduced in (32) and Proposition 7.

Proof. Step 0: We introduce appropriate cut offs in σ -space. More precisely, we define

$$\sigma_{-2}(t) := \Pi_{\left(-\infty,\,\sigma_{\#}-\varepsilon\right)}\sigma(t), \qquad \sigma_{0}(t) := \Pi_{\left(\sigma_{\#}+\varepsilon,\,\sigma^{\#}-\varepsilon\right)}\sigma(t), \qquad \sigma_{+2}(t) := \Pi_{\left(\sigma^{\#}+\varepsilon,\,+\infty\right)}\sigma(t),$$

as well as

$$\sigma_{-1}(t) := \Pi_{\left(\sigma_{\#} - \varepsilon, \, \sigma_{\#} + \varepsilon\right)} \sigma(t), \qquad \sigma_{+1}(t) := \Pi_{\left(\sigma^{\#} - \varepsilon, \, \sigma^{\#} + \varepsilon\right)} \sigma(t),$$

where the nonlinear projectors $\Pi_{(\underline{\sigma},\overline{\sigma})}$ are given by $\Pi_{(\underline{\sigma},\overline{\sigma})}(\sigma) := \max\{\min\{\sigma,\overline{\sigma}\},\underline{\sigma}\}$. These definitions imply

$$\sum_{j=-2}^{+2} \sigma_j(t) = \sigma(t) + 2(\sigma^{\#} - \sigma_{\#}), \tag{44}$$

and since σ is (for any given $\nu > 0$) continuous in time, all projected functions σ_j depend continuously on t as well.

<u>Step 1:</u> To show that σ_0 is almost Lipschitz continuous, we assume without loss of generality that $\sigma_0(t_1) < \sigma_0(t_2)$ and consider at first the special case of $\sigma_0(t) = \sigma(t) \in [\sigma_0(t_1), \sigma_0(t_2)]$ for all $t \in [t_1, t_2]$. Under this assumption, Lemma 26 provides constants α , C and C_0 such that

$$|\sigma_0(t_2) - \sigma_0(t_1)| \le C_0 |\ell(t_2) - \ell(t_1)| + C\left(\tau^\alpha + \sqrt{\zeta(t_1)} + \sqrt{\zeta(t_2)}\right)$$
(45)

holds for all sufficiently small $\nu > 0$. In the general case, we introduce two times \hat{t}_1 and \hat{t}_2 , which both depend on ν , by

$$\hat{t}_1 := \max \{ t \in [t_1, t_2] : \sigma_0(t) = \sigma_0(t_1) \}, \qquad \hat{t}_2 := \min \{ t \in [\hat{t}_1, t_2] : \sigma_0(t) = \sigma_0(t_2) \}, \tag{46}$$

and notice that the Intermediate Value Theorem (applied to the continuous function σ_0) ensures that σ_0 is a bijective map between the intervals $[\hat{t}_1, \hat{t}_2]$ and $[\sigma_0(t_1), \sigma_0(t_2)]$. In particular, our result for the special case applied to the interval $[\hat{t}_1, \hat{t}_2]$ combined with $|\hat{t}_2 - \hat{t}_1| \leq |t_2 - t_1|$ yields again (45).

<u>Step 2:</u> We next derive a Lipschitz estimate for σ_{+2} . As above, we suppose that $\sigma_{+2}(t_1) < \sigma_{+2}(t_2)$ and consider at first the special case of $\sigma_{+2}(t) = \sigma(t) \in [\sigma_{+2}(t_1), \sigma_{+2}(t_2)]$ for all $t \in [t_1, t_2]$. From Lemma 20 we then infer that

$$\left|\ell(t_i) - X_+(\sigma_{+2}(t_i))\right| \le C\sqrt{\zeta(t_i)}, \qquad i = 1, 2,$$

for some constant C and all sufficiently small $\nu > 0$, and hence we get

$$\left| X_{+} \left(\sigma_{+2}(t_{2}) \right) - X_{+} \left(\sigma_{+2}(t_{1}) \right) \right| \leq \left| \ell(t_{2}) - \ell(t_{1}) \right| + C \left(\sqrt{\zeta(t_{1})} + \sqrt{\zeta(t_{2})} \right). \tag{47}$$

On the other hand, thanks to $\sigma_{+2}(t_i) \ge \sigma^{\#} + \varepsilon > \sigma_*$ and the properties of X_+ – see Remark 2 – we have

$$|\sigma_{+2}(t_2) - \sigma_{+2}(t_1)| \le C_0 |X_+(\sigma_{+2}(t_2)) - X_+(\sigma_{+2}(t_1))|,$$

and combining this with (47) gives

$$\left| \sigma_{+2}(t_2) - \sigma_{+2}(t_1) \right| \le C_0 \left| \ell(t_2) - \ell(t_1) \right| + C \left(\sqrt{\zeta(t_1)} + \sqrt{\zeta(t_2)} \right). \tag{48}$$

In the general case we introduce again two times \hat{t}_1 and \hat{t}_2 by using (46) with σ_{+2} instead of σ_0 , and argue as above. Moreover, the estimate

$$\left|\sigma_{-2}(t_2) - \sigma_{-2}(t_1)\right| \le C_0 \left|\ell(t_2) - \ell(t_1)\right| + C\left(\sqrt{\zeta(t_1)} + \sqrt{\zeta(t_2)}\right). \tag{49}$$

can be proven similarly.

Step 3: By construction, we have

$$|\sigma_{-1}(t_2) - \sigma_{-1}(t_1)| \le 2\varepsilon, \qquad |\sigma_{+1}(t_2) - \sigma_{+1}(t_1)| \le 2\varepsilon,$$

and combining this with the algebraic relation (44) as well as the estimates (45), (48), and (49), we arrive at

$$\left|\sigma(t_2) - \sigma(t_1)\right| \le C_0 \left(\left|\ell(t_2) - \ell(t_1)\right| + \varepsilon\right) + C\left(\tau^{\alpha} + \sup_{t \in [0, T]} \sqrt{\zeta(t)}\right).$$

Assumption 5 finally implies

$$|\ell(t_2) - \ell(t_1)| \le |t_2 - t_1| \sup_{t \in [t_1, t_2]} |\dot{\ell}(t)| \le C_0 |t_2 - t_1|$$

and hence the desired result.

4.3 Passage to the limit $\nu \to 0$

We finally pass to the limit $\nu \to 0$ and verify the validity of the limit model as formulated in Definition 10. We therefore write

 τ_{ν} instead of τ , ϱ_{ν} instead of ϱ , σ_{ν} instead of σ , $m_{j,\nu}$ instead of m_{j} , $\zeta_{\varepsilon,\nu}$ instead of ζ , and define the phase fraction by $\mu_{\nu} := m_{+,\nu} - m_{-,\nu}$.

Theorem 29 (convergence to limit model along subsequences). There exists a sequence $(\nu_n)_{n\in\mathbb{N}}$ with $\nu_n \to 0$ as $n \to \infty$ as well as two Lipschitz functions σ_0 , $\mu_0 \in \mathsf{C}^{0,1}([0,T])$ such that

$$\|\sigma_{\nu_n} - \sigma_0\|_{\mathsf{C}(I)} + \|\mu_{\nu_n} - \mu_0\|_{\mathsf{C}(I)} \xrightarrow{n \to \infty} 0$$
 (50)

on each compact interval $I \subset (0, T]$. Moreover, the convergence

$$\varrho_{\nu_n}(t, x) \xrightarrow{n \to \infty} \frac{1 - \mu_0(t)}{2} \delta_{X_-(\sigma_0(t))}(x) + \frac{1 + \mu_0(t)}{2} \delta_{X_+(\sigma_0(t))}(x)$$

holds for all t > 0 with respect to the weak* topology and the triple (ℓ, σ_0, μ_0) is a solution to the limit model in the sense of Definition 10.

Proof. Convergence of σ : We choose a sequence $(\varepsilon_n)_{n\in\mathbb{N}}$ with $0<\varepsilon_n<\varepsilon_*$ for all n and $\varepsilon_n\to 0$ as $n\to\infty$. According to Lemma 27 and Lemma 28, there exist – for any given n – positive constant C_0, C_n, α_n , and $\beta_n<1$ such that

$$\mathcal{D}_{\nu}(t_0) \le \tau_{\nu}^{\beta_n} \quad \Longrightarrow \quad \sup_{t \in [t_0, T]} \zeta_{\varepsilon_n, \nu}(t) \le C_n \nu^2$$

and

$$\left|\sigma_{\nu}(t_2) - \sigma_{\nu}(t_1)\right| \le C_0 \left(\left|t_2 - t_1\right| + \varepsilon_n\right) + C_n \left(\tau_{\nu}^{\alpha_n} + \sup_{t \in [t_1, t_2]} \sqrt{\zeta_{\varepsilon_n, \nu}(t)}\right)$$

holds for all n, all times $t_0, t_1, t_2 \in (0, T]$, and all sufficiently small $\nu > 0$, where C_0 is in fact independent of n. Moreover, making C_0 larger (if necessary) we can also assume that

$$C_0 \tau_{\nu} \ge \int_{\nu^2 \tau_{\nu}}^T \mathcal{D}_{\nu}(t) \, \mathrm{d}t \ge \tau_{\nu}^{\beta_n} \Big| \Big\{ t \in \left[\nu^2 \tau_{\nu}, T \right] : \mathcal{D}_{\nu}(t) > \tau_{\nu}^{\beta_n} \Big\} \Big|$$

holds for all $\nu > 0$ and $n \in \mathbb{N}$, and hence there exists for any choice of ν and n a time

$$S_{n,\nu} \in \left[\nu^2 \tau_{\nu}, \, \nu^2 \tau_{\nu} + C_0 \tau_{\nu}^{(1-\beta_n)} \right]$$
 such that $\mathcal{D}_{\nu}(S_{n,\nu}) \le \tau_{\nu}^{\beta_n}$.

For each n we next choose $\nu_n > 0$ sufficiently small such that

$$\max \left\{ C_n \nu_n^2, \ C_n \tau_{\nu_n}^{\alpha_n} + C_n^{3/2} \nu_n, \ \tau_{\nu_n}^{\beta_n}, \ \nu_n^2 \tau_{\nu_n} + C_0 \tau_{\nu_n}^{(1-\beta_{\nu_n})} \right\} \le \varepsilon_n.$$

In particular, using the abbreviations $\sigma_n := \sigma_{\nu_n}$, $m_{j,n} := m_{j,\nu_n}$, $\zeta_n := \zeta_{\varepsilon_n,\nu_n}$, and $S_n := S_{n,\nu_n}$ we obtain

$$\sup_{t \in [S_n, T]} \zeta_n(t) \le \varepsilon_n, \qquad S_n \le \varepsilon_n \tag{51}$$

as well as

$$\left|\sigma_{n}(t_{2}) - \sigma_{n}(t_{1})\right| \leq C_{0}\left|t_{2} - t_{1}\right| + (C_{0} + 1)\varepsilon_{n} \text{ for all } t_{1}, t_{2} \in [S_{n}, T].$$
 (52)

Let $t_0 > 0$ be fixed and notice that $S_n \le t_0$ for almost all n. A refined version of the Arzelà-Ascoli Theorem – see Proposition 3.3.1 in [AGS05] – guarantees the existence of a continuous function σ_0 defined on $[t_0, T]$ along with a not relabeled subsequence such that $\|\sigma_n - \sigma_0\|_{C([t_0, T])} \to 0$ as $n \to \infty$. Moreover, by the usual diagonal argument we can extract a further subsequence such that $\|\sigma_n - \sigma_0\|_{C(I)} \to 0$ for any compact $I \subset (0, T]$, and the estimate (52) implies that σ_0 is Lipschitz continuous on the whole interval [0, T].

<u>Convergence of μ and ϱ </u>: In what follows, we denote by C_0 any generic constant independent of n, and assume (without saying so explicitly) that n is sufficiently large. We also define

$$\underline{\sigma} := \frac{1}{2} \big(\sigma_* + \sigma_\# \big), \qquad \overline{\sigma} := \frac{1}{2} \big(\sigma^\# + \sigma^* \big),$$

and introduce a bounded function $\mu_0: [0, T] \to \mathbb{R}$ as follows: For any t with $\sigma_0(t) \in (-\infty, \underline{\sigma}]$ we set $\mu_0(t) := -1$ and notice that $\sum_{j \in \{-,0,+\}} m_{j,n}(t) = 1$ gives $\mu_n(t) - \mu_0(t) = 2m_{+,n}(t) + m_{0,n}(t)$. Moreover, $\varepsilon \leq \varepsilon_* \leq \underline{\sigma} - \sigma_*$ combined with (18) implies

$$m_{0,n}(t) + m_{+,n}(t) \le \zeta_n(t),$$

and thus we find

$$\left|\mu_n(t) - \mu_0(t)\right| \le C_0 \zeta_n(t). \tag{53}$$

Similarly, for any t with $\sigma_0(t) \in [\overline{\sigma}, +\infty)$ we set $\mu_0(t) := +1$ and find again (53). For times t with $\sigma_0(t) \in (\underline{\sigma}, \overline{\sigma})$, we employ Lemma 20 – applied with $\varepsilon = \min\{\sigma^* - \overline{\sigma}, \underline{\sigma} - \sigma_*\}$, which does not depend on n – to find

$$\left| \ell(t) - \frac{1 - \mu_n(t)}{2} X_{-}(\sigma_n(t)) - \frac{1 + \mu_n(t)}{2} X_{+}(\sigma_n(t)) \right| \le C_0 \zeta_n(t). \tag{54}$$

We then define $m_0(t) \in \mathbb{R}$ as the unique solution to

$$\ell(t) = \frac{1 - \mu_0(t)}{2} X_{-}(\sigma_0(t)) - \frac{1 + \mu_0(t)}{2} X_{+}(\sigma_0(t)), \tag{55}$$

and show that the properties of X_{\pm} from Remark 2 imply

$$|\mu_n(t) - \mu_0(t)| \le C_0 (\zeta_n(t) + |\sigma_n(t) - \sigma_0(t)|)$$
 (56)

thanks to (53), (54), and (55).

In summary, we have now defined $\mu_0(t)$ for all $t \in [0, T]$, and (53), (56) combined with (51) and $S_n \to 0$ ensure that μ_0 depends in fact continuously on t and satisfies $\|\mu_n - \mu_0\|_{\mathsf{C}(I)} \to 0$ as $n \to \infty$ on any compact interval $I \subset (0, 1]$. Moreover, the claimed weak* convergence of ϱ_n is a direct consequence of Remark 21 and $\xi_n(t) + m_{0,n}(t) \le \varepsilon_n \to 0$.

Verification of limit dynamics: Using Lemma 20 once more we find

$$X_{-}(\sigma(t)) = \ell(t)$$
 for $\sigma_0(t) < \sigma_{\#}$, $X_{+}(\sigma(t)) = \ell(t)$ for $\sigma_0(t) > \sigma^{\#}$.

and hence

$$\sigma_0(t) < \sigma_\# \implies \mu_0(t) = -1, \qquad \qquad \sigma_0(t) > \sigma^\# \implies \mu_0(t) = +1$$
 (57)

for all $t \in [0, T]$. Combining these results with (55) we readily verify the algebraic relations

$$(\ell(t), \sigma_0(t), \mu_0(t)) \in \Omega, \qquad \ell(t) = \mathcal{L}(\sigma_0(t), \mu_0(t)), \tag{58}$$

where Ω and \mathcal{L} are defined in (13)+(14). The pointwise relations (58) combined with $\sigma_0, \ell \in C^{0,1}([0,T])$ and the smoothness of the functions X_i also imply that μ_0 belongs in fact to $C^{0,1}([0,T])$.

The dynamical relations from Definition 10 follow because passing to the limit $n \to \infty$ in Lemma 25 shows that the implications

$$\sigma_0(t) < \sigma^\# \implies \dot{\mu}_0(t) \le 0, \qquad \qquad \sigma_0(t) > \sigma_\# \implies \dot{\mu}_0(t) \ge 0$$
 (59)

hold for almost all $t \in [0, T]$. In particular, the combination of (57) and (59) gives

$$\sigma(t) \notin \{\sigma_{\#}, \, \sigma^{\#}\} \implies \dot{\mu}_0(t) = 0, \qquad \dot{\mu}_0(t) > 0 \implies \sigma(t) = \sigma^{\#}, \qquad \dot{\mu}_0(t) < 0 \implies \sigma(t) = \sigma_{\#}$$
 for almost all $t \in [0, T]$.

Notice that Theorem 29 neither implies $\sigma_{\nu_n}(0) \to \sigma_0(0)$ nor $\mu_{\nu_n}(0) \to \mu_0(0)$. This is not surprising because we expect, as explained within §2, that each solution for $\nu > 0$ and generic initial data exhibits a small initial transition layer. More precisely, if the mass at time t = 0 is not yet concentrated in two narrow peaks, the systems undergoes a fast initial relaxation process during which σ_{ν} and μ_{ν} may change rapidly. After this process, that means at some time of order at most $\tau_{\nu}^{1-\beta}$, $0 < \beta < 1$, the dissipation is of order τ_{ν}^{β} and our peak stability estimates imply that afterwards the state ϱ_{ν} can be described by two narrow peaks, which in turn are either transported by the dynamical constraint or exchange mass by a Kramers-type phase transition.

The above arguments reveal that the limit functions σ_0 and μ_0 can (and in general they do) depend on the subsequence, or equivalently, on the microscopic details of the initial data. For well-prepared initial data, however, we can improve our result as follows.

Theorem 30 (convergence for well-prepared initial data). For well-prepared initial data in the sense of Definition 8, we can choose I = [0, T] in (50). In particular, the whole family $((\ell, \sigma_{\nu}, \mu_{\nu}))_{\nu>0}$ converges as $\nu \to 0$ to a solution of the limit model.

Proof. By assumption, there exist values $\sigma_{\text{ini}} \in \mathbb{R}$ and $\mu_{\text{ini}} \in [-1, 1]$ such that $\sigma_{\nu}(0) \to \sigma_{\text{ini}}$ as well as $\mu_{\nu}(0) \to \mu_{\text{ini}}$ as $\nu \to 0$. Now let $((\sigma_n, \mu_n))_{n \in \mathbb{N}}$ be any sequence as provided by Theorem 29. Since the initial data are well-prepared, we can choose $S_n = 0$ in the proof of Theorem 29, see also Remark 9. This implies

$$\|\sigma_n - \sigma_0\|_{\mathsf{C}([0,T])} + \|\mu_n - \mu_0\|_{\mathsf{C}([0,T])} \xrightarrow{\nu \to 0} 0$$

and hence $\sigma_0(0) = \sigma_{\text{ini}} = \lim_{\nu \to 0} \sigma_{\nu}(0)$ and $\mu_0(0) = \mu_{\text{ini}} = \lim_{\nu \to 0} \mu_{\nu}(0)$. Since the limit model has precisely one solution with initial data $(\sigma_{\text{ini}}, \mu_{\text{ini}})$, see Proposition 34, we conclude that each sequence from Theorem 29 has the same limit, and standard arguments (compactness+uniqueness of accumulation points=convergence) provide the claimed convergence.

A Solutions to the nonlocal Fokker-Planck equation

In this appendix we show that the initial value problem to the nonlocal Fokker-Planck equation (FP_1) and (FP_2') is well-posed with state space

$$\mathsf{P}^2(\mathbb{R}) := \Big\{ \text{probability measures on } \mathbb{R} \text{ with bounded variance} \Big\}.$$

To this end we suppose that the final time T with $0 < T < \infty$ is fixed and denote by $\ell \in C^1([0, T])$ and $\varrho_{\text{ini}} \in P^2(\mathbb{R})$ a given control function and some prescribed initial data, respectively. Moreover, in what follows we allow for arbitrary (i.e., uncoupled) parameters $\nu, \tau > 0$.

Our existence and uniqueness proof is based on a fixed point argument and constructs solutions to the nonlocal problem by iterating the solution operator of a linear PDE with a nonlinear integral operator. The idea is as follows. For any $\sigma \in C([0, T])$, we denote by $\mathcal{R}[\sigma]$ the solution to the linear PDE (FP₁). In other words, for each σ the function $\mathcal{R}[\sigma]$ satisfies the initial value problem

$$\tau \partial_t \mathcal{R}[\sigma](t, x) = \nu^2 \partial_x^2 \mathcal{R}[\sigma](t, x) + \partial_x \Big(\big(H'(x) - \sigma(t) \big) \mathcal{R}[\sigma](t, x) \Big), \qquad \mathcal{R}[\sigma](0, x) = \varrho_{\text{ini}}(x) \tag{60}$$

with $x \in \mathbb{R}$ and $t \in [0, T]$. Using \mathcal{R} we now observe that the dynamical constraint (FP'₂) is equivalent to the fixed point equation $\sigma = \mathcal{S}[\sigma]$, where the operator \mathcal{S} is defined by

$$S[\sigma](t) := \int_{\mathbb{D}} H'(x) \mathcal{R}[\sigma](t, x) \, \mathrm{d}x + \tau \dot{\ell}(t).$$

Notice that (FP_2') implies (FP_2) if and only if the initial data are admissible in the sense of $\int_{\mathbb{R}} x \varrho_{\text{ini}}(x) dx = \ell(0)$.

Our first result in this section employs Banach's Fixed Point Theorem in order to show that S admits a unique fixed point in the space of continuous functions.

Proposition 31 (existence and uniqueness of solutions). For any $\tau, \nu > 0$, there exists a unique solution ϱ to $(FP_1)+(FP_2')$ in the time-space-domain $[0, T] \times \mathbb{R}$. In particular, ϱ is smooth in $(0, T] \times \mathbb{R}$ as well as continuous in t with respect to the weak* topology in $P^2(\mathbb{R})$, and σ is continuously differentiable on [0, T].

Proof. Operators and moment balances: For given $\sigma \in C([0, 1])$, the existence, uniqueness and regularity of $\mathcal{R}[\sigma]$ can be established by adapting standard methods. For instance, [Fri75, Section 6, Corollary 4.2 and Theorem 4.5] guarantees the existence and uniqueness of smooth solutions under slightly stronger assumptions, namely the boundedness of H'. For linearly increasing H', we are only aware of results concerning the stochastic Langevin equation $\tau dx = (\sigma(t) - H'(x)) dt + \sqrt{2}\nu dW$;

see for instance [Fri75, Section 5, Theorem 1.1]. The solution $\mathcal{R}[\sigma]$ to (60) is then provided by the corresponding probability distribution function for finding a particle at (t, x). We also refer the reader to [JKO98, ASZ09], which study the existence and uniqueness problem for similar equations in the framework of Wasserstein gradient flows, and to [Ebe13], which generalizes this approach to $(FP_1)+(FP_2)$.

Using the PDE (60) as well as integration by parts we deduce that $\varrho = \mathcal{R}[\sigma]$ satisfies the moment balance

$$\tau \frac{\mathrm{d}}{\mathrm{d}t} \int_{\mathbb{R}} \psi(x) \varrho(t, x) \, \mathrm{d}x = \nu^2 \int_{\mathbb{R}} \psi''(x) \varrho(t, x) \, \mathrm{d}x + \int_{\mathbb{R}} \psi'(x) \big(\sigma(t) - H'(x)\big) \varrho(t, x) \, \mathrm{d}x \tag{61}$$

for any weight function ψ with $|\psi(x)| + |\psi''(x)| \le C(1+x^2)$ and $|\psi'(x)| \le C(1+|x|)$ for all $x \in \mathbb{R}$, and this implies the desired continuity of moments with respect to t. For $\psi(x) = 1$ we obtain $\int \varrho(t, x) dx = 1$ and with $\psi(x) = 1 + x^2$ we verify that

$$\int_{\mathbb{R}} x^2 \varrho(t, x) \, \mathrm{d}x \le \left(1 + \int_{\mathbb{R}} x^2 \varrho_{\mathrm{ini}}(x) \, \mathrm{d}x\right) \exp\left(C \frac{1 + \nu^2 + \|\sigma\|_{\infty}}{\tau} t\right)$$

holds for all $t \in [0, T]$, where we used that |H'(x)| grows at most linearly as $x \to \pm \infty$ according to Assumption 1. Moreover, the choice $\psi(x) = H'(x)$ reveals that the operator S is well defined.

<u>Lipschitz estimates:</u> We next consider two functions $\sigma_1, \sigma_2 \in C([0, T])$, abbreviate $\varrho_i := \mathcal{R}[\sigma_i]$, and introduce R_1 and R_2 by

$$R_i(t, x) := \int_{-\infty}^x \varrho_i(t, y) \, \mathrm{d}y.$$

The function $R := R_2 - R_1$ then satisfies

$$\tau \partial_t R(t, x) = \nu^2 \partial_x^2 R(t, x) + \left(H'(x) - \sigma_2(t)\right) \partial_x R(t, x) - \left(\sigma_2(t) - \sigma_1(t)\right) \varrho_1(t, x).$$

In view of $\rho_i(t,\cdot) \in \mathsf{P}^2(\mathbb{R})$ we verify

$$|R(t, x)| = \left| \int_{x}^{\infty} \varrho_{2}(t, y) - \varrho_{1}(t, y) \, dy \right| \le \frac{1}{x^{2}} \int_{x}^{\infty} y^{2} |\varrho_{2}(t, y) - \varrho_{1}(t, y)| \, dy = o(x^{-2})$$

for all x>0, and since a similar estimate holds for x<0 we verify $R(t,\cdot)\in\mathsf{L}^1(\mathbb{R})$ for all t as well as

$$\left| \mathcal{S}[\sigma_2](t) - \mathcal{S}[\sigma_1](t) \right| = \left| \int_{\mathbb{R}} H'(x) \partial_x R(t, x) \, \mathrm{d}x \right| = \left| \int_{\mathbb{R}} H''(x) R(t, x) \, \mathrm{d}x \right| \le C \int_{\mathbb{R}} |R(t, x)| \, \mathrm{d}x.$$

In order to establish an L¹-bounds for R, we now fix $\varepsilon > 0$ and approximate the modulus function by $h_{\varepsilon}(r) := \sqrt{\varepsilon + r^2}$. Thanks to $-1 \le h'_{\varepsilon}(r) \le 1$ and $h''_{\varepsilon}(r) \ge 0$ for all $r \in \mathbb{R}$, we obtain the moment estimate

$$\tau \frac{\mathrm{d}}{\mathrm{d}t} \int_{\mathbb{R}} h_{\varepsilon} (R(t, x)) \, \mathrm{d}x \le -\int_{\mathbb{R}} H''(x) h_{\varepsilon} (R(t, x)) \, \mathrm{d}x - (\sigma_{2}(t) - \sigma_{1}(t)) \int_{\mathbb{R}} h'_{\varepsilon} (R(t, x)) \varrho_{1}(t, x)$$

$$\le C \int_{\mathbb{R}} h_{\varepsilon} (R(t, x)) \, \mathrm{d}x + \left| \sigma_{2}(t) - \sigma_{1}(t) \right|,$$

where $C := \sup_{x \in \mathbb{R}} |H''(x)|$. Using the comparison principle for ODEs and passing to the limit $\varepsilon \to 0$ we therefore get

$$\int_{\mathbb{R}} |R(t, x)| dx \le \tau^{-1} \exp\left(C\tau^{-1}t\right) \int_{0}^{t} |\sigma_{2}(s) - \sigma_{1}(s)| ds,$$

where we used that $R(0, \cdot) = 0$ holds by construction.

Fixed point argument: The estimates derived so far ensure that

$$\left| \mathcal{S}[\sigma_2](t) - \mathcal{S}[\sigma_1](t) \right| = C \int_0^t \left| \sigma_2(s) - \sigma_1(s) \right| ds$$

holds for some constant C depending on ν , τ , T, H, and the initial data ϱ_{ini} . Consequently, \mathcal{S} is contractive with respect to $\|\sigma\| := \sup_{t \in [0,T]} \exp\left(-2Ct\right) |\sigma(t)|$, which is equivalent to the standard norm in C([0,T]). The existence of a unique fixed point is therefore granted by Banach's Contraction Principle. Now suppose that $\mathcal{S}[\sigma] = \sigma$. From (61) with $\psi(x) = H'(x)$ and $\psi(x) = x$ we then conclude that σ is continuously differentiable and that (FP_2') is satisfied, respectively.

We finally derive some bounds for the solutions to the nonlocal Fokker-Planck equation $(FP_1)+(FP_2')$ which hold for all sufficiently small parameters τ and ν .

Proposition 32 (uniform bounds for solutions). Suppose that $0 < \nu \le \overline{\nu}$ and $0 < \tau \le \overline{\tau}$. Then, each solution from Proposition 31 satisfies

$$\sup_{t \in [0,\,T]} \left(\left| \sigma(t) \right| + \int_{\mathbb{R}} x^2 \varrho(t,\,x) \,\mathrm{d}x \right) \leq C$$

and

$$\sup_{t \in [\nu^2 \tau, T]} \|\varrho(t, \cdot)\|_{\infty} \le \frac{C}{\nu^2}, \qquad \int_{\nu^2 \tau}^T \mathcal{D}(t) \, \mathrm{d}t \le C \tau,$$

where the constant C is independent of τ and ν but depends on H, $\bar{\tau}$, $\bar{\nu}$, ℓ , T, and $\int_{\mathbb{R}} x^2 \varrho_{\text{ini}}(x) dx$.

Proof. Moment estimates: Due to the dynamical constraint (FP'₂), the moment balance (61) with $\psi(x) = x^2$ implies

$$\tau \frac{\mathrm{d}}{\mathrm{d}t} \int_{\mathbb{D}} x^2 \varrho(t, x) \, \mathrm{d}x \le 2\nu^2 + 2\|\sigma\|_{\infty} \|\ell\|_{\infty} + 2C - 2c \int_{\mathbb{D}} x^2 \varrho(t, x) \, \mathrm{d}x,$$

where c and C are chosen such that $xH'(x) \ge cx^2 - C$ holds for all $x \in \mathbb{R}$. Employing the comparison principle for scalar ODEs we therefore find

$$\int_{\mathbb{R}} x^2 \varrho(t, x) \, \mathrm{d}x \le \max \left\{ \frac{\nu^2 + \|\sigma\|_{\infty} \|\ell\|_{\infty} + C}{c}, \int_{\mathbb{R}} x^2 \varrho_{\mathrm{ini}}(x) \, \mathrm{d}x \right\} \le C \left(1 + \|\sigma\|_{\infty} \right).$$

Moreover, by applying Hölder's inequality to (FP₂) we get

$$\begin{aligned} \left| \sigma(t) \right| &\leq \tau \left| \dot{\ell}(t) \right| + \left(\int_{\mathbb{R}} \left| H'(x) \right|^2 \varrho(t, x) \, \mathrm{d}x \right)^{1/2} \left(\int_{\mathbb{R}} \varrho(t, x) \, \mathrm{d}x \right)^{1/2} \\ &\leq C + C \left(\int_{\mathbb{R}} x^2 \varrho(t, x) \, \mathrm{d}x \right)^{1/2}, \end{aligned}$$

where C is some constant independent of τ and ν . The combination of both estimates gives

$$\|\sigma\|_{\infty} \le C\sqrt{1 + \|\sigma\|_{\infty}},$$

and the desired moment bounds follow immediately.

L^{∞}-estimate after waiting time $\nu^2\tau$: Parabolic regularity theory implies that $\|\varrho(t,\cdot)\|_{\infty}$ is well-defined for all t>0 but it remains to understand how this quantity depends on t and the parameters τ , ν . To this end we fix t_0 with $0 < t_0 < T$, consider the function

$$M_{t_0}(t) := \sup_{0 \le s \le t} \|\sqrt{s}\varrho(t_0 + s, \cdot)\|_{\infty},$$

and denote by C any generic constant that is independent of τ , ν and t_0 . Using the rescaled heat kernel

$$K(t, x) := \sqrt{\frac{\tau}{4\pi\nu^2 t}} \exp\left(-\frac{\tau x^2}{4\nu^2 t}\right),$$

as well as Duhamel's Principle, any solution to $(FP_1)+(FP_2)$ can be written as

$$\varrho(t_0 + t, x) = I_{1,t_0}(t, x) + I_{2,t_0}(t, x),$$

where

$$I_{1,t_0}(t, x) := \int_{\mathbb{R}} K(t, x - y) \varrho(t_0, y) \,\mathrm{d}y$$

and

$$I_{2,t_0}(t, x) := \frac{1}{\tau} \int_0^t \int_{\mathbb{R}} K_x(t - s, x - y) f(t_0 + s, y) \, \mathrm{d}y \, \mathrm{d}s, \qquad f(t, x) := (H'(x) - \sigma(t)) \varrho(t, x).$$

The first term can be estimated by

$$|I_{1,t_0}(t, x)| \le ||K(t, \cdot)||_{\infty} \int_{\mathbb{R}} \varrho(t_0, y) \, \mathrm{d}y \le \frac{C}{\nu} \sqrt{\frac{\tau}{t}},$$

whereas for the second term we employ Hölder's inequality to find

$$|I_{2,t_0}(t,x)| \le \frac{1}{\tau} \int_0^t \left(\int_{\mathbb{R}} K_x(t-s,y)^2 \, \mathrm{d}y \right)^{1/2} \left(\int_{\mathbb{R}} f(t_0+s,y)^2 \, \mathrm{d}y \right)^{1/2}.$$

By direct computations we verify

$$\int_{\mathbb{R}} K_x(t-s, y)^2 dy = \left(\frac{\tau}{\nu^2(t-s)}\right)^{3/2} \left(\frac{1}{2\pi} \int_{\mathbb{R}} |y|^2 \exp(-2y^2) dx\right),$$

and using $|H'(x)| \leq C(1+|x|)$, $\int_{\mathbb{R}} \varrho(t,x) dx = 1$ as well as the uniform moment bounds derived above we get

$$\int_{\mathbb{R}} f(t_0 + s, y)^2 dy \le C \|\varrho(t_0 + s, \cdot)\|_{\infty} \left(|\sigma(t_0 + s)|^2 + 1 + \int_{\mathbb{R}} y^2 \varrho(t_0 + s, y) dy \right)$$

$$\le C s^{-1/2} M_{t_0}(s).$$

The latter three estimates imply

$$|I_{2,t_0}(t,x)| \le \frac{C}{\nu^{3/2}\tau^{1/4}} \int_0^t (t-s)^{-3/4} s^{-1/4} \sqrt{M_{t_0}(s)} \, \mathrm{d}s \le \frac{C\sqrt{M_{t_0}(t)}}{\nu^{3/2}\tau^{1/4}},$$

where we used the identity $\int_0^t (t-s)^{-3/4} s^{-1/4} ds = \int_0^1 (1-s)^{-3/4} s^{-1/4} ds < \infty$ and that M_{t_0} is an increasing function in t. We therefore get

$$\sqrt{t} \|\varrho(t_0 + t, \cdot)\|_{\infty} \le \frac{C\sqrt{\tau}}{\nu} + \frac{C\sqrt{tM_{t_0}(t)}}{\nu^{3/2}\tau^{1/4}},$$

and since an analogous estimate holds for all $0 \le s \le t$, we arrive at the estimate

$$M_{t_0}(t) \le \frac{C\sqrt{\tau}}{\nu} + \frac{C\sqrt{tM_{t_0}(t)}}{\nu^{3/2}\tau^{1/4}}.$$

This implies

$$\sqrt{t} \|\varrho(t_0 + t, \cdot)\|_{\infty} \le M_{t_0}(t) \le C \max\left\{\frac{\sqrt{\tau}}{\nu}, \frac{t}{\nu^3 \sqrt{\tau}}\right\},\tag{62}$$

and for $t = \nu^2 \tau$ we get

$$\|\varrho(t_0+\nu^2\tau,\,\cdot)\|_{\infty}\leq \frac{C}{\nu^2}.$$

The claimed L^{∞} -estimate now follows since t_0 was arbitrary and C independent of t_0 . Bounds for energy and dissipation: The energy balance (5) implies

$$\int_{\nu^2 \tau}^T \mathcal{D}(t) \, \mathrm{d}t = \tau \bigg(\mathcal{E} \big(\nu^2 \tau \big) - \mathcal{E}(T) + \int_{\nu^2 \tau}^T \sigma(t) \dot{\ell}(t) \, \mathrm{d}t \bigg) \le \tau \big(\mathcal{E} \big(\nu^2 \tau \big) - \mathcal{E}(T) + C \big),$$

and from the definition of the energy (4), the above L^{∞} -bounds, and $H(x) \leq C(1+x^2)$ we infer that

$$\mathcal{E}(\nu^2 \tau) \le \nu^2 \int_{\mathbb{R}} \varrho(\nu^2 \tau, x) \ln \varrho(\nu^2 \tau, x) \, dx + C \int_{\mathbb{R}} (1 + x^2) \varrho(\nu^2 \tau, x) \, dx$$
$$\le \left(\nu^2 \ln \frac{C}{\nu^2}\right) + C \le C.$$

In order to derive a lower bound for $\mathcal{E}(T)$, we assume (without loss of generality) that the global minimum of H is normalized to 0. The properties of H, see Assumption 1, then guarantee the existence of constants c > 0 as well as $\bar{x}_- < 0$ and $\bar{x}_+ > 0$ such that

$$H(x) \ge c \begin{cases} (x - \bar{x}_-)^2 & \text{for } x \le 0, \\ (x - \bar{x}_+)^2 & \text{for } x \ge 0, \end{cases}$$

and hence we estimate

$$\int_{\mathbb{R}} \gamma_0(x) \, \mathrm{d}x \le \int_{-\infty}^0 \exp\left(-\frac{c(x-\bar{x}_-)^2}{\nu^2}\right) \, \mathrm{d}x + \int_0^{+\infty} \exp\left(-\frac{c(x-\bar{x}_+)^2}{\nu^2}\right) \, \mathrm{d}x \le C\nu,$$

where $\gamma_0(x) := \exp(-H(x)/\nu^2)$. This implies, see also (21) and (22),

$$\mathcal{E}(T) = \mathcal{E}_0(\varrho(T, \cdot)) = \nu^2 \int_{\mathbb{R}} \varrho(t, x) \ln\left(\frac{\varrho(t, x)}{\gamma_0(x)}\right) dx$$

$$\geq \nu^2 \int_{\mathbb{R}} \varrho(t, x) \left(\ln\left(\frac{\varrho(t, x)}{\gamma_0(x)}\right) + \frac{\gamma_0(x)}{\varrho(t, x)} - 1\right) dx - \nu^2 \int_{\mathbb{R}} \gamma_0(x) dx + \nu^2 \int_{\mathbb{R}} \varrho(t, x) dx$$

$$\geq 0 - C\nu^3 + \nu^2,$$

where we used that $\ln z + 1/z \ge 1$ holds for all z > 0. The desired L¹-estimate for the dissipation follows immediately.

Lemma 33 (refined bounds for more regular initial data). For initial data $\varrho_{ini} \in L^{\infty}(\mathbb{R})$ we have

$$\sup_{t \in [0,T]} \|\varrho(t,\,\cdot)\|_{\infty} \le \frac{C}{\nu^2}, \qquad \int_0^T \mathcal{D}(t) \,\mathrm{d}t \le C\tau$$

for some constant C which depends only on H, $\bar{\tau}$, $\bar{\nu}$, ℓ , $\int_{\mathbb{R}} x^2 \varrho_{\rm ini}(x) \, \mathrm{d}x$, and $\nu^2 \|\varrho_{\rm ini}\|_{\infty}$.

Proof. In this case we can estimate

$$I_{1,0}(t, x) \le \|\varrho_{\text{ini}}\|_{\infty} \int_{\mathbb{R}} K(t, x) dx = \|\varrho_{\text{ini}}\|_{\infty}.$$

Moreover, for $0 \le s \le t \le \nu^2 \tau$ we infer from (62) that

$$\sqrt{s} \|\varrho(s,\cdot)\|_{\infty} \le M_0(s) \le M_0(t) \le \frac{C\sqrt{\tau}}{\nu}$$

and this implies

$$I_{2,0}(t,x) \le \frac{C}{\nu^{3/2}\tau^{1/4}} \int_0^t (t-s)^{-3/4} \sqrt{\|\varrho(s,\cdot)\|_{\infty}} \, \mathrm{d}s \le \frac{C}{\nu^2}.$$

The claimed L^{∞} -estimate now follows from summing both inequalities (for $0 \le t \le \nu^2 \tau$) and using Proposition 32 (for $\nu^2 \tau \le t \le T$). Moreover, the L¹-bound for the dissipation can be derived as in the proof of Proposition 32.

B Solutions to the limit model

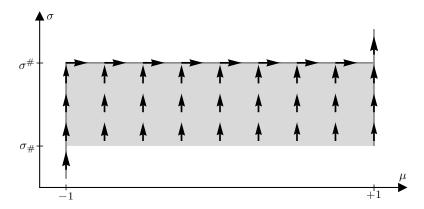


Figure 14: Cartoon of the piecewise smooth vector field V_+ (arrows) on the set Ξ (gray area) as used in the proof of Proposition 34. For given initial data from Ξ , there exists a unique integral curve which is continuous and piecewise continuous differentiable.

We prove that the initial value problem for the limit model has always a unique solution.

Proposition 34 (well-posedness of the limit dynamics in the fast reaction regimes). For any ℓ as in Assumption 5, and any given initial data $\sigma(0)$ and $\mu(0)$ with $(\ell(0), \sigma(0), \mu(0)) \in \Omega$, there exist two functions σ and μ on [0, T] such that

- 1. both σ and μ are continuous, piecewise continuously differentiable, and attain the initial data,
- 2. the triple (ℓ, σ, μ) is a solution to the limit model in the sense of Definition 10.

Moreover, σ and μ are uniquely determined by ℓ , $\sigma(0)$, and $\mu(0)$.

Proof. We observe that

$$(\ell, \sigma, \mu) \in \Omega$$
 implies $(\mu, \sigma) \in \Xi$,

where Ω has been introduced in (13) and the closed set Ξ is defined by

$$\Xi := \{-1\} \times (-\infty, \sigma^{\#}] \cup (-1, +1) \times [\sigma_{\#}, \sigma^{\#}] \cup \{+1\} \times [\sigma_{\#}, +\infty),$$

see Figure 14 for an illustration. Moreover, for each point $(\mu, \sigma) \in \Xi$ there exists a unique value for ℓ such that $\ell = \mathcal{L}(\sigma, \mu)$ with \mathcal{L} as in (14). We proceed with discussing three special cases: If $\ell(t) = \ell(0)$ holds for all $t \in [0, T]$, then the unique solution to the limit model is given by $\sigma(t) = \sigma(0)$ and $\mu(t) = \mu(0)$. In the case of $\ell(t) > 0$ for all $t \in (0, T)$, we argue as follows. By reparametrization

of time, we can assume that $\dot{\ell}(t) = 1$. The pointwise constraint $\ell(t) = \mathcal{L}(\sigma(t), \mu(t))$ then implies that any solution to the limit model satisfies

$$(\dot{\mu}(t), \dot{\sigma}(t)) = \mathcal{V}_{+}(\mu(t), \sigma(t))$$

for almost all $t \in (0, T)$, where the vector field $\mathcal{V}_+ : \Xi \to \mathbb{R}^2$ is defined by

$$\mathcal{V}_{+}(\mu,\,\sigma) = \begin{cases} \left(\left(\frac{X_{+}(\sigma^{\#}) - X_{-}(\sigma^{\#})}{2} \right)^{-1}, \, 0 \right) & \text{for } -1 \leq \mu < +1 \text{ and } \sigma = \sigma^{\#}, \\ \left(0, \left(\frac{1 - \mu}{2} X_{-}'(\sigma) + \frac{1 + \mu}{2} X_{+}'(\sigma) \right)^{-1} \right) & \text{for all other points in } \Xi. \end{cases}$$

Since \mathcal{V}_+ is piecewise smooth on Ξ , there exists a unique continuous integral curve that emanates from the initial data and is moreover piecewise continuously differentiable. The arguments for the third case, that is $\dot{\ell}(t) < 0$ for all $t \in (0, T)$, are entirely similar but involve a different vector field \mathcal{V}_- . For arbitrary ℓ , we introduce times $0 = T_0 < T_1 < ... < T_N = T$ such that for any i = 1...N and all $t \in (T_{i-1}, T_i)$ we have either $\dot{\ell}(t) < 0$, or $\dot{\ell}(t) = 0$, or $\dot{\ell}(t) > 0$. The assertion now follows by iterating the arguments for the special cases.

Acknowledgement

The authors are grateful to the anonymous referees for their very helpful comments regarding the exposition of the material and the readability of the paper, and to André Schlichting for pointing them to the intimate relation between Poincaré and Muckenhoupt constants. They also wish to thank Henry Frohman and Alexander Mielke for their valuable remarks on an earlier version of the paper. Finally, the authors acknowledge the support by the Collaborative Research Center Singular Phenomena and Scaling in Mathematical Models (DFG SFB 611, University of Bonn).

References

- [AGS05] Luigi Ambrosio, Nicola Gigli, and Giuseppe Savaré. Gradient flows in metric spaces and in the space of probability measures. Lectures in Mathematics ETH Zürich. Birkhäuser Verlag, Basel, 2005.
- [AMP⁺12] Steffen Arnrich, Alexander Mielke, Mark A. Peletier, Giuseppe Savaré, and Marco Veneroni. Passing to the limit in a Wasserstein gradient flow: from diffusion to reaction. *Calc. Var. and PDE*, 44(3-4):419–454, 2012.
- [ASZ09] Luigi Ambrosio, Giuseppe Savaré, and Lorenzo Zambotti. Existence and stability for Fokker-Planck equations with log-concave reference measure. *Probab. Theory Related Fields*, 145(3-4):517–564, 2009.
- [Ber13] Nils Berglund. Kramers' law: validity, derivations and generalisations. *Markov Process*. *Related Fields*, 19(3):459–490, 2013.
- [DGH11] Wolfgang Dreyer, Clemens Guhlke, and Michael Herrmann. Hysteresis and phase transition in many-particle storage systems. *Contin. Mech. Thermodyn.*, 23(3):211–231, 2011.
- [DHM⁺14] Wolfgang Dreyer, Robert Huth, Alexander Mielke, Joachim Rehberg, and Michael Winkler. Global existence for a nonlocal and nonlinear Fokker-Planck equation. *Z. Angew. Math. Phys. (ZAMP)*, pages 448–453, 2014. to appear.
- [DiB02] Emmanuele DiBenedetto. Real analysis. Birkhäuser Advanced Texts: Basler Lehrbücher. [Birkhäuser Advanced Texts: Basel Textbooks]. Birkhäuser Boston Inc., Boston, MA, 2002.

- [DJG⁺10] Wolfgang Dreyer, Janko Jamnik, Clemens Guhlke, Robert Huth, Jože Moškon, and Miran Gaberšček. The thermodynamic origin of hysteresis in insertion batteries. *Nature Mater.*, 9:448–453, 2010.
- [Ebe13] Simon Eberle. Well-posedness of a nonlocal Fokker-Planck equation. Master's thesis, Institute for Applied Mathematics, University of Bonn, 2013.
- [Fou05] Pierre Fougères. Spectral gap for log-concave probability measures on the real line. In Séminaire de Probabilités XXXVIII, volume 1857 of Lecture Notes in Math., pages 95–123. Springer, Berlin, 2005.
- [Fri75] Avner Friedman. Stochastic differential equations and applications. Vol. 1. Academic Press [Harcourt Brace Jovanovich Publishers], New York, 1975. Probability and Mathematical Statistics, Vol. 28.
- [HN11] Michael Herrmann and Barbara Niethammer. Kramers' formula for chemical reactions in the context of a Wasserstein gradient flow. Comm. Math. Sc., 9(2):623–635, 2011.
- [HNV12] Michael Herrmann, Barbara Niethammer, and Juan J.L. Velázquez. Kramers and non-kramers phase transitions in many-particle systems with dynamical constraint. SIAM Multiscale Model. Simul., 10(3):818–852, 2012.
- [HTB90] Peter Hanggi, Peter Talkner, and Michal Borkovec. Reaction-rate theory: fifty years after Kramers. Rev. Modern Phys., 62(2):251–341, 1990.
- [Hut12] Robert Huth. On a Fokker-Planck equation coupled with a constraint analysis of a lithium-ion battery model. PhD thesis, Institut für Mathematik, Humboldt Universität zu Berlin, 2012.
- [JKO97] Richard Jordan, David Kinderlehrer, and Felix Otto. Free energy and the Fokker-Planck equation. *Phys. D*, 107(2-4):265–271, 1997. Landscape paradigms in physics and biology (Los Alamos, NM, 1996).
- [JKO98] Richard Jordan, David Kinderlehrer, and Felix Otto. The variational formulation of the Fokker-Planck equation. SIAM J. Math. Anal., 29(1):1–17, 1998.
- [Kra40] Hendrik Anthony Kramers. Brownian motion in a field of force and the diffusion model of chemical reactions. *Physica*, 7:284–304, 1940.
- [Mie11a] Alexander Mielke. Differential, energetic, and metric formulations for rate-independent processes. In *Nonlinear PDE's and Applications*, Lecture Notes in Mathematics, pages 87–170. Springer Berlin Heidelberg, 2011.
- [Mie11b] Alexander Mielke. Emergence of rate-independent dissipation from viscous systems with wiggly energies. Contin. Mech. Thermodyn., 24:591–606, 2011.
- [MT12] Alexander Mielke and Lev Truskinovsky. From discrete visco-elasticity to continuum rate-independent plasticity: Rigorous results. *Arch. Rat. Mech. Anal.*, 203(2):577–619, 2012.
- [PSV10] Mark A. Peletier, Giuseppe Savaré, and Marco Veneroni. From diffusion to reaction via Γ-convergence. SIAM J. Math. Anal., 42(4):1805–1825, 2010.
- [PT05] Giuseppe Puglisi and Lev Truskinovsky. Thermodynamics of rate-independent plasticity. J. Mech. Phys. Solids, 53(3):655–679, 2005.
- [Ris89] Hannes Risken. The Fokker-Planck equation, volume 18 of Springer Series in Synergetics. Springer-Verlag, Berlin, second edition, 1989. Methods of solution and applications.

[Sch12] André Schlichting. Eyring-Kramers formula for Poincaré and logarithmic Sobolev inequalities. PhD thesis, Fakultät für Mathematik und Informatik, Universität Leipzig, 2012.