Variational formulation of particle algorithms for kinetic plasma simulations

E. G. Evstatiev^{a,1,*}, B. A. Shadwick^a

^aDepartment of Physics and Astronomy, University of Nebraska – Lincoln, NE 68588-0111

Abstract

Common numerical methods for kinetic simulations of plasmas in the low-collisions limit fall into two classes of algorithms: momentum conserving [also known as Particle-In-Cell (PIC)] and energy conserving. Each has certain drawbacks. The PIC algorithm does not conserve total energy, which may lead to spurious numerical heating (grid heating). Its overall accuracy is at most second due to the nature of the force interpolation between grid and particle position. Energy-conserving algorithms do not exhibit grid heating, but because their formulation uses potentials, computationally undesirable matrix inversions may be necessary. In addition, compared to PIC algorithms for the same accuracy, these algorithms have higher numerical noise due to the restricted choice of particle shapes.

In the present work we formulate finite-size particle algorithms using particular reductions of the particle distribution function. These reductions are used in two variational principles, a Lagrangian-based and a Hamiltonian-based in conjunction with a non-canonical Poisson bracket. The Lagrangian formulations here generalize previous such formulations. The Hamiltonian formulation is done here for the first time. Many drawbacks of the two classes of particle methods are mitigated. For example, restrictions on particle shapes are relaxed in energy conserving algorithms, which allows to decrease the numerical noise in these methods. The Hamiltonian formulation of particle algorithms is done in terms of fields instead of potentials, thus avoiding solving Poisson's equation. An algorithm that conserves both energy and momentum is presented. Other features of the algorithms include a natural way to perform coordinate transformations, the use of various time integrating methods, and the ability to increase the overall accuracy beyond second order, including all generalizations.

Keywords: Numerical, Plasma, Kinetic, Variational, Energy Conserving, Momentum Conserving, Particle-In-Cell

^{*}Corresponding author: E. G. Evstatiev

 $Email\ addresses:\ {\tt evstati@physics.utexas.edu}\ (E.\ G.\ Evstatiev),\ {\tt shadwick@mailAPS.org}\ (B.\ A.\ Shadwick)$

¹Present address: FAR-TECH, Inc., 10350 Science Center Drive, Bldg.14, Suite 150, San Diego, CA 92121.

1. Introduction

Kinetic plasma simulations based on direct solution of Vlasov's equation on a grid in six-dimensional phase space (three spatial and three velocity dimensions) is very computationally challenging. Even in fewer spatial dimensions, numerical solutions based on Eulerian methods have difficulties handling physical problems with steep gradients or zero density regions. A more computationally efficient alternative, which was proposed in Ref. [1], used computational macro-particles moving in a self-consistent mean field (based on a particle method first proposed for fluid simulations [2]). Fields were resolved on a spatial grid and then interpolated to the continuous particle position for calculation of the Lorentz force. Since a grid in velocity space was thus avoided, this resulted in a significant computational gain. Essential physics was successfully captured but the simulations had high numerical noise. The reason was that the macro-particles were modeled by δ -functions. As was later realized, δ -function particles may also lead to numerical instability [3] in this model. A significant improvement was achieved by allowing for a finite spatial extent of the computational particles [4]; these improved methods originated the class of particle algorithms called Particle-In-Cell (PIC). PIC algorithm was first used to model plasmas with negligible collisions but later Coulomb collisions and atomic physics were included with techniques based on the Monte Carlo method [5]. The areas of applicability of PIC simulations is now established firmly in modeling laser-plasma interactions [6–9], Z-pinches [10], astrophysical and magnetized plasmas [11–13], plasma discharges and low temperature plasma processing [5, 14], etc.

PIC methods have subsequently undergone a significant development. Research on improvements of their reliability and stability has also discovered non-physical, purely numerical artifacts. It was realized that PIC does not conserve total energy exactly, which may lead to a numerical instability known as "grid heating" [15, 16]. A limitation of the PIC method is that its overall accuracy is at most second order (both in space and time); this is due to the interpolation rule (splines) of quantities between the continuous Lagrangian particle position and the spatial grid, on which fields are calculated.

In an attempt to correct for these deficiencies of the standard PIC algorithm, energy-conserving particle algorithms were devised [17]. Conserving energy eliminated the grid heating instability observed in the PIC algorithm. However, the energy conserving algorithms had their own drawbacks. They did not seem to have the same flexibility with respect to a choice of computational particle shapes, which in turn affected the level of numerical noise; *i.e.*, for the same numerical accuracy, PIC algorithms had lower level of numerical noise. Energy conserving algorithms also may require mass matrix inversions, which is avoided by the field-based formulations of PIC. As a result, energy-conserving algorithms did not become as popular as PIC algorithms.

One major difference between PIC and energy-conserving algorithms lies within the way each one is formulated. In PIC algorithms [18, 19], relations between the discretized electric (vector) potential, electric (magnetic) field, charge deposition, and current deposition were written by discretizing the corresponding continuous relations and equations. As a result, terms of order of the accuracy of discretization led to the loss of energy conservation (and possibly violation of other conservation laws). In comparison, energy conserving particle algorithms were obtained from a variational principle [17, 20], using the fact that the Vlasov equation could be derived from the Low's Lagrangian (See Ref. [21]). In this Lagrangian, when the particle distribution function is replaced by a

sum of δ -functions and when the fields are reduced to finite degrees of freedom, the equations of motion were derived by requiring a minimum of the action. A number of benefits in using variational principle was pointed out: basic properties of the original system were retained in the reduced system; a natural way of making coordinate transformations was provided; and use of high accuracy space and time solvers was possible.

The goal of paper is to generalize previous variational formulations and to offer a new, bracket-based formulation of energy conserving algorithms based on the Hamiltonian and the non-canonical Poisson bracket proposed by Morrison [22–24]. Our approach is to use particular reductions of the distribution function to a finite collection of terms as well as particular reductions of the continuous fields to finite degrees-of-freedom, either in the Lagrangian or in the Hamiltonian and the Poisson bracket. As a result of our general method, we show how to avoid many of the previous drawbacks and deficiencies of both PIC and the energy-conserving particle methods. In addition to the energy-conserving property of all algorithms in this work: (i) we show that particle shapes in energy conserving algorithms can be chosen with more freedom instead of being a delta-function in space. In fact, the shape of an extended space particle has very few physical constraints; the shape may be symmetric about its centroid or may exploit the spatial symmetry of a particular physical problem, e.g., systems with azimuthal symmetry or symmetries in the gyrokinetic approximation [25, 26]; (ii) we relax the method of time integration of the equations of motion (most often leapfrog previously) allowing for higher than second order accuracy. The choice of a time integrator becomes limited only by numerical stability. We note that one may discretize both in space and time the in action principle and derive coupled space-time discretized models [20, 27]. Most often, however, such discretization leads to time-implicit schemes. In this paper we emphasize the spatial discretization and leave time continuous, which allows for convenient formulations of time-explicit schemes. We prove conservation laws with continuous time and only in the last step do we choose a particular (explicit) time advancing scheme; (iii) we show how to reduce continuous quantities with either grid-based reduction (using finite differences) or truncated bases; previous authors have only used truncated bases, which for the case of finite elements may necessitate mass matrix inversions. By using grid-based reduction, mass matrices do not appear (for an example, see Appendix B), which may be computationally advantageous; (iv) we derive formulations in terms of fields that are based on the Hamiltonian and a non-canonical Poisson bracket. Previously only potential-based energy-conserving algorithms have been derived. Using field-based formulations eliminates the need for solving Poisson's equation; (v) we derive an important particle algorithm that conserves both total energy and total momentum. The arguments leading to this algorithm demonstrate the usefulness of the variational approach and exploit the relations between conservation laws and symmetries of the Lagrangian. Previous such models were derived by assuming a delta function for the particle shape [28, 29].

It has been emphasized before [17, 20] that variational formulations naturally lead to higher overall accuracy particle algorithms (*i.e.*, both in space and time). Here we show that this remains true with all of the above relaxed conditions. We show that force interpolation, field integrators, and time integrators may be chosen to increase the accuracy of a particle method beyond second order. In the course of all derivations, we point out where a certain property is being relaxed or is being lost.

Time-implicit formulations of particle algorithms have significant attraction in simulating problems where long time evolution is necessary. Recently, authors have been

successfully reformulated the PIC algorithm in terms of implicit time integration with the added benefit of energy conservation [30, 31]. However, these formulations do not offer a general derivation and so is unclear how they can be extended. For example, both formulations use the Crank-Nicholson time integrator and the authors do not indicate how other (e.g., more accurate) time integrators may be used. Variational derivation of time-implicit particle algorithms would present a natural way of extending such algorithms as discussed above; this will be the subject of future work.

This paper is organized as follows. Section 2 is devoted to deriving algorithms based on a Lagrangian formulation of the Vlasov–Poisson system. This section presents the finite differencing formulation. In section 2.2 the particle models are derived from a Lagrangian formulation in terms of truncated bases. The important model which conserves both momentum and energy is derived there. In these derivations the fields are described in terms of electrostatic potential. Section 3 presents the Hamiltonian derivation of particle models using truncated basis and a reduction of the non-canonical Poisson bracket. The equations of motion are formulated in terms of electric field. Section 4 illustrates properties of the derived particle models with numerical examples. Conclusions are in section 5. Appendix A gives many examples of charge deposition rules. Appendix B presents a hybrid cold fluid-kinetic particle model from a Lagrangian starting point. It demonstrates our general method with a different reduction of the particle distribution function. It also illustrates how the mass matrix and its inverse may be avoided by the use of grid-based reduction of the continuous quantities.

2. Lagrangian formulation

A plasma with negligible collisions is well described by a single-particle phase-space distribution function, f, whose phase-space evolution is governed by the Vlasov equation [32]:

$$\frac{\partial f}{\partial t} + v \frac{\partial f}{\partial x} + \frac{q_s}{m_s} E \frac{\partial f}{\partial v} = 0, \tag{1}$$

where $E = -\nabla \varphi$ is the electric field, φ is the electric potential, m_s and q_s are the species mass and charge. For an initial phase-space distribution $f_0(\tilde{x}, \tilde{v})$, the distribution at any later time is given by

$$f(x, v, t) = f_0(\tilde{x}, \tilde{v}), \tag{2}$$

where $x(t; \tilde{x}, \tilde{v})$ and $v(t; \tilde{x}, \tilde{v}) = \partial x(t; \tilde{x}, \tilde{v})/\partial t$ are the macro-particle trajectories with initial conditions \tilde{x} and \tilde{v} : $x(0; \tilde{x}, \tilde{v}) = \tilde{x}$ and $v(0; \tilde{x}, \tilde{v}) = \tilde{v}$. The particle trajectories correspond to characteristics of the Vlasov equation and (2) is simply the statement that the distribution function is constant on the characteristics. Vlasov dynamics can be obtained from the Lagrangian [21, 33, 34]

$$L = \frac{m_s}{2} \int d\tilde{x} \, d\tilde{v} \, f_0(\tilde{x}, \tilde{v}) \left[\frac{\partial x(t; \tilde{x}, \tilde{v})}{\partial t} \right]^2 - q_s \int d\tilde{x} \, d\tilde{v} \, f_0(\tilde{x}, \tilde{v}) \, \varphi \left(x(t; \tilde{x}, \tilde{v}), t \right) + \frac{1}{8\pi} \int dx \, \left[\nabla \varphi(x) \right]^2, \quad (3)$$

where $x(t; \tilde{x}, \tilde{v})$ and $\varphi(x)$ are to be varied independently. (Here we consider a single-species plasma but the extension to multiple species is obvious.) In the usual way,

demanding the action be stationary with respect to variations of the dynamical variables leads to the equations of motion. Variation with respect to particle positions gives

$$m_s \ddot{x} = -q_s \nabla \varphi \,, \tag{4}$$

while variation with respect to the potential gives

$$\nabla^2 \varphi = -4\pi \, q_s \int \!\! dv \, f(x, v, t) \equiv -4\pi \rho(x). \tag{5}$$

We have used [33]

$$d\tilde{x}\,d\tilde{v}f_0(\tilde{x},\tilde{v}) = dx\,dvf(x,v,t) \tag{6}$$

in (5) and we have assumed either periodic boundary conditions or an infinite system to allow surface terms to be dropped. Note that (6) is a statement of particle number conservation and is equivalent to Gardner's restacking theorem [35].

The basic idea of Lagrangian macro-particle methods lies in the representation of the full distribution function f(x, v, t) as a sum of moving spatial volumes, $f_{\alpha}(x, v, t)$, called macro-particles:

$$f(x, v, t) = \sum_{\alpha} f_{\alpha}(x, v, t)$$

$$= \sum_{\alpha} w_{\alpha} S[x - \xi_{\alpha}(t)] \delta[v - \dot{\xi}_{\alpha}(t)]. \tag{7}$$

The choice of a delta function in velocity space is not essential but avoids the necessity to track stretching phase space volumes, which is why we adhere to it. In Eq. (7), w_{α} are constant weights and the function S is the fixed spatial extent of the computational particle (hereafter we use the terms particle, computational particle, and macro-particle interchangeably unless otherwise specified), S normalized as

$$\int dx \, S[x - \xi_{\alpha}(t)] = 1. \tag{8}$$

An additional simplification is made by assuming that all particles have the same shape. We note that the representation (7) is general and independent of whether both electric and magnetic fields are present in the system, *i.e.*, it is valid for the general Vlasov–Maxwell system. For clarity of the presentation, in this paper we consider only electrostatic, non-relativistic models. Electromagnetic and relativistic models can be derived similarly to this presentation and will be presented in a future publication. We view (7) as a particular reduction of the particle distribution function. Appendix B gives another example of a reduction of f(x, v, t).

Substituting our form of the distribution function, (7), into the Lagrangian and again using (6), we obtain a reduced Lagrangian

$$L = \frac{m_s}{2} \sum_{\alpha=1}^{N_p} w_\alpha \, \dot{\xi}_\alpha^2 - q_s \sum_{\alpha=1}^{N_p} w_\alpha \int dx \, S(x - \xi_\alpha) \, \varphi(x) + \frac{1}{8\pi} \int dx \, (\nabla \varphi)^2$$

$$= L_{\text{kin}} + L_{\text{int}} + L_{\text{field}} \,, \tag{9}$$

where

$$L_{\rm kin} = \frac{m_s}{2} \sum_{\alpha=1}^{N_p} w_\alpha \, \dot{\xi}_\alpha^2,\tag{10}$$

$$L_{\rm int} = \int dx \, S(x - \xi_{\alpha}) \, \varphi(x) \,, \tag{11}$$

$$L_{\text{field}} = \frac{1}{8\pi} \int dx \, \left(\nabla \varphi\right)^2. \tag{12}$$

Although we have replaced a continuum of particles with labels \tilde{x} and \tilde{v} by N_p macroparticles, we still have an infinite degree-of-freedom system due to the presence of the continuous field φ . The equations of motion are obtained from (9) by considering variations of the particle position and of the potential. For the particles, the usual Euler–Lagrange equation

$$\frac{d}{dt}\frac{\partial \mathbf{L}}{\partial \dot{\xi}_{\alpha}} - \frac{\partial \mathbf{L}}{\partial \xi_{\alpha}} = 0, \tag{13}$$

gives

$$\ddot{\xi}_{\alpha} = -\frac{q_s}{m_s} \int dx \, \frac{\partial S}{\partial \xi_{\alpha}} \varphi(x) = -\frac{q_s}{m_s} \int dx \, S[x - \xi_{\alpha}(t)] \nabla \varphi \,. \tag{14}$$

Since the potential is a field, the Euler-Lagrange equation for the potential is

$$\frac{\delta \mathcal{L}}{\delta \varphi} = 0,\tag{15}$$

where $\delta/\delta\varphi$ denotes a functional derivative. (For a concise tutorial on variational calculus see Ref. [36].) Then

$$\nabla^2 \varphi = -4\pi \, q_s \sum_{\alpha=1}^{N_p} w_\alpha S[x - \xi_\alpha(t)] \,. \tag{16}$$

Note that the factor q_s/m_s appearing in (14) is the physical charge to mass ratio of the plasma species. It is not necessary to make the ad-hoc assumption that the macroparticle have the same charge to mass ratio as the plasma species, this is a consequence of the phase-space decomposition (7). Furthermore, second form of the force in (14) may clearly be interpreted as the electric field averaged over the particle shape.

The substitution of (7) into (3) is equivalent to a choice of a trial function for f that depends on a number of parameters, which in our case are the particle positions and velocities. The values of these parameters are obtained by solving the equations resulting from the variation (13). Other choices of trial functions may lead to models without particles at all [37, 38].

A significant advantage of the variational formulation is the connection between symmetries and conservation laws as embodied in Noether's theorem [39]. Our introduction of macro-particles through (7) neither results in explicit time-dependence in the Lagrangian nor breaks translational invariance of the Lagrangian, thus we should expect the equations of motion (14) and (16) to exactly conserve both energy and momentum. The total energy of the system is the sum of macro-particle kinetic energy and field

energy,

$$W = \frac{m_s}{2} \sum_{\alpha=1}^{N_p} w_\alpha \, \dot{\xi}_\alpha^2 + \frac{1}{8\pi} \int \! dx \, (\nabla \varphi)^2 \,. \tag{17}$$

Using the equations of motion, it is straightforward to see that W is an invariant:

$$\frac{dW}{dt} = m_s \sum_{\alpha=1}^{N_p} w_\alpha \, \dot{\xi}_\alpha \, \ddot{\xi}_\alpha - \frac{1}{4\pi} \int dx \, \varphi \, \frac{\partial}{\partial t} \, \nabla^2 \varphi$$

$$= -q_s \sum_{\alpha=1}^{N_p} w_\alpha \, \dot{\xi}_\alpha \int dx \, S(x - \xi_\alpha) \nabla \varphi + q_s \int dx \, \varphi \, \frac{\partial}{\partial t} \sum_{\alpha=1}^{N_p} w_\alpha S(x - \xi_\alpha)$$

$$= -q_s \sum_{\alpha=1}^{N_p} w_\alpha \, \dot{\xi}_\alpha \int dx \, S(x - \xi_\alpha) \nabla \varphi - q_s \sum_{\alpha=1}^{N_p} w_\alpha \, \dot{\xi}_\alpha \int dx \, \varphi \, \frac{\partial}{\partial x} S(x - \xi_\alpha)$$

$$= -q_s \sum_{\alpha=1}^{N_p} w_\alpha \, \dot{\xi}_\alpha \int dx \, S(x - \xi_\alpha) \nabla \varphi + q_s \sum_{\alpha=1}^{N_p} w_\alpha \, \dot{\xi}_\alpha \int dx \, S(x - \xi_\alpha) \nabla \varphi$$

$$= 0. \tag{18}$$

The total momentum of the system is simply

$$P = m_s \sum_{n=1}^{N_p} w_\alpha \, \dot{\xi}_\alpha \,, \tag{19}$$

since the electrostatic field carries no momentum (the Poynting vector is zero in the electrostatic approximation). Now

$$\frac{dP}{dt} = -q_s \sum_{\alpha=1}^{N_p} w_\alpha \int dx \, S(x - \xi_\alpha) \nabla \varphi$$

$$= \frac{1}{4\pi} \int dx \, \nabla^2 \varphi \nabla \varphi$$

$$= \frac{1}{8\pi} \int dx \, \nabla (\nabla \varphi)^2$$

$$= 0, \tag{20}$$

where we have used (16).

At this point in our reduction, we have a finite number of macro particles representing the plasma but a continuous field for the potential. Here one must provide some approximate or exact solution of (16), which is then used to integrate the macro-particle equations of motion. One possibility would be to use methods based on the evaluating the Green's function, constructing φ as the superposition of the potentials due to each macro-particle. Even though the macro-particles interact via the mean field, computation of φ using Green's functions scales as $O(N_p^2)$ and it thus limited to relatively small systems. A more computationally advantageous alternative is to introduce a discrete representation for the potential. There are two general approaches: using a spatial grid,

approximating the potential by its value at the grid point, or using a truncated set of (local or global) basis functions and representing the potential by its projection onto the basis.

The interaction term in the Lagrangian, (11), provides both the force in (14) as well as the charge density in (16). Of course, this will continue to be the case when the continuous potential is replaced by a discrete approximation. It will be necessary to approximate $L_{\rm int}$ consistently with the choice of the discrete potential but this single approximation ultimately yields both the force term in the ξ_{α} equation of motion and the charge density in a discrete analogue of Poisson's equation. Thus we are guaranteed that these terms are consistently approximated.

2.1. Discretization using a spatial grid

We assume a fixed spatial grid x_i with $i \in [1, N_g]$ and grid spacing h with φ_i being the numerical approximation to $\varphi(x_i)$. We must now approximate two terms in (9), L_{int} and L_{field} . The interaction term requires knowledge of the φ between the grid-points; so some manner of interpolation is required. Finite elements [40] offer a consistent way to perform such interpolations to any accuracy. Let $\Psi_i(x)$, $i=1,\ldots,N_g$ be finite-element basis of some order. We interpolate φ between the grid points by

$$\varphi(x) = \sum_{i=1}^{N_g} \varphi_i \Psi_i(x) \tag{21}$$

and thus (11) becomes

$$\int dx \, S(x - \xi_{\alpha}) \, \varphi(x) = \sum_{i=1}^{N_g} \varphi_i \int dx \, S(x - \xi_{\alpha}) \Psi_i(x) = \sum_{i=1}^{N_g} \varphi_i \rho_i(\xi_{\alpha}) \,, \tag{22}$$

where

$$\rho_i(\xi_\alpha) = \int dx \, S(x - \xi_\alpha) \Psi_i(x) \tag{23}$$

is the effective (projected) shape of the particle. Note the expression for ρ_i can be computed analytically since the function S is known. If $\Psi_i(x)$ are constructed from Lagrange polynomials, then $\sum_{i=1}^{N_g} \Psi_i(x) = 1$ and

$$\sum_{i=1}^{N_g} \rho_i(\xi_\alpha) = \sum_{i=1}^{N_g} \int dx \, S(x - \xi_\alpha) \Psi_i(x) = \int dx \, S(x - \xi_\alpha) = 1.$$
 (24)

This property means that the total charge deposited on the grid and at any instant of time is constant.

It remains to approximate L_{field} in terms of φ_i . This can be approached in two ways which give roughly equivalent results. We can use (21) to write the integral in (12) as

$$\int dx \ (\nabla \varphi)^2 = \sum_{i,j=1}^{N_g} \varphi_i \varphi_j \int dx \ \frac{d\Psi_i(x)}{dx} \ \frac{d\Psi_j(x)}{dx} \ . \tag{25}$$

Defining

$$-hK_{ij} = \int dx \, \frac{d\Psi_i(x)}{dx} \, \frac{d\Psi_j(x)}{dx} \,, \tag{26}$$

we have

$$\int dx \left(\nabla \varphi\right)^2 = -h \sum_{i,j=1}^{N_g} \varphi_i \varphi_j K_{ij}. \tag{27}$$

Alternatively, after integrating by parts in L_{field}, we can approximate the integral as

$$\int dx \ (\nabla \varphi)^2 = -\int dx \ \varphi(x) \nabla^2 \varphi(x) \approx -h \sum_{i=1}^{N_g} \left. \varphi_i \frac{d^2 \varphi}{dx^2} \right|_{x_i}. \tag{28}$$

While this appears to simply be using the trapezoidal rule to evaluate the integrand, with either periodic boundary conditions or an infinite domain, this approximation has spectral accuracy, that is, all modes supported by the grid are integrated exactly. We complete the approximation by choosing a finite-difference representation for the second derivative. Regardless of details of the finite-difference approximation, it can always be expressed as

$$\left. \frac{d^2 \varphi}{dx^2} \right|_{x_i} = \sum_{j=1}^{N_g} \widetilde{K}_{ij} \varphi_j + O(h^a), \tag{29}$$

for some integer a. Thus we have

$$\int dx \ (\nabla \varphi)^2 \approx -h \sum_{i,j=1}^{N_g} \varphi_i \widetilde{K}_{ij} \varphi_j \,, \tag{30}$$

which has the same form as (27). Notice that while K_{ij} is always symmetric [cf. (26)], this need not be true for \widetilde{K}_{ij} .

We now arrive at the finite degree-of-freedom Lagrangian

$$L = \frac{m_s}{2} \sum_{\alpha=1}^{N_p} w_\alpha \, \dot{\xi}_\alpha^2 - q_s \sum_{\alpha=1}^{N_p} \sum_{i=1}^{N_g} w_\alpha \rho_i(\xi_\alpha) \, \varphi_i - \frac{h}{8\pi} \sum_{i,j=1}^{N_g} \varphi_i \mathcal{K}_{ij} \varphi_j, \tag{31}$$

where we take either $\mathcal{K}_{ij} = K_{ij}$ or $\mathcal{K}_{ij} = \widetilde{K}_{ij}$. The dynamical equations are obtained by demanding that the action be stationary with respect to variations in both ξ_{α} and φ_{i} . Taking these variations yields

$$\ddot{\xi}_{\alpha} = -\frac{q_s}{m_s} \sum_{i=1}^{N_g} \frac{\partial \rho_i(\xi_{\alpha})}{\partial \xi_{\alpha}} \varphi_i \tag{32}$$

and

$$\sum_{j=1}^{N_g} \mathcal{K}_{ij} \varphi_j = -4\pi \frac{q_s}{h} \sum_{\alpha=1}^{N_p} w_\alpha \, \rho_i(\xi_\alpha) \,. \tag{33}$$

The reason we choose to integrate by parts in (30) is now clear: by dong so, we are able to directly specify the difference method for the second derivative that appears in Poisson's equation, (33).

Discretizing $\varphi(x)$ in (17) in the same manner as in the Lagrangian, we have

$$W_L = \frac{m_s}{2} \sum_{\alpha=1}^{N_p} w_\alpha \, \dot{\xi}_\alpha^2 - \frac{h}{8\pi} \sum_{i,j=1}^{N_g} \varphi_i \mathcal{K}_{ij} \varphi_j. \tag{34}$$

Using the equations of motion, we find

$$\frac{dW_L}{dt} = m_s \sum_{\alpha=1}^{N_p} w_\alpha \dot{\xi}_\alpha \ddot{\xi}_\alpha - \frac{h}{4\pi} \sum_{i,j=1}^{N_g} \varphi_i \, \mathcal{K}_{ij} \frac{d\varphi_j}{dt}$$

$$= -q_s \sum_{\alpha=1}^{N_p} \sum_{i=1}^{N_g} w_\alpha \dot{\xi}_\alpha \, \varphi_i \, \frac{\partial \rho_i}{\partial \xi_\alpha} + q_s \sum_{i=1}^{N_g} \varphi_i \sum_{\alpha=1}^{N_p} w_\alpha \frac{d\rho_i(\xi_\alpha)}{dt}$$

$$= -q_s \sum_{\alpha=1}^{N_p} \sum_{i=1}^{N_g} w_\alpha \, \varphi_i \, \frac{\partial \rho_i}{\partial \xi_\alpha} \dot{\xi}_\alpha + q_s \sum_{i=1}^{N_g} \sum_{\alpha=1}^{N_p} w_\alpha \, \varphi_i \, \frac{\partial \rho_i}{\partial \xi_\alpha} \dot{\xi}_\alpha$$

$$= 0. \tag{35}$$

Introducing a spatial grid does not affect energy conservation. This is expected since the spatial discretization of φ does not introduce explicit time-dependence into the Lagrangian. An immediate advantage of the variational approach is that models derived in this way are automatically free of grid heating. A side effect of introducing a spatial grid is that it breaks the translation invariance of L and consequently total momentum is no longer exactly conserved; see section 2.2 for a more complete discussion.

We conclude this section by providing a concrete example of this procedure to derive a model that is second-order accurate in h. For simplicity, we consider the case of a charge-neutral electron plasma with an immobile ionic background and a spatially periodic domain. Since this system has no ion dynamics, we can forgo summing over species and simply introduce the ion density into the Lagrangian

$$L = \frac{m_e}{2} \sum_{\alpha=1}^{N_p} w_\alpha \dot{\xi}_\alpha^2 - q_e \sum_{\alpha=1}^{N_p} \sum_{i=1}^{N_g} w_\alpha \rho_i(\xi_\alpha) \varphi_i - \sum_{i=1}^{N_g} \rho_i^{\text{(IoN)}} \varphi_i - \frac{h}{8\pi} \sum_{i,j=1}^{N_g} \varphi_i \mathcal{K}_{ij} \varphi_j, \qquad (36)$$

where

$$\rho_i^{\text{(Ion)}} = q_{\text{I}} \int dx \, n^{\text{(Ion)}}(x) \Psi_i(x), \tag{37}$$

with $n^{\text{\tiny{(ION)}}}(x)$ being the given ion density. Linear finite elements yield second order accuracy interpolation [40] (see Figure 1):

$$\Psi_i^{(1)}(x) = \begin{cases} 1 - \frac{|x - x_i|}{h} & x_{i-1} \le x \le x_{i+1}, \\ 0 & \text{otherwise.} \end{cases}$$
 (38)

To determine ρ_i we need to specify S(x). Regardless of the choice of S, the accuracy of the interpolation will be second order due to our basis choice. The choice of S affects

the quality of our approximation through the extent to which (7) is a good ansatz but has no influence on the formal order of the model. Arguably the simplest choice for S is a top-hat cell-wide function:

$$S(x - \xi_{\alpha}) = \begin{cases} \frac{1}{h} & |x - \xi_{\alpha}| \le \frac{1}{2}h, \\ 0 & \text{otherwise.} \end{cases}$$
 (39)

While we have chosen S to be exactly one grid-cell wide, this is by no means essential. The choice of support of S is completely independent of the grid spacing; the particular choice in (39), allows us to make connection with the usual PIC particle shapes (see Figure A.9 and Table A.1).

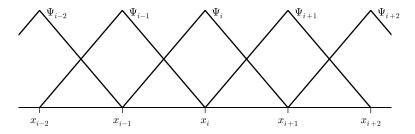


Figure 1: Linear finite element basis functions. The basis functions Ψ_i are identified with the grid-point at which it takes on the value 1; e.g., Ψ_i is the tent function with support $[x_{i-1}, x_{i+1}]$.

We now use (23) to determine the grid charge deposition. With this S, for any ξ_{α} , there are only three values of i for which $\rho_i(\xi_{\alpha}) \neq 0$. Take x_k to be the grid point nearest ξ_{α} and let $\Delta = (\xi_{\alpha} - x_k)/h$. Clearly $|\Delta| \leq 1/2$. It is straightforward to evaluate (23) to obtain

$$\rho_{k-1} = \frac{1}{2} \left(\Delta - \frac{1}{2} \right)^2,
\rho_k = \frac{3}{4} - \Delta^2,
\rho_{k+1} = \frac{1}{2} \left(\Delta + \frac{1}{2} \right)^2.$$
(40)

This is equivalent to the charge deposition obtained from the usual PIC quadratic particle shape [18]. It is possible to recover all of the usual smooth particle shapes. For example, taking

$$S(x - \xi_{\alpha}) = \frac{1}{h} \begin{cases} \frac{3}{4} - (x - \xi_{\alpha})^{2} & |x - \xi_{\alpha}| \leq \frac{1}{2}h, \\ \frac{1}{2} \left(\frac{3}{2} - |x - \xi_{\alpha}|\right)^{2} & \frac{1}{2}h < |x - \xi_{\alpha}| \leq \frac{3}{2}h, \\ 0 & \text{otherwise,} \end{cases}$$
(41)

we obtain

$$\rho_{k-2} = \frac{1}{24} \left(\Delta - \frac{1}{2} \right)^4$$

$$\rho_{k-1} = \frac{19}{96} - \frac{11}{24} \Delta + \frac{1}{4} \Delta^2 + \frac{1}{6} \Delta^3 - \frac{1}{6} \Delta^4$$

$$\rho_k = \frac{115}{192} - \frac{5}{8} \Delta^2 + \frac{1}{4} \Delta^4$$

$$\rho_{k+1} = \frac{19}{96} + \frac{11}{24} \Delta + \frac{1}{4} \Delta^2 - \frac{1}{6} \Delta^3 - \frac{1}{6} \Delta^4$$

$$\rho_{k+2} = \frac{1}{24} \left(\Delta + \frac{1}{2} \right)^4$$
(42)

which is equivalent to the usual quartic charge deposition rule. We take up the matter of particle shapes in some detail in Appendix A.

All that remains is to approximate (12) to second-order accuracy. Evaluating (26) for our linear basis, $\Psi_i^{(1)}$ is straightforward. For any i, we can see that $\Psi_i^{(1)\prime}(x)$ has a non-zero overlap with $\Psi_i^{(1)\prime}(x)$ only for $j=i\pm 1$ and thus we have

$$K_{ij} = \begin{cases} -\frac{2}{h^2} & j = i, \\ \frac{1}{h^2} & j = i \pm 1. \end{cases}$$
(43)

Alternatively, we can use finite difference approximations and evaluate (12) using (30). Since we are considering a periodic domain, it is reasonable to choose a central difference approximation

$$\frac{d^{2}\varphi}{dx^{2}}\bigg|_{x_{i}} = \frac{\varphi_{i+1} - 2\,\varphi_{i} + \varphi_{i-1}}{h^{2}} + O(h^{2}) \tag{44}$$

which gives

$$\widetilde{K}_{ij} = K_{ij} \,. \tag{45}$$

Linear finite-elements give the same approximation to (12) as taking second-order central differences. This is essentially a coincidence; higher-order finite element bases (quadratic, cubic, etc.) do not yield expressions for K_{ij} that can be equated to conventional differencing schemes. Nothing, other than the symmetry of the problem, forces us to choose central differences; any second-order approximation would suffice. Note, using an expression for K_{ij} that is accurate beyond second-order will not increase the overall spatial order of the method unless a corresponding more accurate interpolation scheme is used to evaluate (23).

The macro-particle equation of motion, which is not alerted by the specifics of the spatial discretization, remains as in (32). If we assume a uniform ion background, $n_0^{\text{(IoN)}}$, then

$$\rho_i^{\text{(Ion)}} = q_i \, n_0^{\text{(Ion)}} \int \! dx \, \Psi_i^{\text{(1)}}(x) = q_i \, n_0^{\text{(Ion)}} \, h \tag{46}$$

For completeness we restate Poisson's equation including the ionic background and our approximation for \mathcal{K}_{ij}

$$\frac{1}{h^2} \left(\varphi_{i+1} - 2\varphi_i + \varphi_{i+1} \right) = -4\pi \frac{q_s}{h} \sum_{\alpha=1}^{N_p} w_\alpha \, \rho_i(\xi_\alpha) - 4\pi \, q_1 \, n_0^{\text{\tiny{(ION)}}}. \tag{47}$$

2.2. Discretization using a truncated basis and the question of momentum conservation

In the previous section the interaction and field parts of the Lagrangian (9) were reduced from an infinite to a finite degree of freedom quantities by discretizing on a grid. We noted that the introduction of a spatial grid breaks the translational invariance of L, which leads to loss of momentum conservation in the reduced system. In this section we consider a reduction using a truncated global basis and investigate the question of momentum conservation in this case. We show that replacing the continuous potential by a finite collection of projections onto a truncated basis can result in a discrete system that retains translation invariance. (Of course, if the basis is not truncated, which is not useful from a computational perspective, then we would expect translation invariance to be maintained for any complete basis.)

Let $\Phi_m(x)$, $m=1,\ldots,M$ be the first M elements of an orthonormal basis. We approximate the potential as

$$\varphi \approx \sum_{m} \varphi_m \, \Phi_m(x), \tag{48}$$

where

$$\varphi_m = \int \! dx \, \Phi_m^{\dagger}(x) \, \varphi(x) \tag{49}$$

and $\Phi_m^{\dagger}(x)$ is the dual to $\Phi_m(x)$ satisfying

$$\int dx \,\Phi_m(x) \,\Phi_n^{\dagger}(x) = \delta_{mn},\tag{50}$$

for m, n = 1, ..., M. The accuracy of this approximation will depend on the number of elements kept and the convergence properties of the basis. For a truncated system to possess translation invariance requires that the basis have certain properties. These properties are made evident by shifting the origin by an amount δx while leaving the physical system unchanged and requiring this transformation to be a symmetry of L [39]. The kinetic term, $L_{\rm kin}$, is obviously translation invariant under such a shift since δx is time independent. Consider $L_{\rm int}$. Let x' be the new coordinate, with $x = x' + \delta x$. The particle coordinates and potential relative to x' are

$$\tilde{\xi}_{\alpha} = \xi_{\alpha} - \delta x,
\tilde{\varphi}(x') = \varphi(x' + \delta x).$$
(51)

The symmetry condition is then

$$L_{int}[\varphi, \xi_{\alpha}] = L_{int}[\widetilde{\varphi}, \widetilde{\xi}_{\alpha}]. \tag{52}$$

Introducing our basis expansion into Lint and suppressing prime symbols, we have

$$L_{\text{int}}[\widetilde{\varphi}, \widetilde{\xi}_{\alpha}] = -q_s \sum_{\alpha=1}^{N_p} \sum_{m} w_{\alpha} \, \widetilde{\varphi}_{m} \int dx \, S(x - \widetilde{\xi}_{\alpha}) \Phi_{m}(x)$$

$$= -q_s \sum_{\alpha=1}^{N_p} \sum_{m} w_{\alpha} \, \widetilde{\varphi}_{m} \int dx \, S(x - \xi_{\alpha} + \delta x) \Phi_{m}(x)$$

$$= -q_s \sum_{\alpha=1}^{N_p} \sum_{m} w_{\alpha} \, \widetilde{\varphi}_{m} \int dx \, S(x - \xi_{\alpha}) \Phi_{m}(x - \delta x)$$
(53)

and

$$\widetilde{\varphi}_m = \int \!\! dx \, \Phi_m^{\dagger}(x) \, \widetilde{\varphi}(x) = \int \!\! dx \, \Phi_m^{\dagger}(x) \, \varphi(x + \delta x) = \int \!\! dx \, \Phi_m^{\dagger}(x - \delta x) \, \varphi(x) \,. \tag{54}$$

Combining these expressions and expanding to lowest order in δx , we have

$$\operatorname{L}_{\operatorname{int}}[\widetilde{\varphi},\widetilde{\xi}_{\alpha}] = -q_{s} \sum_{\alpha=1}^{N_{p}} \sum_{m} w_{\alpha} \left\{ \varphi_{m} \int dx \, S(x - \xi_{\alpha}) \Phi_{m}(x) \right. \\
\left. - \delta x \left[\int dx \, \varphi(x) \, \frac{d\Phi_{m}^{\dagger}(x)}{dx} \int dx \, S(x - \xi_{\alpha}) \Phi_{m}(x) \right. \\
\left. + \int dx \, \varphi(x) \Phi_{m}^{\dagger}(x) \int dx \, S(x - \xi_{\alpha}) \, \frac{d\Phi_{m}(x)}{dx} \right] \right\} \\
= \operatorname{L}_{\operatorname{int}}[\varphi, \xi_{\alpha}] + \delta x \, q_{s} \sum_{\alpha=1}^{N_{p}} \sum_{m} w_{\alpha} \left[\int dx \, \varphi(x) \, \frac{d\Phi_{m}^{\dagger}(x)}{dx} \int dx \, S(x - \xi_{\alpha}) \Phi_{m}(x) \right. \\
\left. + \int dx \, \varphi(x) \Phi_{m}^{\dagger}(x) \int dx \, S(x - \xi_{\alpha}) \, \frac{d\Phi_{m}(x)}{dx} \right]. \quad (55)$$

Our symmetry condition requires that the term multiplying δx in (55) vanish. For the symmetry to exist independent of the particle shape S and the details of the potential, this term must vanish for each m. We are led to the condition

$$\frac{d\Phi_m(x)}{dx} = \pm \alpha(m) \,\Phi_m(x) \quad \text{and} \quad \frac{d\Phi_m^{\dagger}(x)}{dx} = \mp \alpha(m) \Phi_m^{\dagger}(x). \tag{56}$$

On a finite domain with periodic boundary conditions this condition is satisfied by the discrete Fourier basis; we are not aware of any other discrete basis that fulfills (56) on either a finite or infinite domain. Using the discrete Fourier basis, it is straightforward to show that $L_{\rm field}$ is also translation invariant.

We now specialize our discussion to the case of a truncated Fourier basis. Let

$$\Phi_k(x) = e^{ikx}
\Phi_k^{\dagger}(x) = \frac{1}{L} e^{-ikx}$$
(57)

where $k = 2 m \pi/L$, $m = 0, \pm 1, \dots, \pm M$ and L is the domain size. With this basis, the interaction term becomes

$$L_{\text{int}} = -q_s \sum_{\alpha=1}^{N_p} \sum_{k} w_{\alpha} \varphi_k \int_0^L dx \, S(x - \xi_{\alpha}) \Phi_k(x)$$

$$= -q_s L \sum_{\alpha=1}^{N_p} \sum_{k} w_{\alpha} \varphi_k \left[\int_0^L dx \, S(x - \xi_{\alpha}) \Phi_k^{\dagger}(x) \right]^*$$

$$= -q_s L \sum_{\alpha=1}^{N_p} \sum_{k} w_{\alpha} \varphi_k \, \rho_k^*(\xi_{\alpha}) \,, \tag{58}$$

where

$$\rho_k(\xi_\alpha) = \int_0^L dx \, S(x - \xi_\alpha) \, \Phi_k^{\dagger}(x), \tag{59}$$

and

$$\varphi_k = \int_0^L dx \, \varphi(x) \, \Phi_k^{\dagger}(x), \tag{60}$$

and we have used the relation $\Phi_k(x)/L = [\Phi_k^{\dagger}(x)]^*$. We also need to evaluate (12):

$$L_{\text{field}} = \frac{1}{8\pi} \sum_{k,k'} \varphi_k \, \varphi_{k'} \int_0^L dx \, \frac{d\Phi_k(x)}{dx} \, \frac{d\Phi_{k'}(x)}{dx}$$

$$= -\frac{1}{8\pi} \sum_{k,k'} k \, k' \varphi_k \, \varphi_{k'} \int_0^L dx \, \Phi_k(x) \Phi_{k'}(x)$$

$$= -\frac{L}{8\pi} \sum_{k,k'} k \, k' \varphi_k \, \varphi_{k'} \int_0^L dx \, \Phi_k(x) \left[\Phi_{k'}^{\dagger}(x)\right]^*$$

$$= -\frac{L}{8\pi} \sum_{k,k'} k \, k' \varphi_k \, \varphi_{k'} \int_0^L dx \, \Phi_k(x) \Phi_{-k'}^{\dagger}(x)$$

$$= \frac{L}{8\pi} \sum_{k,k'} k \, k' \varphi_k \, \varphi_{-k} = \frac{L}{4\pi} \sum_{k,k'} k^2 \varphi_k \, \varphi_k^*,$$
(61)

where, since φ is real, $\varphi_{-k} = \varphi_k^*$. Finally we arrive at the discrete form of the Lagrangian

$$L = \frac{m_s}{2} \sum_{\alpha=1}^{N_p} w_{\alpha} \, \dot{\xi}_{\alpha}^2 - q_s \, L \sum_{\alpha=1}^{N_p} \sum_{k} w_{\alpha} \, \varphi_k \, \rho_k^*(\xi_{\alpha}) + \frac{L}{4\pi} \sum_{k>0} k^2 \varphi_k \, \varphi_k^* \,. \tag{62}$$

To obtain the equations of motion, we require the action to be stationary with respect to variations of ξ_{α} and φ_{k} (since φ_{k} and φ_{k}^{*} are not independent, we need only consider variations of φ_{k}). The equation of motion are

$$\ddot{\xi}_{\alpha} = -\frac{q_s L}{m_s} \sum_{k} \frac{\partial \rho_k^*(\xi_{\alpha})}{\partial \xi_{\alpha}} \varphi_k , \qquad (63)$$

and

$$k^2 \varphi_k = 4\pi \, q_s \sum_{\alpha=1}^{N_p} w_\alpha \, \rho_k(\xi_\alpha) \,. \tag{64}$$

Using (59) and (57) it is easy to show

$$\frac{\partial \rho_k(\xi_\alpha)}{\partial \xi_\alpha} = -ik \,\rho_k(\xi_\alpha) \tag{65}$$

allowing us to write the equation of motion as

$$\ddot{\xi}_{\alpha} = -i \frac{q_s L}{m_s} \sum_{k} k \, \rho_k^*(\xi_{\alpha}) \, \varphi_k$$

$$= -i \frac{q_s L}{m_s} \sum_{k>0} k \left[\rho_k^*(\xi_{\alpha}) \, \varphi_k - \rho_k(\xi_{\alpha}) \, \varphi_k^* \right]$$

$$= \frac{q_s L}{m_s} \sum_{k>0} 2k \operatorname{Im} \left[\rho_k^*(\xi_{\alpha}) \, \varphi_k \right] \tag{66}$$

The spatial charge density associated with a single particle is

$$q_s \sum_{k} \rho_k(\xi_\alpha) \, \Phi_k(x) \tag{67}$$

and the corresponding total charge is

$$q_s \sum_{k} \rho_k(\xi_\alpha) \int_0^L dx \, \Phi_k(x) = q_s \sum_{k} \rho_k(\xi_\alpha) \, L \, \delta_{k0}$$

$$= q_s \, L \, \rho_0(\xi_\alpha)$$

$$= q_s \, L \int_0^L dx \, S(x - \xi_\alpha) \, \frac{1}{L}$$

$$= q_s \, . \tag{68}$$

Thus, regardless of the number of modes retained, the charge associated with each particle remains q_s .

The energy of this system is

$$W_{L} = \frac{m_{s}}{2} \sum_{\alpha=1}^{N_{p}} w_{\alpha} \, \dot{\xi}_{\alpha}^{2} + \frac{L}{4\pi} \sum_{k > 0} k^{2} \varphi_{k} \, \varphi_{k}^{*} \,. \tag{69}$$

Using the equations of motion we have

$$\frac{dW_L}{dt} = m_s \sum_{\alpha=1}^{N_p} w_\alpha \, \dot{\xi}_\alpha \, \ddot{\xi}_\alpha + \frac{L}{4\pi} \sum_{k>0} k^2 \, (\dot{\varphi}_k \, \varphi_k^* + \varphi_k \, \dot{\varphi}_k^*)$$

$$= -i \, q_s \, L \sum_{\alpha=1}^{N_p} \sum_{k>0} w_\alpha \, k \, \dot{\xi}_\alpha \, (\rho_k^* \, \varphi_k - \rho_k \, \varphi_k^*) - i \, q_s \, L \sum_{k>0} \sum_{\alpha=1}^{N_p} k \, \dot{\xi}_\alpha \, (\rho_k \varphi_k^* - \rho_k^* \, \varphi_k)$$
16

$$=0, (70)$$

where we have used (64) and (65) to find $\dot{\varphi}_k$. From (19) we have

$$\frac{dP}{dt} = m_s \sum_{\alpha=1}^{N_p} w_\alpha \ddot{\xi}_\alpha$$

$$= -i q_s L \sum_{\alpha=1}^{N_p} \sum_{k>0} w_\alpha k \left[\rho_k^*(\xi_\alpha) \varphi_k - \rho_k(\xi_\alpha) \varphi_k^* \right]$$

$$= -i \frac{L}{4\pi} \sum_{k>0} k^3 \left(\varphi_k^* \varphi_k - \varphi_k \varphi_k^* \right)$$

$$= 0.$$
(71)

Thus the model using a truncated Fourier basis conserves both energy and momentum. This is as expected since the spatial discretization does not introduce time-dependence into the Lagrangian and the basis was specifically constructed to maintain spatial translation invariance.

Consider the same system as in Section 2.1 with S given by (39) where h is an independent parameter. Now (59) becomes

$$\rho_k(\xi_\alpha) = \frac{1}{L} e^{-ik\xi_\alpha} \operatorname{sinc} \frac{1}{2} kh, \qquad (72)$$

where $\operatorname{sinc} x = \sin(x)/x$. If, as before, we take a quasi-neutral plasma with a uniform ion density, then the ions only contribute to Poisson's equation for k = 0. Further, we see that k = 0 does not contribute to $\ddot{\xi}_{\alpha}$, and thus we are free to take $\varphi_0 = 0$. With this form of ρ_k , the potential becomes

$$\varphi_k = \frac{4\pi \, q_s}{k^2 L} \operatorname{sinc} \frac{1}{2} k h \sum_{\alpha=1}^{N_p} w_\alpha \, e^{-ik\xi_\alpha}, \quad k > 0$$
 (73)

and the particle equation of motion becomes

$$\ddot{\xi}_{\alpha} = \frac{q_s}{m_s} \sum_{k>0} (-i \, k) \operatorname{sinc} \frac{1}{2} k h \left[e^{ik\xi_{\alpha}} \, \varphi_k - e^{-ik\xi_{\alpha}} \, \varphi_k^* \right]
= \frac{q_s}{m_s} \sum_{k>0} \operatorname{sinc} \frac{1}{2} k h \left[e^{ik\xi_{\alpha}} E_k + e^{-ik\xi_{\alpha}} \, E_k^* \right]
= \frac{q_s}{m_s} \sum_{k} \operatorname{sinc} \frac{1}{2} k h \, E_k \, e^{ik\xi_{\alpha}}$$
(74)

where $E_k = -i k \varphi_k$. For the complete basis, by the convolution theorem, (74) is identical to (14). While, due to the truncation, the convolution theorem does not apply, we may still interpret the force in (74) as sampling the electric field over the effective spatial extent of the particle.

3. Noncanonical Hamiltonian formulation

It is well known [22–24] that the Vlasov–Maxwell system possesses a Hamiltonian structure in terms of non-canonical field variables. Specializing to the 1-D electrostatic case and treating the electric field E as a dynamical variable, the Vlasov–Maxwell bracket [22, 24] becomes

$$\{F,G\} = \int dx \, dp \, f \left[\frac{\delta F}{\delta f}, \frac{\delta G}{\delta f} \right] + 4\pi q_s \int dx \, dp \, \frac{\partial f}{\partial p} \left(\frac{\delta F}{\delta E} \, \frac{\delta G}{\delta f} - \frac{\delta G}{\delta E} \, \frac{\delta F}{\delta f} \right), \tag{75}$$

where F and G are any functionals of f and E and [a,b] denotes the usual phase-space Poisson bracket:

$$[a,b] = \frac{\partial a}{\partial x} \frac{\partial b}{\partial p} - \frac{\partial a}{\partial x} \frac{\partial b}{\partial p}.$$
 (76)

The Vlasov equation and the equations for the fields are obtained from this bracket and the Hamiltonian

$$H = \frac{1}{2m_s} \int dx \, p^2 \, f + \frac{1}{8\pi} \int dx \, E^2 \tag{77}$$

as

$$\frac{\partial f}{\partial t} = \{f, H\} = -\frac{p}{m_s} \frac{\partial f}{\partial x} - q_s \frac{\partial f}{\partial p} E, \qquad (78)$$

$$\frac{\partial E}{\partial t} = \{E, H\} = -4\pi \int dp \, \frac{p}{m_s} f = -4\pi j. \tag{79}$$

Poisson's equation is considered as an initial condition and is satisfied for all time as a consequence of (79).

We use a reduction of the distribution function, which is identical to (7) but written in terms of momentum:

$$f(x, p, t) = \sum_{\alpha} f_{\alpha}(x, p, t)$$
$$= \sum_{\alpha} w_{\alpha} S[x - \xi_{\alpha}(t)] \delta[p - \pi_{\alpha}(t)]. \tag{80}$$

Consider a single f_{α} . The quantities w_{α} , ξ_{α} , and π_{α} , which denote the macro-particle weight, centroid, and momentum, may be expressed as:

$$w_{\alpha} = \int dx \, dp \, f_{\alpha} \,, \tag{81}$$

$$\xi_{\alpha} = \frac{1}{w_{\alpha}} \int dx \, dp \, x \, f_{\alpha} \,, \tag{82}$$

$$\pi_{\alpha} = \frac{1}{w_{\alpha}} \int dx \, dp \, p \, f_{\alpha} \,. \tag{83}$$

Therefore, they may be thought of as functionals of f_{α} . To an arbitrary functional F[f] there exists a corresponding function $\widetilde{F}(w_{\alpha}, \xi_{\alpha}, \pi_{\alpha})$ such that $\widetilde{F}(w_{\alpha}, \xi_{\alpha}, \pi_{\alpha}) = F[f]$. (Both F and \widetilde{F} can also be functionals of E; for the moment, we are only interested in

their dependence on f). Then a functional derivative of F[f] may be found using the chain rule as

$$\frac{\delta F}{\delta f_{\alpha}} = \frac{\delta w_{\alpha}}{\delta f_{\alpha}} \frac{\partial \widetilde{F}}{w_{\alpha}} + \frac{\delta \xi_{\alpha}}{\delta f_{\alpha}} \frac{\partial \widetilde{F}}{\xi_{\alpha}} + \frac{\delta \pi_{\alpha}}{\delta f_{\alpha}} \frac{\partial \widetilde{F}}{\pi_{\alpha}}.$$
 (84)

Evaluating the functional derivatives of w_{α} , ξ_{α} , and π_{α}

$$\frac{\delta w_{\alpha}}{\delta f_{\alpha}} = 1,$$

$$\frac{\delta \xi_{\alpha}}{\delta f_{\alpha}} = \frac{x - \xi_{\alpha}}{w_{\alpha}},$$

$$\frac{\delta \pi_{\alpha}}{\delta f_{\alpha}} = \frac{p - \pi_{\alpha}}{w_{\alpha}}$$
(85)

we find

$$\frac{\delta F}{\delta f_{\alpha}} = \frac{\partial \widetilde{F}}{\partial w_{\alpha}} + \frac{x - \xi_{\alpha}}{w_{\alpha}} \frac{\partial \widetilde{F}}{\partial \xi_{\alpha}} + \frac{p - \pi_{\alpha}}{w_{\alpha}} \frac{\partial \widetilde{F}}{\partial \pi_{\alpha}}.$$
 (86)

Consider

$$\begin{bmatrix}
\frac{\delta F}{\delta f_{\alpha}}, \frac{\delta G}{\delta f_{\alpha}}
\end{bmatrix} = \begin{bmatrix}
\frac{\partial \widetilde{F}}{\partial w_{\alpha}} + \frac{x - \xi_{\alpha}}{w_{\alpha}} \frac{\partial \widetilde{F}}{\partial \xi_{\alpha}} + \frac{p - \pi_{\alpha}}{w_{\alpha}} \frac{\partial \widetilde{F}}{\partial \pi_{\alpha}}, \frac{\partial \widetilde{G}}{\partial w_{\alpha}} + \frac{x - \xi_{\alpha}}{w_{\alpha}} \frac{\partial \widetilde{G}}{\partial \xi_{\alpha}} + \frac{p - \pi_{\alpha}}{w_{\alpha}} \frac{\partial \widetilde{G}}{\partial \pi_{\alpha}}
\end{bmatrix}
= \frac{\partial \widetilde{F}}{\partial \xi_{\alpha}} \frac{\partial \widetilde{G}}{\partial \pi_{\alpha}} \begin{bmatrix} x - \xi_{\alpha} \\ w_{\alpha} \end{bmatrix} + \frac{\partial \widetilde{F}}{\partial \pi_{\alpha}} \frac{\partial \widetilde{G}}{\partial \xi_{\alpha}} \begin{bmatrix} p - \pi_{\alpha} \\ w_{\alpha} \end{bmatrix} \frac{x - \xi_{\alpha}}{w_{\alpha}} \end{bmatrix}
= \frac{\partial \widetilde{F}}{\partial \xi_{\alpha}} \frac{\partial \widetilde{G}}{\partial \pi_{\alpha}} \begin{bmatrix} x \\ w_{\alpha} \end{bmatrix} + \frac{\partial \widetilde{F}}{\partial \pi_{\alpha}} \frac{\partial \widetilde{G}}{\partial \xi_{\alpha}} \begin{bmatrix} p \\ w_{\alpha} \end{bmatrix} \frac{x}{w_{\alpha}} \end{bmatrix}
= \frac{1}{w_{\alpha}^{2}} \left(\frac{\partial \widetilde{F}}{\partial \xi_{\alpha}} \frac{\partial \widetilde{G}}{\partial \pi_{\alpha}} - \frac{\partial \widetilde{F}}{\partial \pi_{\alpha}} \frac{\partial \widetilde{G}}{\partial \xi_{\alpha}} \right)
= \frac{1}{w_{\alpha}^{2}} \begin{bmatrix} \widetilde{F}, \widetilde{G} \end{bmatrix}_{\varepsilon_{\pi}}$$
(87)

where

$$[a,b]_{\xi\pi} = \frac{\partial a}{\partial \xi_{\alpha}} \frac{\partial b}{\partial \pi_{\alpha}} - \frac{\partial a}{\partial \xi_{\alpha}} \frac{\partial b}{\partial \pi_{\alpha}}.$$
 (88)

The first terms in (75) then become

$$\int dx \, dp \, f_{\alpha} \left[\frac{\delta F}{\delta f_{\alpha}}, \frac{\delta G}{\delta f_{\alpha}} \right] = \int dx \, dp \, f_{\alpha} \frac{1}{w_{\alpha}^{2}} \left[\widetilde{F}, \widetilde{G} \right]_{\xi \pi}$$

$$= \frac{1}{w_{\alpha}^{2}} \left[\widetilde{F}, \widetilde{G} \right]_{\xi \pi} \int dx \, dp \, f_{\alpha}$$

$$= \frac{1}{w_{\alpha}} \left[\widetilde{F}, \widetilde{G} \right]_{\xi \pi}. \tag{89}$$

Now consider

$$\int dx \, dp \, \frac{\partial f_{\alpha}}{\partial p} \, \frac{\delta F}{\delta E} \, \frac{\delta G}{\delta f_{\alpha}} = -\int dx \, dp \, f_{\alpha} \frac{\delta F}{\delta E} \, \frac{\partial}{\partial p} \, \frac{\delta G}{\delta f_{\alpha}}$$

$$= \int dx \, dp \, f_{\alpha} \frac{\delta F}{\delta E} \, \frac{\partial}{\partial p} \left(\frac{\partial \widetilde{G}}{\partial w_{\alpha}} + \frac{x - \xi_{\alpha}}{w_{\alpha}} \, \frac{\partial \widetilde{G}}{\partial \xi_{\alpha}} + \frac{p - \pi_{\alpha}}{w_{\alpha}} \, \frac{\partial \widetilde{G}}{\partial \pi_{\alpha}} \right)$$

$$= \int dx \, dp \, f_{\alpha} \frac{\delta F}{\delta E} \, \frac{1}{w_{\alpha}} \, \frac{\partial \widetilde{G}}{\partial \pi_{\alpha}}$$

$$= \frac{\partial \widetilde{G}}{\partial \pi_{\alpha}} \, \frac{1}{w_{\alpha}} \int dx \, \frac{\delta F}{\delta E} \int dp \, f_{\alpha}$$

$$= \frac{\partial \widetilde{G}}{\partial \pi_{\alpha}} \int dx \, S(x - \xi_{\alpha}) \, \frac{\delta F}{\delta E}, \tag{90}$$

where the first line follows from integration-by-parts and the fact that $\delta F/\delta E$ does not have p dependence since E is a function of x only. Combining (89) and (90) with (75) leads to the bracket:

$$\{F,G\} = \frac{1}{w_{\alpha}} \left[\widetilde{F}, \widetilde{G} \right]_{\xi\pi} + 4\pi q_s \int dx \, S(x - \xi_{\alpha}) \left(\frac{\delta G}{\delta E} \frac{\partial \widetilde{F}}{\partial \pi_{\alpha}} - \frac{\delta F}{\delta E} \frac{\partial \widetilde{G}}{\partial \pi_{\alpha}} \right) \,. \tag{91}$$

We now extend this result to a collection of f_{α} . We treat each f_{α} as a separate species which mandates that the only interaction between the various f_{α} is through the mean field. The bracket is thus just the sum of the (91) over α :

$$\{F,G\} = \sum_{\alpha=1}^{N_p} \frac{1}{w_{\alpha}} \left[\widetilde{F}, \widetilde{G} \right]_{\xi\pi} + 4\pi q_s \sum_{\alpha=1}^{N_p} \int dx \, S(x - \xi_{\alpha}) \left(\frac{\delta G}{\delta E} \frac{\partial \widetilde{F}}{\partial \pi_{\alpha}} - \frac{\delta F}{\delta E} \frac{\partial \widetilde{G}}{\partial \pi_{\alpha}} \right) \,. \tag{92}$$

Under our reduction, the Hamiltonian becomes (hereafter we drop the tilde notation as it should be clear from the above calculation where a functional derivative or a partial derivative is taken)

$$H = \frac{1}{2m_s} \sum_{\alpha=1}^{N_p} w_{\alpha} \,\pi_{\alpha}^2 + \frac{1}{8\pi} \int \! dx \, E^2 \tag{93}$$

and the equations of motion are

$$\dot{\xi}_{\alpha} = \{\xi_{\alpha}, H\} = \frac{\pi_{\alpha}}{m_{s}} \tag{94}$$

$$\dot{\pi}_{\alpha} = \{\pi_{\alpha}, H\} = q_s \int dx \, S(x - \xi_{\alpha}) E(x) \tag{95}$$

$$\frac{\partial E}{\partial t} = \{\pi_{\alpha}, E\} = -4\pi q_s \sum_{\alpha=1}^{N_p} w_{\alpha} \frac{\pi_{\alpha}}{m_s} S(x - \xi_{\alpha})$$

$$= -4\pi q_s \sum_{\alpha=1}^{N_p} w_{\alpha} \dot{\xi}_{\alpha} S(x - \xi_{\alpha}) = -4\pi j. \tag{96}$$

Equations (94) and (95) are easily seen to be equivalent to (14). Comparing the spatial derivative of (96) to the time derivative of (16), we see that (96) and (16) are indeed equivalent. As in the Lagrangian case, the reduction from a continuous phase space distribution function does not break energy or momentum conservation. In the Hamiltonian setting, energy conservation follows from the antisymmetry of the Poisson bracket under $F \leftrightarrow G$ and hence is intrinsic to the theory.

To complete the reduction to a finite degree-of-freedom model, we represent E using a finite, discrete basis, Ψ_k as

$$E(x,t) = \sum_{k} E_i(t)\Psi_i(x), \qquad (97)$$

where

$$E_i(t) = \int \! dx \, E(x, t) M_{ij}^{-1} \Psi_j(x) \tag{98}$$

and

$$M_{ij} = \int dx \ \Psi_i(x) \Psi_j(x) \,. \tag{99}$$

When $\Psi_i(x)$ are a finite element basis, M_{ij} is called the mass matrix. From (98), we have

$$\frac{\delta E_i}{\delta E} = M_{ij}^{-1} \Psi_j(x). \tag{100}$$

Now, the E_i , through (97), provide a complete characterization of E and thus any functional of E can be written as a function of the E_i . Consequently

$$\frac{\delta}{\delta E} = \sum_{i} \frac{\delta E_{i}}{\delta E} \frac{\partial}{\partial E_{i}}$$

$$= \sum_{ij} M_{ij}^{-1} \Psi_{j}(x) \frac{\partial}{\partial E_{i}}.$$
(101)

Using this expression, the bracket becomes

$$\{F,G\} = \sum_{\alpha=1}^{N_p} \frac{1}{w_{\alpha}} \left[F,G\right]_{\xi\pi} + 4\pi q_s \sum_{ij} \sum_{\alpha=1}^{N_p} \left(\frac{\partial G}{\partial E_i} \frac{\partial F}{\partial \pi_{\alpha}} - \frac{\partial F}{\partial E_i} \frac{\partial G}{\partial \pi_{\alpha}}\right) M_{ij}^{-1} \rho_j(\xi_{\alpha}), \quad (102)$$

where $\rho_j(\xi_\alpha)$ is defined by (23). The reduction of the bracket is exact in the sense that given the representation of f and E, [(80) and (97), respectively] the reduced bracket and full bracket, restricted to functionals of the appropriate form, give the same result. Consequently, the reduced bracket inherits the Jacobi identity [41] (and all other properties) from the full bracket.

Using (97) and (99), we can write the Hamiltonian as

$$H = \frac{1}{2m_s} \sum_{\alpha=1}^{N_p} w_\alpha \,\pi_\alpha^2 + \frac{1}{8\pi} \sum_{ij} M_{ij} E_i \,E_j.$$
 (103)

The equations of motion are then

$$\dot{\xi}_{\alpha} = \frac{\pi_{\alpha}}{m_{s}} \tag{104}$$

$$\dot{\pi}_{\alpha} = q_s \sum_{k} E_i \, \rho_i(\xi_{\alpha}) \tag{105}$$

$$\dot{E}_k = -4\pi q_s \sum_{\alpha=1}^{N_p} w_\alpha \frac{\pi_\alpha}{m_s} M_{kj}^{-1} \rho_j(\xi_\alpha) = -4\pi q_s \sum_{\alpha=1}^{N_p} w_\alpha \dot{\xi}_\alpha M_{kj}^{-1} \rho_j(\xi_\alpha) = -4\pi j_k. \quad (106)$$

To make a connection with the model based on finite differences (Sec. 2), note that multiplication by the matrix M is equivalent to performing an integration. For finite elements constructed from Lagrange polynomials one may reduce the mass matrix to a diagonal form (a procedure known as "lumping") while preserving the accuracy of the approximation [42]. If we use linear finite elements on a grid with spacing h, lumping the mass matrix gives

$$M_{ij} \longrightarrow h \, \delta_{ij}.$$
 (107)

4. Examples

In this section we present two examples illustrating some properties of the energy conserving models derived in this paper. We begin with a benchmarking example: the linear growth rate of the instability caused by a small electron beam of density n_b propagating in a neutralizing background plasma of density n_0 (beam-plasma instability). For small beam-to-plasma density ratio, $(n_b/n_0) \ll 1$ [more precisely, the parameter $(n_b/2n_0)^{1/3}$ must be small in this linear theory], the linear growth rate of this instability is given by:

$$\gamma_L = \frac{\sqrt{3}}{2} \left(\frac{n_b}{2n_0}\right)^{1/3} \omega_p. \tag{108}$$

All simulations are in dimensionless variables, where the time is measured in units of inverse plasma frequency, ω_p^{-1} , momentum is measured in units of $m_e c$, potential is measured in units of $m_e c^2/e$, and energy in units of $m_e c^3 n_0/\omega_p$ (assuming 1-D). In the latter notation m_e is the electron mass, e is electron charge. The system is assumed to be periodic and its dimensionless size is 2π . In this way, the numerical growth rate is dimensionless while the physical growth rate is measured in units of ω_p . In Figure 2 we show a simulation using the model of Sec. 2.2, Eqs. (73)-(74). The simulation was initialized by perturbing the beam density (position of beam particles) at the frequency of the first harmonic, and the velocity of the beam was matched to the plasma wave phase velocity, e.g., $v_{\text{beam}} = 1$. (To initialize the second harmonic, k = 2, the beam velocity would have to be set to $v_{\text{beam}} = 1/2$, etc.) The beam-to-plasma density ratio for this simulation is 10^{-4} . There are 300 particles for each growp of particles, i.e., beam electrons, background (plasma) electrons, and plasma ions, as well as 128 Fourier modes. The plasma ions neutralize exactly both the beam and the plasma electrons, which is achieved by an appropriate choice of particle weight (this assures the potential has zero bias). The beam to plasma density ratio was also adjusted by an appropriate choice of beam and background particles weight.

The numerical grow rate of the fundamental harmonic is seen to be $\gamma_L = 0.0313$, which differs by less than 2% from the theoretical value of 0.0319. Better agreement can be achieved for smaller beam-to-plasma density ratios. Also seen from this figure is that the next three harmonics grow sequentially as a result of the non-linearity developing in the

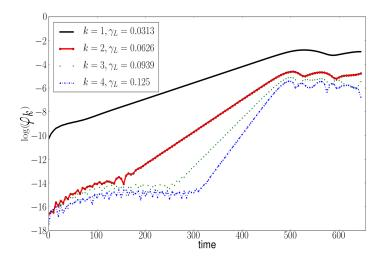


Figure 2: Linear growth and saturation of the first four harmonics with the Fourier truncated model (74) for $n_b/n_0 = 10^{-4}$. The theoretical growth rate [formula (108)] yields $\gamma_L = 0.0319$.

growth of the previous harmonics; i.e., the second harmonic is seeded by the non-linearity of the first harmonic when the quadratic term of the field has grown sufficiently, etc. In this scenario, linear growth rates of higher harmonics are multiples of the growth rate of the first harmonic independent of how well the numerical growth rate agrees with formula (108), as long as a clear linear stage exists; this is indeed the case in Fig. 2. The energy and momentum conserving properties are shown in Fig. 3. The momentum is conserved to machine precision even in the time-discretized model, while energy conservation depends on the time integrator properties and time step Δt . To show the flexibility of the particle algorithm with respect to a choice of a time integration scheme, we chose a symplectic integrator of fourth order accuracy (Position-Extended-Forest-Ruth-Like algorithm by Omelyan et al. [43]); for a choice of time step $\Delta t = 0.01$, energy conservation is virtually perfect, at approximately 10^{-13} of maximum relative error.

Similar results are obtained when the beam-plasma instability simulation is performed with the model (32)–(33), which are shown in Figure 4. The equations of motion were integrated with a second-order Runge-Kutta method with time step $\Delta t = 0.001$. The number of grid points was 2048, the number of particles per cell was 4, and the charge deposition was a cubic spline. The growth rate of the first few harmonics is in excellent agreement with the truncated Fourier series model. (The sections where the linear growth was determined are noted by dots.) Energy conservation for this model is also very good, with relative energy error of less that 0.6% (not shown).

The examples of Figs. 2–4 demonstrate that energy conserving algorithms perform reliably in this benchmarking test and have low noise due to the freedom to choose smooth particle shapes.

Fig. 5 shows the dependence of the k = 1 growth rate of the beam-plasma instability benchmarking problem on the spatial resolution in the grid-based Lagrangian model

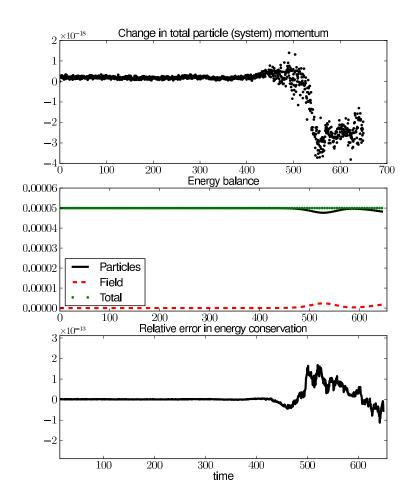


Figure 3: Momentum and energy balance in model (74) for the simulation in Fig. 2.

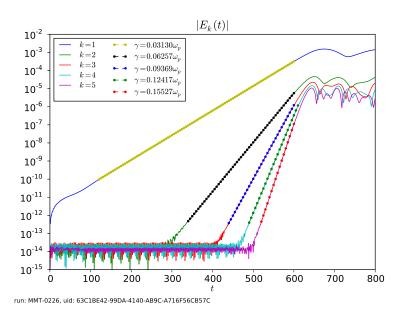


Figure 4: Linear growth and saturation of the first five harmonics of the particle model (32)–(33) for $n_b/n_0 = 10^{-4}$ for the same simulation parameters as in Fig. 2.

(32)–(33). As expected from our derivation, the dependence is second order in the grid spacing, Δx .

The next numerical example demonstrates an important property of these energy conserving algorithms, namely, that energy conservation depends on the properties of the time integrator alone. For the purpose of numerical illustration, we simulate a plasma oscillation for a total time of 400. The equations of motion were integrated with a Runge-Kutta second order scheme. The relative error in the energy at t = 400 is plotted against the size of time step Δt for various particle shapes (see Table A.1), beginning with linear and increasing in differentiability to fourth order, and changing grid resolution. Figures 6 and 7 show the relative error for the two energy conserving algorithms (32)— (33) and (104)–(106). The scaling with time step for all particle shapes is $\sim O(\Delta t^3)$; the exception is only for the potential-based formulation with linear particle shapes; in this case the force on a particle is discontinuous, i.e., has jumps as a particle crosses from one cell to the other. Therefore, for the potential-based formulation linear particles are not recommended. Interestingly, in the case of linear particles in the field-based formulation, this deficiency does not show as strongly and the scaling has the same trend as for smoother particle shapes, Fig. 7. Simulations with the truncated Fourier basis particle model exhibit similar behavior (not shown). Figure 8 shows energy conservation in the (conventional, momentum conserving) PIC algorithm. As expected, the relative energy error in these algorithms depends on both the time step Δt as well as the spatial grid resolution. We also note that for the same particle smoothness and time step, the energy conserving algorithms have a (much) smaller relative energy error as the time step decreases below $\Delta t \lesssim 10^{-2}$; for smaller time step, energy conservation in the PIC

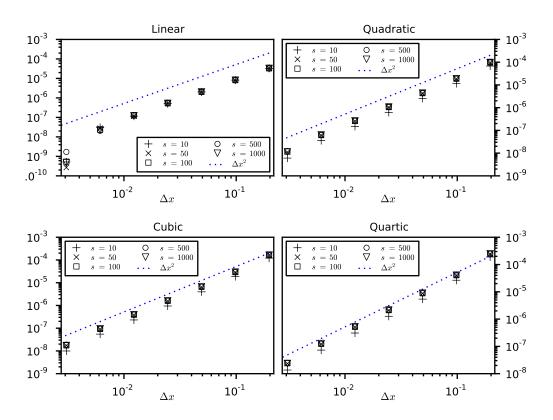


Figure 5: Dependence of the k=1 growth rate on grid size using the Lagrangian derivation method, (32)–(33). Plotted is the difference between the growth rate calculated using a given value of Δx compared to the growth rate computed using high-resolution. As the plot shows, the method is second-order, as expected by our approximation of L. The four panels show the validity of this result for various particle shapes (spline charge deposition rules): linear, quadratic, cubic, quartic.

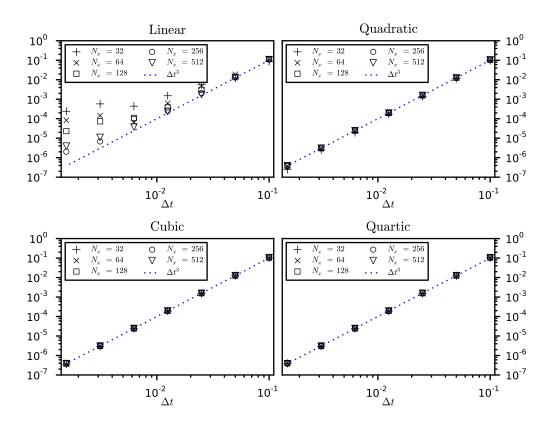


Figure 6: Conservation of energy in potential-based (Lagrangian derivation) particle model (32)–(33). The relative energy error for various spatial resolutions is shown as a dependence on the size of the time step for a second order Runge-Kutta time integrator. The four panels show the validity of this result for various particle shapes (spline charge deposition rules): linear, quadratic, cubic, quartic.

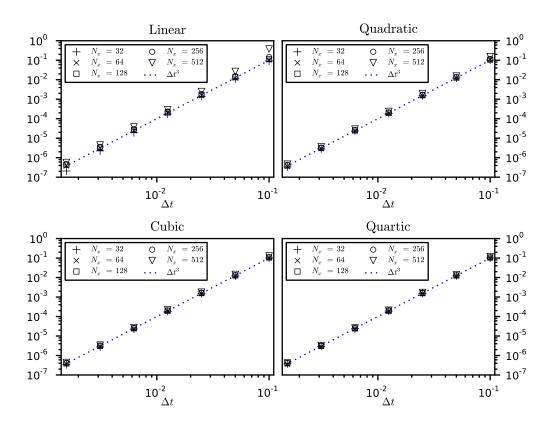


Figure 7: Conservation of energy in field-based (Hamiltonian derivation) particle model (104)–(106). The relative energy error for various spatial resolutions is shown as a dependence on the size of the time step for a second order Runge-Kutta time integrator. The four panels show the validity of this result for various particle shapes (spline charge deposition rules): linear, quadratic, cubic, quartic.

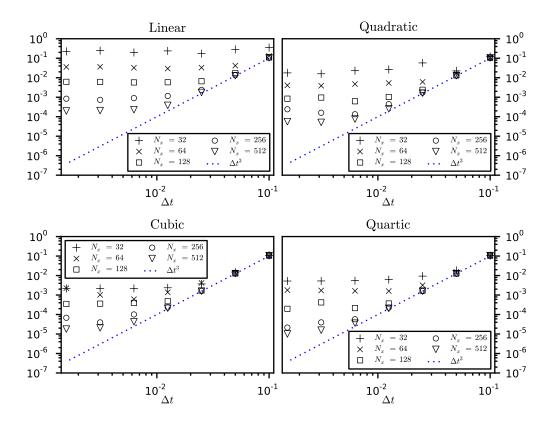


Figure 8: Conservation of energy in a (momentum conserving) PIC algorithm. The relative energy error for various spatial resolutions is shown as a dependence on the size of the time step for a second order Runge-Kutta time integrator. The four panels show this result for various particle shapes (spline charge deposition rules): linear, quadratic, cubic, quartic.

algorithm is limited by the maximum number of grid points being fixed at 512. These examples combined with the example in Fig. 5 demonstrate that our method has overall accuracy of second order in both time and space.

5. Conclusions

We have derived energy-conserving algorithms based on two approaches: Lagrangian in terms of potentials and a Hamiltonian with a non-canonical Poisson bracket in terms of fields. These models are derived without specifying any particular spatial or time discretization scheme, accuracy, or particle shape. Our general method allows the Lagrangianbased derivation to relax a number of restrictions imposed previously. Continuous quantities are reduced by performing either a grid reduction (i.e., finite differences) or truncated bases. When a grid reduction is used, mass matrices do not appear, which decreases computational load and improves the efficiency of memory usage. The important role of the particle shape and its relation to force interpolation is exhibited. A relaxed choice of particle shape helps decrease numerical noise in energy-conserving algorithms. A Hamiltonian derivation is presented here for the first time. The method uses a reduction of both the Hamiltonian and the non-canonical Poisson bracket. Since its formulation is in terms of fields, it avoids solving Poisson's equation. A model conserving both energy and momentum is derived and the conditions that make this possible are described. Its derivation uses the relation between conservation laws and Lagrangian symmetries, thus emphasizing the power of variational principles. Numerical benchmarking confirms the improvements in our algorithms. It is shown that conservation of energy in all particle models derived here only depends on the accuracy of time integration; in comparison, energy conservation in PIC depends on both the grid spacing and time integration accuracy. Generalizations to three spatial dimensions and relativistic electromagnetic plasmas are straightforward and will be presented elsewhere. It is shown how to increase overall accuracy (in space and time) beyond second order.

Acknowledgments

This work was supported in part by the US DoE under contract number DE-FG02-08ER55000 and by the University of Nebraska Atomic, Molecular, Optical, and Plasma Physics Program of Excellence.

Appendix A. Particle Shapes

We present charge-deposition rules $\rho_i(\xi_\alpha)$ for a variety of particle shapes based on (23) where the interpolation uses linear finite-elements; see Table A.1 and Figure A.9. The shapes S_0 , S_1 and S_2 correspond to the usual PIC particle shapes scaled by 1/h. (The standard PIC definition normalizes the particle shape to have area h whereas we normalize our shapes to unity.) This helps to explain the poor energy conservation observed with linear deposition (see Figures 6 and 8); such deposition correspond delta-function macro-particles. As a result, any deposition scheme used should be at least quadratic in ξ_α (i.e., at least C^2). All of these charge deposition rules are second-order accurate; higher-order accuracy is obtained by with a correspondingly higher order

interpolation method, e.g. using quadratic finite-elements would lead to a third order accurate interpolation.

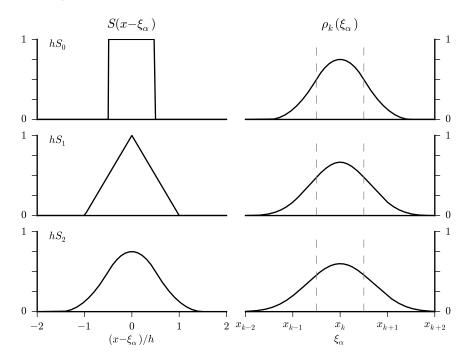


Figure A.9: Particle shapes and corresponding charge deposition. Charge deposition corresponding to various particle shapes $S(x-\xi_{\alpha})$. For a given particle position ξ_{α} , x_k is the nearest grid point. We show the entire range of ξ_{α} for which ρ_k is non-zero so that the effective particle shape is apparent. The range of ξ_{α} for which $|x_k - \xi_{\alpha}| < h/2$ is indicated by the dashed grey lines. See Table A.1 for the definitions of S_n .

As discussed in Section 2 in our formulation, there is no requirement for the particle size to be tied to the grid spacing. To demonstrate this freedom, consider

$$S(x - \xi_{\alpha}) = \frac{1}{h} \begin{cases} 1 - \frac{2}{h} |x - \xi_{\alpha}| & |x - \xi_{\alpha}| \le \frac{1}{2}h, \\ 0 & \text{otherwise.} \end{cases}$$
(A.1)

From Eq. (23), using linear finite elements for interpolation, and with the same definition of Δ as above $[\Delta = (\xi_{\alpha} - x_k)/h]$, we have for $\Delta > 0$

$$\rho_{k-1} = \frac{2}{3} \left(\frac{1}{2} - \Delta \right)^3,$$

$$\rho_k = \frac{5}{6} - 2\Delta^2 + \frac{4}{3}\Delta^3,$$

$$\rho_{k+1} = \frac{1}{12} + \frac{1}{2}\Delta + \Delta^2 - \frac{2}{3}\Delta^3,$$

$$31$$
(A.2)

and for $\Delta < 0$

$$\rho_{k-1} = \frac{1}{12} - \frac{1}{2} \Delta + \Delta^2 + \frac{2}{3} \Delta^3,
\rho_k = \frac{5}{6} - 2 \Delta^2 - \frac{4}{3} \Delta^3,
\rho_{k+1} = \frac{2}{3} \left(\frac{1}{2} + \Delta\right)^3.$$
(A.3)

This particle shape results in a cubic deposition scheme (i.e. the ρ_k are C^3 in ξ_{α}), involving only three grid points (or 2 cells); see Figure A.10. In contrast, the usual PIC cubic deposition involves four grid-points corresponding to a particle three cells in extent. Because of the linear finite elements used, this still produces second order accurate force interpolation.

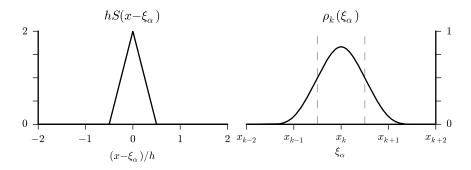


Figure A.10: Charge deposition corresponding to various particle shapes $S(x-\xi_{\alpha})$. For a given particle position ξ_{α} , x_k is the nearest grid point. We show the entire range of ξ_{α} for which ρ_k is non-zero so that the effective particle shape is apparent. The range of ξ_{α} for which $|x_k - \xi_{\alpha}| < h/2$ is indicated by the dashed grey lines. See (A.10) for the definitions of S_n .

Appendix B. A fluid-kinetic hybrid model

Under certain conditions, plasma electrons, plasma ions, or both, may be well approximated by (charged) fluids. Typically in hybrid models, one species is described as a fluid while the other as particles (i.e., kinetically). Here we describe a single species with a fluid–kinetic hybrid and make no assumptions about the inter-mixing of the fluid and kinetic elements. A prototypical system is a low-charge electron beam propagating in a cold, quasi-neutral plasma. Only the beam (i.e. the tail of the distribution) needs to be treated in a fully kinetic manner. The bulk plasma can be represented as a fluid. When the bulk plasma thermal velocity is small compared to both the velocity of the electron beam and the phase velocities of plasma waves arising from the beam-plasma interaction, we may take the fluid to be cold.

It is computationally advantageous to use such splitting when the kinetic population of the plasma is small compared to its fluid-like population. The numerical noise in the hybrid description can be much lower compared to the kinetic description of the entire plasma. In addition, there can be a large computational speedup due to using a

$S(x-\xi_{lpha})$	$ ho_i(\xi_lpha)$
$S_{\delta} = \delta(x - \xi_{\alpha})$	$\begin{split} \frac{\Delta > 0}{\rho_{k-1}} &= 0 \\ \rho_k &= 1 - \Delta \\ \rho_{k+1} &= \Delta \\ \\ \frac{\Delta < 0}{\rho_{k-1}} &= -\Delta \\ \rho_k &= 1 - \Delta \\ \rho_{k+1} &= 0 \end{split}$
$S_0 = \frac{1}{h} \begin{cases} 1 & x - \xi_{\alpha} \le \frac{1}{2}h, \\ 0 & \text{otherwise.} \end{cases}$	$\rho_{k-1} = \frac{1}{2} \left(\Delta - \frac{1}{2} \right)^2$ $\rho_k = \frac{3}{4} - \Delta^2$ $\rho_{k+1} = \frac{1}{2} \left(\Delta + \frac{1}{2} \right)^2$
$S_1 = \frac{1}{h} \begin{cases} 1 - \frac{ x - \xi_{\alpha} }{h} & x - \xi_{\alpha} \le h, \\ 0 & \text{otherwise.} \end{cases}$	$\frac{\Delta > 0}{\rho_{k-2}} = 0$ $\rho_{k-1} = \frac{1}{6} - \frac{1}{2} \Delta + \frac{1}{2} \Delta^2 - \frac{1}{6} \Delta^3$ $\rho_k = \frac{2}{3} - \Delta^2 + \frac{1}{2} \Delta^3$ $\rho_{k+1} = \frac{1}{6} + \frac{1}{2} \Delta + \frac{1}{2} \Delta^2 - \frac{1}{2} \Delta^3$ $\rho_{k+2} = \frac{1}{6} \Delta^3$ $\frac{\Delta < 0}{\rho_{k-2}} = -\frac{1}{6} \Delta^3$ $\rho_{k-1} = \frac{1}{6} - \frac{1}{2} \Delta + \frac{1}{2} \Delta^2 + \frac{1}{2} \Delta^3$ $\rho_k = \frac{2}{3} - \Delta^2 - \frac{1}{2} \Delta^3$ $\rho_{k+1} = \frac{1}{6} + \frac{1}{2} \Delta + \frac{1}{2} \Delta^2 + \frac{1}{6} \Delta^3$ $\rho_{k+2} = 0$
$S_2 = \frac{1}{h} \times \left(\frac{3}{4} - \left(\frac{x - \xi_{\alpha}}{h} \right)^2 x - \xi_{\alpha} \le \frac{1}{2}h, \right)$	$\rho_{k-2} = \frac{1}{24} \left(\Delta - \frac{1}{2} \right)^4$ $\rho_{k-1} = \frac{19}{96} - \frac{11}{24} \Delta + \frac{1}{4} \Delta^2 + \frac{1}{6} \Delta^3 - \frac{1}{6} \Delta^4$ $\rho_k = \frac{115}{192} - \frac{5}{8} \Delta^2 + \frac{1}{4} \Delta^4$
$\begin{cases} \frac{3}{4} - \left(\frac{x - \xi_{\alpha}}{h}\right)^2 & x - \xi_{\alpha} \le \frac{1}{2}h, \\ \frac{1}{2} \left(\frac{3}{2} - \frac{ x - \xi_{\alpha} }{h}\right)^2 & \frac{1}{2}h < x - \xi_{\alpha} \le \frac{3}{2}h, \\ 0 & \text{otherwise.} \end{cases}$	$\rho_{k+1} = \frac{19}{96} + \frac{11}{24} \Delta + \frac{1}{4} \Delta^2 - \frac{1}{6} \Delta^3 - \frac{1}{6} \Delta^4$ $\rho_{k+2} = \frac{1}{24} \left(\Delta + \frac{1}{2} \right)^4$

Table A.1: Charge deposition corresponding to various particle shapes S. For a given particle position ξ_{α} , let k be the nearest grid point and $\Delta = (\xi_{\alpha} - x_k)/h$. All ρ_i other than those listed are identically zero.

fluid description for the larger fraction of the plasma since only time advance of gridded quantities is required.

For concreteness, we assume stationary ions and mobile electrons. The cold electron fluid distribution function is approximated as a delta function in velocity space

$$f(\mathbf{x}, \mathbf{v}, t) = n(\mathbf{x}, t) \, \delta[\mathbf{v} - D_t \, \mathbf{x}(t)], \qquad (B.1)$$

where $n(\mathbf{x}, t)$ is the fluid density, $D_t \mathbf{x}(t)$ is the velocity of a Lagrangian fluid element $(D_t = \partial_t + u_i \partial/\partial \tilde{x}_i)$ being the convectional derivative), and \mathbf{u} is the Eulerian fluid velocity. We express the fluid velocity in terms of the velocity potential Υ and the Clebsch variables α and β as $\mathbf{u} = \nabla \Upsilon + \alpha \nabla \beta$ with $\nabla \times \mathbf{u} = \nabla \alpha \times \nabla \beta$. The kinetic electron distribution is given by expression (7) and the complete distribution function is

$$f(\mathbf{x}, \mathbf{v}, t) = n(\mathbf{x}, t)\delta[\mathbf{v} - D_t \mathbf{x}(t)] + \sum_{\alpha=1}^{N_p} w_{\alpha} S[\mathbf{x} - \xi_{\alpha}(t)] \delta[\mathbf{v} - \dot{\xi}_{\alpha}(t)].$$
(B.2)

The reduction proceeds as before, by substitution of (B.2) into Low's Lagrangian, (3). Since the Lagrangian is linear with respect to the distribution function we can consider separately the fluid and kinetic contributions to f simply adding the resulting Lagrangians. The reduction of the kinetic contribution is identical to Section 2 and the reduced Lagrangian (without the field contribution) is given by

$$L_{P} = \frac{m_{s}}{2} \sum_{\alpha=1}^{N_{p}} w_{\alpha} \dot{\xi}_{\alpha}^{2} - q_{s} \sum_{\alpha=1}^{N_{p}} \sum_{i=1}^{N_{g}} w_{\alpha} \rho_{i}(\xi_{\alpha}) \varphi_{i}.$$
 (B.3)

Below we consider only the fluid and field contributions (9) together. At the end we add the particle, fluid, and field contributions.

Again for simplicity, we specialize to a non-relativistic, electrostatic system. One may formulate the fluid variational principle in Eulerian picture using the fluid density, velocity potential, and the Clebsch variables as independent variables [44]:

$$L_{\rm F} = -m_s \int d^3x \, n \left[\frac{1}{2} \left(\nabla \Upsilon + \alpha \nabla \beta \right)^2 + \dot{\Upsilon} + \alpha \, \dot{\beta} \right] + \frac{1}{8\pi} \int d^3x \, \left(\nabla \varphi \right)^2 - q_s \int d^3x \, n \, \varphi. \tag{B.4}$$

The second (field) term in (B.4) must be included only once in the final Lagrangian of particles and fluid. As a further simplification, we develop the fluid model in one spatial dimension; we also assume that ions form a uniform (immobile) background with density n_0 . In one spatial dimension, $\alpha = \beta = 0$ and the fluid experiences electrostatic force through the electrostatic potential φ . The Lagrangian for this case is

$$L_{\rm F} = -m_s \int \!\! dx \, n \left[\frac{1}{2} \left(\nabla \Upsilon \right)^2 + \dot{\Upsilon} \right] + \frac{1}{8\pi} \int \!\! dx \, \left(\nabla \varphi \right)^2 - q_s \int \!\! dx \, n \, \varphi - q_{\rm i} \, n^{\rm (Ion)} \int \!\! dx \, \varphi \, . \tag{B.5}$$

To proceed with the reduction, we first choose a linear finite element basis and expand all dependent variables. We will see, this approach leads to mass matrices, which need inversion. Then we use grid-based reduction, which eliminates mass matrices altogether, and therefore such numerical model has computational advantage. (Other choices, such as a truncated Fourier basis, may be more appropriate for some applications; nonetheless, the derivation proceeds along similar lines.)

The fluid variables are represented as

$$\begin{split} \Upsilon(x,t) &= \sum_{k} \Upsilon_{k}(t) \, \Psi_{k}^{(1)}(x) \,, \\ n(x,t) &= \sum_{k} n_{k}(t) \, \Psi_{k}^{(1)}(x) \,, \\ \varphi(x,t) &= \sum_{k} \varphi_{k}(t) \, \Psi_{k}^{(1)}(x) \,. \end{split} \tag{B.6}$$

Substitution of (B.6) into the fluid Lagrangian (B.5) gives

$$\mathbf{L}_{F} = -\frac{1}{2} m_{s} \sum_{i,j,k=1}^{N_{g}} F_{ijk} \Upsilon_{i} \Upsilon_{j} n_{k} - m_{s} \sum_{i,j=1}^{N_{g}} M_{ij} \dot{\Upsilon}_{i} n_{j}
- \frac{h}{8\pi} \sum_{i,j=1}^{N_{g}} K_{ij} \varphi_{i} \varphi_{j} - q_{s} \sum_{i,j=1}^{N_{g}} M_{ij} \varphi_{i} n_{j} - q_{I} h n^{\text{(Ion)}} \sum_{i=1}^{N_{g}} \varphi_{i}, \quad (B.7)$$

where h is the grid spacing,

$$F_{ijk} = \int dx \, \frac{d\Psi_i^{(1)}(x)}{dx} \, \frac{d\Psi_j^{(1)}(x)}{dx} \, \Psi_k^{(1)}(x) \,, \tag{B.8}$$

and K_{ij} , and M_{ij} are given by (26) and (99), respectively. (We note that the coefficients F_{ijk} are symmetric in i and j but not symmetric in all three indices.)

This is a finite degree-of-freedom Lagrangian and thus requiring the action to be stationary, leads to the usual Euler-Lagrange equations

$$\frac{d}{dt} \frac{\partial \mathcal{L}_{F}}{\partial \dot{\Upsilon}_{k}} - \frac{\partial \mathcal{L}_{F}}{\partial \Upsilon_{k}} = 0,$$

$$\frac{d}{dt} \frac{\partial \mathcal{L}_{F}}{\partial \dot{\varphi}_{k}} - \frac{\partial \mathcal{L}_{F}}{\partial \varphi_{k}} = 0,$$

$$\frac{d}{dt} \frac{\partial \mathcal{L}_{F}}{\partial \dot{\eta}_{k}} - \frac{\partial \mathcal{L}_{F}}{\partial n_{k}} = 0.$$
(B.9)

The Euler-Lagrange equation for n_l yields the cold fluid momentum equation:

$$-\frac{1}{2} m_s \sum_{i,j=1}^{N_g} F_{ijl} \Upsilon_i \Upsilon_j - \sum_{i=1}^{N_g} M_{il} \dot{\Upsilon}_i - q_s \sum_{i=1}^{N_g} M_{il} \, \varphi_i = 0$$
 (B.10)

or

$$\dot{\Upsilon}_l = -\frac{q_s}{m_s} \varphi_l - \frac{1}{2} \sum_{i,j,k=1}^{N_g} F_{ijk} M_{kl}^{-1} \Upsilon_i \Upsilon_j.$$
(B.11)

The Euler-Lagrange equation for Υ_l gives the fluid continuity equation:

$$-m_s \sum_{i=1}^{N_g} M_{lj} \dot{n}_j + m_s \sum_{j,k=1}^{N_g} F_{ljk} \Upsilon_j n_k = 0$$
 (B.12)

or

$$\dot{n}_i = \sum_{l,j,k=1}^{N_g} M_{il}^{-1} F_{ljk} \Upsilon_j \, n_k. \tag{B.13}$$

Finally, the Euler-Lagrange equation for φ_k gives Poisson's equation (without the particle contribution):

$$\sum_{j=1}^{N_g} K_{ij} \varphi_j = -4\pi \frac{q_s}{h} \sum_{j=1}^{N_g} M_{ij} n_j - 4\pi q_{\rm I} n^{\rm (Ion)}. \tag{B.14}$$

Eqs. (B.11)–(B.14) are a complete set of equation for a fluid description of a plasma. To obtain the hybrid particle-fluid model, these fluid equations must be supplemented by the particle equation of motion and the particle contribution to Poisson's equation:

$$\ddot{\xi}_{\alpha} = -\frac{q_s}{m_s} \sum_{i=1}^{N_g} \frac{\partial \rho_i(\xi_{\alpha})}{\partial \xi_{\alpha}} \varphi_i, \qquad (B.15)$$

$$\sum_{j=1}^{N_g} K_{ij} \varphi_j = -4\pi \frac{q_s}{h} \sum_{\alpha=1}^{N_p} w_{\alpha} \rho_i(\xi_{\alpha}) - 4\pi \frac{q_s}{h} \sum_{j=1}^{N_g} M_{ij} n_j - 4\pi q_I n^{\text{(IoN)}}, \quad (B.16)$$

where $\rho_i(\xi_\alpha)$ is given by (23). The complete set of hybrid fluid-particle equations is given by Eqs. (B.11), (B.13), (B.15), and (B.16). The conserved energy is

$$W_{L} = \frac{1}{2} m_{s} \sum_{\alpha=1}^{N_{p}} w_{\alpha} \dot{\xi}_{\alpha}^{2} - \frac{1}{2} m_{s} \sum_{i,j,k=1}^{N_{g}} F_{ijk} \Upsilon_{i} \Upsilon_{j} n_{k} - \frac{h}{8\pi} \sum_{i,j=1}^{N_{g}} K_{ij} \varphi_{i} \varphi_{j}.$$
(B.17)

We see the appearance of the inverse of the mass matrix in Eqs. (B.11) and (B.13). Having to keep the (dense) inverse of the mass matrix may consume too much computer memory and make computation times longer. Therefore, we show that with the use of the grid-based reduction mass matrices to not appear and no matrix inversion is necessary. The grid-based reduction simply tells us to use a numerical integration rule and finite differences to reduce the integrals of continuous quantities. Thus, all bi-linear combinations of continuous quantities reduce to sums over the grid index. With these rules, the Lagrangian (B.7) becomes

$$\widetilde{\mathbf{L}_{\mathrm{F}}} = -\frac{1}{2} m_{s} \sum_{i,j,k=1}^{N_{g}} \widetilde{F}_{ijk} \Upsilon_{i} \Upsilon_{j} n_{k} - m_{s} h \sum_{i=1}^{N_{g}} \dot{\Upsilon}_{i} n_{i}$$

$$-\frac{h}{8\pi} \sum_{i,j=1}^{N_{g}} \widetilde{K}_{ij} \varphi_{i} \varphi_{j} - q_{s} h \sum_{i=1}^{N_{g}} \varphi_{i} n_{i} - q_{I} h n^{\text{(IoN)}} \sum_{i=1}^{N_{g}} \varphi_{i}, \quad (B.18)$$

with

$$\widetilde{F}_{ijk} = hD_{ij}D_{ik}. (B.19)$$

 \widetilde{K}_{ij} was defined in (29) and the finite differencing operator D_{ij} may be chosen as the second order accurate centered differencing $D_{ij} = (\delta_{i,i+1} - \delta_{i,i-1})/2h$. It is now clear how to obtain the corresponding modified equations of motion: replace M_{ij} by h (and M_{ij}^{-1} by h^{-1}) and use the coefficients (B.19) in place of (B.8). The energy expression (B.17) must also be modified accordingly.

Total momentum for this hybrid model is not conserved due to the use of grid.

References

- [1] R. W. Hockney, Computer experiment of anomalous diffusion, Physics of Fluids 9 (1966) 1826–1835.
- F. H. Harlow, The particle-in-cell computing method for fluid dynamics, Methods in Computational Physics 3 (1964) 319343.
- [3] J. M. Dawson, Particle simulation of plasmas, Rev. Mod. Phys. 55 (1983) 403-447.
- [4] A. Langdon, C. Birdsall, Theory of plasma simulation using finite-size particles, Physics of Fluids 13 (1970) 2115-2122.
- [5] V. Vahedi, M. Surendra, A monte carlo collision model for the particle-in-cell method: applications to argon and oxygen discharges, Computer Physics Communications 87 (1995) 179–198.
- [6] J.-L. Vay, C. G. R. Geddes, E. Cormier-Michel, D. P. Grote, Effects of hyperbolic rotation in Minkowski space on the modeling of plasma accelerators in a Lorentz boosted frame, Physics of Plasmas 18 (2011) 030701.
- [7] C. G. R. Geddes, D. L. Bruhwiler, J. R. Cary, W. B. Mori, J.-L. Vay, S. F. Martins, T. Katsouleas, E. Cormier-Michel, W. M. Fawley, C. Huang, X. Wang, B. Cowan, V. K. Decyk, E. Esarey, R. A. Fonseca, W. Lu, P. Messmer, P. Mullowney, K. Nakamura, K. Paul, G. R. Plateau, C. B. Schroeder, L. O. Silva, C. Toth, F. S. Tsung, M. Tzoufras, T. Antonsen, J. Vieira, W. P. Leemans, Computational studies and optimization of wakefield accelerators, Journal of Physics: Conference Series 125 (2008) 012002.
- [8] J. Faure, Y. Glinec, A. Pukhov, S. Kiselev, S. Gordienko, E. Lefebre, J.-P. Rousseau, F. Burgy, V. Malka, A laser-plasma accelerator producing monoenergetic electron beams, Nature 431 (2004) 541–544.
- [9] L. Yin, B. J. Albright, H. A. Rose, K. J. Bowers, B. Bergen, D. S. Montgomery, J. L. Kline, J. C. Fernandez, Onset and saturation of backward stimulated raman scattering of laser in trapping regime in three spatial dimensions, Physics of Plasmas 16 (2009) 113101.
- [10] D. R. Welch, D. V. Rose, C. Thoma, R. E. Clark, C. B. Mostrom, W. A. Stygar, R. J. Leeper, Kinetic simulations of a deuterium-tritium z pinch with ¿ 10[sup 16] neutron yield, Physics of Plasmas 18 (2011) 056303.
- [11] W. Daughton, H. Karimabadi, Kinetic theory of collisionless tearing at the magnetopause, J. Geophys. Res. 110 (2005) A03217.
- [12] G. Lapenta, J. Brackbill, P. Ricci, Kinetic approach to microscopic-macroscopic coupling in space and laboratory plasmas, Physics of Plasmas 13 (2006) 1–9.
- [13] J. Brackbill, G. Lapenta, Magnetohydrodynamics with implicit plasma simulation, Communications in Computational Physics 4 (2008) 433–456.
- [14] K. Nanbu, Probability theory of electron-molecule, ion-molecule, molecule-molecule, and coulomb collisions for particle modeling of materials processing plasmas and cases, IEEE Transactions on Plasma Science 28 (2000) 971–990.
- [15] A. B. Langdon, Effects of the spatial grid in simulation plasmas, J. Comput. Phys. 6 (1970) 247 267
- [16] H. Okuda, Nonphysical noises and instabilities in plasma simulation due to a spatial grid, Journal of Computational Physics 10 (1972) 475–486.
- [17] H. Lewis, Energy-conserving numerical approximations for Vlasov plasmas, Journal of Computational Physics 6 (1970) 136–141.
- [18] R. W. Hockney, J. W. Eastwood, Computer Simulation Using Particles, Taylor & Francis Group, New York, 1988.

- [19] C. K. Birdsall, A. B. Langdon, Plasma Physics via Computer Simulations, Plasma Physics Series, Institute of Physics Publishing, Bristol, 1991.
- [20] J. Eastwood, The virtual particle electromagnetic particle-mesh method, Computer Physics Communications 64 (1991) 252–266.
- [21] F. Low, A Lagrangian Formulation of the Boltzmann-Vlasov Equation for Plasmas, Proceedings of the Royal Society of London. Series A. Mathematical and Physical Sciences 248 (1958) 282–287.
- [22] P. Morrison, The Maxwell-Vlasov equations as a continuous hamiltonian system, Physics Letters A 80A (1980) 383–386.
- [23] A. Weinstein, P. J. Morrison, Comments on: The Maxwell-Vlasov equations as a continuous Hamiltonian system, Phys. Lett. 80A (1981) 235–236.
- [24] P. J. Morrison, Poisson brackets for fluids and plasmas, AIP Conference Proceedings 88 (1982) 13–46.
- [25] W. W. Lee, H. Qin, Alfvén waves in gyrokinetic plasmas, Physics of Plasmas 10 (2003) 3196–3203.
- [26] Y. Lin, X. Wang, Z. Lin, L. Chen, A gyrokinetic electron and fully kinetic ion plasma simulation model, Plasma Physics and Controlled Fusion 47 (2005) 657.
- [27] J. M. Wendlandt, J. E. Marsden, Mechanical integrators derived from a discrete variational principle, Physica D: Nonlinear Phenomena 106 (1997) 223 246.
- [28] E. G. Evstatiev, W. Horton, P. J. Morrison, Multiwave model for plasma-wave interaction, Physics of Plasmas 10 (2003) 4090–4094.
- [29] E. G. Evstatiev, P. J. Morrison, W. Horton, A relativistic beam-plasma system with electromagnetic waves, Physics of Plasmas 12 (2005) 072108.
- [30] G. Chen, L. Chacón, D. Barnes, An energy- and charge-conserving, implicit, electrostatic particlein-cell algorithm, Journal of Computational Physics 230 (2011) 7018 – 7036.
- [31] S. Markidis, G. Lapenta, The energy conserving particle-in-cell method, Journal of Computational Physics 230 (2011) 7037 – 7052.
- [32] N. A. Krall, A. W. Trivelpiece, Principles of Plasma Physics, McGraw-Hill New York, 1973.
- [33] J. J. Galloway, H. Kim, Lagrangian approach to non-linear wave interactions in a warm plasma, J. Plasma Phys. 6 (1971) 53–72.
- [34] H. Ye, P. J. Morrison, Action principles for the Vlasov equation, Phys. Fluids B 4 (1992) 771–777.
- [35] C. S. Gardner, Bound on the energy available from a plasma, Physics of Fluids 6 (1963) 839–840.
- [36] P. Morrison, Hamiltonian description of the ideal fluid, Reviews of Modern Physics 70 (1998) 467–521.
- [37] H. Lewis, D. Barnes, K. Melendez, The Liouville theorem and acurate plasma simulation, Journal of Computational Physics 69 (1987) 267–282.
- [38] B. A. Shadwick, F. Lee, M. M. Tassi, G. M. Tarkenton, Self-consistent Hamiltonian model of beam transport in a laser-driven plasma accelerator, AIP Conference Proceedings 1299 (2010) 221–226.
- [39] J. V. José, E. J. Saletan, Classical Dynamics: A Contemporary Approach, Cambridge University Press, Cambridge, 1998.
- [40] E. B. Becker, G. F. Carey, J. T. Oden, Finite elements: An introduction, volume 1, Prentice-Hall, Inc., 1981.
- [41] B. A. Shadwick, G. M. Tarkenton, E. Esarey, F. M. Lee, Hamiltonian reductions for modeling relativistic laser-plasma interactions, Commun. Nonlinear Sci. Numer. Sim. 17 (2012) 2153–2160.
- [42] M. S. Jensen, High convergence order with finite elements with lumped mass matrix, International Journal for Numerical Methods in Engineering 39 (1996) 1879–1888.
- [43] I. Omelyan, I. Mryglod, R. Folk, Optimized Forest–Ruth- and Suzuki-like algorithms for integration of motion in many-body systems, Computer Physics Communications 146 (2002) 188–202.
- [44] B. F. de Veubeke, Variational principles in fluid mechanics and finite element applications, in: H. J. Wirtz (Ed.), Progress in Numerical Fluid Dynamics, volume 41 of Lecture Notes in Physics, Springer-Verlag, 1975, pp. 227–259.