# Zener tunneling in the electrical transport of quasi-metallic carbon nanotubes

Gaston Kané, Michele Lazzeri, and Francesco Mauri

IMPMC, Université Pierre et Marie Curie-Paris 6, CNRS, 4 place Jussieu, F-75005 Paris, France

We study theoretically the impact of Zener tunneling on the charge-transport properties of quasimetallic (Qm) carbon nanotubes (characterized by forbidden band gaps of few tens of meV). We also analyze the interplay between Zener tunneling and elastic scattering on defects. To this purpose we use a model based on the master equation for the density matrix, that takes into account the inter-band Zener transitions induced by the electric field (a quantum mechanical effect), the electron-defect scattering and the electron-phonon scattering. In presence of Zener tunnelling the Qm tubes support an electrical current even when the Fermi energy lies in the forbidden band gap. In absence of elastic scattering (in high quality samples), the small size of the band gap of Qm tubes enables Zener tunnelling for realistic values of the the electric field (above  $\sim 1 \text{ V}/\mu\text{m}$ ). The presence of a strong elastic scattering (in low quality samples) further decreases the values of the field required to observe Zener tunnelling. Indeed, for elastic-scattering lengths of the order of 50 nm, Zener tunnelling affects the current/voltage characteristic already in the linear regime. In other words, in quasi-metallic tubes, Zener tunneling is made more visible by defects.

# I. INTRODUCTION

Single-wall carbon nanotubes (SWNTs) are quasi onedimensional wires of great interest for future electronicdevices applications. A SWNT can be constructed by rolling up a graphene sheet and its geometry is univocally specified by a pair of chiral indexes  $(n, m)^1$ . The relationship between  $n \ {\rm and} \ m$  defines three groups of SWNTS: armchair (n, m = n), zigzag (n = 0 or m = 0) and chiral nanotubes. The indexes (n, m) also determine the SWNT electronic structure. If m - n is not a multiple of 3, SWNTs of diameters in the 1-2 nm range are semiconductors with a band gap  $\Delta$  larger than 0.5 eV. Only armchair SWNTs were believed to be truly metallic. Indeed, because of the curvature, zigzag and chiral SWNTs with m - n multiple of 3, present a small band gap of few tens of  $meV^2$ , and for this reason are called quasi-metallic (Qm)<sup>3</sup>. However, recent transport measurements on chirality-identified tubes showed that also armchair tubes are Qm with  $\Delta \sim 10$  to 100 meV, likely because of electrons correlation<sup>4</sup>.

The description and interpretation of the transport properties of SWNT devices, are often based on a semiclassical approach such as the Boltzmann transport equation (BTE)<sup>5</sup>. However, the BTE can not describe some cases such us strong localization regimes<sup>1</sup>. Another effect that can not be described by the Boltzmann transport approach is the Zener tunneling  $(ZT)^6$ , which is the electricfield-induced tunneling of carriers from one band to another through the forbidden energy gap  $\Delta$ . In absence of ZT, if the temperature is smaller than the gap  $(k_B T \ll \Delta)$ , only one type of carrier is responsible for charge transport: when the Fermi level,  $\epsilon_F$ , is in the conduction (valence) band, the current is carried by electrons (holes). If  $\epsilon_F$  is in the gap region charge-transport does not occur. On the contrary, in presence of ZT, the current is carried simultaneously by both electrons and holes and a non-zero current exists even if  $\epsilon_F$  is in the gap region.

The critical electric field  $E_z$  for which the ZT affects transport properties, can be estimated considering the interband tunneling probability across the gap of the SWNT

hyperbolic bands. In absence of scattering, the transition probability as a function of the source-drain electric field  $E_{SD}$  is given by  $T_z = \exp(-\pi E_z/E_{SD})^{7,8}$  where

$$E_z = \frac{\Delta^2}{4\hbar v_F e} \tag{1}$$

and  $v_F \sim 10^8~{\rm cm.s^{-1}}$  is the Fermi velocity of graphene (and of Qm nanotubes far from the gap). In semiconducting tubes ( $\Delta\sim500~{\rm meV}$ ),  $E_z\sim95~{\rm V}/\mu{\rm m}$  is unrealistically large. At experimentally-accessible electric fields, ZT is absent, and in a diffusive regime a semi-classical picture is sufficient to describe transport properties. Instead, in Qm tubes ( $\Delta\sim50~{\rm meV}$ )  $E_z\sim0.95~{\rm V}/\mu{\rm m}$ , a value that nanotubes can sustain<sup>5</sup>. In this case ZT could be observed.

In this work, we study theoretically the current voltage characteristics, of Qm nanotubes both in the linear and high field regime and we analyze the interplay between Zener tunneling and defect (or impurity) scattering. We consider long Qm tubes with an energy band gap  $\Delta = 60 \text{ meV}$  (similar to the values measured in experiments<sup>2,4</sup>) in a diffusive regime, *i.e.* when the tube length is much longer than the defect-induced elastic scattering lengths ( $l_e$ ) of 50 nm and 300 nm presently used. The approach is based on the solution of the master equation for the evolution of the density matrix. This approach correctly describes inter-band Zener tunneling.

#### **II. GENERAL ASSUMPTIONS**

We take into account the elastic scattering of electrons with defects (we consider scattering of electrons by short-range potential) and the inelastic scattering with optical phonons. We do not consider the possible occurence of weak or strong localization effects<sup>1</sup>. Elastic and phonon scattering are assumed to be incoherent and, thus, the phase coherence length  $L_{\phi} \leq l_e$ . Scattering with acoustic phonons plays a minor role since it is characterized by scattering lengths that are much larger than the  $l_e$  used

here (see *e.g.* Ref. 9). We suppose that the tubes are supported and that, for the regime under study, the phonon population is equilibrated at the temperature of the substrate. We assume that the doping and the potential drop is uniform along the channel, and that the electron population of the valence and conduction bands is independent on the position in the channel. Namely, we consider the bulk transport properties of an infinite SWNT under a spatially homogeneous electric-field applied along the tube axis.

We remind that at high bias conditions in small gap nanotubes, the scattering with optical phonons can lead to a current saturation<sup>5</sup> and to nonequilibrium optical-phonon population (hot phonons)<sup>10,11</sup>. In suspended metallic tubes, this can lead to the observation of negative differential resistance<sup>9,12</sup>. This kind of phenomena are not included in the present model and their inclusion would lead to increase of the differential resistance for high electric field (this point will be discussed in Sects. IV- V B).

Electronic transport measurements in Qm nanotubes were reported in 4,9. The two papers deal with transport regimes which are quite differents from the present one. Because of this, the results of 4,9 can not be directly compared with the present ones. In particular, in both 4,9, the elastic scattering lengths are much longer than in the present work and, in both cases, they are comparable with the length of the tubes. Because of this, Ref. 4 can observe interference effects between the contacts and Ref. 9 can interpret the results by assuming an electronic distribution non uniform along the length of the channel. On the contrary, in the present work we are in a diffusive regime: the scattering length  $l_e \ll L$ , where L is the length of the tube, and  $L_{\phi} \ll L$ , where  $L_{\phi}$  is the phase coherence length. In this diffusive regime, we can assume a uniform distribution of the electrons along the tube and that interference effects between the contacts are not observable.

# III. DENSITY MATRIX IN AN UNIFORM ELECTRIC FIELD

### A. Hamiltonian

The graphene Hamiltonian for the  $\pi$ -bands close to the K point (Dirac point) of the Brillouin zone (BZ) is<sup>13</sup>:

$$\mathcal{H}_{2D} = v_F \hat{\sigma} \cdot \mathbf{p} \tag{2}$$

where  $v_F$  is the Fermi velocity,  $\hat{\sigma} = (\sigma_x, \sigma_y)$  with  $\sigma_x$  and  $\sigma_y$ the Pauli matrices. **p** is the momentum operator in the twodimensional BZ of graphene.  $\mathcal{H}_{2D}$  is a 2×2 matrix which describes the  $\pi$  and  $\pi^*$  bands. Starting from Eq.(2), one can derive an effective Hamiltonian  $\mathcal{H}$  for a SWNT:

$$\mathcal{H} = v_F(\sigma_x p_x + \sigma_y \hbar k_o) \tag{3}$$

 $p_x$  is the momentum operator in the one-dimensional BZ of the nanotube (a momentum parallel to the tube axis) and  $k_o$  is a constant fixed by the energy Gap  $\Delta = 2\hbar v_F k_o$ . The

eigenstates of  ${\mathcal H}$  are Bloch states and have the form

$$|k,\alpha\rangle = \frac{e^{ikx}}{\sqrt{L}}|U_{k,\alpha}\rangle.$$
 (4)

Here L is the length of the system and  $|U_{k,\alpha}\rangle$  , is the periodic part of the Bloch state:

$$|U_{k,\alpha}\rangle = \frac{1}{\sqrt{2}} \left(\begin{array}{c} 1\\ \alpha e^{-i\theta} \end{array}\right)$$
(5)

where  $\theta = \arctan(k_o/k)$ .  $\alpha = 1$  indicates positive energy (conduction band) whereas  $\alpha = -1$  describes states with negative energy (valence band) with respect to the Dirac point. The eigenvalues of  $\mathcal{H}$  read:

$$\epsilon_{\alpha}(k) = \alpha \hbar v_F \sqrt{k^2 + k_o^2} \tag{6}$$

We now apply a spatially homogeneous and static (sourcedrain) electric field  $E_{SD}$  along the tube axis. The Hamiltonian, in the vector-potential gauge, becomes :

$$\overline{\mathcal{H}} = v_F[\sigma_x(p_x + e\mathcal{A}(t)/c) + \sigma_y\hbar k_o]$$
(7)

Where  $\mathcal{A}(t) = -cE_{SD}t$  is the vector potential component along the tube axis, and e = |e| the electron charge. The instantaneous eigenstates of the time dependent Hamiltonian, Eq.(7), are given by<sup>14</sup>:

$$\overline{|k,\alpha\rangle} = e^{-ie\mathcal{A}(t)x/\hbar c}|k,\alpha\rangle \tag{8}$$

with eigenvalues  $\epsilon_{\alpha}(k)$ .

#### B. High field: non-linear regime

A framework in which quantum effects such as Zener tunneling appear naturally is the Liouville-Von Neumann Master Equation (ME)<sup>15</sup>. Within this formalism our variable is the one-electron density-matrix operator  $\rho$ . The time evolution of  $\rho$  in absence of scattering processes is given by:

$$\frac{\mathrm{d}\rho}{\mathrm{dt}} = -\frac{i}{\hbar} [\overline{\mathcal{H}}, \rho]. \tag{9}$$

Since we are dealing with a spatially homogeneous electric field applied to an infinite nanotube, only the elements of the density matrix diagonal with respect to k will be relevant<sup>16</sup>. We use the instantaneous eigenstates (Eq.(8)) as basis. Then, from Eq.(9) one finds the time evolution of  $\rho_{\alpha\beta}(k,t) = \overline{\langle k, \alpha | \rho | k, \beta \rangle}^{17}$ :

$$\frac{\partial \rho_{\alpha\beta}(k,t)}{\partial t} + \frac{eE_{SD}}{\hbar} \frac{\partial \rho_{\alpha\beta}(k,t)}{\partial k} = \frac{\Delta \epsilon_{\alpha\beta}}{i\hbar} \rho_{\alpha\beta}(k,t) + \frac{eE_{SD}}{i\hbar} \sum_{\eta} (R_{\alpha\eta}(k)\rho_{\eta\beta}(k,t) - \rho_{\alpha\eta}(k,t)R_{\eta\beta}(k))$$
(10)

where  $\Delta \epsilon_{\alpha\beta} = \epsilon_{\alpha}(k) - \epsilon_{\beta}(k)$  and  $R_{\alpha\eta}$  is defined by:

$$R_{\alpha\eta}(k) = \langle U_{k,\alpha} | \frac{1}{i} \frac{\partial}{\partial k} | U_{k,\eta} \rangle (1 - \delta_{\alpha\eta}).$$
(11)

The  $R_{\alpha\eta}$  term introduces the inter-band transitions. Using perturbation theory for the derivative with respect to k we can show that:

$$R_{\alpha\eta}(k) = i\hbar \frac{\langle k, \alpha | v | k, \eta \rangle}{\epsilon_{\alpha}(k) - \epsilon_{\eta}(k)} (1 - \delta_{\alpha\eta})$$
(12)

where v is the velocity operator defined by:

$$v = \frac{i}{\hbar} [\mathcal{H}, x] = v_F \sigma_x \tag{13}$$

For our system  $R_{\alpha\eta}$  takes the form:

$$R_{\alpha\eta}(k) = -\frac{1}{2} \frac{k_o}{k^2 + k_o^2} (1 - \delta_{\alpha\eta}).$$
(14)

The full evolution equation is obtained by adding the collision integral  $I[\rho]_{\alpha\beta}$  to the right-hand side of Eq.(10). The collision integral results from the sum of two independent contributions due to inelastic electron-phonon scattering and elastic electron-defect scattering. Electron-phonon scattering is treated as in Ref.<sup>18</sup> and read:

$$I[\rho]_{\alpha\beta}^{e-ph} = \frac{1}{2L} \sum_{k'} \sum_{\eta\nu} (W_{k'\eta\to k\alpha}^{\nu} + W_{k'\eta\to k\beta}^{\nu}) \\ \times \rho_{\eta\eta}(k')(\delta_{\alpha\beta} - \rho_{\alpha\beta}(k)) \\ -\frac{1}{2L} \sum_{k'} \sum_{\eta\nu} (W_{k\alpha\to k'\eta}^{\nu} + W_{k\beta\to k'\eta}^{\nu}) \\ \times \rho_{\alpha\beta}(k)(1 - \rho_{\eta\eta}(k'))$$
(15)

where  $W_{k\alpha \to k'\eta}^{\nu}$ , the electron-phonon scattering probability is evaluated using Fermi golden rule<sup>19</sup>:

$$W^{\nu}_{k'\eta\to k\alpha} = \frac{2\pi}{\hbar} |g^{\nu}_{\eta\alpha}(k',k)|^2 \left(n^{\nu}_q + 1/2 \pm 1/2\right) \\ \times \delta(\epsilon_{\alpha}(k) - \epsilon_{\eta}(k') \pm \hbar\omega^{\nu}_q)$$
(16)

with  $g^{\nu}_{\eta\alpha}$  the coupling matrix elements and  $\nu$  the phonon branch.  $\hbar\omega^{\nu}_q$  is the phonon energy with q = |k' - k| and  $n^{\nu}_q$  is the phonon population. The upper (lower) sign in the delta function corresponds to phonon emission (absorption).

The elastic scattering by defects is supposed to be incoherent. In this case the collision integrals for the diagonal and non-diagonal elements ( $\alpha \neq \beta$ ) of the density matrix are given by:

$$I[\rho]_{\alpha\alpha} = \frac{1}{L} \sum_{k'} W^{el}_{k'\alpha \to k\alpha} [\rho_{\alpha\alpha}(k') - \rho_{\alpha\alpha}(k)]$$
(17)

$$I[\rho]_{\alpha\beta} = -\frac{1}{2L} \sum_{k'} (W^{el}_{k'\alpha \to k\alpha} + W^{el}_{k'\beta \to k\beta})\rho_{\alpha\beta}(k).$$
(18)

The transition probability, within the Fermi golden rule, is defined by :

$$W_{k'\alpha\to k\alpha}^{el} = \frac{2\pi L^2 N_D}{\hbar} |\langle k', \alpha | V_D | k, \alpha \rangle|^2 \delta(\epsilon_\alpha(k') - \epsilon_\alpha(k))$$
(19)

Where  $N_D$  is the density of defects (that is the number of defects per unit length) and  $V_D$  is the scattering potential.

Finally, the master equation, that describes the time evolution reads:

$$\frac{\partial \rho_{\alpha\beta}(k)}{\partial t} + \frac{eE_{SD}}{\hbar} \frac{\partial \rho_{\alpha\beta}(k)}{\partial k} = \frac{\Delta \epsilon_{\alpha\beta}}{i\hbar} \rho_{\alpha\beta}(k) + \frac{eE_{SD}}{i\hbar} \sum_{\eta} (R_{\alpha\eta}(k)\rho_{\eta\beta}(k) - \rho_{\alpha\eta}(k)R_{\eta\beta}(k)) + \mathbf{I}[\rho]_{\alpha\beta}^{el} + \mathbf{I}[\rho]_{\alpha\beta}^{e-ph}.$$
(20)

For a given value of the electric field  $E_{SD}$ , a steady-state solution of Eq.(20) is reached for  $t \to \infty$ . In this work, the steady-solution is obtained by numerical integration in time using a finite-difference method.

The electronic population (that is the diagonal elements  $\rho_{\alpha\alpha}$ ) determines the density of electrons N (number of electrons in excess per unit length of the tube) by:

$$N = \frac{g_s g_v}{L} \sum_k \left[ \sum_{\alpha} \rho_{\alpha\alpha}(k) - 1 \right],$$
 (21)

where  $g_s = 2$  and  $g_v = 2$  are respectively the spin and valley degeneracy. N is a constant of motion of Eq.(20). We will show simulations done at different values of the Fermi level  $\epsilon_F$ , that is by fixing the initial value of N to:

$$N = \frac{g_s g_v}{L} \sum_k \left[ \sum_{\alpha} f(\epsilon_{\alpha}(k) - \epsilon_F) - 1 \right]$$
(22)

Where  $f(\epsilon)$  is the Fermi-Dirac function, computed here for  $T=50~{\rm K}.$ 

The charge current is given by :

$$I = \frac{-g_s g_v e}{L} \sum_k \sum_{\alpha\beta} v_{\alpha\beta}(k) \rho_{\alpha\beta}(k), \qquad (23)$$

where  $v_{\alpha\beta}$  is defined by :

$$v_{\alpha\beta}(k) = \overline{\langle k, \alpha | \frac{i}{\hbar} [\overline{\mathcal{H}}, x] | k, \beta \rangle} = \langle k, \alpha | \frac{i}{\hbar} [\mathcal{H}, x] | k, \beta \rangle \quad (24)$$

Using the definition of the velocity operator given in Eq.(13), one can show that

$$\hbar v_{\alpha\beta}(k) = \begin{cases} \partial \epsilon^{o}_{\alpha}(k) / \partial k & \text{if } \alpha = \beta \\ -iR_{\alpha\beta}(k) \Delta \epsilon_{\alpha\beta} & \text{if } \alpha \neq \beta \end{cases}$$
(25)

Finally the steady current will be evaluated for the steadystate solution.

An interesting aspect of the master equation, is that we can recover the standard Boltzmann transport equation (BTE), i.e. the semiclassical description, setting  $R_{\eta\beta}$  of Eq.(20) to zero. In this case the diagonal elements of the density matrix evolve according to:

$$\frac{\partial \rho_{\alpha\alpha}(k)}{\partial t} + \frac{eE_{SD}}{\hbar} \frac{\partial \rho_{\alpha\alpha}(k)}{\partial k} = \mathbf{I}[\rho]^{el}_{\alpha\alpha} + \mathbf{I}[\rho]^{e-ph}_{\alpha\alpha}, \quad (26)$$

and the off-diagonal elements of the steady solution vanish.

### C. Linear regime

In this section, we derive a set of simplified equations (which can be evaluated analytically) valid for small values of the electric field  $E_{SD}$  within the linear regime. In the linear regime the applied field will cause a small deviation of the equilibrium distribution ( $E_{SD} = 0$ ). The steady state density matrix (with  $E_{SD} \neq 0$ ) can be written as:

$$\rho_{\alpha\beta}(k) = \rho_{\alpha\beta}^{(0)}(k) + \rho_{\alpha\beta}^{(1)}(k)$$
(27)

where  $\rho_{\alpha\beta}^{(0)}$  is the density matrix element in absence of field  $(E_{SD}=0)$  and  $\rho_{\alpha\beta}^{(1)}$  the deviation linear in  $E_{SD}$ .  $\rho_{\alpha\beta}^{(0)}$  is the equilibrium distribution which is diagonal and equal to  $\rho_{\alpha\beta}^{(0)} = \delta_{\alpha\beta} f(\epsilon_{\alpha}(k) - \epsilon_{F})$ . Inserting Eq.(27) in Eq.(20), and keeping all the terms linear in  $E_{SD}$ , one obtains the solution for the diagonal elements of the density matrix:

$$\rho_{\alpha\alpha}^{(1)}(k) = \tau_r(k) \frac{eE_{SD}}{\hbar} \frac{\partial \rho_{\alpha\alpha}^{(0)}(k)}{\partial k}$$
(28)

with  $\tau_r$ , the momentum relaxation time, defined by<sup>19</sup>:

$$\frac{1}{\tau_r(k)} = \frac{1}{L} \sum_{k'} W^{el}_{k\alpha \to k'\alpha} \varphi(k, k')$$
(29)

where  $\varphi(k,k')=2$  for back-scattering processes and 0 for forward scattering ones. Indeed, after the scattering with a defect (or a phonon), the electron can either maintain its propagation direction, which is forward scattering (fs), or reverse it, which is back-scattering (bs). The off-diagonal elements  $(\alpha\neq\beta)$  are given by:

$$\rho_{\alpha\beta}^{(1)}(k) = \frac{eE_{SD}R_{\alpha\beta}(k)}{\Delta\epsilon_{\alpha\beta} - i\hbar\gamma_{tot}(\rho_{\alpha\alpha}^{(0)}(k) - \rho_{\beta\beta}^{(0)}(k))}$$
(30)

where  $\gamma_{tot}$  is defined by :

$$\gamma_{tot}(k) = \gamma_{el}(k) + \gamma^{h}_{eph}(k) + \gamma^{e}_{eph}(k)$$
(31)

where  $\gamma_{el}$ ,  $\gamma^h_{eph}$  and  $\gamma^e_{eph}$ , are respectively the elastic, holephonon and electron-phonon scattering rate for the equilibrium distribution and defined by:

$$\gamma_{el}(k) = \frac{1}{2L} \sum_{k'} (W^{el}_{k\alpha \to k'\alpha} + W^{el}_{k\beta \to k'\beta})$$
(32)

$$\gamma_{eph}^{h}(k) = \frac{1}{2L} \sum_{k'} \sum_{\eta\nu} (W_{k'\eta\to k\alpha}^{\nu} + W_{k'\eta\to k\beta}^{\nu}) \rho_{\eta\eta}^{(0)}(k')$$
(33)

$$\gamma_{eph}^{e}(k) = \frac{1}{2L} \sum_{k'} \sum_{\eta\nu} (W_{k\alpha \to k'\eta}^{\nu} + W_{k\beta \to k'\eta}^{\nu}) [1 - \rho_{\eta\eta}^{(0)}(k')]$$
(34)

# D. Zero-field electrical conductivity

The zero-field conductivity,  $\sigma^o = \lim_{E_{SD}\to 0} I/E_{SD}$ , can be obtained by inserting the steady state solutions of the linear regime, Eqs.(28) and (30) in the current expression, Eq.(23):

$$\sigma^o = \sigma^o_b + \sigma^o_z \tag{35}$$

where  $\sigma_b^o$  is the conductivity obtained from the diagonal elements of the density matrix. It is given by:

$$\sigma_b^o = \frac{4e^2}{L} \sum_k \sum_\alpha v_{\alpha\alpha}(k) \frac{\tau_r(k)}{\hbar} \left( -\frac{\partial \rho_{\alpha\alpha}^{(0)}(k)}{\partial k} \right)$$
(36)

 $\sigma_b^o$  is the semi-classical conductivity of the Boltzmann equation and at zero temperature it reduces to:

$$\sigma_b^o = \frac{e^2 v_{11}^2(k_F)}{2} \tau_r(k_F) \mathcal{D}(\epsilon_F)$$
(37)

with  $\hbar k_F$  the Fermi momentum and  $D(\epsilon)$  the onedimensional density of states (DOS) per unit length. For the lowest sub-band of the Qm nanotube<sup>20</sup>:

$$D(\epsilon) = \frac{D_o|\epsilon|}{\sqrt{\epsilon^2 - (\Delta/2)^2}} \Theta(|\epsilon| - \Delta/2)$$
(38)

where  $D_o = \frac{4}{\pi \hbar v_F}$  is the constant DOS (per unit length) of the lowest sub-band of a metallic tube.  $\Theta(x)$  is the step function which equals 1 for x > 0 and 0 otherwise. In the case of a metallic tube the conductivity, Eq.(37), can be written as:

$$\sigma_m^o = \frac{2e^2}{\pi\hbar} l_e(k_F) \tag{39}$$

where  $l_e(k_F)$ , the elastic scattering length, is given by:

$$l_e(k_F) = v_F \tau_r(k_F). \tag{40}$$

The current due to Zener inter-band is given by  $\sigma_z^o$ , that arises from the off-diagonal part of the density matrix, Eq. (30):

$$\sigma_{z}^{o} = -\frac{4\hbar e^{2}}{L} \sum_{k} \sum_{\alpha\beta} |\langle k, \alpha | v | k, \beta \rangle|^{2} \frac{\rho_{\alpha\alpha}^{(0)}(k) - \rho_{\beta\beta}^{(0)}(k)}{\epsilon_{\alpha}(k) - \epsilon_{\beta}(k)} \times \frac{\hbar \gamma_{tot}(k)}{[\epsilon_{\alpha}(k) - \epsilon_{\beta}(k)]^{2} + [\hbar \gamma_{tot}(k)]^{2}} (1 - \delta_{\alpha\beta}).$$
(41)

Notice that this expression is similar to the off-diagonal Kubo formula for the optical conductivity<sup>21</sup> but with a finite value of the parameter  $\gamma_{tot}$ . When  $\gamma_{tot} = 0$ , the Zener contribution ( $\sigma_z$ ) vanishes and the total conductivity is equal to that of the semiclassical Boltzmann approach ( $\sigma_b^o$ ). Thus, in the linear regime, the Zener tunnelling contributes to the transport only in presence of scattering events that limit the carrier lifetime. On the contrary, at finite field, Zener tunneling can occur in the ballistic case (see formula right above Eq.(1)).

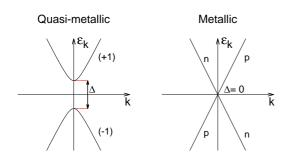


FIG. 1: Electronic band structures of a quasi-metallic ( $\Delta \neq 0$ ) and a metallic carbon nanotube ( $\Delta = 0$ ). For the Qm tube, we distinguish between valence and conduction bands [labeled (-1) and (+1)]. On the contrary, for the metallic tube it is more convenient to distinguish between bands in which the sign of the electron velocity is the same, that is negative (n) or positive (p).

## IV. TRANSPORT CALCULATIONS

We performed calculations for a metallic tube and a quasimetallic tube (Qm) with an energy band gap  $\Delta = 60 \text{ meV}$ (similar to the values measured in experiments<sup>2,4</sup>). The tubes are subject to a spatially uniform electric field and the number of carriers (electrons or holes) is varied by changing the Fermi level  $\epsilon_F$ . In the metallic tube the dispersion relation is linear  $\epsilon_{\pm}(k) = \pm \hbar v_F k$ , with  $v_F = 8.39 \times 10^7 \text{ cm/s}$ , in a Qm tube the bands are hyperbolas, Eq.(6).

The transport properties of the Qm nanotube are explored by a semi-classical and a quantum-mechanical approach. In the semi-classical case, we do not take into account the inter-band transitions due to the electric field by setting to zero the off-diagonal elements of the density matrix ( $\rho_{\alpha\beta}$ with  $\alpha \neq \beta$ ). The evolution of the system is then governed by the BTE, Eq. (26). In the quantum approach, we take into account the inter-band transitions due to the electric field by considering the off-diagonal elements of the density matrix. The evolution is then governed by the ME, Eq. (20).

For the metallic tube, the ME that governs the quantum evolution can be obtained in the limit  $\Delta \rightarrow 0$ . In this case, the coupling  $R_{\alpha\eta}$  [(Eq. (11)], that promotes Zener transitions, diverges at k = 0, and the electrons that cross the k = 0 point tunnel with 100% probability from the valence (conduction) to the conduction (valence) band. As a consequence, for metallic tubes, the quantum-mechanical approach (ME) reduces to the semiclassical approach (BTE) if we change the meaning of the band indexes in Eq. 26. In particular, while for Qm tubes we distinguish between "valence" and "conduction" bands, for metallic tubes we distinguish between bands with positive or negative velocity  $(\partial \epsilon / \partial k < 0 \text{ or } \partial \epsilon / \partial k > 0)$ , see Fig.1.

We consider short-range scatterers and the electron-

defect coupling  $|\langle k', \alpha | V_D | k, \alpha \rangle|$  is taken to be a constant and k-independent. Under this hypothesis in a metallic tube the elastic scattering mean free path  $l_e^m = \tau_r^m v_F$  is k-independent. The value of  $|\langle k', \alpha | V_D | k, \alpha \rangle|$  is determined fixing  $l_e^m = 50$  nm and  $l_e^m = 300$  nm. In the Qm tubes,  $|\langle k', \alpha | V_D | k, \alpha \rangle|$  is also assumed to be a constant equal to that of the metallic tubes. Note, however, that, in the Qm case, the scattering mean free path become k-dependent. Indeed, because the presence of a gap, the density of states, that determines the scattering rate, is energy dependent.

Only three optical phonons can play an important role in transport phenomena at high bias: two (longitudinal and transverse) correspond to the graphene optical phonons at  $\Gamma$  with symmetry  $\mathsf{E}_{2g}$ , and one corresponds to the graphene phonon at K with symmetry  $A'_{1}^{5,10,11,22}$ . The energies of these phonons are respectively  $\hbar\omega^{\Gamma} = 200 \text{ meV}$  and  $\hbar\omega^{K} =$ 150 meV. For our calculation the electron-phonon coupling matrix elements  $g^{\nu}_{\eta\alpha}(k',k)=g^{\nu}_A$  are taken constant and independent of k and k', with A = bs, fs. The label bs stands for a back-scattering process ( $v_{\eta\eta}(k)v_{lphalpha}(k')<0$ ), and fsstands for a forward scattering process  $(v_{\eta\eta}(k)v_{\alpha\alpha}(k') > 0)$ . In a metallic tube, the corresponding scattering lengths,  $l_A^\nu$ , are proportional to the tube diameter  $d^{11},$  that we assume to be 2 nm. In this case,  $l_{bs}^\Gamma=l_{fs}^\Gamma=451.38\,$  nm,  $l_{bs}^{\mathbf{K}}=183.74$  nm and  $l_{fs}^{\mathbf{K}}=0.$  For the Qm tubes we use the  $g_{A}^{\nu}$  obtained in the metallic case. The phonon population  $n_a^{\nu}$  is set to zero (cold phonons, only phonon emission is treated). We do not consider the generation of hot phonons, that occurs at high bias in nanotubes, when the elastic scattering length is much larger than the phonon one,  $l_{A}^{\nu } \ ^{11}.$  In the present case, this is justified by the strong elastic scattering used in the present model that competes with the phonon scattering, as in graphene<sup>23</sup>.

#### V. RESULTS AND DISCUSSION

We now show the results obtained for two different values of the elastic scattering length, namely  $l_e = 50$  nm and  $l_e = 300$  nm. The goal is to understand in which conditions the Zener tunneling is experimentally observable. We will compare the results obtained with the semi-classical (or Boltzmann) approach with those obtained with the quantum treatment (master equation). In the semi-classical approach the Zener tunneling is not allowed. Thus, the semiclassical and quantum results will differ when Zener tunneling is relevant. Results for metallic tubes (for which the distinction quantum versus. semi-classical does not hold) are shown as a comparison. The results shown for a finite value of the source-drain electric field,  $E_{SD}$ , are obtained from numerical solution of the transport equations. The results for  $E_{SD} = 0$  are derived analytically in Sec. III D

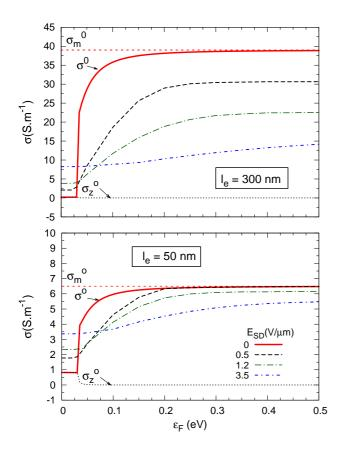


FIG. 2: (Color online) Finite field conductivity  $\sigma = I/E_{SD}$  versus the Fermi energy  $\epsilon_F$  for different values of the field  $E_{SD}$ . The two panels report results obtained with two different values of the elastic scattering length  $l_e$ .  $\sigma_m^0$  and  $\sigma^0$  are the zero field conductivity of the metallic tube and of the Qm tube, respectively.  $\sigma_z^0$  is the component of  $\sigma^0$  due to Zener tunneling.

# A. Conductivity and current as a function of the Fermi energy

Fig. 2 reports the conductivity  $\sigma$  of the Qm tube as a function of the Fermi level  $\epsilon_F$  for various values of the electric field  $E_{SD}$ . In Fig. 2,  $\sigma^0$  is the zero-bias  $(E_{SD} = 0)$  conductivity calculated in the linear regime for the temperature T = 50 K.  $\sigma_z^0$  is the component of  $\sigma^0$  due to Zener tunneling  $(\sigma_z^0$  is a well defined quantity, see Sec. III D), and  $\sigma_m^0$  is the zero-bias conductivity of a metallic tube.

For the metallic tube, the conductivity  $\sigma_m^0$  has a finite value which is proportional to the elastic scattering length  $l_e$  and which does not depend on  $\epsilon_F$  (this is true as soon as  $\epsilon_F$  does not meet the higher subbands of the SWNT, which are not considered in this study). For the Qm tube, the conductivity  $\sigma^0$  tends to be equal to the metallic one for  $\epsilon_F \gg \Delta/2$ : when the doping is sufficiently high there is only one type of carriers, the details of the electronic bands near the Dirac point are not relevant, the transport is properly

described by the semi-classical Boltzmann approach and the Qm and metallic tube behavior are indistinguishable. On the other hand, for  $\epsilon_F \leq \Delta/2$  the presence of the electronic gap  $\Delta$  acts as a barrier and the Qm conductivity suddenly diminishes. In particular, from Fig. 2, for  $\epsilon_F \leq \Delta/2$ ,  $\sigma^0 = \sigma_z^0$  meaning that the Qm conductivity is entirely due to Zener tunneling (inter-band) and that the Boltzmann conductivity (intra-band) vanishes. Fig. 2 also reports the finite field conductivity  $\sigma = I/E_{SD}$  for different values of the electric field. Also at finite field, the conductivity is entirely due to Zener tunneling for small values of  $\epsilon_F$ .

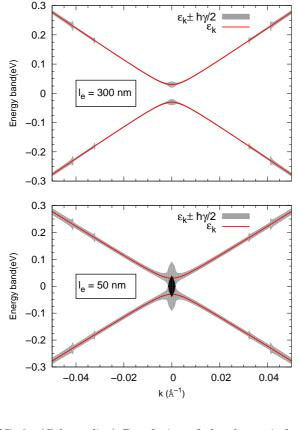
The comparison of the results obtained for different values of the elastic scattering lengths,  $l_e$ , is very remarkable. Indeed, for small doping ( $\epsilon_F \leq \Delta/2$ ), the zero-bias conductivity for the smallest scattering length ( $\sigma^0 \simeq 0.82 \text{ S.m}^{-1}$  for  $l_e = 50 \text{ nm}$  in Fig. 2), is higher than the one for the longest scattering length, ( $\sigma^0 \simeq 0.2 \text{ S.m}^{-1}$  for  $l_e = 300 \text{ nm}$ ). Moreover, most important, the ratio between the high doping  $\sigma^0$  ( $\epsilon_F > 0.2 \text{ eV}$ ) and the small doping  $\sigma^0$  is much higher for the smallest scattering length than for the longest one.

This counterintuitive behavior can be understood by considering the electronic scattering rate (or broadening)  $\gamma_{tot}(k)$ , defined in Eq. 31.  $\gamma_{tot}(k)$  represents the uncertainty with which the energy of an electronic band can be defined. Fig. 3 reports the electronic bands for the Qm tube: the bands are represented as lines with a finite thickness (gray area in Fig. 3) equal to  $\gamma_{tot}(k)$ . The increased value of  $\gamma_{tot}(k)$  in the vicinity of the gap is due to the elastic scattering. The broadened electronic bands of Fig. 3 overlap near k = 0 for  $l_e = 50$  nm (low quality samples), meaning that, because of energy-uncertainty, the electrons do not see the gap and can tunnel from a band to the other even if the applied field is small. On the contrary, for  $l_e = 300$  nm (better quality samples) the bands do not overlap and for small electric field the Zener tunneling can not take place. In Fig. 3, the sudden increase of the broadening for |k| > 0.03 Å<sup>-1</sup> is due to the scattering with optical phonons. This scattering mechanism is active only when  $|\epsilon(k)| > \Delta/2 + \hbar \omega^{\mathbf{K}}$  and  $|\epsilon(k)| > \Delta/2 + \hbar \omega^{\mathbf{\Gamma}}$ , which is far from the gap. Zener tunneling is, thus, activated only by the elastic scattering (with defects) and not by the scattering with optical phonons.

Finally, to see the things from a different perspective, Fig. 4 reports the current as a function of  $\epsilon_F$  for various values of the electric field  $E_{SD}$ . For large doping (large  $\epsilon_F$ ), the Qm tube current calculated with the semiclassical and with the quantum approaches tend to be equal. Also, both currents tend to be equal to the metallic tube one. The semi-classical approach predicts a zero current in the gap and underestimates the current in a range of  $\epsilon_F$  that increases with  $E_{SD}$ . In the region of the gap, the current is thus entirely due to Zener tunneling.

#### B. Current as a function of the electric field

To analyze the results as a function of the electric field  $E_{SD}$ , we consider two characteristic fields:  $E_z$  and  $E_{ph}$ .  $E_z$ 



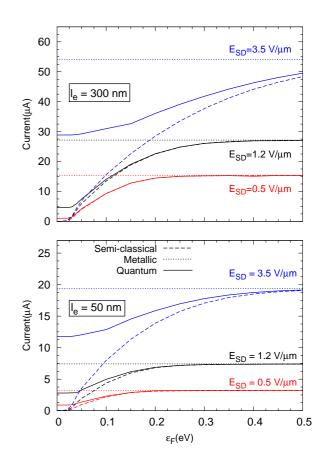


FIG. 3: (Color online) Broadening of the electronic bands of the Qm tube for different values of the elastic scattering lengths  $l_e$ . The thin (red) solid lines are the energy bands  $\epsilon_k$ . The gray area is the region delimited by the curves  $\epsilon_k \pm \hbar\gamma_{tot}(k)/2$ , where  $\gamma_{tot}(k)$  is the electronic scattering rate. For  $l_e = 50$  nm the grey areas of the two electronic bands are superimposed in a region highlighted in black.

FIG. 4: (Color online) Current versus  $\epsilon_F$  for different values of the electric field with  $l_e = 300$  nm and  $l_e = 50$  nm. Calculations for the Qm tubes are done with the semi-classical or with the quantum approach. Calculations for metallic tubes are also shown. Note that, for  $\epsilon_F \rightarrow 0$ , the current vanishes in the semi-classical approach, while it has a finite value in the quantum approach.

is defined in Eq. (1) and it is the value of the electric field for which, in the absence of scattering, the Zener scattering is expected to be sizable.  $E_{ph}$  is defined as  $E_{ph} = \hbar \omega^{\mathbf{K}} / (el_e)$ and it is the value of the field for which optical-phonon emission become sizable compared to elastic scattering.  $E_{ph}$  is higher for smaller values of  $l_e$ . To understand this definition, one should consider that optical phonons have a finite energy  $\hbar\omega^{\nu}$ . In order to emit an optical phonon an electronic carrier needs to attain a minimum activation energy corresponding to  $\hbar\omega^{\nu}$ . This is possible if the carrier has accelerated in the electric field  $E_{SD}$  at least through a length  $l_{act} = \hbar \omega^{\nu} / (e E_{SD})^5$ . The process is dominated by the zone boundary phonons since  $\omega^{\mathbf{K}} < \omega^{\Gamma}$ . For small electric fields,  $E_{SD} \ll E_{ph}$ ,  $l_e \ll l_{act}$  and the scattering with defects prevents the carriers to accelerate and, thus, to reach the activation energy. On the other hand, if  $E_{SD} \gg E_{ph}$ ,  $l_e \gg l_{act}$  and the carriers can attain the activation energy before scattering with the defects. Thus, for small electric field, elastic scattering is the dominant scattering mechanism (in this regime the current-voltage curve of metallic tubes is linear<sup>5</sup>). For electric fields higher that  $E_{ph}$  the scattering with optical phonons is activated. This is associated with a decrease of the differential conductivity (sub-linear current-voltage curve) which can lead to a saturation of the current at high drain-source voltages in metallic tubes with long elastic scattering lengths<sup>5</sup>. The scattering with optical phonons can lead to an anomalous increase of the optical-phonon population (hot-phonons)<sup>10,11</sup> which, in turn, will further diminish the high-bias conductivity.

Fig. 5 shows the current as a function of the electric field for different values of  $\epsilon_F$ . At high doping, the results for the semi-classical (BTE) and of the quantum (ME) approaches are very similar and approach the metallic results. The two approaches provide significantly different results for sufficiently high electric fields and small values of the Fermi level. In particular, for  $\epsilon_F = 0$  the current is exactly zero within the semi-classical model, while the current has a finite value, which increases with the electric field, within the

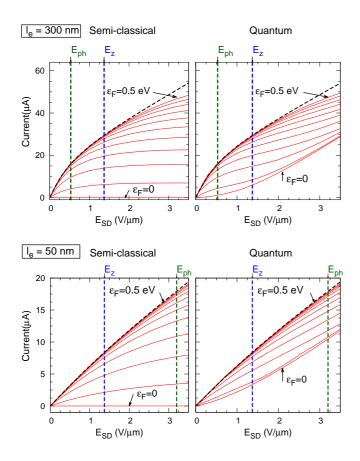


FIG. 5: (Color online) Current versus. electric field  $E_{SD}$  for  $l_e = 300$  nm (top panels).  $l_e = 50$  nm (bottom panels). Thin continuous lines (red): quasi metallic tube by varying  $\epsilon_F$  from 0 to 0.5 eV with 0.05 eV step. Thick dashed lines: metallic tube. Calculations are done with the semi-classical (left panels) or the quantum (right panels) approaches.  $E_z$  and  $E_{ph}$  are respectively the field from which Zener tunneling and the optical phonon scattering become important.  $E_z \simeq 1.37 \text{V}/\mu\text{m}$ ,  $E_{ph} \simeq 0.53 \text{ V}/\mu\text{m}$  for  $l_e = 300$  nm,  $E_{ph} \simeq 3.2 \text{V}/\mu\text{m}$  for  $l_e = 50$  nm. Note that for  $\epsilon_F = 0$ , the current in the semi-classical model is exactly zero.

quantum approach, Fig. 5. For  $\epsilon_F = 0$  and  $\epsilon_F = 0.05$  eV, within the quantum approach the current versus. electric field is a super-linear curve for  $E_{SD} \sim E_z$ . Such a behavior was observed in graphene<sup>24</sup> and in large diameter nanotubes<sup>25</sup>, and identified as due to Zener tunneling.

Let us compare the results for the different scattering lengths  $l_e$  (Fig. 5). Zener tunneling should be more visible for  $l_e = 50$  nm, than for  $l_e = 300$  nm, for two reasons. First, for  $l_e = 50$  nm, the Zener current is already relevant for electric fields smaller than  $E_z$  (this is explained in the discussion related to Fig. 3). Second, for  $l_e = 50$  nm  $E_{ph} > E_z$ , while for  $l_e = 300$  nm  $E_{ph} < E_z$ . Now, the scattering with optical phonons is associated to a sub-linear current which tend to mask the presence of the super-linear Zener current. For  $l_e = 50$  nm,  $E_{ph} > E_z$  means that this "masking" does not occur in the region of interest. For  $l_e =$ 

300 nm,  $E_{ph} < E_z$  means that this "masking" is already active in the region where Zener is active. Beside this, one should also consider that in the present simulations we are not including the possibility of hot phonons. The inclusion of this effect would decrease the differential conductance for  $E_{SD} > E_{ph}$ . This should not change the  $l_e = 50$  nm curves but should further mask the Zener current in the  $l_e = 300$  nm case.

Finally, in by Fig.6 and 7 we present the two-dimensional maps of the current as a function of  $E_{SD}$  and  $\epsilon_F$ . In one of the panels, we also report the difference between the current obtained within the quantum approach and that of the semi-classical calculation. This difference is higher where the Zener tunneling is more important. For metallic tubes, the current does not depend on the Fermi level because, within the linear band approximation, the electronic density of states is a constant. Note that for sufficiently high  $\epsilon_F$  values the semi-classical and the quantum results for the Qm tubes are almost indistinguishable and approach the results for the metallic tubes.

### C. Steady-state distribution functions

It is instructive to compare the steady-state distribution functions of the electronic populations associated with the semi-classical or quantum approaches. Fig. 8 reports the distribution functions obtained for  $l_e\ =\ 50$  nm and the Fermi level  $\epsilon_F = 0.05$  eV, that is for conditions in which the quantum effects are relevant. In Qm tubes, when the quantum approach is used both electron and hole contribute to the current, whereas in the semiclassical approach only electrons carry a current since the valence band is filled. Interestingly, at high field the population of Qm tubes tends to that of metallic tubes only when the quantum approach is used. Indeed, in the metallic tube (which corresponds to the limit  $\Delta \rightarrow 0$ ) the tunneling between valence and conduction band is total. The metallic limit can be reached only when one includes interband transitions. Fig. 8 also shows the imaginary part of the off-diagonal element of the density matrix  $Im(\rho_{1-1})$ . This quantity is different from zero when quantum effects are relevant. One can remark that Zener tunneling turns on near k = 0 (with a maximum at k = 0 ) and decays after few oscillations for k > 0 . The typical wave vector associated with these oscillations is  $\propto 1/\Delta$ ,  $\Delta$  being the electronic gap.

## VI. CONCLUSION

We have presented a theoretical model based on the master equation to explore the quantum effects (inter-band transitions induced by electric field or Zener tunneling) on the transport properties of homogeneous quasi-metallic carbon nanotubes (Qm). The presence and relevance of the Zener tunneling has been highlighted by comparing with a semi-classical Boltzmann transport approach, in which the inter-band transitions are neglected. We studied Qm tube

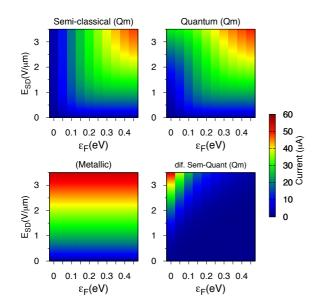


FIG. 6: (Color online) Current as a function of the electric field  $E_{SD}$  and of the Fermi level  $\epsilon_F$  for an elastic scattering  $l_e = 300$  nm. For the quasi-metallic tube (Qm), calculations are done using the semi-classical or the quantum approaches. The difference between the semi-classical and quantum calculations [dif. Sem-Quant (Qm)] is also shown and the current for this panel is multiplied by a factor 2. Calculations for the metallic tube are shown as a comparison.

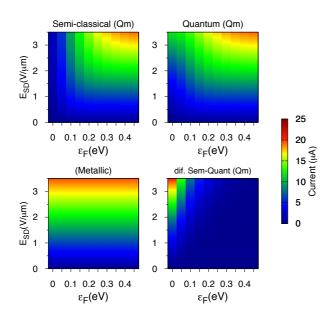


FIG. 7: (Color online) Current as a function of  $E_{SD}$  and  $\epsilon_F$  for an elastic scattering  $l_e = 50$  nm. Same caption as in Fig. 7.

with an electronic gap  $\Delta=50~{\rm meV}$  in the presence of impurities or defects which influence the transport by providing an elastic scattering channel for the carriers. Zener tunneling is relevant for small doping, when the Fermi en-

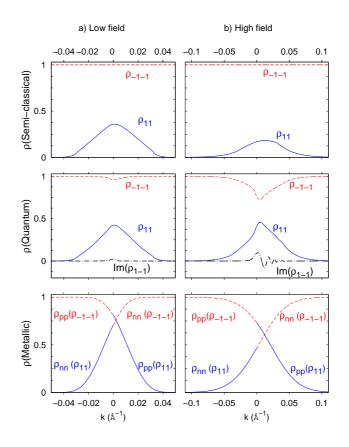


FIG. 8: (Color online) Equilibrium distribution functions for conduction ( $\rho_{11}$ ) and valence bands ( $\rho_{-1-1}$ ) and imaginary part of the off-diagonal (Im( $\rho_{1-1}$ )) of the density matrix. Calculations are done with  $l_e = 50$ nm and  $\epsilon_F = 0.05$  eV, for two different electric fields  $E_{SD}$ . The three panels in the left column correspond to  $E_{SD} = 0.5$  V/ $\mu$ m (low filed), while those on the right column to  $E_{SD} = 3.5$  V/ $\mu$ m (high field). The two panels of the topmost row are calculations done for Qm tubes within the semi-classical (BTE) approach. The middle row panels are Qm tubes done within the quantum approach (ME). The bottom row panels correspond to metallic tubes. In this case  $\rho_{nn}$  ( $\rho_{pp}$ ) is the distribution function of the band with negative (positive) velocity (see Fig. 1).

ergy lies in or close to the forbidden gap  $\Delta$ . In absence of elastic scattering (in high quality samples), the small size of the band gap of Qm tubes enables Zener tunnelling for realistic values of the the electric field (above  $\sim 1 \text{ V}/\mu\text{m}$ ). However, for such electric fields the scattering with the optical phonons (whose effect is underestimated in the present approach) tends to mask the Zener current. On the other hand, the presence of a strong elastic scattering (in low quality samples) further decreases the values of the field required to observe Zener tunnelling. Indeed, for elastic-scattering lengths of the order of 50 nm, Zener tunnelling affects the current/voltage characteristic already in the linear regime. In other words, Zener tunneling is made visible by defects in Qm tubes. This result is similar to what has been recently shown for graphene<sup>24</sup>.

- <sup>1</sup> Jean-Christophe Charlier, Xavier Blase and Stephan Roche, Rev. Mod. Phys., Volume 79, (2007)
- <sup>2</sup> M. Ouyang, J-L. Huang, C. L. Cheung, and C. M. Lieber, Science **2**92, 702 (2001)
- <sup>3</sup> P. Delaney, H. J. Choi, J. Ihm, S. G. Louie, M. L. Cohen, Nature **3**91, 466 (1998).
- <sup>4</sup> V V. Deshpande, B. Chandra, R. Caldwell, D S. Novikov, J. Hone and M. Bockrath, Science vol. **3**23, 106 (2009).
- <sup>5</sup> Z. Yao, C L. Kane and C. Dekker, Phys. Rev. Lett. 84, 2941 (2000).
- <sup>6</sup> C. Zener, Proc. Roy. Soc. (London) 145, 523 (1934).
- <sup>7</sup> A. V. Andreev, Phys. Rev. Lett. 99, 247204 (2007).
- <sup>8</sup> D. Jena, T. Fang, Q. Zhang, and H. Xing, Appl. Phys. Lett. 93, 112106 (2008).
- <sup>9</sup> A.W. Bushmaker, V.V. Deshpande, S. Hsieh, M.B. Bockrath, and S.B. Cronin, Nano Lett. **9**, 2862 (2009).
- <sup>10</sup> M. Lazzeri, S. Piscanec, F. Mauri, A. C. Ferrari, and J. Robertson, Phys. Rev. Lett. 95, 236802 (2005).
- <sup>11</sup> M. Lazzeri, F. Mauri, Phys. Rev. B. **7**3, 165419 (2006).
- <sup>12</sup> E. Pop, D. Mann, J. Cao, Q. Wang, K. Goodson, and H. Dai, Phys. Rev. Lett. **95**, 155505 (2005).
- <sup>13</sup> Castro Neto A. H., Guinea F., Peres N. M. R., Novoselov K. S. and Geim A. K., Rev. Mod. Phys. 81, 109 (2009)

- <sup>14</sup> J. B. Krieger and G. J. lafrate, Phys. Rev. B **3**3, 5494 (1986).
- <sup>15</sup> Fausto Rossi, Theory of Semiconductor Quantum Devices, Springer, 2011.
- <sup>16</sup> Fausto Rossi and Tilmann Kuhn, Rev. Mod. Phys. **7**4, (2002).
- $^{17}\,$  J. B. Krieger and G. J. lafrate, Phys. Rev. B 35, 9644 (1987).
- <sup>18</sup> R. Hübner and R. Graham, Phys. Rev. B **5**3, 4870 (1996).
- <sup>19</sup> Chihiro Hamaguchi, *Basic Semiconductor Physics*, Springer Berlin Heidelberg, 2010.
- <sup>20</sup> Mark Lundstrom and Jing Guo Nanoscale Transistors, Springer-verlag, 2006.
- <sup>21</sup> Kentaro Nomura and A. H. MacDonald, Phys. Rev. Lett 98 076602 (2007)
- <sup>22</sup> J-Y. Park, S. Rosenblatt, Y. Yaish, V. Sazonova, H. Üstunel, S. Braig, T. A. Arias, P. W. Brouwer, and P. L. McEuen, Nano. Lett. 4, 517 (2003).
- <sup>23</sup> A. Barreiro, M. Lazzeri, J. Moser, F. Mauri, and A. Bachtold, Phys. Rev. Lett. 103, 076601 (2009).
- <sup>24</sup> N. Vandecasteele, A. Barreiro, M. Lazzeri, A. Bachtold, and F. Mauri, Phys. Rev. B 82, 045416 (2010).
- <sup>25</sup> A. Svizhenko, M. P. Anantram, and T. R. Govindan, IEEE Trans. Nanotechnol. 4, 5 (September 2005), 557-562.