Novel Pauli-paramagnetic quantum phase in a Mott insulator

D. Watanabe^{1,*}, M. Yamashita^{1,2},* S. Tonegawa¹, Y. Oshima², H. M. Yamamoto^{2,3}, R. Kato², I. Sheikin⁴, K. Behnia⁵, T. Terashima⁶, S. Uji⁶, T. Shibauchi¹, and Y. Matsuda¹

¹Department of Physics, Kyoto University, Kyoto 606-8502, Japan

²RIKEN, Wako, Saitama 351-0198, Japan

³Institute for Molecular Science, Myodaiji, Okazaki 444-8585, Japan

⁴Grenoble High Magnetic Field Laboratory, CNRS, 38042 Grenoble Cedex 9, France

⁵LPEM (CNRS-UPMC), Ecole Supérieure de Physique et de Chimie Industrielles, 75005 Paris, France and

⁶National Institute for Materials Science, Ibaraki 305-0003, Japan

(Dated: September 13, 2018)

In Mott insulators, the strong electron-electron Coulomb repulsion prevents metallicity and charge excitations are gapped. In dimensions greater than one, their spins are usually ordered antiferromagnetically at low temperatures. Geometrical frustrations can destroy this long-range order, leading to exotic quantum spin liquid (QSL) states. However, their magnetic ground states have been a long-standing mystery. Here we show that a QSL state in the organic Mott insulator $EtMe_3Sb[Pd(dmit)_2]_2$ with two-dimensional triangular lattice 15-19 has Pauli-paramagnetic-like low-energy excitations, which are a hallmark of itinerant fermions. Our torque magnetometry down to low temperatures (30 mK) up to high fields (32 T) reveal distinct residual paramagnetic susceptibility comparable to that in a half-filled two-dimensional metal. This demonstrates that the system is in a magnetically gapless ground state, a critical state with infinite magnetic correlation length. Moreover, our results are robust against deuteration, pointing toward the emergence of an extended 'quantum critical phase', in which low-energy spin excitations behave as in paramagnetic metals with Fermi surface, despite the frozen charge degree of freedom.

At sufficiently low temperatures, condensed matter systems generally tend to order. QSLs are a prominent exception, in which no local order parameter is formed while the entropy vanishes at zero temperature. In two- or three-dimensional (2D or 3D) systems, it is widely believed that QSL ground states may emerge when interactions among the magnetic degrees of freedom are incompatible with the underlying crystal geometry. Typical 2D examples of such geometrically frustrated systems can be found in triangular and kagome lattices. Largely triggered by the proposal of the resonatingvalence-bond theory on spin-1/2 degrees of freedom residing on a 2D triangular lattice² and its possible application to high-transition-temperature superconductivity,²⁰ realizing/detecting QSLs has been a long-sought goal. Until now, quite a number of QSLs with various types of ground states have been proposed.²⁻¹⁴ but the lack of real materials had prevented us from understanding the nature of QSLs.

The two recently discovered organic Mott insulators, κ -(BEDT-TTF)₂Cu₂(CN)₃^{21–25} and EtMe₃Sb[Pd(dmit)₂]₂^{15–18} (see Fig. 1a), are very likely to be the first promising candidates to host a QSL in real bulk materials.¹⁹ In these systems, (BEDT-TTF)^{$\frac{1}{2}$ +} cations or Pd(dmit) $^{\frac{1}{2}}$ - anions are strongly dimerized and spin-1/2 units of (BEDT-TTF)₂ and [Pd(dmit)₂]₂ form 2D triangular structure. In both systems, nuclear magnetic resonance (NMR)^{15,21} and muon spin rotation^{24,25} measurements exhibit no sign of long-range magnetic ordering down to a very low temperature whose energy scale corresponds to

 $J/10,000~(J/k_B\sim250\,\mathrm{K}$ for both compounds), where J is the nearest-neighbour exchange coupling energy. These findings aroused great interest because even in a quantum spin-1/2 triangular lattice antiferromagnet, the frustration brought on by the nearest-neighbour Heisenberg interaction is known to be insufficient to destroy the long-range ordered ground state. Several classes of QSL states have been put forth to explain these exotic spin states, yet their ground state remains puzzling. Between the two compounds, EtMe₃Sb[Pd(dmit)₂]₂ appears to be more ideal to single out genuine features of the QSL, because more homogeneous QSL state can be attained at low temperatures. ¹⁷ In contrast, κ -(BEDT-TTF)₂Cu₂(CN)₃ has been reported to have an inhomogeneous and phase-separated spin state. ^{21,24}

What is remarkable in the QSL state of $EtMe_3Sb[Pd(dmit)_2]_2$ is the presence of the gapless excitations, which are highly mobile with long mean free path, as reported by thermal conductivity and heat capacity measurements. 18 However, there are two fundamental questions that still remain open. The first one is the magnetic nature of the gapless excitations, which cannot be obtained from the above measurements. Whether the excitations are magnetic or nonmagnetic bears direct implications on the spin-spin correlation function. The second question concerns the phase diagram; how the QSL varies when tuned by the non-thermal parameter, such as frustration, is the key to understanding the ground state. The uniform susceptibility in the low-temperature limit provides pivotal information on the magnetic character of the ground state. However, conventional measurements

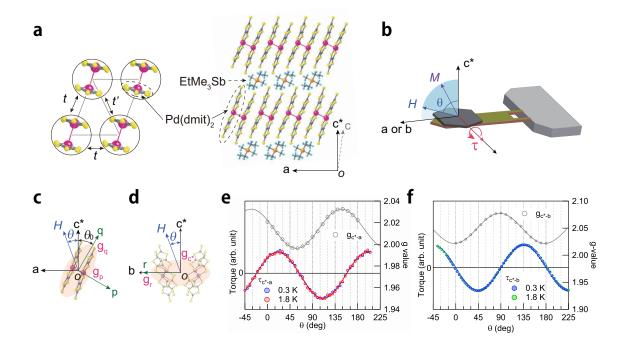


FIG. 1. Magnetic torque measurements in the QSL state of the organic Mott insulator with 2D triangular lattices. a, The crystal structure of EtMe₃Sb[Pd(dmit)₂]₂ that viewed from the b axis (right). The crystal consists of 2D layers of Pd(dmit)₂ molecules separated by the non-magnetic cation EtMe₃Sb. The c^* axis is defined as a perpendicular axis to the ab plane. In the Pd(dmit)₂ layer, the face-to-face pair of Pd(dmit)₂ anions are strongly dimerised (encircled) and spin-1/2 (one electron) units of encircled [Pd(dmit)₂]₂ form the triangular lattice. The ratio of the nearest-neighbour inter-dimer transfer integrals is estimated to be t'/t = 0.92 from the tight-binding calculations based on the crystallographic data at room temperatures, indicating a nearly-ideal triangular structure. b, Schematic drawing of torque measurements using a cantilever. By rotating magnetic field from the c^* axis to a or b axis, the magnetic torque component perpendicular to the rotating field plane is measured as a function of the polar angle θ . c, d, The gyromagnetic ratio (g-factor) of [Pd(dmit)₂]₂ with spin-1/2. The principal axes of g-tensor denoted by p, q and $r(\parallel b)$ do not coincide with crystallographic axes. The spheroidal pink shaded regions represent the anisotropy of g-factor (Supplementary Information). e,f , Angular variation of magnetic torque (filled circles, left axis) and the g-factor determined by the electron paramagnetic resonance at 4.2 K (open circles, right axis) when the magnetic field is rotated within the $c^* - a$ plane (e) and $c^* - b$ plane (f). The solid lines are fits to the sin 2θ dependence.

using SQUID magnetometer are susceptible to paramagnetic contributions due to impurities. Indeed, for $EtMe_3Sb[Pd(dmit)_2]_2$, the temperature region of importance is below ~5 K, but SQUID signal is dominated by the paramagnetic contributions residing on the non-magnetic cation EtMe₃Sb layers. ¹⁶ To resolve the intrinsic magnetic susceptibility of the QSL in single crystalline samples, we performed the magnetic torque τ measurements by using micro-cantilever method²⁶ (Fig. 1b), which is the cross product of the applied field H and the magnetization M ($M_i = \sum_i \chi_{ij} H_j$ where χ_{ij} is the spin susceptibility tensor diagonalised along the magnetic principal axes, see Figs. 1c and d) as $\tau = \mu_0 V M \times H$, where μ_0 is the permeability of vacuum and V is the sample volume. The most advantage of this method is that the large Curie contribution from impurity spins is cancelled out (Supplementary Information).

Figures 1e and f depict the magnetic torque curves of EtMe₃Sb[Pd(dmit)₂]₂ (h₉-dmit) when the magnetic field

of $\mu_0 H = 7\,\mathrm{T}$ is rotated within the ac^* and bc^* plane, where θ is the polar angle measured from the c^* axis. In these figures, we also plot the angular dependence of the gyromagnetic ratio (g-factor) arising from the spin-1/2 of $[\mathrm{Pd}(\mathrm{dmit})_2]_2$ dimers. The uniform susceptibility χ_{\perp} and magnetization M_{\perp} perpendicular to the ab plane ($\parallel c^*$ axis) can be determined from the torque and g-factors (Supplementary Information). Figures 2a and b depict the temperature dependence of χ_{\perp} at $\mu_0 H = 7\,\mathrm{T}$ and the field dependence of M_{\perp} at $T = 30\,\mathrm{mK}$, respectively, for pristine crystal (h_9 -dmit) and its deuterated compound (d_9 -dmit), which has different degrees of geometrical frustration. The absolute value of χ_{\perp} is nearly 1.5 times larger than χ of polycrystalline samples of h_9 -dmit determined by the SQUID magnetometer (Fig. 2a).

The most notable features are (i) χ_{\perp} is temperature independent below 2 K and remains finite in zero temperature limit (Fig. 2a) and (ii) M_{\perp} increases nearly linearly with the applied field up to 17 T (Fig. 2b). In the dmit materials the orbital paramagnetic (Van Vleck) suscep-

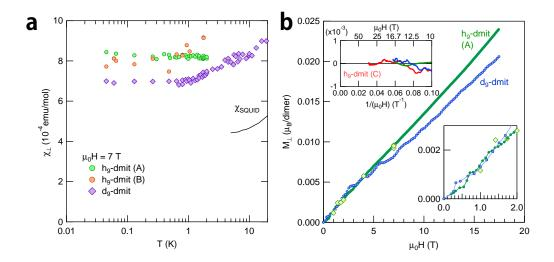


FIG. 2. Magnetic susceptibility and magnetization in the QSL state of EtMe₃Sb[Pd(dmit)₂]₂ and its deuterated compound. a, Temperature dependence of χ_{\perp} of two crystals of pristine material (h₉-dmit (A), h₉-dmit (B)) and a deuterated sample (d₉-dmit) determined by the torque curves at 7 T. The solid line is the susceptibility data of polycrystalline sample measured by the SQUID magnetometer, ¹⁵ where the large Curie contribution from impurities has been subtracted. b, Field dependence of magnetization M_{\perp} determined from χ_{\perp} of pristine (h₉-dmit (A), h₉-dmit (C)) and deuterated (d₉-dmit) samples. The data shown as filled circles ($T = 30 \,\text{mK}$) were taken by sweeping field at a fixed angle θ . The light green diamonds show the amplitude of the whole torque curves $\tau(\theta)$ at 50 mK for h₉-A sample. The lower inset shows M_{\perp} in the low field region. The upper inset is the deviation from the high-field linear dependence plotted against the inverse field. The data up to 35 T (for h₉-dmit (C)) show no apparent quantum oscillations.

tibility is very small (Supplementary Information), and thus the spin (Pauli) paramagnetism should be responsible for the observed temperature-independent and fieldlinear paramagnetic response. These results in the lowtemperature limit provide direct evidence of the presence of low-lying gapless 'magnetic' excitations. It is also clear that the gapless excitations observed in the thermal conductivity 16 and the heat capacity 18 measurements contain the magnetic ones. As the spin gap Δ is inversely proportional to the magnetic correlation length ξ , this spin-gapless QSL state has infinite ξ . Therefore the presence of the gapless magnetic excitations is of crucially importance, as it immediately indicates that the QSL is in a critical state where the spin-spin correlation function decays with distance r in an anomalous nonexponential manner: a simple example is the power-law decay $\langle S^z(r)S^z(0)\rangle \propto r^{-\eta}$ with $\eta > 0$ for the so-called algebraic spin liquid.⁴ While NMR measurements report an anomaly at 1 K, ¹⁷ no anomaly is observed in the magnetic susceptibility, which is consistent with the thermal conductivity¹⁶ and specific heat measurements.¹⁸ This indicates that the NMR anomaly at 1K is not a signature of the thermodynamic transition, but a phenomenon which may be related to the slow spin dynamics of the QSL.

There are two possible phase diagrams for the QSL as a function of frustration, as illustrated in Figs. 3a and b. With increasing frustration, a magnetically ordered phase with broken symmetry is destroyed at a critical value, beyond which a QSL phase without broken sym-

metry appears. The first case is that a gapless QSL with infinite ξ emerges only at a quantum critical point (QCP),²⁷ beyond which the spin-gapped QSL with finite ξ appears (Fig. 3a). In this case the QSL is placed in a category of topological spin liquid in which spin correlation function decays exponentially with distance as $\exp(-r/\xi)$ except at QCP. The second case is that there is an extended critical 'phase', where the gapless QSL with infinite correlation length is stably present (Fig. 3b). These two cases can be distinguished by comparing χ_{\perp} of h₉-dmit and d₉-dmit at $k_BT \ll J$, because deuteration of the Me groups in EtMe₃Sb[Pd(dmit)₂]₂ changes the degrees of geometrical frustration by reducing t'/t.¹⁸ As shown in Figs. 2a and b, both h₉- and d₉-dmit crystals exhibit essentially the same paramagnetic behaviours with no spin gap, indicating that both materials are in a critical state down to $k_BT \sim J/10,000$. These results lead us to conclude the presence of an extended quantum critical phase of the spin-gapless QSL (Fig. 3b).

The presence of a stable QSL 'phase' with gapless magnetic excitations is hard to explain in the conventional bosonic picture. Within this picture, when the magnetic long-range order is established, the gapless Nambu-Goldstone bosons, i.e. magnons, would arise as the consequence of the spontaneous symmetry breaking of the spin SU(2) symmetry. When the system evolves into the QSL state with no symmetry breaking, the common wisdom is that both of the magnetic order and Nambu-Goldstone bosons disappear at the same time. This implies that the presence of gapless QSL phase has some exotic ele-

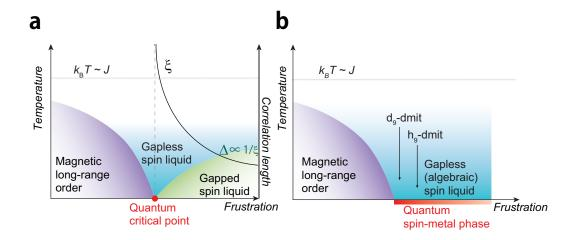


FIG. 3. Schematic phase diagrams of temperature versus frustration for Mott insulating antiferromagnets with 2D triangular lattice. The QSL appears in two distinctly different ways. \mathbf{a} , The ordered ground state (with no gap) immediately evolves into a gapped QSL. A gapless QSL, in which the spin correlation decays algebraically with distance, appears only at the QCP, which is the border between the ordered state and the gapped QSL state. In this case, the observation of the critical gapless QSL requires fine tuning of the material parameters. \mathbf{b} , An extended quantum critical 'phase', where the gapless QSL with infinite correlation length is present, appears beyond a critical value. The fact that both h₉-dmit and d₉-dmit with different degrees of frustration exhibit essentially the same paramagnetic behaviours with no spin gap indicates that both materials are in the same critical state. This leads us to conclude the presence of quantum critical phase (\mathbf{b}), rather than a quantum critical point (\mathbf{a}), in EtMe₃Sb[Pd(dmit)₂]₂.

mentary excitations. Among them, 'spinon' excitation, which is a chargeless spin-1/2 quasiparticle (half of the magnons), has been discussed extensively. In theories of the QSL with the bosonic spinons, the magnetic order is described by the Bose-Einstein condensation (BEC)²⁸ of the bosonic spinons. When the magnetic order is destroyed or the BEC disappears, the bosonic spinons in the resulting QSL can only be gapless at the critical point beyond which they become gapped.⁵ The presence of an extended region of spin-gapless QSL phase at zero or very low temperatures, therefore, would suggest that the underlying QSL phase may be better described by the QSL with fermionic spinons.^{6,9}

Indeed, the gapless magnetic excitations bears some resemblance to the elementary excitations in the spin channel of metals with Fermi surface, i.e. Pauli paramagnetism. Here we examine a thermodynamic test simply by analysing the data in accordance with the assumptions that the elementary quasiparticles in the QSL phase are 2D fermions with Fermi surface, even though the system is an insulator (see Supplementary Information for detail calculations). Using $\chi_{\perp} = 8.0(5) \times 10^{-4}$ emu/mol (Fig. 2a), the specific heat coefficient of the fermionic excitations, which corresponds to the Sommerfeld constant in metals, is estimated to be $\approx 56 \,\mathrm{mJ/K^2mol}$. This value is of the same order of magnitude reported by the heat capacity measurements. 18 Moreover, the Fermi temperature, which is predicted to be the order of magnitude of J/k_B ($\sim 250 \, \mathrm{K}$), 29 is estimated to be $\sim 480 \, \mathrm{K}$. Thus, although the present simple estimations should be

scrutinized, these thermodynamic quantities appear to be quantitatively consistent with the theory of the QSL that possesses a spinon Fermi surface. In d₉-dmit, while γ -value is enhanced by nearly twice, ¹⁸ χ_{\perp} is reduced by nearly 15%, compared with h₉-dmit. This may indicate that the nonmagnetic excitations, which enter not in χ_{\perp} but in γ , are enhanced close to the magnetic end point, whose origin deserves further studies.

The most direct evidence of the presence of the Fermi surface may be given by the quantum oscillation measurements.³⁰ To search such oscillations, we have measured the torque up to $\mu_0 H = 32\,\mathrm{T}$ at 30 mK (Supplementary Information). We find an extended paramagnetic response up to the highest field, but no discernible oscillation is observed within the experimental resolution (inset in Fig. 2b). A possible explanation for this is that the coupling between the applied magnetic field and the gauge flux which causes the quantum oscillations is very small.

The presently revealed extended Pauli-paramagnetic quantum phase bears striking resemblance to metals with Fermi surface rather than insulators even though the charge degrees of freedom are frozen. We also emphasise that the presence of such a novel quantum phase might provide profound implications on the physics of other class of strongly interacting many-body systems in the vicinity of the end point of long-range order as well as the exotic quantum spin systems.

ACKNOWLEDGMENTS

We thank fruitful discussion with L. Balents, S. Fujimoto, T. Goto, M. Imada, N. Kawakami, Y. B. Kim, P. A. Lee, R. Moessner, N. Nagaosa, T. Sasaki, T. Senthil, and K. Totsuka. This research has been supported through Grant-in-Aid for the Global COE program "The Next Generation of Physics, Spun from Universality and Emergence" from MEXT of Japan, KAKENHI from JSPS, and grant-in-aid for Scientific Research on Innovative Areas (No. 20110003) from the Ministry of Education, Culture, Sports, Science and Technology (MEXT).

I. SUPPLEMENTARY INFORMATION

A. Methods

Single crystals of EtMe₃Sb[Pd(dmit)₂]₂ (Et = C₂H₅, Me = CH₃, dmit = 1,3-dithiole-2-thione-4,5-dithiolate) were grown by the air-oxidation method. This material has a layered structure (space group C2/c) with the lattice parameters $a=14.515\,\text{Å},\ b=6.408\,\text{Å},\ \text{and}$ the inter-layer distance $d=c^*/2=18.495\,\text{Å}$. The deuterated crystals of d₉-EtMe₃Sb[Pd(dmit)₂]₂ were prepared by the same method using (Et(CD₃)₃Sb)₂[Pd(dmit)₂]₂. The deuterium atoms were introduced by CD3I (99.5%D). Typical sample size is $\sim 1\,\text{mm} \times 1\,\text{mm} \times 0.05\,\text{mm}.$

All magnetic torque measurements were carried out by attaching one single crystal to a cantilever with a tiny amount of grease. Piezo-resistive cantilevers were used in the measurements at Kyoto University ($\mu_0 H < 7\,\mathrm{T}$, $T>0.3\,\mathrm{K}$) and at NIMS ($\mu_0 H < 17\,\mathrm{T}$, $30\,\mathrm{mK} \le T \le 1\,\mathrm{K}$). In the measurement at High magnetic field facility at Grenoble ($30\,\mathrm{mK} \le T \le 1\,\mathrm{K}$), magnetic fields up to $32\,\mathrm{T}$ were provided by a resistive magnet and a capacitance-sensing metallic cantilever was used. To determine the absolute value of χ_\perp (Fig. 2a), sensitivities of the each cantilever were calibrated in situ by detecting $\sin\theta$ oscillation due to the sample mass at zero field. Thermal equilibrium between samples and cryostat at the lowest temperature was ensured by immersing the whole setup into the mixture of the dilution refrigerator.

Electron paramagnetic resonance (EPR) measurements have been performed in RIKEN by using a conventional X-band EPR spectrometer (JEOL, JES-RE3X) equipped with a continuous He-flow cryostat. The angular dependence measurement of the g-value was carried out using the same single crystal at 4 K, and the g-value for each angle has been precisely obtained from the correction using the Mn^{2+} field marker.

B. Determination of susceptibility from the torque measurements

Here, we describe how we determine the uniform susceptibility χ_{\perp} and magnetization M_{\perp} from the torque measurements.

By adopting principal axes of g-factor (p, q) and $r = p \times q$ as shown in Fig. 1c and d) as orthogonal coordinate system, the spin susceptibility tensor can be diagonalized as

$$\boldsymbol{M} = \begin{pmatrix} \chi_{pp} & 0 & 0 \\ 0 & \chi_{qq} & 0 \\ 0 & 0 & \chi_{rr} \end{pmatrix} \boldsymbol{H}. \tag{1}$$

The torque detected by the cantilever method is a component perpendicular to the field-rotating plane (Fig. 1b). For the $c^* - a$ rotation this is given as

$$\tau_{c^*-a}(\theta) = (\mathbf{c}^* \times \mathbf{a}) \cdot (\mathbf{M} \times \mathbf{H})$$

$$= \frac{1}{2} \mu_0 H^2 V(\chi_{qq} - \chi_{pp}) \sin 2(\theta + \theta_0),$$
 (3)

and for the $c^* - b$ rotation we obtain

$$\tau_{c^*-b}(\theta) = (\mathbf{c}^* \times \mathbf{b}) \cdot (\mathbf{M} \times \mathbf{H})$$

$$= \frac{1}{2} \mu_0 H^2 V(\chi_{pp} \sin^2 \theta_0 + \chi_{qq} \cos^2 \theta_0 - \chi_{rr}) \sin 2\theta.$$
(5)

These equations show that the torque should have a sinusoidal shape with two-fold oscillation crossing zero at the maximum and minimum positions of the g-factor. This is exactly what we observed (Fig. 1:e and f). This indicates that the susceptibility can be diagonalized as in Eq. (1) and that the anisotropy of the g-factor is the origin of the anisotropy of the susceptibility in this spin liquid system.

Having established that the magnetic susceptibility reflects the anisotropy of g-factor, we assume that the susceptibility is proportional to the square of the g-factor $(\chi_{ii} = g_{ii}^2 \tilde{\chi})$ as in conventional paramagnetic systems. Then χ_{ij} can be obtained by the reduced susceptibility $\tilde{\chi}$, which is determined from τ_{c^*-a} and τ_{c^*-b} as

$$\tau_{c^*-a}(\theta) = \frac{1}{2}\mu_0 H^2 V(g_{qq}^2 - g_{pp}^2) \tilde{\chi} \sin 2(\theta + \theta_0)$$

$$\tau_{c^*-b}(\theta) = \frac{1}{2}\mu_0 H^2 V(g_{pp}^2 \sin^2 \theta_0 + g_{qq}^2 \cos^2 \theta_0 - g_{rr}^2) \tilde{\chi} \sin 2\theta$$
(7)

where the principal values of g-factor and θ_0 are provided by the electron paramagnetic resonance measurements (Fig. 1e and f) as $g_{pp}=1.9963,\ g_{qq}=2.0325,\ g_{rr}=2.0775,\ g_{c^*c^*}=2.0217$ and $\theta_0=32$ degree. The susceptibility for the magnetic field perpendicular to the basal plane is, therefore, given by

$$\chi_{\perp} = g_{c^*c^*}^2 \tilde{\chi}, \qquad M_{\perp} = \chi_{\perp} H. \tag{8}$$

The two independent measurements τ_{c^*-a} and τ_{c^*-b} give quantitatively consistent results for χ_{\perp} (red and green circles in Fig. 2a, respectively), confirming the validity of our analysis.

C. Origin of the paramagnetic susceptibility

The obtained $\chi_{\perp}(T)$ in the spin-liquid state of $\operatorname{EtMe_3Sb}[\operatorname{Pd}(\operatorname{dmit})_2]_2$ is nearly temperature-independent at low temperatures below $\sim 2\,\mathrm{K}$. This immediately indicates that in the torque measurements, the Curie contribution from the free spins of the impurities is almost exactly cancelled out. This indicates that such free spins are not subject to the g-factor anisotropy, which may be explained if the impurity spins reside at the $\operatorname{EtMe_3Sb}$ cation site between the dmit layers. The absence of the Curie term is also confirmed from the field-linear magnetization without saturation in a wide field range covering large B/T ratios, which cannot be fitted by the Brillouin function.

The paramagnetic temperature-independent susceptibility, in general, may be originated from the orbital Van Vleck susceptibility and the spin Pauli susceptibility. However, the Van Vleck term is found to be negligibly small in the closely related isostructural material Et₂Me₂Sb[Pd(dmit)₂]₂ with slightly different cations Et₂Me₂Sb. In this material, a large spin gap is formed below the first-order transition at $\sim 70 \,\mathrm{K}$, which has been attributed to the charge disproportionation in $[Pd(dmit)_2]_2$ anions. The susceptibility jumps from the value close to the present EtMe₃Sb[Pd(dmit)₂]₂ case at high temperature to almost zero below the transition, indicating the absence of the Van Vleck paramagnetic susceptibility.³¹ This strongly suggests that the sizable paramagnetic temperature-independent susceptibility in the spin liquid state of EtMe₃Sb[Pd(dmit)₂]₂ can be fully attributed to the spin Pauli susceptibility. We also note that the diamagnetic Landau susceptibility, if present, should give a very minor correction to the Pauli susceptibility, because we did not observe the quantum oscillations at high magnetic fields.

D. Estimation of thermodynamic quantities of 2D Fermion from χ_\perp

Here we explain the estimations of the specific heat coefficient (γ) and the Fermi temperature (T_F) by assuming the system can be described by simple 2D fermions with Fermi surface as in conventional metals, even though the system is an insulator. The Pauli susceptibility is given by

$$\chi_{\perp} = \frac{1}{4} g_{c^*}^2 \mu_B^2 D(\varepsilon_F), \tag{9}$$

where ε_F is the Fermi energy, $D(\varepsilon_F)$ is the density of states and μ_B is the Bohr magneton. In 2D systems, $D(\varepsilon_F) = n/\varepsilon_F$ where n is the number of fermion (spin) per volume. Using $\chi_{\perp} = 8.0(5) \times 10^{-4}$ emu/mol (Fig. 2a), the specific heat coefficient of the fermionic excitations, which corresponds to the Sommerfeld constant in metals,

yielded by the equation

$$\gamma = \frac{1}{3}\pi^2 k_B^2 D(\varepsilon_F) = \frac{1}{3}\pi^2 k_B^2 \frac{4\chi_\perp}{g_{c^*}^2 \mu_B^2} \sim 56 \text{ mJ/K}^2 \text{ mol}$$
(10)

This value is of the same order of magnitude as the values reported by the heat capacity measurements. Provided that a substantial portion of the gapless excitations observed by specific heat is magnetic, the γ and χ_{\perp} values result in a Wilson ratio close to unity, which is a basic properties of metals. The Fermi temperature, given by the relation

$$T_F = \varepsilon_F / k_B = \frac{g_{c^*}^2 \mu_B^2}{4\chi_{\perp} k_B} \sim 480 \,\mathrm{K},$$
 (11)

which is in the same order as $J/k_B \sim 250$ K.

E. Search for quantum oscillations

To find a quantum oscillation due to a spinon Fermi surface, the magnetic torque of the pristine sample (h₉-dmit (C)) was measured up to 32 T. The magnetization M_{\perp} is estimated from the torque as described in section IB. After subtracting the background signal determined by a linear approximation to data above 12 T, the data is plotted as a function of 1/H as red line in the upper inset of Fig. 2b. However, no discernible oscillation is observed within the experimental resolution.

An important requirement to observe the quantum oscillation in the torque (de Haas-van Alphen effect) in a metal is a long mean free path $\ell = v_F \tau$ (v_F is the Fermi velocity and τ is the scattering time) to satisfy that $\omega_c \tau = \frac{eB\tau}{m^*} = \mu B$ exceeds unity, where ω_c is the cyclotron frequency, m^* is the effective mass and μ is the mobility. In a simple metal, the mobility can be estimated by using the residual thermal conductivity κ_0/T , the Sommerfeld constant γ , and the Fermi energy ε_F through

$$\mu = \frac{e\tau}{m^*} = \frac{3\kappa_0/T}{2\gamma\varepsilon_F}.$$
 (12)

By using $\kappa_0/T \approx 0.2 \, \mathrm{W/K^2m},^{16} \gamma \approx 20 \, \mathrm{mJ/K^2mol},^{18}$ and $\varepsilon_F/k_B \sim 480 \, \mathrm{K}$ estimated by the present susceptibility measurements, we can roughly estimate $\mu \sim 0.18 \, \mathrm{T^{-1}}$ in the spin-liquid state of EtMe₃Sb[Pd(dmit)₂]₂. This yields $\omega_c \tau > 5$ at 32 T, which strongly suggests that the impurity scattering effect is not the main origin of the absence of the quantum oscillations.

A possible explanation for the absence of the quantum oscillations is that the coupling between the applied magnetic field and the gauge flux which causes the quantum oscillations is very small. This seems to be consistent with the fact that our torque curves can be described only by the g-factor anisotropy, without showing any contribution from the orbital (spinon) motion in the 2D plane. We also point out that the thermal Hall effect in this material is negligibly small compared with a theoretical suggestion, ²⁹ which may be originated from the same physics.

- * These authors contributed equally to this work. Correspondence and requests for materials should be addressed to T.S. (email: shibauchi@scphys.kyoto-u.ac.jp) or to Y.M. (email: matsuda@scphys.kyoto-u.ac.jp).
- Balents, L. Spin liquids in frustrated magnets. *Nature* 464, 199-208 (2010).
- ² Anderson, P. W. Resonating valence bonds: A new kind of insulator. *Mater. Res. Bull.* 8, 153-160 (1973).
- Moessner, R. & Sondhi, S. L. Resonating valence bond phase in the triangular lattice quantum dimer model. *Phys. Rev. Lett.* 86, 1881-1884 (2001).
- Wen, X. G. Quantum orders and symmetric spin liquids. Phys. Rev. B 65, 165113 (2002).
- ⁵ Qi, Y., Xu, C., & Sachdev, S. Dynamics and transport of the Z₂ spin liquid: Application to κ-(ET)₂Cu₂(CN)₃. Phys. Rev. Lett. 102, 176401 (2009).
- ⁶ Block, M. S., Sheng, D. N. Motrunich, O. I., & Fisher, M. P. A. Spin Bose-Metal and Valence Bond Solid phases in a spin-1/2 model with ring exchanges on a four-leg triangular ladder. *Phys. Rev. Lett.* **106**, 157202 (2011).
- Morita, H., Watanabe, S., & Imada, M. Nonmagnetic insulating states near the Mott transitions on lattices with geometrical frustration and implications for κ-(ET)₂Cu₂(CN)₃. J. Phys. Soc. Jpn. 71, 2109-2112 (2002).
- Motrunich, O. I. Variational study of triangular lattice spin-1/2 model with ring exchanges and spin liquid state in κ-(ET)₂Cu₂(CN)₃. Phys. Rev. B 72, 045105 (2005).
- ⁹ Lee, S.-S. & Lee, P. A. U(1) gauge theory of the Hubbard model: Spin liquid states and possible application to κ-(ET)₂Cu₂(CN)₃. Phys. Rev. Lett. **95**, 036403 (2005).
- Yoshioka, T., Koga, A., & Kawakami, N. Quantum phase transitions in the Hubbard model on a triangular lattice. *Phys. Rev. Lett.* **103**, 036401 (2009).
- Potter, A.C., Barkeshli, M., McGreevy, J., & Senthil, T. Quantum spin liquids and the metal-insulator transition in doped semiconductors. Preprint at arXiv:1204.1342 (2012).
- Misguich, G., Lhuillier, C., Bernu, B., & Waldtmann, C. Spin-liquid phase of the multiple-spin exchange Hamiltonian on the triangular lattice *Phys. Rev. B.* 60, 1064-1074 (1999).
- ¹³ Kyung, B., & Tremnlay, A.-M.S. Mott Transition, Anti-ferromagnetism, and d-Wave Superconductivity in Two-Dimensional Organic Conductors *Phys. Rev. Lett.* **97**, 046402 (2006).
- ¹⁴ Lawler, M. J., Paramekanti, A., Kim, Y. B., & Balents, L. Gapless spin liquids on the three dimensional hyperkagome lattice of Na₄Ir₃O₈. *Phys. Rev. Lett.* **101**, 197202 (2008).
- ¹⁵ Itou, T., Oyamada, A., Maegawa, S., Tamura, M. & Kato, R. Quantum spin liquid in the spin-1/2 triangular antifer-

- romagnet $EtMe_3Sb[Pd(dmit)_2]_2$. Phys. Rev. B **77**, 104413 (2008).
- Yamashita, M. *et al.* Highly mobile gapless excitations in a two-dimensional candidate quantum spin liquid. *Science* **328**, 1246-1248 (2010).
- ¹⁷ Itou, T., Oyamada, A., Maegawa, S. & Kato, R. Instability of a quantum spin liquid in an organic triangular-lattice antiferromagnet. *Nature Phys.* 6, 673-676 (2010).
- Yamashita, S. et al. Gapless spin liquid of an organic triangular compound evidenced by thermodynamic measurements. Nature Commun. 2, 275 (2011).
- ¹⁹ Kanoda, K. & Kato, R. Mott physics in organic conductors with triangular lattices. *Annu. Rev. Condens. Matter Phys.* 2, 167-188 (2011).
- ²⁰ Lee, P. A., Nagaosa, N. & Wen, X. G. Doping a Mott insulator: Physics of high-temperature superconductivity. *Rev. Mod. Phys.* **78**, 17-85 (2006).
- ²¹ Shimizu, Y., Miyagawa, K., Kanoda, K., Maesato, M. & Saito, G. Emergence of inhomogeneous moments from spin liquid in the triangular-lattice Mott insulator κ-(ET)₂Cu₂(CN)₃. Phys. Rev. B 73, 140407 (2006).
- ²² Yamashita, S. *et al.* Thermodynamic properties of a spin-1/2 spin-liquid state in a κ -type organic salt. *Nature Phys.* 4, 459-462 (2008).
- ²³ Yamashita, M. et al. Thermal-transport measurements in a quantum spin-liquid state of the frustrated triangular magnet κ-(ET)₂Cu₂(CN)₃. Nature Phys. 5, 44-47 (2009).
- Nakajima, S. et al. Microscopic phase separation in triangular-lattice quantum spin magnet κ-(BEDT-TTF)₂Cu₂(CN)₃ probed by muon spin relaxation. J. Phys. Soc. Jpn. 81, 063706 (2012).
- ²⁵ Pratt, F. L. et al. Magnetic and non-magnetic phases of a quantum spin liquid. Nature 471, 612-616 (2011).
- Okazaki, R. et al. Rotational symmetry breaking in the hidden-order phase of URu₂Si₂. Science **331**, 439-442 (2011).
- ²⁷ See, for example, Sachdev, S. Quantum Phase Transitions (Cambridge Univ. Press, Cambridge, 1999).
- ²⁸ Giamarchi, T., Rüegg, C., Tchernyshyov, O. Bose-Einstein condensation in magnetic insulators. *Nature Phys.* 4, 198-204 (2008).
- ²⁹ Katsura, H., Nagaosa, N. & Lee, P. A. Theory of the thermal Hall effect in quantum magnets. *Phys. Rev. Lett.* **104**, 066403 (2010).
- Motrunich, O. I. Orbital magnetic field effects in spin liquid with spinon Fermi sea: Possible application to κ-(ET)₂Cu₂(CN)₃. Phys. Rev. B 73, 155115 (2006).
- Tamura, M. & Kato, R. Spin-1/2 Heisenberg antiferromagnets on anisotropic triangular lattice, [Pd(dmit)₂] salts: How do they release frustration? *Polyhedron* 24, 2817-2820 (2005).