Transport Measurement of Andreev Bound States in a Kondo-Correlated Quantum Dot

Bum-Kyu $\mathrm{Kim},^{1,\,2}$ Ye-Hwan $\mathrm{Ahn},^{1,\,3}$ Ju-Jin $\mathrm{Kim},^2$ Mahn-Soo Choi,^3 Myung-Ho

Bae,¹ Kicheon Kang,⁴ Jong Soo Lim,⁵ Rosa López,^{5,6} and Nam Kim¹

¹Korea Research Institute of Standards and Science, Daejeon 305-340, Republic of Korea

²Chonbuk National University, Jeonju 561-756, Republic of Korea

³Department of Physics, Korea University, 15-ka Anam-dong, Seoul 136-701, Republic of Korea

⁴Department of Physics, Chonnam National University, Gwangju 500-757, Republic of Korea

⁵Institut de Física Interdisciplinar i de Sistemes Complexos IFISC (CSIC-UIB)

⁶Departament de Física, Universitat de les Illes Balears

(Dated: June 21, 2021)

We report non-equilibrium transport measurements of gate-tunable Andreev bound states in a carbon nanotube quantum dot coupled to two superconducting leads. In particular, we observe clear features of two types of Kondo ridges, which can be understood in terms of the interplay between the Kondo effect and superconductivity. In the first type (type I), the coupling is strong and the Kondo effect is dominant. Levels of the Andreev bound states display anti-crossing in the middle of the ridge. On the other hand, crossing of the two Andreev bound states is shown in the second type (type II) together with the $0-\pi$ transition of the Josephson junction. Our scenario is well understood in terms of only a single dimensionless parameter, $k_B T_K^{min}/\Delta$, where T_K^{min} and Δ are the minimum Kondo temperature of a ridge and the superconducting order parameter, respectively. Our observation is consistent with measurements of the critical current, and is supported by numerical renormalization group calculations.

PACS numbers: 73.23.-b, 73.63.Kv, 03.65.Yz

In an Andreev reflection process at the interface between a normal metal (or any other non- superconducting region) and a superconductor (S), an electron in the normal region is converted to a Cooper pair necessitating a reflection of a hole. Multiple Andreev reflections (MAR) play a central role in finite-bias transport through a non-superconducting region sandwiched by two superconducting leads [1–5]. Contrary to MAR peaks at finite bias, Andreev bound states (ABS) are formed as a result of coherent superposition of all possible Andreev reflection processes (to the infinite number). So far ABS have been observed either in equilibrium across two superconducting electrodes [6], or in a system with only one superconducting lead [7, 8]. The interplay of ABS with the Kondo effect in S-quantum dot (QD)-S is an interesting issue, particularly in the context of the $0-\pi$ transition [9–14]. The " π state", exhibiting the reversed sign of the Josephson current of S-QD-S, originates from an unpaired electron spin in a strongly interacting QD [9, 10]. The usual "0 state" is recovered due to the Kondo screening in the strong coupling limit. Theoretically, it has been shown that this $0-\pi$ transition is followed by the level crossing of two ABS [15]. Interestingly, the nature of the ground state is switched between the "0-state" and the " π -state" at the ABS crossing point. However, simultaneous observation of ABS level crossing and the $0-\pi$ transition has never been achieved experimentally.

In this Letter, we report a clear signature of a gatetunable ABS in non-equilibrium transport through a carbon nanotube QD asymmetrically coupled to two superconducting leads. In particular, we show that a non-equilibrium transport measurement probes the ABS (which is regarded as an equilibrium property) together with the 0- π transition in Josephson critical current (I_c) measurement. Further, we find that the interplay between ABS and the Kondo correlation plays a major role in transport. This leads to the two different prototypes of the Kondo ridges depending on the ratio $k_B T_K^{min}/\Delta$. T_K^{min} and Δ represent the minimum Kondo temperature of the ridge and the superconducting order parameter, respectively. "type-I" Kondo ridge with a stronger coupling $(k_B T_K^{min}/\Delta \gtrsim 0.8)$ displays an anti-crossing of ABS, where the Josephson junction is always in the "0 state". On the other hand, "type-II" Kondo ridge with a weaker coupling $(k_B T_K^{min}/\Delta \lesssim 0.8)$ shows a crossing of ABS, which is directly related to the $0-\pi$ transition of the Kondo-correlated Josephson junction. Our transport data clearly show two types of the Kondo ridge in a single sample. This scenario is confirmed by our measurement of gate-dependent Josephson critical current I_c along the ridge. In addition, our experimental result is supported by numerical renormalization group (NRG) calculations.

Experimental setup. - Carbon nanotubes (CNTs) are grown by the conventional chemical vapor deposition method on SiO₂/Si (500 nm/ 500 μ m) wafer [16]. A CNT is located by atomic force microscopy. Contact electrodes (10 nm/80 nm Ti/Al bilayer) are subsequently realized by electron-beam lithography and successive electron beam evaporation processes [17]. Ti layer is used as an adhesion layer between the superconducting Al layer and CNT. The superconducting transition temperature T_c of the bilayer is about 1.1 K. All measurements are

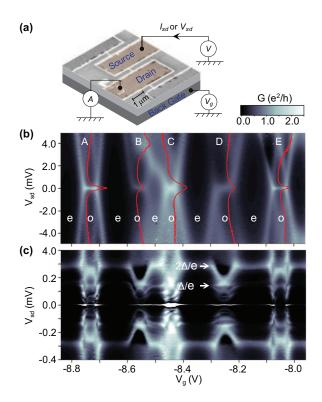


FIG. 1: (a) Schematic of the measurement configuration. Highly doped Si wafer and SiO₂ layer are used as a back gate and an insulating barrier, respectively. Channel length of the CNT is designed to be 300 nm. Diameter of the CNT ~1.5 nm is measured by AFM. Differential conductance dI/dV_{sd} plot as a function of V_{sd} and V_g is displayed (b) for normal (with magnetic field B ~ 1 kG), and (c) for superconducting states at zero field, respectively. The letters 'e' and 'o' denote the even and odd number states, respectively. Bias voltages corresponding to Δ/e and $2\Delta/e$ (with $\Delta \sim 140 \ \mu eV$) are indicated by arrows in (c). Red curves in (b) correspond to dI/dV_{sd} vs. V_{sd} in the middle of the Kondo ridges A - E.

performed at a base temperature below 100 mK in a dilution refrigerator. Two terminal DC measurements are done both in the current and in the voltage bias modes by using DC voltage/current source (Yokogawa GS200), as shown in Fig. 1(a) [18]. Al superconducting electrodes are switched to normal state by applying an external magnetic field of $\sim 1 \text{ kG}$ at the base temperature.

The normal state differential conductance dI/dV_{sd} is plotted in Fig. 1(b), providing a typical even-odd behavior with pronounced Kondo peaks at the zero bias of oddnumber ridges. From Fig. 1(b), we extract a charging energy $U \sim 3$ meV and a level separation $\delta E \sim 3$ meV. The Kondo temperature T_K , estimated from the half width half maximum of the Kondo peaks [19], depends on the gate voltage. The minimum Kondo temperature T_K^{min} in the middle of each Kondo ridge is estimated to be 0.94, 1.6, 2.6, 2.4 and 0.86 K for the Kondo ridges A to E, respectively. The tunnel coupling $\Gamma(=\Gamma_R + \Gamma_L)$ (with tunnel coupling to the right(left) electrode $\Gamma_R(\Gamma_L)$) is estimated by fitting T_K data to the formula $k_B T_K = (U\Gamma/2)^{1/2} \exp[-\pi[|4\varepsilon^2 - U^2|]/8U\Gamma]$, where ε is the energy level in QD tuned by gate voltages [20, 21]. The estimated values of Γ range from $0.35 \sim 0.96$ meV for ridges A-E. The asymmetry ratio $\gamma(=\Gamma_R/\Gamma_L)$ is obtained from the relation $G_{max} = (2e^2/h) \cdot 4\Gamma_R\Gamma_L/(\Gamma_R + \Gamma_L)^2$ [22], where G_{max} is the zero-bias linear conductance obtained in the middle of each Kondo ridge (not shown here) [23]. The estimated γ is 2.7, 16, 2.3, 12, and 3.1 for ridges A -E, respectively. This asymmetry plays an important role in ABS-assisted transport, as we discuss below.

Main features of the finite-bias transport. - Differential conductance with the superconducting leads is displayed in Fig. 1(c). While the even number state shows the gate-independent (elastic) quasiparticle cotunneling $(eV_{sd} = \pm 2\Delta)$ [24] together with a weak single Andreev reflection $(eV_{sd} = \pm \Delta)$ peaks, the odd-number state displays a rich subgap structure ($|eV_{sd}| < 2\Delta$), which originates from the interplay between the Kondo effect and superconductivity [19]. The most prominent feature is the two different prototypes of the Kondo ridges. This can be seen more clearly in Fig. 2(a), a magnified view of ridges D and E in Fig. 1(c). Fig. 2(a) displays a strong subgap transport. We focus on the main peaks $(V_{sd} = V_{ABS})$ which vary from $|eV_{ABS}| = \Delta$ to $|eV_{ABS}| = 2\Delta$ as a function of the gate voltage (blue dashed lines). Such strong peaks cannot be understood in terms of the perturbative MAR peaks. Notably, this gate-dependent peak in the Kondo ridge evolves into the elastic quasi-particle cotunneling peak at $|eV_{sd}| = 2\Delta$ in the even valley.

We attribute these main peaks to ABS-assisted transport, which is illustrated in Fig. 2(b). In highly asymmetric junctions, ABS are formed mainly between QD and a lead with lower barrier (left lead in Fig. 2(b)). The other lead with higher barrier would play a role of probing ABS. In this picture, the gate-dependent bright peaks at $V_{sd} = V_{ABS}$ result from the alignment of ABS and the gap edge of the "probe" lead. Together with the fact that ABS is formed always in pair with the electron-hole symmetry [15], this gives the following relation between ABS energy (ε_a) and the peak position (V_{ABS}):

$$\varepsilon_a = \pm (|eV_{ABS}| - \Delta). \tag{1}$$

The gate-dependent ABS obtained from this relation is plotted in Fig. 2(c). ABS displays two distinct features depending on the type of the Kondo ridges. Type-I ridge (ridge D) with a stronger coupling displays an anti-crossing in the middle of the ridge where the Kondo temperature has its minimum value. On the other hand, type-II ridge (ridge E) shows two clear crossing points of ABS, which is related to the $0-\pi$ transition. The two different types are determined by the ratio $k_B T_K^{min}/\Delta$. In type-I ridge, this ratio is always larger than the critical value ($k_B T_K^{min}/\Delta \simeq 0.8$) (left panel of Fig. 2(d)). In contrast, the Kondo temperature in type-II ridge has

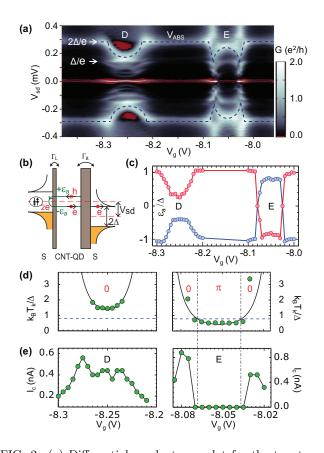


FIG. 2: (a) Differential conductance plot for the two types of the Kondo ridge (magnified view of Fig. 1(c) for ridge D and E). Red color represents the region of the negative differential conductance. Blue dashed lines (V_{ABS}) are associated with the ABS-assisted transport (see the text). (b) Schematic diagram of the major transport process forming the Andreev bound states at finite bias. This mechanism is expected to be pronounced in highly asymmetric barriers, where the Andreev bound states are pinned to the lead with stronger coupling. (c) The ABS level position ε_a (in unit of Δ) obtained from Eq. (1) is plotted as a function of V_g . (d) $k_B T_K / \Delta$ vs. V_g for ridges D (type-I) and E (type-II), respectively. Filled circles and solid lines correspond to the experimental data and the theoretical fit with the formula $k_B T_K = (U\Gamma/2)^{1/2} \exp[-\pi[|4\varepsilon^2 - U^2|]/8U\Gamma]$, and $U/\Delta = 21.4$. The dashed line at $k_B T_K / \Delta = 0.788$ is the theoretically expected '0- π transition' line [13]. (e) I_c vs. V_g for ridges D and E, respectively. Solid lines are for an eye-guide. I_c - V_g curves for ridge E show sharp drop around the 0- π transition point denoted by the two vertical dot-dashed lines.

two transition points corresponding to $0-\pi$ transition in the right panel of Fig. 2(d)).

Critical currents - Our scenario is further supported by the behavior of the Josephson critical current, I_c , (Fig. 2(e)) [25]. High Josephson current flows due to the Kondo-assisted transmission in the strong coupling ridge (type I), and the system is always in "0 state" (left panel of Fig. 2(e)). In type-II ridge, $0-\pi$ transition leads to a dramatic change in the behavior of I_c (right panel of Fig. 2(e)). As the Kondo effect is suppressed in the middle of the ridge, " π state" appears, and it leads to a strong suppression of I_c . All these features are consistent with the behavior of the gate-dependent ABS of Fig. 2(c). This behavior of the supercurrent has also been reported in Ref. [21], without delving it into ABS in finite-bias transport.

Numerical results - Our main observation in Fig. 2 is nicely supported by NRG calculation. Fig. 3(a) shows the calculated ABS level ε_a/Δ as a function of the QD energy level ε_d . It clearly displays two different prototypes, i.e. anti-crossing (left) and crossing (right) of ABS for parameter values of $\Gamma/\Delta = 4.9$ and 3.0, respectively (these values correspond to the experimentally extracted values for ridge D and E, respectively). Theoretical values of I_c are determined by the amplitude of the current-phase relation at zero bias voltage. Fig. 3(b) shows the QD-level dependence of I_c for the two types of the ridge. As in the experimental result of Fig. 2(e), large Josephson current is assisted by the Kondo effect for type-I ridge. Suppression of the supercurrent is clearly shown for type-II ridge at " π state" (right panel of Fig. 3(b)). This sudden drop of the supercurrent takes place exactly at the $0-\pi$ transition point. All the features in the calculations match perfectly with the experimental observation in Fig. 2 [26].

Universality of ABS-assisted transport - We note that the gate-independent peaks for even number state at eV_{sd} $= \pm 2\Delta$ can also be understood within our framework of ABS-assisted transport. Of course, these peaks can be identified as the elastic cotunneling of quasiparticles [24]. On the other hand, ABS are pinned to $\varepsilon_a = \pm \Delta$ in the off-resonance limit of the even valley. In this case, ABSassisted transport also provides peaks at $eV_{sd} = \pm 2\Delta$, according to Eq. (1). That is, ABS peaks evolve into the quasi-particle cotunneling peaks in the off-resonance limit. Therefore, the main features of transport can be understood in a very universal way, ranging from the Coulomb blockade (off-resonance), the intermediate coupling (π state), to the strong Kondo limit (0 state).

Negative dynamic conductance and fine structures -Another evidence of ABS-assisted transport is shown in the negative dynamic conductance (NDC) region in the voltage bias mode (blue line in Fig. 4). It can be more clearly seen in dI/dV_{sd} (upper-left inset of Fig. 4 and the red-colored region in Fig. 2(a)). Hysteretic switching current above I_c is found in a current bias at $I = I_a$ (forward) or $I = I_{ar}$ (backward) depending on the direction of the current sweep. NDC and hysteretic switching current can be understood as a general feature when Cooper pair tunnels through a resonant state in a QD [27–29]. For highly asymmetric barriers (as illustrated in Fig. 2(b)), resonant ABS formed with the lower barrier lead can be probed by the "probe" lead. However, as tunneling barriers become more symmetric, ABS levels are not well defined at finite bias and NDC is expected to disappear. Actually, NDC and the hysteretic switching

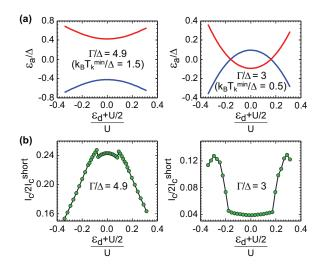


FIG. 3: NRG results for the two types of the Kondo ridge: (a) ABS level position ε_a (in unit of Δ) and (b) the Josephson critical current I_c as a function of the QD energy level ε_d . Both in (a) and (b), coupling constants $\Gamma/\Delta = 4.9$ (left panels) and $\Gamma/\Delta = 3.0$ (right panels) are used, which correspond to the experimental values of the ridges D (type-I) and E (type-II), respectively. Experimentally extracted value of $U/\Delta = 21.4$ is used in both cases. $k_B T_K^{min}/\Delta$ are 1.5 and 0.5 for ridge D and E, respectively.

current at $I = I_a$ and $I = I_{ar}$ are observed only for ridge B and D whose asymmetry ratio is very large ($\gamma = 16$ and $\gamma = 12$ for ridges B and D, respectively). When one of the two tunneling barriers is significantly higher than the other, our measurement configuration is equivalent to scanning tunneling microscope (STM) measurement with a superconducting tip. Thus, the dynamic conductance density plots for ridge B and D reflect the density of states in the CNT-QD as shown in Refs. [6–8].

Finally, we briefly discuss the fine structures in the differential conductance at lower voltage, $|eV_{sd}| < \Delta$ in Fig. 1(c) and Fig. 2(a). Although a quantitative analysis for this is beyond our scope, we notice that the smaller peaks at $|eV_{sd}| < \Delta$ greatly resemble the gate dependence of the main peaks at $V_{sd} = V_{ABS}$ for both types of the Kondo ridge. Therefore, we speculate that these small peaks originate from the combination of ABS (mainly formed with the lower barrier contact) and single or multiple Andreev reflections (with the higher barrier contact).

Conclusion - In conclusion, gate tunable ABS are reported in I-V measurement configuration in an Al-CNT-Al Josephson junction. The observed differential conductance shows the two distinct types of the Kondo ridges associated with ABS. ABS displays crossing (anti-crossing) behavior, which is the main characteristics of the 0- π transition (0 junction) tuned by a gate voltage applied to the QD. This feature is also consistent with a measurement of the gate-dependent critical current, and is confirmed by a numerical renormalization group calcula-

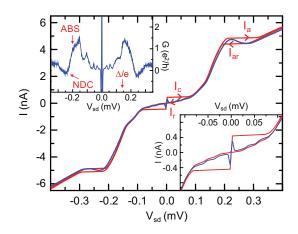


FIG. 4: $I - V_{sd}$ curves measured in a current bias (red line), and voltage bias (blue line) modes, respectively, in the middle of the Kondo ridge D (V_g =-8.255 V). Two switching currents, I_c and I_a , appear at zero voltage and at $V \approx 0.2$ mV, respectively. The slope of the supercurrent branch is mainly due to the resistance of low pass filters ($\sim 4 \text{ k}\Omega$). Upper-left inset: differential conductance $G = dI/dV_{sd}$ vs. V_{sd} in voltage bias mode. Lower-right inset: magnified view of the *I*-V curve around zero bias.

tion.

We acknowledge valuable discussions with Yong-Joo Doh and thank Hyun-Ho Noh and Woon Song for assistance in measurement. This work was supported by by the National Research Foundation of Korea (NRF) (Grant No.2009-0084606, No.2012R1A1A2003957, 2010-0025880, 2011-0012494 and No.2011-0015895), and by the Korea Research Institute of Standard and Science. R. L and J.S. L were supported by MINECO Grants Nos. FIS2008-00781, FIS2011-23526 and CSD2007-00042 (CPAN).

- M. Jung, H. Noh, Y.-J. Doh, W. Song, Y. Chong, M.-S. Choi, Y. Yoo, K. Seo, N. Kim, B.-C. Woo, B. Kim, and J. Kim, ACS Nano 5, 2271 (2011).
- [2] H. Takayanagi and T. Akazaki, Phys. Rev. B 52, R8633 (1995).
- [3] X. Du, I. Skachko, and E. Y. Andrei, Phys. Rev. B 77, 184507 (2008).
- [4] M. R. Buitelaar, W. Belzig, T. Nussbaumer, B. Babic, C. Bruder, and C. Schonenberger, Phys. Rev. Lett. 91, 057005 (2003).
- [5] J. Xiang, A. Vidan, M. Tinkham, R. M. Westervelt, and C. M. Lieber, Nature Nanotech. 1, 208 (2006).
- [6] J-D. Pillet, C. H. L. Quay, P. Morfin, C. Bena, A. Levy Yeyati and P. Joyez, Nat. Phys. 6, 965 (2010).
- [7] T. Dirks, T. L. Hughes, S. Lal, B. Uchoa, Y.-F. Chen, C. Chialvo, P. M. Goldbart and N. Mason, Nat. Phys. 7, 386 (2011).
- [8] R. S. Deacon, Y. Tanaka, A. Oiwa, R. Sakano, K. Yoshida, K. Shibata, K. Hirakawa, and S. Tarucha, Phys. Rev. Lett. **104**, 076805 (2010).

- [9] L. I. Glazman and K. A. Matveev, Pis'ma Zh. Tekh. Fiz.
 49, 570 (1988) [JETP Lett. 49, 659 (1989)].
- [10] B. I. Spivak and S. A. Kivelson, Phys. Rev. B 43, 3740 (1991).
- [11] M.-S. Choi, M. Lee, K. Kang, and W. Belzig, Phys. Rev. B 70, 020502 (2004).
- [12] F. Siano and R. Egger, Phys. Rev. Lett. 93, 047002 (2004).
- [13] G. Sellier, T. Kopp, J. Kroha, and Y. S. Barash, Phys. Rev. B 72, 174502 (2005)
- [14] J. A. van Dam, Y. V. Nazarov, E. P. A. M. Bakkers, S. De Franceschi, and L. P. Kouwenhoven, Nature 442, 667 (2006); J.-P. Cleuziou, W. Wernsdorfer, V. Bouchiat, T. Ondarcuhu and M. Monthioux, Nature Nanotech.
 1, 53 (2006); H. I. Jørgensen, T. Novotny, K. Grove-Rasmussen, K. Flensberg, and P. E. Lindelof, Nano Lett.
 7, 2441 (2007).
- [15] J. S. Lim and M.-S. Choi, J. Phys. Cond. Mat 20, 415225 (2008); J. Bauer, A. Oguri and A. C. Hewson, J. Phys.: Cond. Mat. 19, 486211 (2007).
- [16] J. Kong, H. T. Soh, A. M. Casse, C. F. Quate, and H. Dai, Nature **395**, 878 (1998).
- [17] B.-K. Kim, J.-J. Kim, M. Seo, Y. Chung, B.-C. Woo, J. Kim, W. Song, and N. Kim, Appl. Phys. Lett. 97, 262110 (2010).
- [18] In order to suppress high frequency noise from heating sample, low-pass RC filters with a cut-off frequency of ~ 10 kHz are mounted on the sample chip. The line resistance including filters in two-terminal configuration is measured to be ~ 4 k\Omega. Low pass filters are essential to

observe the switching current in small magnitude.

- [19] M. R. Buitelaar, T. Nussbaumer, and C. Schonenberger, Phys. Rev. Lett. 89, 256801 (2002).
- [20] A. M. Tsvelick and P. B. Wiegmann, Adv. Phys. 32, 453 (1983); F. D. M. Haldane, Phys. Rev. Lett. 40, 416 (1978).
- [21] A. Eichler, R. Deblock, M. Weiss, C. Karrasch, V. Meden, C. Schonenberger, and H. Bouchiat, Phys. Rev. B 79, 161407 (2009).
- [22] G. L. I. Glazman and M.E. Raikh, Pisma Zh. Éksp. Teor. Fiz. 47, 378 (1988) [JETP Lett. 47, 452 (1988)]; T. K. Ng and P. A. Lee, Phys. Rev. Lett. 61, 1768 (1988).
- [23] This is possible because every Kondo ridge is almost in the unitary limit $(T \ll T_K)$ in our base temperature.
- [24] K. Grove-Rasmussen, H. I. Jorgensen, B. M. Andersen, J. Paaske, T. S. Jespersen, J. Nygård, K. Flensberg, and P. E. Lindelof, Phys. Rev. B 79, 134518 (2009).
- [25] I_c is measured from the switching current in the I V curve as shown in Fig.4.
- [26] Symmetric coupling is considered in our calculation. Note that the asymmetry γ does not modify the position of ABS, and gives only a gate-independent reduction of I_c .
- [27] I. P. Nevirkovets, S. E. Shafranjuk, O. Chernyashevskyy, and J. B. Ketterson, Phys. Rev. Lett. 98, 127002 (2007).
- [28] B. M. Andersen, K. Flensberg, V. Koerting, and J. Paaske, Phys. Rev. Lett. **107**, 256802 (2011).
- [29] A. Levy Yeyati, J. C. Cuevas, A. Lopez-Davalos, and A. Martin-Rodero, Phys. Rev. B 55, R6137 (1997).