

# Impact of a Higgs boson at a mass of 126 GeV on the standard model with three and four fermion generations

Otto Eberhardt<sup>a</sup>, Geoffrey Herbert<sup>b</sup>, Heiko Lacker<sup>b</sup>,  
Alexander Lenz<sup>c</sup>, Andreas Menzel<sup>b</sup>, Ulrich Nierste<sup>a</sup>, and Martin Wiebusch<sup>a</sup>

<sup>a</sup> *Institut für Theoretische Teilchenphysik, Karlsruhe Institute of Technology, D-76128 Karlsruhe, Germany,  
email: otto.eberhardt@kit.edu, ulrich.nierste@kit.edu, martin.wiebusch@kit.edu*

<sup>b</sup> *Humboldt-Universität zu Berlin, Institut für Physik, Newtonstr. 15, D-12489 Berlin, Germany,  
e-mail: geoffrey.herbert@physik.hu-berlin.de, lacker@physik.hu-berlin.de, amenzel@physik.hu-berlin.de*

<sup>c</sup> *CERN - Theory Division, PH-TH, Case C01600, CH-1211 Geneva 23, e-mail: alenz@cern.ch*

(Dated: November 13, 2021)

We perform a comprehensive statistical analysis of the standard model (SM) with three and four generations using the latest Higgs search results from LHC and Tevatron, the electroweak precision observables (EWPOs) measured at LEP and SLD and the latest determinations of  $M_W$ ,  $m_t$  and  $\alpha_s$ . For the three-generation case we analyse the tensions in the electroweak fit by removing individual observables from the fit and comparing their predicted values with the measured ones. In particular, we discuss the impact of the Higgs search results on the deviations of the EWPOs from their best-fit values. Our indirect prediction of the top mass is  $m_t = 175.9^{+3.1}_{-2.2}$  GeV at 68.3% CL, in good agreement with the direct measurement. We also plot the preferred area in the  $M_W$ - $m_t$  plane. The best-fit Higgs mass is 126.0 GeV. For the case of the SM with a perturbative sequential fourth fermion generation (SM4) we discuss the deviations of the Higgs signal strengths from their best-fit values. The  $H \rightarrow \gamma\gamma$  signal strength now disagrees with its best-fit SM4 value at more than  $4\sigma$ . We perform a likelihood-ratio test to compare the SM and SM4 and show that the SM4 is excluded at  $5.3\sigma$ . Without the Tevatron data on  $H \rightarrow b\bar{b}$  the significance drops to  $4.8\sigma$ .

## INTRODUCTION

Electroweak precision observables (EWPOs) played an important role in the prediction of the mass of the top quark prior to its discovery [1, 2]. Later, with improving Tevatron data on  $m_t$ , EWPOs were used to constrain the mass  $m_H$  of the Higgs boson, albeit with little precision since EWPOs only depend logarithmically on this quantity [3]. Recently ATLAS and CMS have discovered a convincing candidate for the Higgs boson with a mass around 126 GeV [4, 5]. With the information on  $m_H$  available, EWPOs enter a new era, as they directly test the standard model (SM) without involving otherwise undetermined fundamental parameters. In this paper we present a combined fit of the EWPOs and Higgs signal strengths in the decays to  $\gamma\gamma$ ,  $WW$ ,  $ZZ$ ,  $b\bar{b}$ , and  $\tau\tau$  studied at the LHC and the  $p\bar{p} \rightarrow H \rightarrow b\bar{b}$  signal strength determined at the Tevatron [6].

The SM is minimal in several respects, e.g. the fermions belong to the smallest possible representations of the gauge groups and electroweak symmetry breaking is achieved with a single Higgs doublet. However, the fermion field content is non-minimal and organised in at least three families. There has been a tremendous interest in the phenomenology of a fourth fermion generation, with more than 500 papers in the last decade. The SM with a sequential fourth generation, SM4, had survived global analyses of EWPOs and flavour observables [7–13], but was put under serious pressure from the first LHC data on Higgs searches [14–17]. In this paper we show

that the perturbative SM4 is the first popular model of new physics which is ruled out by the LHC at the  $5\sigma$  level. This strong statement is possible because of the non-decoupling property of the SM4, as loops with 4th-generation fermions do not vanish with increasing masses. For the same reason it is difficult to compute the statistical significance at which the SM4 is ruled out: the non-decoupling property implies that the SM4 and SM are non-nested, i.e. the SM is not obtained from the SM4 by fixing the additional parameters. This complicates the statistical procedure which compares the performance of the two models at describing the data. We have solved this problem with the help of a new method for toy Monte Carlo simulations, as implemented in the *myFitter* package [18]. A first application of *myFitter* to the SM4 with pre-ICHEP data has been presented in [17].

## METHOD AND INPUTS

We combine electroweak precision data with Higgs signal strengths provided by ATLAS, CMS and Tevatron. Our fit parameters in the SM are  $M_Z$ ,  $m_t$ ,  $\alpha_s$ ,  $\Delta\alpha_{\text{had}}^{(5)}$  and  $m_H$ . In the SM4 the additional parameters are the fourth generation quark masses  $m_{t'}$  and  $m_{b'}$  and the fourth generation lepton masses  $m_{\ell_4}$  and  $m_{\nu_4}$ . Mixing between the quarks of the fourth and the first three generations is neglected in this analysis, since our previous study [17] showed that such mixing is disfavoured by the combination of Higgs signal strengths and EWPOs. Direct

Process	Reference(s) ( $m_H$ free)	Reference(s) ( $m_H$ fixed)	Combination at 126 GeV
$pp \rightarrow H \rightarrow \gamma\gamma$	[4], [20]	[4], [20]	$1.583^{+0.337}_{-0.345}$
$pp \rightarrow H \rightarrow WW^*$	[4]	[4], [5]	$0.905^{+0.323}_{-0.294}$
$pp \rightarrow H \rightarrow ZZ^*$	[4]	[4], [5]	$0.861^{+0.391}_{-0.285}$
$p\bar{p} \rightarrow HV \rightarrow Vb\bar{b}$	[6]	[6]	$2.127^{+0.806}_{-0.763}$
$pp \rightarrow HV \rightarrow Vb\bar{b}$	-	[4], [5]	$0.478^{+0.783}_{-0.680}$
$pp \rightarrow H \rightarrow \tau\tau$	[21]	[21], [5]	$0.100^{+0.714}_{-0.699}$

TABLE I. Experimental inputs for Higgs signal strengths. Except for  $H \rightarrow \gamma\gamma$  CMS only provides signal strengths at 125.5 GeV. ATLAS has not published a 2012 update on  $H \rightarrow \tau\tau$  and  $H \rightarrow b\bar{b}$ , so we take the 2011 data.

searches for fourth-generation quarks at the Tevatron and the LHC put lower bounds on the masses of the fourth-generation quarks. For example, the current highest limit on  $m_{b'}$  is given in [19] as  $m_{b'} > 611$  GeV. However, these limits rely on specific assumptions about the mass splitting and the decay patterns of the heavy quarks. We therefore use a conservative limit of  $m_{t'}, m_{b'} > 400$  GeV in our fits. For the lepton masses we require  $m_{\ell 4} > 100$  GeV and  $m_{\nu 4} > M_Z/2$ . As upper limit for all fourth generation fermion masses we choose 800 GeV.

Our inputs for the Higgs signal strengths are summarised in Table I. For a given Higgs production and decay mode  $X \rightarrow H \rightarrow Y$ , the signal strength  $\hat{\mu}(X \rightarrow H \rightarrow Y)$  is defined as the observed production cross section times branching ratio divided by the SM prediction. For the SM fit and the Higgs mass scans we treat  $m_H$  as a free parameter and interpolate the data from signal strength plots versus Higgs mass, as provided by the ATLAS, CMS, CDF and D0 collaborations. When comparing the SM and the SM4 we keep the Higgs mass fixed in our fit and use the combined signal strengths given in Table I as inputs. On the theory side, the SM4 signal strengths are computed by appropriately scaling the SM branching fractions and production cross sections separately for each production mechanism. Further details can be found in [16]. Although our experimental inputs are combined results from the 7 and 8 TeV LHC runs, we compute the signal strengths using 7 TeV SM cross sections only. This practice is justified because the signal strengths only depend on the ratios of Higgs production cross sections for different production mechanisms and not on their absolute size. The ratios are constant to a good approximation when going from 7 to 8 TeV. Note however, that we treat the  $H \rightarrow b\bar{b}$  signal strengths from the Tevatron and LHC detectors as two different observables because the ratio of  $W$  and  $Z$  associated production cross sections is different at the Tevatron and at the LHC.

Heavy 4th generation fermions imply large Yukawa couplings which eventually make the theory non-perturbative. The 1978 paper [22] estimated a break-

down of perturbation theory at  $m_{b'} \geq 500 - 600$  GeV from considerations of tree-level partial wave unitarity [23]. However, this bound merely implies that for  $m_{b'} \approx 500$  GeV loop corrections become important. In our fits we compute the Higgs width and branching ratios in the SM4 and SM with HDECAY v. 4.45 [24], which implements the higher-order corrections of [25–28].

The global fits with a variable Higgs mass were done with the CKMfitter software [29]. The EWPOs in the SM4 were calculated with the method described in [30], using FeynArts, FormCalc and LoopTools [31–33] to compute the SM4 corrections to the EWPOs. The EWPOs in the SM were calculated with the ZFitter software [34–36]. The SM Higgs production cross sections were taken from [37] (LHC) and [38, 39] (Tevatron). For the numerical computation of the  $p$ -values we use the *myFitter* package [18] which in turn uses the Dvegas code [40–42] for numerical Monte Carlo integration.

## SM FIT RESULTS

The EWPO inputs as well as the SM fit results can be found in Table II. The experimental error on the Higgs mass is determined in a fit to all available signal strengths (see the second column of Table I). In addition to the best-fit value and 68.3% CL interval of each observable we also show the prediction for each observable, which is obtained by removing the direct input for that observable and minimising the  $\chi^2$  function again. The resulting change  $\Delta\chi^2$  in the minimum  $\chi^2$  value is shown in the last column of Table II. A large  $\Delta\chi^2$  value indicates that the observable is in strong disagreement with the other observables. The most prominent “outlier” is therefore  $A_{\text{FB}}^b$ , followed by  $\sigma_{\text{had}}^0$  and  $A_l$ . The leptonic left-right asymmetry  $A_l$  is the main cause for the disagreement between the predicted and measured value of  $m_H$ : removing the  $A_l$  input leads to a predicted Higgs mass of 124 GeV. Note however, that the updated inputs for  $m_t$  and  $M_W$  move the predicted Higgs mass up to 108 GeV.

The deviations of the EWPOs from their best-fit predictions are shown in Figure 1. This figure shows the fit with Higgs signal strength and EWPO inputs as well as the fit with EWPO inputs only. Note that, due to the logarithmic dependence of the EWPOs on the Higgs mass, the inclusion of the Higgs signal strengths is essentially equivalent to fixing the Higgs mass at 126 GeV. We see that the new Higgs data has a relatively small impact on the deviations of most EWPOs. The main difference is an increase in the deviation of  $M_W$  to  $0.8\sigma$ . The 68.3%, 95.5% and 99.7% CL regions in the  $m_t$ - $M_W$  plane (using Higgs signal strengths and EWPOs) are shown in Figure 2.

Quantity	Input	Reference	Best fit value	Prediction	$\Delta\chi^2$
$\sigma_{\text{had}}^0$ [nb]	$41.541 \pm 0.037$	[43]	$41.4766^{+0.0077}_{-0.0141}$	$41.468^{+0.014}_{-0.012}$	2.83
$A_{\text{FB}}^{0,l}$	$0.0171 \pm 0.0010$	[44]	$0.016182^{+0.000073}_{-0.000078}$	$0.016180^{+0.000073}_{-0.000080}$	0.90
$A_{\text{FB}}^{0,c}$	$0.0707 \pm 0.0035$	[44]	$0.07357^{+0.00019}_{-0.00020}$	$0.07357^{+0.00018}_{-0.00019}$	0.24
$A_{\text{FB}}^{0,b}$	$0.0992 \pm 0.0016$	[44]	$0.10297^{+0.00023}_{-0.00025}$	$0.10304 \pm 0.00023$	5.02
$A_l$	$0.1499 \pm 0.0018$	[13, 44]	$0.14689^{+0.00033}_{-0.00035}$	$0.14679^{+0.00033}_{-0.00044}$	2.89
$A_c$	$0.670 \pm 0.027$	[44]	$0.66781^{+0.00014}_{-0.00015}$	$0.66781^{+0.00014}_{-0.00015}$	0.03
$A_b$	$0.923 \pm 0.020$	[44]	$0.934643 \pm 0.000025$	$0.934643 \pm 0.000025$	0.22
$R_l^0$	$20.767 \pm 0.025$	[44]	$20.7420^{+0.0176}_{-0.0087}$	$20.7365^{+0.0147}_{-0.0041}$	0.84
$R_c^0$	$0.1721 \pm 0.0030$	[44]	$0.172249^{+0.000053}_{-0.000030}$	$0.172249^{+0.000053}_{-0.000030}$	0.00
$R_b^0$	$0.21629 \pm 0.00066$	[44]	$0.21614^{+0.00013}_{-0.00036}$	$0.21602 \pm 0.00025$	0.00
$\sin^2 \theta_l^{\text{eff}}$	$0.2324 \pm 0.0012 \pm 0.000047$	[13, 44]	$0.231539^{+0.000044}_{-0.000042}$	$0.231538^{+0.000044}_{-0.000041}$	0.46
$M_W$ [GeV]	$80.385 \pm 0.015 \pm 0.004$	[13, 45]	$80.3695^{+0.0048}_{-0.0070}$	$80.3682^{+0.0051}_{-0.0133}$	0.65
$\Gamma_W$ [GeV]	$2.085 \pm 0.042$	[46]	$2.09146^{+0.00112}_{-0.00085}$	$2.09146^{+0.00114}_{-0.00086}$	0.02
$\Gamma_Z$ [GeV]	$2.4952 \pm 0.0023$	[44]	$2.49561^{+0.00143}_{-0.00081}$	$2.49532^{+0.00165}_{-0.00059}$	0.13
$M_Z$ [GeV]	$91.1876 \pm 0.0021$	[43]	$91.1878^{+0.0020}_{-0.0021}$	$91.192^{+0.013}_{-0.010}$	0.16
$m_t$ [GeV]	$173.18 \pm 0.56 \pm 0.75$	[47]	$174.04^{+0.54}_{-1.11}$	$175.9^{+3.1}_{-2.2}$	0.70
$\alpha_s(M_Z) _\tau$	$0.1202 \pm 0.0006 \pm 0.0021$	[48]	$0.1189^{+0.0026}_{-0.0013}$	$0.1189 \pm 0.0027$	0.00
$\Delta\alpha_{\text{had}}^{(5)}(M_Z)$	$0.02757 \pm 0.00010$	[49]	$0.027558 \pm 0.000097$	$0.02735^{+0.00042}_{-0.00046}$	0.25
$m_H$ [GeV]	signal strengths	see Table I	$126.00^{+0.36}_{-0.66}$	$108^{+25}_{-32}$	

TABLE II. Experimental inputs and fit results for the electroweak precision observables in the SM. The observables were calculated with ZFitter [34–36]. The inputs are listed in the second column. The first error is statistical while the second (if present) is systematic. We also use the correlations from [44]. The input for  $\alpha_s$  is the value determined from the  $\tau$  lifetime. In the fourth column, we show the results of a global fit using all available inputs. Here, the errors are 68.3% CL intervals. The fifth column contains the prediction for each observable, obtained by removing the direct input for that observable and re-running the fit. The corresponding difference of the minimal  $\chi^2$  values is shown in column six. The quantities in the last five rows were used as fit parameters.

## SM4 FIT RESULTS

The impact of a fourth fermion generation on the Higgs signal strengths has been discussed extensively in the literature. The Higgs production cross section via gluon fusion is enhanced by a factor of 9 due to the additional heavy quarks in the loop [8, 50]. In  $H \rightarrow \gamma\gamma$  searches, this factor is overcompensated by a reduction of the branching ratios, which is due to an accidental cancellation between gauge boson and fermion loops at next-to-leading-order [28]. Finally, all signal strengths can be suppressed by a common factor if the invisible  $H \rightarrow \nu_4 \bar{\nu}_4$  decay is kinematically allowed [51–58].

The deviations of the Higgs signal strengths in the SM and the SM4 are shown in Figure 3. For comparison we also show the deviations for the SM4 fit to the pre-ICHEP2012 data used in [17]. For the SM4 fit to current data we also show the shifts in the minimum  $\chi^2$  value obtained by removing individual signal strengths from the fit. We see that the deviation of the  $H \rightarrow \gamma\gamma$  signal strength has increased dramatically with the new data and now exceeds four standard deviations. Furthermore, the SM4 cannot explain an excess in  $H \rightarrow b\bar{b}$  searches because the Higgs production mechanisms for

these searches are  $HW$  and  $HZ$  associated production, which are not enhanced by a factor of 9 like the gluon fusion production mode. Thus the fit improves significantly if the Tevatron measurement of the  $H \rightarrow b\bar{b}$  signal strength is removed.

Figure 4 shows the minimum  $\chi^2$  values in the SM and the SM4 as functions of the Higgs mass. The absolute minimum in the SM4 is at  $m_H = 124.5$  GeV and the minimum  $\chi^2$  value is larger than the one in the SM by 20 units.

To compute the statistical significance at which the SM4 is ruled out one has to perform a likelihood-ratio test. This task is complicated by the fact that the SM and the SM4 are not *nested*, i.e. the extra parameters in the SM4 cannot be fixed in such a way that all observables assume their SM values. As explained in [18], analytical formulae for  $p$ -values are not valid in this case and one has to rely on numerical simulations. In our analysis we used the improved simulation methods implemented in the *myFitter* package. For performance reasons, we fixed the SM parameters  $M_Z$ ,  $m_t$ ,  $\alpha_s$ ,  $\Delta\alpha_{\text{had}}^{(5)}$  and  $m_H$  to their best-fit values in these simulations. This is a valid approximation since the SM4 fit is now dominated by the Higgs signal strengths and their dependence on

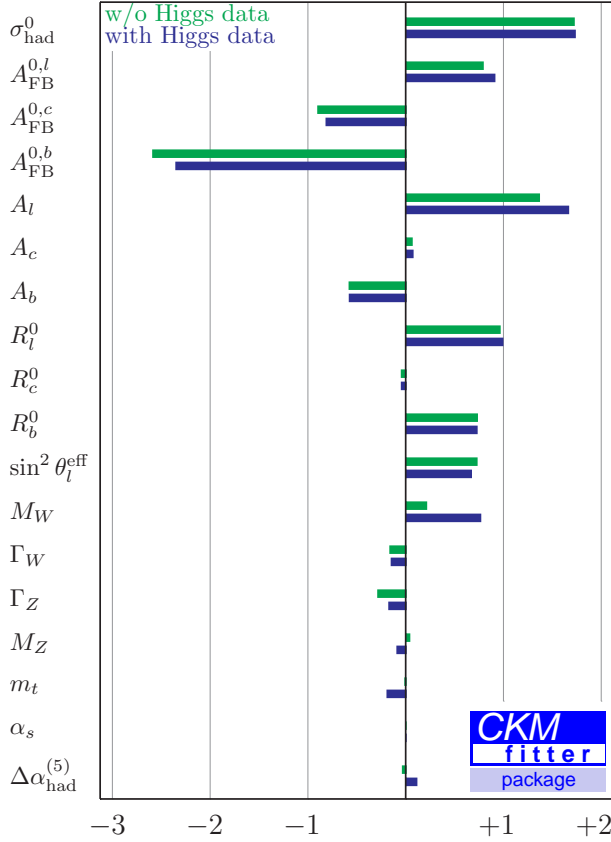


FIG. 1. Deviations of the EWPOs in the Standard Model. The observables were calculated with ZFitter [34–36]. For an observable  $\mathcal{O}$  with experimental value  $\mathcal{O}_{\text{exp}}$ , experimental error  $\Delta\mathcal{O}_{\text{exp}}$  and best-fit prediction  $\mathcal{O}_{\text{fit}}$  we define the deviation as  $(\mathcal{O}_{\text{exp}} - \mathcal{O}_{\text{fit}})/\Delta\mathcal{O}_{\text{exp}}$ .

inputs	$p$ -value	standard dev.
all inputs	$1.1 \cdot 10^{-7}$	5.3
$H \rightarrow b\bar{b}$ from LHC only	$1.9 \cdot 10^{-6}$	4.8

TABLE III. The  $p$ -values and number of standard deviations of likelihood-ratio tests comparing the SM and the SM4. The SM parameters were fixed to their best-fit values in these simulations.

the SM parameters is negligible. Table III summarises the results of the likelihood-ratio tests. If all inputs are used, the SM4 is excluded at 5.3 standard deviations. If the Tevatron input for the  $H \rightarrow b\bar{b}$  signal strength is removed the number of standard deviations drops to 4.8. Note that these significances hold for an SM4 with a minimal Higgs sector and may be weakened if the Higgs sector of the SM4 is extended [59–64].

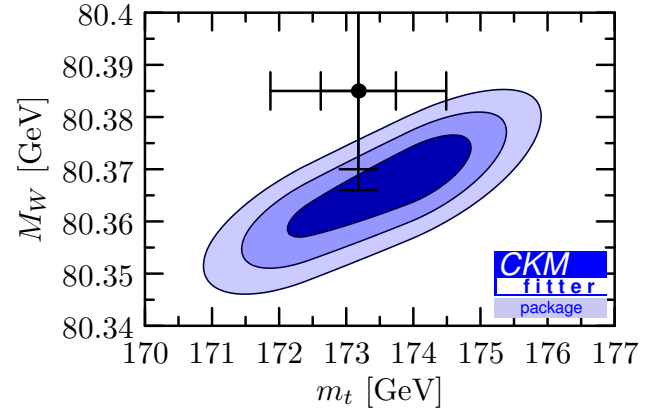


FIG. 2. The 68.3%, 95.5% and 99.7% CL regions in the  $m_t$ - $M_W$  plane using Higgs signal strengths and EWPOs. Also shown are the experimental values of  $m_t$  and  $M_W$  and their errors. The inner error bars are the statistical errors.

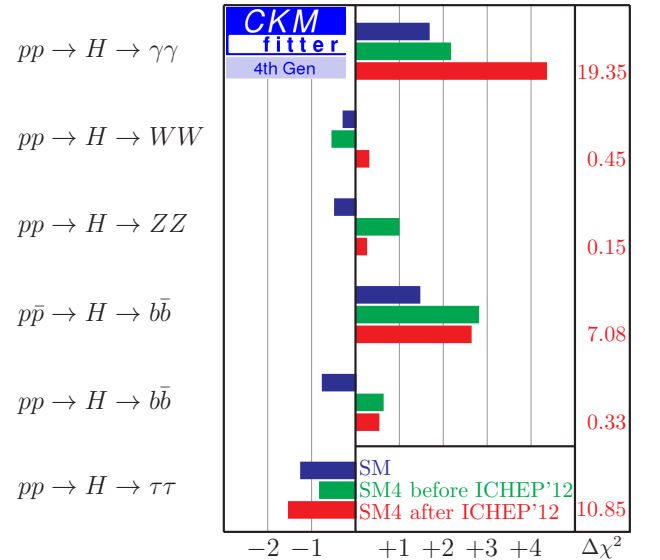


FIG. 3. Deviations (defined as in Fig. 1) of the Higgs signal strengths for the SM (blue) and for the SM4 (red) at a fixed Higgs mass of 126 GeV. For comparison the results of the fit to pre-ICHEP2012 data from [17] are also shown in green. In the right column we show, for the SM4 fit to current data, the change in the minimum  $\chi^2$  value when the corresponding signal strength is removed from the fit.

## CONCLUSIONS

We performed a combined fit of the parameters of the standard model with three and four generations, combining Higgs search results and electroweak precision data. In the SM electroweak fit the prediction for the Higgs mass from EWPOs has moved closer to the value favoured by direct Higgs searches due to new inputs for  $m_t$  and  $M_W$ . When the Higgs signal strength inputs are combined with the EWPOs the discrepancy between the measurement of  $M_W$  and its best fit value increases but

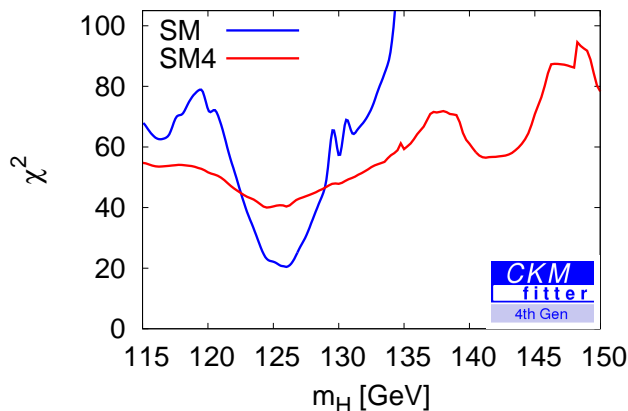


FIG. 4. Higgs mass scan for the SM (blue line) and the SM4 (red line) based on the input set in the second column of Table II.

stays below  $1\sigma$ . All other deviations are essentially unaffected by the new input.

In the SM4 the measured  $H \rightarrow \gamma\gamma$  signal strength disagrees with the best-fit prediction by more than four standard deviations. Another source of tension is the excess in  $H \rightarrow b\bar{b}$  searches at the Tevatron in combination with the deficit in  $H \rightarrow \tau\tau$  events. The dominant Higgs production mechanism for  $H \rightarrow \tau\tau$  searches (gluon fusion) is enhanced by a factor of 9 in the SM4 while the relevant production mechanism for  $H \rightarrow b\bar{b}$  searches ( $HW$  and  $HZ$  associated production) is slightly reduced. The statistical significance at which the SM4 is excluded must be computed by numerical simulation methods like those implemented in the *myFitter* software, since analytical formulae for  $p$ -values do not hold in the case of non-nested models. Using a conservative lower limit of 400 GeV for the fourth-generation quark masses and fixing the SM parameters to their best-fit values we find that the SM4 with a minimal Higgs sector is ruled out at  $5.3\sigma$ . If the results of  $H \rightarrow b\bar{b}$  searches at Tevatron are excluded from the analyses the SM4 is still ruled out at  $4.8\sigma$ .

## ACKNOWLEDGEMENTS

We thank Grégory Schott, Johann Kühn and Jérôme Charles for fruitful discussions. We acknowledge support by DFG through grants NI1105/2-1, LA2541/1-1, LE1246/9-1, and LE1246/10-1.

---

[1] F. Abe *et al.* (CDF Collaboration), Phys.Rev.Lett. **74**, 2626 (1995), arXiv:hep-ex/9503002 [hep-ex]  
 [2] S. Abachi *et al.* (D0 Collaboration), Phys.Rev.Lett. **74**, 2632 (1995), arXiv:hep-ex/9503003 [hep-ex]  
 [3] M. Veltman, Acta Phys.Polon. **B8**, 475 (1977)

[4] G. Aad *et al.* (ATLAS Collaboration)(2012), and supplementary material on <https://atlas.web.cern.ch/Atlas/GROUPS/PHYSICS/PAPERS/HIGG-2012-27/>, arXiv:1207.7214 [hep-ex]  
 [5] S. Chatrchyan *et al.* (CMS Collaboration), Phys.Lett.B(2012), arXiv:1207.7235 [hep-ex]  
 [6] C. Group, D. Collaborations, the Tevatron New Physics, and H. Working (Tevatron New Physics Higgs Working Group, CDF Collaboration, D0 Collaboration)(2012), arXiv:1207.0449 [hep-ex]  
 [7] P. H. Frampton, P. Hung, and M. Sher, Phys.Rept. **330**, 263 (2000), arXiv:hep-ph/9903387 [hep-ph]  
 [8] G. D. Kribs, T. Plehn, M. Spannowsky, and T. M. Tait, Phys.Rev. **D76**, 075016 (2007), arXiv:0706.3718 [hep-ph]  
 [9] B. Holdom, W. Hou, T. Hurth, M. Mangano, S. Sultansoy, *et al.*, PMC Phys. **A3**, 4 (2009), arXiv:0904.4698 [hep-ph]  
 [10] M. S. Chanowitz, Phys.Rev. **D79**, 113008 (2009), arXiv:0904.3570 [hep-ph]  
 [11] J. Erler and P. Langacker, Phys.Rev.Lett. **105**, 031801 (2010), arXiv:1003.3211 [hep-ph]  
 [12] O. Eberhardt, A. Lenz, and J. Rohrwild, Phys.Rev. **D82**, 095006 (2010), arXiv:1005.3505 [hep-ph]  
 [13] M. Baak, M. Goebel, J. Haller, A. Hoecker, D. Ludwig, *et al.*, Eur.Phys.J. **C72**, 2003 (2012), arXiv:1107.0975 [hep-ph]  
 [14] A. Djouadi and A. Lenz(2012), arXiv:1204.1252 [hep-ph]  
 [15] E. Kuflik, Y. Nir, and T. Volansky(2012), arXiv:1204.1975 [hep-ph]  
 [16] O. Eberhardt, G. Herbert, H. Lacker, A. Lenz, A. Menzel, *et al.*, Phys.Rev. **D86**, 013011 (2012), arXiv:1204.3872 [hep-ph]  
 [17] O. Eberhardt, A. Lenz, A. Menzel, U. Nierste, and M. Wiebusch(2012), arXiv:1207.0438 [hep-ph]  
 [18] M. Wiebusch(2012), arXiv:1207.1446 [hep-ph], <http://myfitter.hepforge.org>  
 [19] S. Chatrchyan *et al.* (CMS Collaboration), JHEP **1205**, 123 (2012), arXiv:1204.1088 [hep-ex]  
 [20] CMS physics analysis summary, CMS PAS HIG-12-015, <http://cdsweb.cern.ch/record/1460419>, <http://cdsweb.cern.ch/record/1460419>  
 [21] G. Aad *et al.* (ATLAS Collaboration)(2012), arXiv:1207.0319 [hep-ex]  
 [22] M. S. Chanowitz, M. Furman, and I. Hinchliffe, Nucl.Phys. **B153**, 402 (1979)  
 [23] B. W. Lee, C. Quigg, and H. Thacker, Phys.Rev. **D16**, 1519 (1977)  
 [24] A. Djouadi, J. Kalinowski, and M. Spira, Comput.Phys.Comm. **108**, 56 (1998), sM4 contributions implemented since version 4.45, arXiv:hep-ph/9704448 [hep-ph]  
 [25] A. Djouadi and P. Gambino, Phys.Rev. **D51**, 218 (1995), arXiv:hep-ph/9406431 [hep-ph]  
 [26] A. Djouadi and P. Gambino, Phys.Rev.Lett. **73**, 2528 (1994), arXiv:hep-ph/9406432 [hep-ph]  
 [27] G. Passarino, C. Sturm, and S. Uccirati, Phys.Lett. **B706**, 195 (2011), arXiv:1108.2025 [hep-ph]  
 [28] A. Denner, S. Dittmaier, A. Muck, G. Passarino, M. Spira, *et al.*(2011), arXiv:1111.6395 [hep-ph]  
 [29] A. Hocker, H. Lacker, S. Laplace, and F. Le Diberder, Eur.Phys.J. **C21**, 225 (2001), arXiv:hep-ph/0104062 [hep-ph]  
 [30] P. Gonzalez, J. Rohrwild, and M. Wiebusch(2011), arXiv:1105.3434 [hep-ph]

- [31] T. Hahn and M. Perez-Victoria, *Comput. Phys. Commun.* **118**, 153 (1999), arXiv:hep-ph/9807565
- [32] T. Hahn, *Comput. Phys. Commun.* **140**, 418 (2001), arXiv:hep-ph/0012260
- [33] T. Hahn and M. Rauch, *Nucl. Phys. Proc. Suppl.* **157**, 236 (2006), arXiv:hep-ph/0601248
- [34] D. Y. Bardin, M. S. Bilenky, T. Riemann, M. Sachwitz, and H. Vogt, *Comput. Phys. Commun.* **59**, 303 (1990)
- [35] D. Y. Bardin, P. Christova, M. Jack, L. Kalinovskaya, A. Olchevski, *et al.*, *Comput. Phys. Commun.* **133**, 229 (2001), arXiv:hep-ph/9908433 [hep-ph]
- [36] A. Arbuzov, M. Awramik, M. Czakon, A. Freitas, M. Grunewald, *et al.*, *Comput. Phys. Commun.* **174**, 728 (2006), arXiv:hep-ph/0507146 [hep-ph]
- [37] S. Dittmaier *et al.* (LHC Higgs Cross Section Working Group)(2011), updated results at <https://twiki.cern.ch/twiki/bin/view/LHCPhysics/CERNYellowReportPageAt7TeV>, arXiv:1101.0593 [hep-ph]
- [38] O. Brein, A. Djouadi, and R. Harlander, *Phys. Lett. B* **579**, 149 (2004), arXiv:hep-ph/0307206 [hep-ph]
- [39] J. Baglio and A. Djouadi, *JHEP* **1010**, 064 (2010), arXiv:1003.4266 [hep-ph]
- [40] publicly available at <http://dvegas.hepforge.org/>
- [41] N. Kauer and D. Zeppenfeld, *Phys. Rev. D* **65**, 014021 (2002), arXiv:hep-ph/0107181 [hep-ph]
- [42] N. Kauer, *Phys. Rev. D* **67**, 054013 (2003), arXiv:hep-ph/0212091 [hep-ph]
- [43] J. Beringer *et al.* (Particle Data Group), *Phys. Rev. D* **86**, 010001 (2012)
- [44] ALEPH Collaboration, DELPHI Collaboration, L3 Collaboration, OPAL Collaboration, SLD Collaboration, LEP Electroweak Working Group, SLD Electroweak Group, SLD Heavy Flavour Group, *Phys. Rept.* **427**, 257 (2006), arXiv:hep-ex/0509008 [hep-ex]
- [45] Tevatron Electroweak Working Group (CDF Collaboration, D0 Collaboration)(2012), arXiv:1204.0042 [hep-ex]
- [46] Tevatron Electroweak Working Group(2010), arXiv:1003.2826 [hep-ex]
- [47] T. Aaltonen *et al.* (CDF Collaboration, D0 Collaboration)(2012), arXiv:1207.1069 [hep-ex]
- [48] P. Baikov, K. Chetyrkin, and J. H. Kuhn, *Phys. Rev. Lett.* **101**, 012002 (2008), arXiv:0801.1821 [hep-ph]
- [49] M. Davier, A. Hoecker, B. Malaescu, and Z. Zhang, *Eur. Phys. J. C* **71**, 1515 (2011), arXiv:1010.4180 [hep-ph]
- [50] J. Gunion, D. W. McKay, and H. Pois, *Phys. Rev. D* **53**, 1616 (1996), arXiv:hep-ph/9507323 [hep-ph]
- [51] V. A. Khoze(2001), arXiv:hep-ph/0105069 [hep-ph]
- [52] K. Belotsky, D. Fargion, M. Khlopov, R. Konoplich, and K. Shibaev, *Phys. Rev. D* **68**, 054027 (2003), arXiv:hep-ph/0210153 [hep-ph]
- [53] S. Bulanov, V. Novikov, L. Okun, A. N. Rozanov, and M. Vysotsky, *Phys. Atom. Nucl.* **66**, 2169 (2003), arXiv:hep-ph/0301268 [hep-ph]
- [54] A. Rozanov and M. Vysotsky, *Phys. Lett. B* **700**, 313 (2011), arXiv:1012.1483 [hep-ph]
- [55] W.-Y. Keung and P. Schwaller, *JHEP* **1106**, 054 (2011), arXiv:1103.3765 [hep-ph]
- [56] S. Cetin, T. Cuhadar-Donszelmann, M. Sahin, S. Sultansoy, and G. Unel, *Phys. Lett. B* **710**, 328 (2012), arXiv:1108.4071 [hep-ph]
- [57] C. Englert, J. Jaeckel, E. Re, and M. Spannowsky, *Phys. Rev. D* **85**, 035008 (2012), 10 pages, 6 figures, references added, final version accepted for publication in PRD, arXiv:1111.1719 [hep-ph]
- [58] L. M. Carpenter(2011), arXiv:1110.4895 [hep-ph]
- [59] S. Bar-Shalom, S. Nandi, and A. Soni, *Phys. Rev. D* **84**, 053009 (2011), arXiv:1105.6095 [hep-ph]
- [60] X.-G. He and G. Valencia, *Phys. Lett. B* **707**, 381 (2012), arXiv:1108.0222 [hep-ph]
- [61] S. Bar-Shalom, S. Nandi, and A. Soni, *Phys. Lett. B* **709**, 207 (2012), arXiv:1112.3661 [hep-ph]
- [62] N. Chen and H.-J. He, *JHEP* **1204**, 062 (2012), arXiv:1202.3072 [hep-ph]
- [63] L. Bellantoni, J. Erler, J. J. Heckman, and E. Ramirez-Homs, *Phys. Rev. D* **86**, 034022 (2012), arXiv:1205.5580 [hep-ph]
- [64] S. Bar-Shalom, M. Geller, S. Nandi, and A. Soni(2012), arXiv:1208.3195 [hep-ph]