Synthesis and superconductivity of new BiS₂ based superconductor

 $PrO_{0.5}F_{0.5}BiS_2$

Rajveer Jha, Anuj Kumar, Shiva Kumar Singh, and V.P. S. Awana

Quantum Phenomena and Applications Division, National Physical Laboratory (CSIR), Dr.

K.S. Krishnan Marg, New Delhi-110012, India

We report synthesis and superconductivity at 3.7K in PrO_{0.5}F_{0.5}BiS₂. The newly

discovered material belongs to the layered sulfide based REO_{0.5}F_{0.5}BiS₂ compounds having

ZrCuSiAs type structure. The bulk polycrystalline compound is synthesized by vacuum

encapsulation technique at 780°C in single step. Detailed structural analysis has shown that

the as synthesized PrO_{0.5}F_{0.5}BiS₂ is crystallized in tetragonal P4/nmm space group with lattice

parameters a = 4.015(5) Å, c = 13.362(4) Å. Bulk superconductivity is observed in

PrO_{0.5}F_{0.5}BiS₂ below 4K from magnetic and transport measurements. Electrical transport

measurements showed superconducting transition temperature (T_c) onset at 3.7K and T_c (ρ =0)

at 3.1K. Hump at T_c related to superconducting transition is not observed in heat capacity

measurement and rather a Schottky-type anomaly is observed at below ~6K. The compound

is slightly semiconducting in normal state. Isothermal magnetization (MH) exhibited typical

type II behavior with lower critical field (H_{c1}) of around 8Oe.

Key Words: BiS₂ based new superconductor, structure, magnetization and electrical

transport

PACS number(s): 74.10.+v, 74.70.-b, 74.70. Dd, 74.25.F-

*Corresponding Author

Dr. V. P. S. Awana, Senior Scientist

E-mail: awana@mail.npindia.org

Ph. +91-11-45609357, Fax-+91-11-45609310

Homepage www.fteewebs.com/vpsawana/

Recent reports on superconductivity of layered $Bi_4O_4S_3$ [1-5]

(La/Nd/Ce)O_{0.5}F_{0.5}BiS₂ [6-10] had already attracted a lot of attention. These compounds are

similar in terms of their layered structure and carrier doping mechanism to popular high T_c

cuprates and Fe-pnictides. Perhaps the role of Cu-O₂ planes of cuprates and FeAs of pnictides

is being played by BiS₂ layers in these compounds. For normal pressure synthesized samples

1

the superconducting transition temperature is reported around 4K for Bi₄O₄S₃ [1-5], 2.7K for LaO_{0.5}F_{0.5}BiS₂ [6,7], 5K for NdO_{0.5}F_{0.5}BiS₂ [8,9] and at 4K for CeO_{0.5}F_{0.5}BiS₂ [10]. Electronic structure calculations showed that these compounds doping mechanism could be the same as for Fe pnictides and their parent un-doped phase is non superconducting [11-13]. The BiS₂ based layered superconductivity is yet in preliminary stage, still at least one systematic on-site substitution study is reported on suppression of superconductivity by Bi site Ag doping in Bi₄O₄S₃ [14]. Also reported is a new compound i.e., SrFBiS₂, which seems to be the ground state of these BiS₂ based layered superconductors [15]. In fact appropriate doping of mobile carriers in SrFBiS₂ could lead to higher T_c . In this short note we report the first synthesis and superconductivity of nearly phase pure new member i.e., PrO_{0.5}F_{0.5}BiS₂, belonging to the same family of reported (La/Nd/Ce)O_{0.5}F_{0.5}BiS₂ [6-10] compounds with popular ZrCuSiAs type structure. The as synthesized PrO_{0.5}F_{0.5}BiS₂ compound is nearly single phase in nature with small contamination of Bi₂S₃ and bulk superconducting below 4K as established by both electrical transport and magnetization measurements.

Polycrystalline $PrO_{0.5}F_{0.5}BiS_2$ is synthesized by standard solid state reaction route via vacuum encapsulation. High purity Pr, Bi, S, PrF_3 , and Pr_6O_{11} are weighed in stoichiometric ratio and ground thoroughly in a glove box under high purity argon atmosphere. The mixed powders are subsequently palletized and vacuum-sealed (10^{-4} Torr) in a quartz tube. Sealed quartz ampoule is placed in furnace and heat treated at 780^{0} C for 12h with the typical heating rate of 2° C/min., and subsequently cooled down slowly over a span of six hours to room temperature. Thus processed compound was repelletized and sealed in quartz tube and heat treated in similar way. X-ray diffraction (XRD) was performed at room temperature using $Rigaku\ Diffractometer$ with $Cu\ K_{\alpha}\ (\lambda=1.54\text{Å})$. Rietveld analysis was carried out using the FullProf program. Detailed electrical transport, AC/DC magnetization and Heat capacity measurements were performed on Physical Property Measurements System (PPMS-14T), $Quantum\ Design$.

The room temperature Rietveld fitted *XRD* pattern of as synthesized $PrO_{0.5}F_{0.5}BiS_2$ sample is shown in Fig. 1. Rietveld refinement of *XRD* pattern is carried out using ZrCuSiAs structure and Wyckoff positions. The compound is crystallized in tetragonal *P4/nmm* space group structure. Small amount of Bi_2S_3 impurity is also observed along with main phase and is indicated in Fig. 1. Refined structural parameters (atomic coordinates and site occupancy), are given in the Table I. The refined lattice parameters are a = 4.015(5) Å, c = 13.362(4) Å. The representative unit cell of the compound in *P4/nmm* space group crystallization is shown in inset of Fig. 1. The layered structure includes rare earth oxide (*REO*) and BiS_2 layers. The

doping in *REO* layer with proper amount of F at O^{2-} site results in doping of carriers along with decrease in *c*-parameter [6,7]. Various atoms with their respective positions are indicated in the inset part of Fig. 1. Bismuth (Bi), Praseodymium (Pr), and Sulfur (S1 and S2) atoms occupy the 2c (0.25, 0.25, z) site. On the other hand O/F atoms are at 2a (0.75, 0.25, 0) site.

Both DC and AC magnetic susceptibility results are shown in Fig. 2. DC magnetization is carried out in both ZFC and FC protocols in an applied field of 5Oe. The compound exhibits sharp diamagnetic transition at around 3.7K in. The lower inset of figure shows the isothermal magnetization (MH) of the compound at 2.1K. $PrO_{0.5}F_{0.5}BiS_2$ clearly exhibits the type II behavior with its lower critical field (H_{c1}) at around 8Oe.

Fig. 3 presents the resistivity versus temperature (ρ -T) plots for $PrO_{0.5}F_{0.5}BiS_2$ sample in applied magnetic field of up to 4kOe in temperature range of 2-4K. Inset of the same shows the resistivity in expanded temperature range of 2-300K. The compound is semi-metallic from 300K down to 4K. The superconducting onset is observed in resistivity at 3.7K and the zero resistivity T_c ($\rho = 0$) at 3.1K. The semi-metallic normal state conduction is observed which is similar to the reported results for $(La/Nd/Ce)O_{0.5}F_{0.5}BiS_2$ [6-10] compounds. With applied magnetic field $T_c(\rho = 0)$ is decreased to lower temperatures. Namely the $T_c(\rho = 0)$ of 3.1K in zero applied field decreases to 2.1K under 2.0kOe field.

Fig. 4 shows the $d\rho/dT$ plots for the studied $PrO_{0.5}F_{0.5}BiS_2$ sample. Single characteristic peak is seen in $d\rho/dT$ plots at various fields. Further, the peak temperature decreases with increase in applied field, notably in a single step. This is suggestive of single superconducting transition and better grains coupling in this system. The broadening of $d\rho/dT$ peak under applied field suggests that superconducting onset is relatively affected less than the $T_c(\rho = 0)$ state. The peak temperature of $d\rho/dT$ plots roughly corresponds with the superconducting state of the compound. The superconductivity sets in at onset of ρ -T plots and is complete at $\rho = 0$. The peak of $d\rho/dT$ plots corresponds to the middle of superconductivity onset and exact $T_c(\rho = 0)$ state. In any case, with the application of magnetic field both the onset and offset T_c shift towards lower temperature. The upper critical field $H_{c2}(T)$ and irreversibility field $H_{irr}(T)$ for $PrO_{0.5}F_{0.5}BiS_2$ can be calculated through the intersection point between normal state resistivity extrapolation and superconducting transition line respectively. The slope $dH_{c2}/dT|_{Tc}$ as estimated from Fig. 4 data is ~ 30kOe/Kthat implies WHH (Werthamer-Helfand-Hohenberg) $H_{c2}(0)$ (= - 0.69 T_c d $H_{c2}/dT|_{Tc}$) value of 64kOe, which is higher than the one (19kOe) reported for $LaO_{0.5}F_{0.5}BiS_2$ of [7] and (23kOe) for $NdO_{0.5}F_{0.5}BiS_2$ [9].

Heat capacity $[C_p(T)]$ of $PrO_{0.5}F_{0.5}BiS_2$ is shown in Fig. 5. Hump at T_c related to superconducting transition is not observed in heat capacity measurements and rather a Schottky-type anomaly is observed at below ~6K. This may be due to some incipient magnetic ordering, which may be dominating over superconducting transition of C_p . Similar type of Schottky anomaly is also observed for $Nd/CeO_{0.5}F_{0.5}BiS_2$ compound [9,10]. More rigorous experimental and theoretical studies are warranted to invoke these compounds. Also a hump like weak jump in C_p measurements is observed for $LaO_{0.5}F_{0.5}BiS_2$ [6] and for $Bi_4O_4S_3$ [16] confirming the bulk nature of superconductivity in these BiS_2 based compounds. The upper inset (a) of Fig. 5 represents C_p/T vs T plot and the lower inset (b) shows the C_p/T vs T^2 plot. We have carried out the linear fitting of C_p/T vs T^2 curve. It is estimated that the value of Sommerfeld constant (γ) and the coefficient of the lattice contribution (β), as $286.36 \, mJ/mole-K^2$ and $0.764 \, mJ/mole-K^4$ respectively.

In conclusion we have synthesized a near single phase $PrO_{0.5}F_{0.5}BiS_2$ compound, which is bulk superconducting at 3.7K. The compound is a type II superconductor with lower $[H_{cl}\ (2.1K)]$ of around 8Oe. This is first report on appearance of superconductivity in $PrO_{0.5}F_{0.5}BiS_2$ in the series of BiS_2 based layered $REO/FBiS_2$ compounds.

- 1. Y. Mizuguchi, H. Fujihisa, Y. Gotoh, , K. Suzuki, H. Usui, K. Kuroki, S. Demura, Y. Takano, H. Izawa, O. Miura, *arXiv:1207.3145 (2012)*: Phys. Rev. B. Accepted (2012).
- 2. S. K. Singh, A. Kumar, B. Gahtori, Shruti, G. Sharma, S. Patnaik, V. P. S. Awana, *arXiv:1207.5428 (2012)*: J. Am. Chem. Soc 134, 16504 (2012)
- 3. S. G. Tan, L. J. Li, Y. Liu, P. Tong, B. C. Zhao, W. J. Lu, and Y. P. Sun: arXiv:1207.5395 (2012)
- 4. S. Li, H. Yang, J. Tao, X. Ding, and H.-H. Wen: *arXiv*:1207.4955 (2012)
- H. Kotegawa, Y. Tomita, H. Tou, H. Izawa, Y. Mizuguchi, O. Miura, S. Demura,
 K. Deguchi, and Y. Takano: *arXiv:1207.6935 (2012)*: J. Phys. Soc. Jpn. 81, 103702 (2012).
- Y. Mizuguchi, S. Demura, K. Deguchi, Y. Takano, H. Fujihisa, Y. Gotoh, H. Izawa,
 O. Miura: *arXiv*:1207.3558. (2012): J. Phys. Soc. Jpn. 81, 114525 (2012).
- 7. V. P. S. Awana, A. Kumar, R. Jha, S. K. Singh, J. Kumar, A. Pal, Shruti, J. Saha, and S. Patnaik: *arXiv:1207.6845 (2012)*: Solid State Commun. Accepted (2012).

- 8. S. Demura, Y. Mizuguchi, K. Deguchi, H.Okazaki, H. Hara, T. Watanabe, S. J. Denholme, M. Fujioka, T. Ozaki, H. Fujihisa, Y. Gotoh, O. Miura, T. Yamaguchi, H. Takeya, Y. Takano, arXiv:1207.5248 (2012)
- 9. Rajveer Jha, Anuj Kumar, Shiva Kumar Singh and V. P. S. Awana arXiv:1208.3077 (2012).
- 10. Jie Xing, Sheng Li, Xiaxing Ding, Huang Yang, and Hai-Hu Wen, 1208.5000 (2012).
- 11. H. Usui, K. Suzuki, K. Kuroki, arXiv:1207.3888 (2012)
- 12. Xiangang Wan, Hang-Chen Ding, Sergey Y. Savrasov, Chun-Gang Duan, arXiv:1208.1807 (2012)
- 13. Tao Zhou, Z. D. Wang arXiv:1208.1101 (2012)
- 14. S. G. Tan, P. Tong, Y. Liu, W. J. Ju, L. J. Li, B. C. Zhao and Y. P. Sun, arXiv:1208.5307 (2012)
- 15. Hechang Lei, Kefeng Wang, Milinda Abeykoon, Emil S. Bozin, and C. Petrovic, arXiv:1208.3189 (2012)
- 16. H. Takatsu, Y. Mizuguchi, H. Izawa, O. Miura, H. Kadowaki, J. Phys. Soc. Jap. DOI:10.1143/JPSJ.81.125002

Table 1 Atomic coordinates, Wyckoff positions, and site occupancy for studied $PrO_{0.5}F_{0.5}BiS_2$.

Atom	x	у	z	site	Occupancy
Pr	0.250	0.250	0.098(4)	2c	1
Bi	0.250	0.250	0.623(2)	2c	1
S 1	0.250	0.250	0.372(1)	2c	1
S2	0.250	0.250	0.822(4)	2c	1
O	0.750	0.250	0.000	2a	0.5
F	0.750	0.250	0.000	2a	0.5

Figure Captions

Figure 1: Observed (*open circles*) and calculated (*solid lines*) XRD patterns of PrO_{0.5}F_{0.5}BiS₂ compound at room temperature, inset shows the schematic unit cell of the compound.

Figure 2: AC magnetic susceptibility and *DC* magnetization (both *ZFC* and *FC*) plots for $PrO_{0.5}F_{0.5}BiS_2$. Inset shows isothermal *MH* curve of the sample at 2.1K, marking its lower critical field (H_{c1}).

Figure 3: Extended resistivity versus temperature (ρ -T) plots for $PrO_{0.5}F_{0.5}BiS_2$ sample, inset shows the same in 2-300K temperature range.

Figure 4: Variation of the derivative of resistivity with temperature $(d\rho/dT)$ for $PrO_{0.5}F_{0.5}BiS_2$ sample.

Figure 5: Specific heat C_p versus temperature for $PrO_{0.5}F_{0.5}BiS_2$. Lower inset shows the plot of C_p/T versus T^2 and its linear fitting. The plot for C_p/T versus T is shown in the upper inset of the figure.

Figure 1

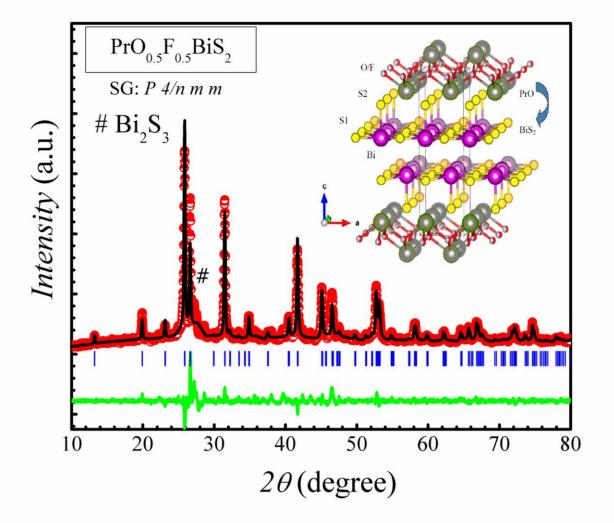


Figure 2

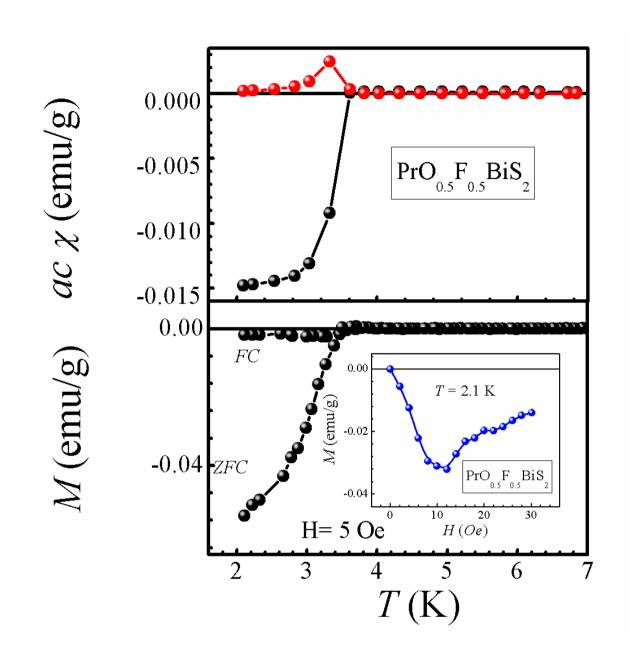


Figure 3

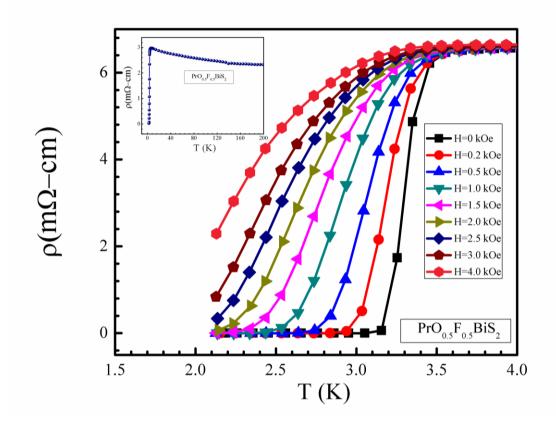


Figure 4

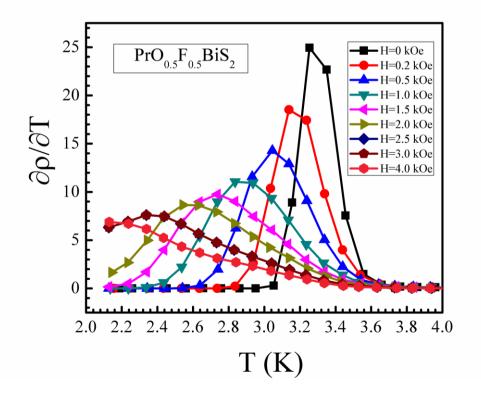


Figure 5

