# Modeling mass functions of clumps formed during the early MC evolution

Todor V. Veltchev<sup>1,2</sup>, Sava Donkov<sup>3</sup>

<sup>1</sup> Faculty of Physics, University of Sofia, Bulgaria

<sup>2</sup> Institute of Theoretical Astrophysics, Heidelberg, Germany

<sup>3</sup> Department of Applied Physics, Technical University, Sofia, Bulgaria

E-mails: eirene@phys.uni-sofia.bg, savadd@tu-sofia.bg

Abstract: The statistical approach for description of molecular cloud substructure, proposed by Donkov, Veltchev and Klessen (2011, 2012), allows for alternative models, operating with different type of objects: an ensemble of clumps or a larger cloudlet. We demonstrate briefly the predictive power of both models, applied to molecular emission and dust extinction studies of Galactic clouds.

## 1 Physical description of clumps

Clumpy, dense structures in molecular clouds (MCs) and/or in the cold neutral medium are direct progenitors of protostars or of protostellar clusters. While numerous algorithms for identification of coherent regions on column-density maps or in the position-velocity space have been suggested (e.g., Stutzki & Güsten, 1990; Williams, de Geus & Blitz, 1994; Mensh'chikov et al., 2010), the issue whether and how those objects represent the existing clumps is open. Therefore it is useful to invent a *statistical approach* for their description (Donkov, Veltchev & Klessen, 2011, 2012).

A physically sound basis for such approach is to consider clumps as condensations of turbulent (shock) origin formed and shaped during the early MC evolution while gravity slowly takes over at small spatial scales. Assuming that compact (quasi-spherical or cubic) clumps with sizes l, significantly lower than the scale of their generation L, and of various densities  $\rho$  in respect to the local mean density  $\langle \rho \rangle_L$  populate the whole considered volume  $L^3$ , we adopt a natural physical relation for their masses:

$$\frac{m}{m_0} = \frac{\rho}{\langle \rho \rangle_L} \left(\frac{l}{l_0}\right)^3$$

where  $m_0$  and  $l_0$  are units of normalization. The building blocks of the model stem from the physical consideration of: i) isothermal, isotropic, fully saturated turbulence in a steady state; and, ii) the role of gravity for the energy balance at different spatial scales.

## 2 Basic assumptions of our statistical approach

1) Turbulent cascade in isothermal medium in the scale range  $0.5 \leq L \leq 20$  pc, conditioning scaling laws of velocity and density according to Larson (1981):

$$u \propto L^{\beta}$$
,  $0.33 \lesssim \beta \lesssim 0.65$   
 $\langle \rho \rangle \propto L^{\alpha}$ 

2) Lognormal probability density distribution (PDF) at each scale L with stddev

$$\sigma^2 = \ln(1 + b^2 \mathcal{M}^2)$$

where b is the turbulent forcing parameter (Federrath, Klessen & Schmidt, 2008; Federrath et al., 2010) and  $\mathcal{M}$  is the Mach number.

3) Mass-density power-law relationship:

$$\ln\left(\frac{\rho}{\langle\rho\rangle_L}\right) = x \ln\left(\frac{m}{m_0}\right), \quad x < 0, \quad x = x(L)$$

4) Self-similar density scaling as expected for turbulent structures:

$$\ln\left(\frac{\rho}{\langle\rho\rangle_L}\right) = \alpha \,\ln\left(\frac{l}{l_0}\right) = \frac{3x}{1-x} \,\ln\left(\frac{l}{l_0}\right)$$

5) 'Virial-like' equipartition of energies:  $|W| \sim f_{gk} E_{kin}$ ,  $1 \leq f_{gk} \leq 4$ , (wkin{1-4})  $|W| \sim 2E_{kin} + 2E_{th}$ , (wkin2th2)  $|W| \sim 2E_{kin} + E_{mag}$ , (wkin2mag)

#### 3 Alternative models within the chosen approach

They are built according to the type of object for which the assumptions of mass-density relationship (3) and of a chosen equipartition of energies (5) hold:

- Statistical ensemble of clumps ('ensemble model'; Donkov, Veltchev & Klessen, 2011, 2012): Populations (ensembles) of clumps generated at abstract spatial scale L obey a mass-density relationship with power-law index x(L), derived from equipartition relation for their representative members ('typical clumps').
- Cloudlet, defined by a density cut-off ('cloudlet model'): A chosen energy equipartition (assumption 5) determines a density threshold in respect to the mean local density (ρ)<sub>L</sub>. Then the relationship (3) with a power-law index x(L) describes the intrinsic mass-density scaling of structures built into the delineated cloudlet.

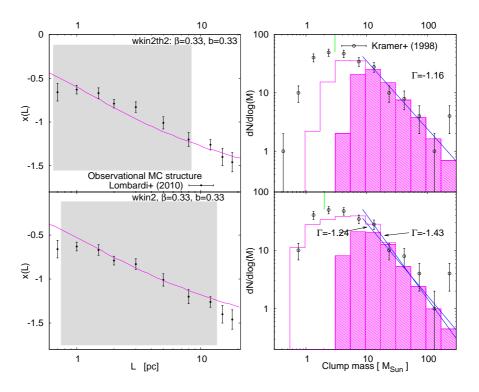


Figure 1: Predictions of the 'ensemble model' applied to Orion B: (*left*) Model (line) and estimates from dust extinction of the complex substructure in terms of x(L); (*right*) Modelled and observational (CO maps; Kramer et al., 1998) clump mass function (ClMF). The mass range corresponds to spatial scales of clump generation  $0.7 \leq L \leq 10$  pc (shaded areas).

#### 3.1 Clump mass function from the 'ensemble model'

- The assumption of 'virial-like' energy equipartition wkin2 or wkin2th2 yields a description of MC structure in agreement with dust-absorption maps of large clouds (Lombardi, Alves & Lada, 2010).
- The modelled high-mass ClMFs exhibit power-law slopes  $\Gamma \sim -1$ , as expected for fractal clouds (Elmegreen, 1997). When only gravitationally unstable clumps are considered, the slope of their time-weighted high-mass mass function is similar to that of the stellar IMF:  $\Gamma \sim -1.3$ .

#### 3.2 Clump mass function from the 'cloudlet model'

- The intrinsic mass-density scaling within the cloudlets is consistent with that of MC fragments delineated by the dendrogram technique in some Galactic clouds (Kauffmann et al., 2010).
- Further insights into physics of the dendrogram objects would allow for derivation of the ClMF within the 'cloudlet model'.

Acknowledgement: T.V. acknowledges support by the *Deutsche Forschungsgemeinschaft* (DFG) under grant KL 1358/15-1.

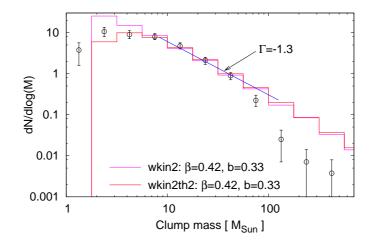


Figure 2: Modelled ClMF from various equipartition relations, compared with the observational one, derived for a sample of 9 Galactic MCs (Tachihara et al., 2002).

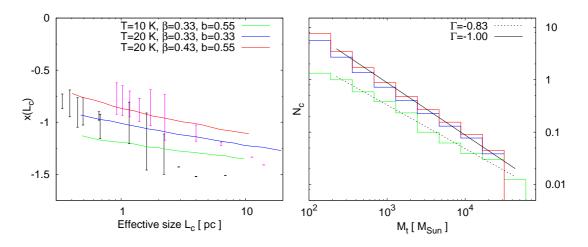


Figure 3: Predictions of the 'cloudlet model': (*left*) Calculated  $x(L_c)$  in cloudlets from the equipartition wkin2th2, compared with observational ranges for MC fragments in Ophiuchus (black) and Perseus (violet), derived from the results of Kauffmann et al. (2010, see their Fig. 5); (*right*) Cloudlet mass functions, derived for the same sets of model parameters. The slopes vary from a typical value for CO clumps to that for fractal clouds.

## References

Donkov, S., Veltchev, T., Klessen, R. S., 2011, MNRAS, 418, 916

Donkov, S., Veltchev, T., Klessen, R. S., 2012, MNRAS, 423, 889

Elmegreen, B. G., 1997, ApJ, 486, 944

Federrath, C., Klessen, R., Schmidt, W., 2008, ApJ, 688, L79

Federrath, C., Roman-Duval, J., Klessen, R., Schmidt, W., Mac Low, M.-M., 2010, A&A, 512, 81

- Kauffmann, J., Pillai, T., Shetty, R., Myers, P., Goodman, A., 2010, ApJ, 716, 433
- Kramer, C., Stutzki, J., Rohrig, R., Corneliussen, U., 1998, A&A, 329, 249
- Larson, R., 1981, MNRAS, 194, 809
- Lombardi, M., Alves, J., Lada, C., 2010, A&A, 519, 7
- Men'shchikov, A., André, Ph., Didelon, P., et al., 2010, A&A, 518, 103
- Stutzki, J., & Guesten, R., 1990, ApJ, 356, 513
- Tachihara, K., Onishi, T., Mizuno, A., Fukui, Y., 2002, A&A, 385, 909
- Williams, J., de Geus, E., & Blitz, L., 1994, ApJ, 428, 693