Democratic Decay of ⁶Be Exposed by Correlations

I.A. Egorova,¹ R.J. Charity,² L.V. Grigorenko,^{3,4,5} Z. Chajecki,⁶ D. Coupland,⁶ J.M. Elson,⁷

T.K. Ghosh,⁸ M.E. Howard,⁹ H. Iwasaki,⁶ M. Kilburn,⁶ Jenny Lee,⁶ W.G. Lynch,⁶

J. Manfredi,² S.T. Marley,¹⁰ A. Sanetullaev,⁶ R. Shane,² D.V. Shetty,¹⁰ L.G. Sobotka,²

M.B. Tsang,⁶ J. Winkelbauer,⁶ A.H. Wuosmaa,¹⁰ M. Youngs,⁶ and M.V. Zhukov¹¹

¹Bogolyubov Laboratory of Theoretical Physics, JINR, Dubna, 141980 Russia

²Departments of Chemistry and Physics, Washington University, St. Louis, Missouri 63130, USA

³Flerov Laboratory of Nuclear Reactions, JINR, Dubna, RU-141980 Russia

⁴GSI Helmholtzzentrum für Schwerionenforschung, Planckstraße 1, D-64291 Darmstadt, Germany

⁵National Research Center "Kurchatov Institute",

Kurchatov Square 1, RU-123182 Moscow, Russia

⁶National Superconducting Cyclotron Laboratory and Department of Physics and Astronomy,

Michigan State University, East Lansing, Michigan 48824, USA

⁷Departments of Chemistry and Physics, Washington University, St. Louis, Missouri 63130, USA.

⁸ Variable Energy Cyclotron Centre, 1/AF Bidhannagar, Kolkata 700064, India

⁹Department of Physics and Astronomy, Rutgers University, New Brunswick, New Jersey 08903, USA

¹⁰Department of Physics, Western Michigan University, Kalamazoo, Michigan 49008, USA

¹¹Fundamental Physics, Chalmers University of Technology, S-41296 Göteborg, Sweden

The interaction of an E/A=70-MeV ⁷Be beam with a Be target was used to populate levels in ⁶Be following neutron knockout reactions. The three-body decay of the ground and first excited states into the $\alpha+p+p$ exit channel were detected in the High Resolution Array. Precise three-body correlations extracted from the experimental data allowed us to obtain insight into the mechanism of the three-body democratic decay. The correlation data are in a good agreement with a three-cluster-model calculation and thus validate this theoretical approach over a broad energy range.

PACS numbers: 25.10.+s, 23.50.+z, 21.60.Gx, 27.20.+n

Introduction. — The 6 Be system is located beyond the proton dripline, and its ground and excited states all belong to the three-body $\alpha + p + p$ continuum. Moreover, the ⁶Be ground state might be considered a socalled "true two-proton emitter"; a system for which oneproton decay is energetically prohibited and thus should emit two protons simultaneously, as most of the strength for ⁵Li intermediate states is inaccessible (Fig. 1). However, at large excitation energies, one expects that the decay mechanism in the three-body continuum should eventually evolve to a sequential decay process through such intermediate states. In light two-proton emitters, these intermediate states are often quite broad and hence the concept of "democratic decay" was proposed [1, 2]. "Democracy" in this case means that no strong focusing in kinematical space is produced even if the intermediate states are accessible for decay; the decay mechanism remains essentially three-body in nature. The three-body decay of the ⁶Be ground state may thus be classified as both a "true" and a "democratic" two-proton decay. The interplay and transition between the different decay mechanisms in three-body systems have been strongly debated and they are still not completely understood [2–8]. The location of the borderline between the three-body decay dynamics (true 2p or democratic) and two-body dynamics (sequential decay) is not known.

In recent years there has been a revival of interest in the ⁶Be system [7–11] with comparative studies to twoproton radioactive decay in ⁴⁵Fe [7], precise studies of correlations for the ground state [8], and the discovery of an "isovector soft dipole mode" in a charge-exchange reaction [11]. ⁶Be is the lightest two-proton ground-state emitter and, being relatively easily accessible in experiments, could become a benchmark system for studies of two-proton emission (two-proton radioactivity in heavier nuclei). In addition, because of isopin symmetry, the two-proton correlations can shed light on the structure of the mirror neutron-halo nucleus ⁶He [8].

In this Letter, we report on studies of the ⁶Be continuous spectrum up to a decay energy of $E_T \sim 10$ MeV (the E_T is energy above the $\alpha+p+p$ threshold). The highstatistical-significance and high-resolution data provide a very detailed view of the evolution of the correlation patterns with excitation energy. This allows us to obtain insights into the mechanism of two-proton decay. The result is a demonstration of the counterintuitive character of the evolution of the decay mechanism with excitation energy.

Experiment. — A primary beam of E/A=150 MeV ¹⁶O was extracted from the Coupled Cyclotron Facility at the National Superconducting Cyclotron Laboratory at Michigan State University with an intensity of 125 pnA. This beam bombarded a ⁹Be target, and ⁷Be projectile-fragmentation products were selected by the A1900 separator with a momentum acceptance of $\pm 0.5\%$. This ⁷Be secondary beam had an intensity of 4×10^7 s⁻¹ with a purity of ~ 90%. It impinged on a 1-mm thick target of ⁹Be, creating ⁶Be projectile-like fragments via neutron knockout reactions.

The protons and α particles created following ⁶Be de-

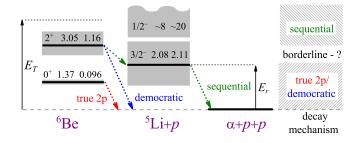


FIG. 1. Level and decay scheme for ⁶Be and illustrations of possible decay mechanisms. The continuum states are labeled $\{J^{\pi}, E_r, \Gamma\}$

cay were detected in the High Resolution Array [12]. For this experiment, the array consisted of 14 ΔE -E [Si-CsI(Tl)] telescopes located at a distance 90 cm downstream from the target and subtended zenith angles from 1.4° to 13°. Each telescope consisted of a 1.5-mm thick, double-sided Si strip ΔE detector followed by a 4-cm thick CsI(Tl) E detector. The ΔE detectors are 6.4×6.4 cm in area with each of the faces divided into 32 strips. Each E detector consisted of four separate CsI(Tl) elements, each spanning a quadrant of the preceding Si detector. Signals produced in the 896 Si strips were processed with the HINP16C chip electronics [13].

The energy calibration of the Si detectors was obtained with a ²²⁸Th α -particle source. The particle-dependent energy calibrations of the CsI(Tl) detectors were achieved with E/A = 60 and 80 MeV beams of protons and α particles selected with the A1900 separator. An experimental ⁶Be decay energy E_T was determined from the invariant mass of each detected $\alpha+2p$ event minus the rest masses of the three decay products.

Theoretical model. — The dynamics of the three-body $\alpha+p+p$ continuum of ⁶Be is described by solving the inhomogeneous three-body Schrödingier equation for wave functions (WF) with the outgoing asymptotic

$$(\hat{H}_3 - E_T)\Psi^{(+)} = \Phi_{\mathbf{q}},\tag{1}$$

corresponding to an approximate boundary condition of the three-body Coulomb problem. The differential cross section is expressed via the flux induced by the WF $\Psi^{(+)}$ on the remote surface S by

$$\frac{d\sigma}{d^3k_{\alpha}d^3k_{p_1}d^3k_{p_2}} \sim \left\langle \Psi^{(+)}|\hat{j}|\Psi^{(+)}\right\rangle \Big|_S.$$
 (2)

To compare to experimental data, the calculated sevenfold-differential cross sections were used in Monte Carlo (MC) simulations of the experiment, taking into account the apparatus bias and resolution. The model is described in detail in Ref. [8] and applied in different ways in Refs. [7, 11].

The source function $\Phi_{\mathbf{q}}$ for the reaction considered in this work is constructed in the approximation of a sudden removal of a neutron from ⁷Be (transparent limit of the

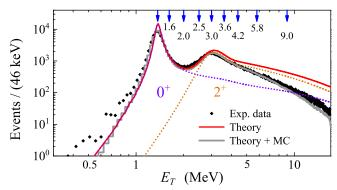


FIG. 2. Experimental invariant-mass spectrum of ⁶Be and the fitted theoretical result. Within this work, the data points show experimental data, the solid curve shows the theoretical result, and the gray histogram shows the Monte Carlo simulation that takes into account the bias introduced by the experimental setup. To the extent that Monte Carlo simulation reproduces the experiment result, the theoretical curve can be interpreted as the reconstructed distribution. The dotted curves show the contributions of 0⁺ and 2⁺ states to the theoretical spectrum. The arrows indicate the boundaries of the energy bins used in this work.

Serber model),

$$\Phi_{\mathbf{q}} = \int d^3 r_n e^{i\mathbf{q}\mathbf{r}_n} \langle \Psi_{^4\mathrm{He}} | \Psi_{^7\mathrm{Be}} \rangle, \qquad (3)$$

where \mathbf{r}_n is the radius vector of the removed neutron and \mathbf{q} is the transferred momentum. The ⁷Be WF is constructed in the spirit of cluster orbital shell model approximation (e.g., Ref. [14]) as an "inert" α core plus a neutron and two protons occupying $p_{3/2}$ and $p_{1/2}$ configurations with coupling $[l_j(\nu)[l_j(\pi_1)l_j(\pi_2)]_J]_{J_{\text{TBe}}}$,

$$\Psi_{^{7}\mathrm{Be}} = \Psi_{^{4}\mathrm{He}} \left(\alpha [p_{3/2}[p_{3/2}^{2}]_{0}]_{3/2} + \beta [p_{3/2}[p_{1/2}^{2}]_{0}]_{3/2} \right. \\ \left. + \gamma [p_{3/2}[p_{3/2}^{2}]_{2}]_{3/2} + \delta [p_{3/2}[p_{3/2}p_{1/2}]_{2}]_{3/2} \right).$$
(4)

Neutron removal populates the 0⁺ state in ⁶Be for terms with coefficients { α, β } and populates the 2⁺ state for terms with coefficients { γ, δ }. The ratios α/β and γ/δ control the spin contents of the source terms in Eq. (1). From the fit of the experimental E_T distribution in Fig. 2 we obtain { $\alpha, \beta, \gamma, \delta$ } = {0.42, 0.3, 0.49, 0.7}. The sensitivity of the reaction to the structure of ⁷Be is an interesting question by itself that will be discussed elsewhere.

Complete energy-angular correlations. — Two-body decays are described by just two quantities, energy and width. For three-body decays, one also needs at least two extra continuous degrees of freedom that in this work are the energy distribution parameter ε and the angle θ_k between the Jacobi momenta \mathbf{k}_x , \mathbf{k}_y ,

$$\varepsilon = E_x / E_T, \qquad \cos(\theta_k) = (\mathbf{k}_x \cdot \mathbf{k}_y) / (k_x \, k_y),$$

$$\mathbf{k}_x = \frac{A_2 \mathbf{k}_1 - A_1 \mathbf{k}_2}{A_1 + A_2}, \quad \mathbf{k}_y = \frac{A_3 (\mathbf{k}_1 + \mathbf{k}_2) - (A_1 + A_2) \mathbf{k}_3}{A_1 + A_2 + A_3},$$

$$E_T = E_x + E_y = k_x^2 / 2M_x + k_y^2 / 2M_y, \quad (5)$$

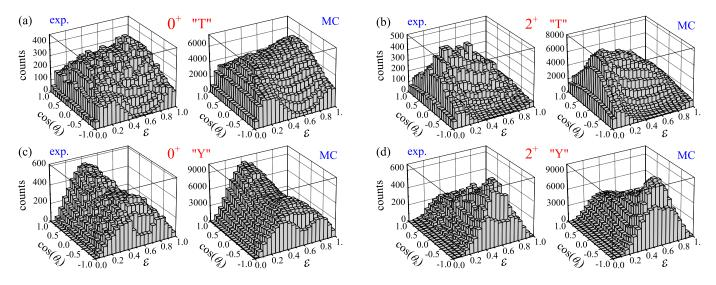


FIG. 3. Complete energy-angular correlations for the the 0^+ [(a) and (c)] and 2^+ [(b) and (d)] states of ⁶Be. Comparison of experiment and MC simulations for Jacobi "T" and "Y" systems (upper and lower rows, respectively). The data are taken for 0.5 and 1 MeV wide bins centered on the 0^+ and 2^+ resonance peaks, respectively.

where M_x and M_y are the reduced masses of the X and Y subsystems (see e.g., Ref. [8] for details). If we put $k_3 \to k_{\alpha}$, then the correlations are obtained in the "T" Jacobi system where ε describes the energy correlation in the *p*-*p* channel. However, if we put $k_3 \to k_p$, then the correlations are obtained in one of the "Y" Jacobi systems where ε describes the energy correlation in the α -*p* channel.

The calculated energy-angular distributions are in excellent agreement with the experimental data for both the 0^+ and 2^+ resonances; see Fig. 3. These correlation data for the two resonance states are also in agreement with the recent results from Refs. [7–9, 11] and with the older data of Refs. [1, 15]. Only the data of Ref. [10] were found to be inconsistent. However, compared to all these other data sets, the present data have the highest statistical significance and thus provide the best validation of the theoretical model. In addition to the present high-statistical-significance data, we are able to explore the evolution of the correlations on and off resonance.

Evolution of energy distribution between two protons. - Figure 4 shows the evolution of the distribution of relative energy between two protons with E_T . There is a qualitative difference between the distributions for the 0^+ [Figs. 4 (a) and 4 (b)] and 2^+ [Figs. 4 (d) and 4 (e)] states. In addition, the small- E_{pp} region for p-p motion becomes enhanced with increasing E_T for the 0^+ state. This result is unexpected as the p-p final-state interaction (FSI) is generally considered to be a predominantly low-energy phenomenon, but this trend is also confirmed in the calculations. For the first time, we can see the evolution of the distributions in the transition-energy region [Fig. 4 (c)] characterized by strong $0^+/2^+$ state mixing. For the energy region covering the 2^+ state and beyond [Fig. 4 (d)–4 (f)], the energy distributions demonstrate stable shapes far beyond the 2^+ peak [Fig. 4 (f)], a result again confirmed in the calculations.

Evolution of energy distribution between alpha and proton. — There is a widespread belief that as soon as the intermediate state becomes energetically accessible, the decay mechanism changes over from three-body decay to a sequential decay through this resonance. To see what happens in reality, let us consider the energy correlation in the α -p channel, which should reflect the ⁵Li groundstate resonance in the case of sequential decay.

We can see in Figs. 5 (a) and 5 (b) that at low E_T , the shapes of the energy distribution in the Jacobi "Y" system have a relatively broad bell-like profile typical for true 2p decay [2]. However as E_T increases the profile first becomes significantly narrower. This narrowing happens exactly when the ⁵Li ground-state resonance enters the decay window; Fig. 5 (c). The location of sequential-decay strength to the centroid of the ⁵Li resonance, $E_{\alpha p} = E_r({}^5\text{Li})$ and $E_{\alpha p} \approx E_T - E_r({}^5\text{Li})$, where the concentration of strength might intuitively be expected, is indicated in Fig. 5 by large blue and small green arrows, respectively. It seems that for $E_T < 2E_r({}^5\text{Li})$, the availability of the two-body α -p resonance for sequential decay does not lead to correlation patterns that one might consider typical of sequential decay with two peaks or a peak plus a shoulder. Significant evidence for such sequential correlations are only observed when $E_T \gtrsim 2E_r({}^5\mathrm{Li}) + \Gamma({}^5\mathrm{Li}).$

Let us now turn to the energy correlation at high E_T values (5.8 < E_T < 9.0 MeV), Fig. 5 (f). The ⁵Li energy correlation is very evident here with peaks located at the energies indicated by the two arrows. However, if sequential decay is the only process here, then the *angular* correlations should be completely defined by angular-momentum coupling. The predicted angular distribution corresponding to sequential decay via $[p_{3/2} \otimes p_{3/2}]_2$ coupling (dotted curve) is compared to the corresponding ex-

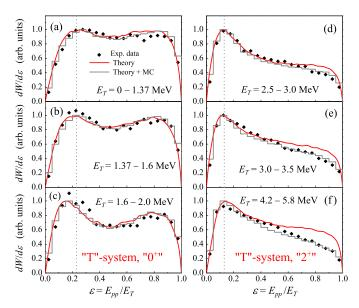


FIG. 4. Evolution of energy distribution in the Jacobi "T" system (between two protons) with the decay energy. The left and right columns show the energy ranges where the 0^+ and 2^+ states dominate. Vertical dotted lines are shown to help one evaluate the shift or lack of shift in the peak location between different panels. See the caption of Fig. 2 for explanation of symbols and curves.

perimental data in Fig. 6. In contrast to this prediction, the experimental distribution has a strong asymmetry with a focusing of the two protons at small relative angles. Technically, such asymmetry cannot exist for pure sequential decay and must be connected with an interference between odd/even parity configurations (say of $[p^2]$ with [sd] configurations in ⁶Be). Physically, it is clear that the peak at $\cos(\theta_k) \sim -1$ is connected with *p-p* FSI present in a realistic Hamiltonian [Eq. (1)].

A more complete picture of the decay is obtained by studying the joint energy-angular distribution of Fig. 7. This distribution contains regions clearly identifiable with p-p and α -p FSIs and, in addition, a broad transition region. Each of these regions is responsible for roughly one-third of the events and is also present in the theoretical distribution. This agreement with the theoretical distribution strongly suggests that these features do not originate from a background of $\alpha + p + p$ p events that are not associated with ⁶Be decay. Even at such a high excitation energy, the decay is therefore not purely sequential, and the contributions of the different decay mechanisms cannot be completely disentangled. The democracy of the decay is preserved in the sense that different parts of the kinematical space have comparable populations.

Discussion. — The mechanism of three-body decays in nuclei is often discussed in terms of either the "diproton" or "sequential" decay mechanisms. The present data demonstrate two results which can be seen as paradoxical and reflect the complexity of the problem:

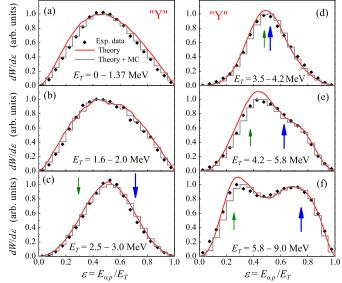


FIG. 5. Evolution of the energy distribution in the Jacobi "Y" system (relative energy between the alpha and one of the protons) with energy E_T . Arrows indicate the positions of the ⁵Li ground-state resonance in the three-body energy window. See the caption of Fig. 2 for explanation of symbols and curves.

(i) It is now well established that the pure diproton decay mechanism is not a good picture for the 2p decay ([2] and references therein). However, this does not mean that the *p*-*p* final-state interaction is absolutely not important for the formation of correlation patterns in such decays. In such a context then, diprotons are expected to be important for the lowest energies. However, in ⁶Be decay there is a very clear indication that the formation of the low-energy *p*-*p* correlation is enhanced as the decay energy increases. It is also more pronounced in the excited 2^+ state compared to the ground 0^+ state.

(ii) In ⁶Be, the accessibility of the broad intermediate states in the energy window of the three-body decay first leads to what appears as a suppression of the sequential decay mechanism in favor of three-body democratic dynamics. Only at decay energies $E_T \gtrsim 2E_r({}^5\text{Li}) + \Gamma({}^5\text{Li})$

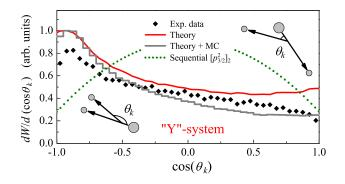


FIG. 6. Angular distribution in the Jacobi "Y" system for the $E_T = 5.8 - 9$ MeV bin.

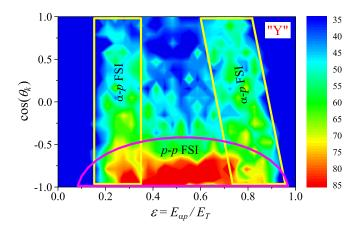


FIG. 7. Experimental joint energy-angular distributions in the Jacobi "Y" system for the $E_T = 5.8 - 9$ MeV bin. The legend shows the number of events in each element the 30×20 grid.

do the signs of sequential decay become visible in the correlation patterns. However, even at such energies, the actual mechanism is a complex mixture of contributions of α -p and p-p final-state interactions, which cannot be disentangled. Some indications for this decay complex-

ity were found in Ref. [2] based on simplified theoretical models. Now we have a strong confirmation of this finding. This establishes the validity of democratic decay as an appropriate description of the decay mechanism in a much broader energy range than ever expected.

Conclusions. — High-statistical-significance and highresolution three-body correlation data were obtained for ⁶Be decay over a broad range of decay energies. These experimental results are reproduced by the three-cluster model. The data elucidate the mechanism of democratic decay and emphasize the paradoxical and rather complex nature of three-body decay. They completely devalue the simplistic ideas of sequential and diproton decay in favor of complex three-body dynamics.

Acknowledgments. — I.A.E. and L.V.G. are supported by the Helmholtz Association under Grant Agreement IK-RU-002 via the FAIR-Russia Research Center. L.V.G. is supported by HIC for FAIR research grant, Russian RFBR Grant No. 11-02-00657-a, and Russian Ministry of Education and Science Grant No. NS-215.2012.2. I.A.E. was supported in part by German BMBF via the Heisenberg-Landau program. This work was supported by the U.S. Department of Energy, Division of Nuclear Physics, under Grants No. DE-FG02-87ER-40316 and No. DE-FG02-04ER41320 and the National Science Foundation under Grants No. PHY-0606007 and No. PHY-9977707.

- [1] O.V. Bochkarev et al., Nucl. Phys. A505 215, (1989).
- [2] M. Pfützner, L.V. Grigorenko, M. Karny, and K. Riisager, Rev. Mod. Phys. 84, 567 (2012).
- B.V. Danilin, M.V. Zhukov, A.A. Korsheninnikov, L.V. Chulkov, and V.D. Efros, Yad. Fiz. 46, 427 (1987)
 [Sov. J. Nucl. Phys. 46, 225 (1987)].
- [4] F.C. Barker, Phys. Rev. C 68, 054602 (2003).
- [5] B. Blank, and M. Ploszajczak, Rep. Prog. Phys. 71, 046301 (2008).
- [6] R. Alvarez-Rodriguez, H.O.U. Fynbo, A.S. Jensen, and E. Garrido, Phys. Rev. Lett. 100, 192501 (2008).
- [7] L.V. Grigorenko et al., Phys. Lett. B 677, 30 (2009).

- [8] L.V. Grigorenko et al., Phys. Rev. C 80, 034602 (2009).
- [9] R.J. Charity et al., Phys. Rev. C 82, 041304 (2010).
- [10] P. Papka et al., Phys. Rev. C 81, 054308 (2010).
- [11] A.S. Fomichev et al., Phys. Lett. B 708 6, (2012).
- [12] M.S. Wallace *et al.*, Nucl. Instrum. Methods Phys. Res., Sect. A **583**, 302 (2007).
- [13] G.L. Engel *et al.*, Nucl. Instrum. Methods Phys. Res., Sect. A 573, 418 (2007).
- [14] M.V. Zhukov, A.A. Korsheninnikov, and M.H. Smedberg, Phys. Rev. C 50, R1 (1994).
- [15] D.F. Geesaman et al., Phys. Rev. C 15, 1835 (1977).