FFPopSim: An efficient forward simulation package for the evolution of large populations

Fabio Zanini and Richard A. Neher

Max Planck Institute for Developmental Biology, 72076 Tübingen, Germany

(Dated: November 1, 2018)

The analysis of the evolutionary dynamics of a population with many polymorphic loci is challenging since a large number of possible genotypes needs to be tracked. In the absence of analytical solutions, forward computer simulations are an important tool in multi-locus population genetics. The run time of standard algorithms to simulate sexual populations increases as 8^L with the number L of loci, or with the square of the population size N. We have developed algorithms that allow to simulate large populations with a run-time that scales as 3^L . The algorithm is based on an analog of the Fast-Fourier Transform (FFT) and allows for arbitrary fitness functions (i.e. any epistasis) and genetic maps. The algorithm is implemented as a collection of C++ classes and a Python interface. Availability: http://code.google.com/p/ffpopsim/.

Introduction

Forward simulations of population genetics, track either the genotype of every individual in the population, or the number of individuals that carry a particular genotype. The former has been implemented in a number of very flexible simulation packages (Guillaume and Rougemont, 2006; Peng and Kimmel, 2005; Spencer and Coop, 2004). In large populations with a moderate number of loci, storing the abundance of all possible 2^L genotypes is often faster. Simulating such large populations with a small number of loci is for example essential when studying the evolution of drug resistance in viral or bacterial pathogens (Weinreich *et al.*, 2006).

Individual-based population genetic simulations are quite straightforward and usually employ a discrete generation scheme in which processes such as mutation, selection, and migration are applied at every generation to every individual. Individuals are then paired up via a mating scheme and recombinant offspring is produced. Existing toolboxes often emphasize biological realism and allow the user to specify complex life cycles, see e.g. Guillaume and Rougemont (2006). Our emphasis here is on efficient simulation of large populations. Instead of tracking individuals, we keep track of the distribution P(q)of gametes across all possible 2^L genotypes, denoted by $g = (s_1, \ldots, s_L)$ where $s_i = 0/1$. This genotype distribution changes due to mutation, selection and recombination. The former two are again straightforward and require at most $L 2^{L}$ operations (each genotype can mutate at any one of the L loci). In our implementation, selection acts on haploid gametes, precluding dominance effects. Recombination, however, is a computationally expensive operation since it involves pairs of parents (of which there are 4^{L}) which can combine their genome in many different ways (2^L) . As a consequence, a naive implementation requires $8^{\hat{L}}$ operations to calculate the distribution of recombinant genotypes. It is intuitive that the complexity of this algorithm can be reduced: given a recombination pattern, only a fraction of the genome is passed on in sexual reproduction and all genotypes that agree on that fraction contribute identically. We will show below that exploiting this redundancy allows to reduce the number of operations from 8^L to $\mathcal{O}(3^L)$.

After selection, mutation, and recombination, the population distribution P(g) contains the expected number of individuals of genotype g in the next generation. For stochastic population genetics, we still need to resample the population in way that mimics the randomness of reproduction. This is achieved by resampling individuals according to a Poisson distribution with mean NP(g) for each genotype, which will result in a population size of approximately $N \pm \mathcal{O}(\sqrt{N})$.

Recombination via FFT

The probability of producing a genotype g by recombination is

$$R(g) = \sum_{\xi} \sum_{g'} C(\xi) P(g^m) P(g^p),$$
 (1)

where $\xi := (\xi_1, \ldots, \xi_L)$ specifies the particular way the parental genomes are combined: $\xi_i = 0$ (resp. 1) if locus *i* is derived from the mother (resp. father). The genotype g' is summed over; it represents the parts of the maternal (g^m) and paternal (g^p) genotypes that are not passed on to the offspring. We can decompose each parent into successful loci that made it into the offspring and wasted loci, as follows: $g^p = \xi \wedge g + \overline{\xi} \wedge g'$ and $g^m = \overline{\xi} \wedge g + \xi \wedge g'$, where \wedge and a bar over a variable indicate respectively the elementwise AND and NOT operators. The function C assigns a probability to each inheritance pattern, see Neher and Shraiman (2011) for a more detailed explanation. In a facultatively sexual population, a fraction rof P(g) is replaced by R(g), while r = 1 in an obligate sexual population.

The central ingredient for the efficient recombination is a fast-Fourier algorithm for functions on the Ldimensional binary hypercube. Every function on the

$$\begin{array}{c|c} & & & & & \\ \hline F_{00} & & & & \\ \hline F_{01} & & & & \\ \hline F_{01} & & & & \\ \hline F_{01} & & & & \\ \hline F_{00} & & & & \\ \hline F_{00} & & & \\ \hline F_{10} &$$

Figure 1 Calculating the Fourier transform in $L 2^L$ operations. Arrow going up indicate addition, going down substraction. For the general L dimensional hypercubes L cycles are necessary where terms differing at different bits are combined.

hypercube can be expressed as

$$F(g) = f^{(0)} + \sum_{i} t_i f_i^{(1)} + \sum_{i < j} t_i t_j f_{ij}^{(2)} + \dots$$
 (2)

where $t_i := (2s_i - 1)$ and takes the values ± 1 . In total, there are 2^L coefficients $f_{i_1...i_k}^{(k)}$ for every subset of k loci out of a total of L loci (Weinberger, 1991). Similarly, each coefficient $f_{i_1...i_k}^{(k)}$ is uniquely specified by

$$f_{i_1\dots i_k}^{(k)} = 2^{-L} \sum_g t_{i_1}\dots t_{i_k} F(g).$$
(3)

These nominally 4^L operations can be done in $L 2^L$ via the FFT scheme illustrated in Fig. 2.

With some algebra (see online supplement), one can show that the generic Fourier coefficient of R(g) is given by

$$r_{i_1\dots i_k}^{(k)} = \sum_{l=0}^k \sum_{j,h} C_{j_1\dots j_l h_1\dots h_{k-l}}^{(k)} p_{j_1\dots j_l}^{(k)} p_{h_1\dots h_{k-l}}^{(k-l)}, \quad (4)$$

where the sum runs over all partitions of $i_1 \dots i_k$ into groups of l and k-l denoted by $j := (j_1, \dots, j_l)$ and $h := (h_1, \dots, h_{k-l})$. Variables such as $p_{j_1\dots j_l}^{(k)}$ are the Fourier coefficients of the genotype distribution, P(g), and the crossover function C is expanded into

$$C_{j_1...j_lh_1...h_{k-l}}^{(k)} := \sum_{\xi} C(\xi) \,\xi_{j_1} \dots \xi_{j_l} \bar{\xi}_{j_1} \dots \bar{\xi}_{h_{k-l}}.$$
 (5)

The latter coefficients can be calculated efficiently by realizing that for k = L, there is exactly one term unequal to zero. All subsequent terms can be calculated by successive marginalization of unobserved loci. In total, calculating $r_{i_1...i_k}^{(k)}$ requires $\mathcal{O}(2^k)$ operations. Since there are $\binom{L}{k}$ terms of order k, the entire calculation requires $\mathcal{O}(3^L)$ operations. In case of single crossover recombination, the algorithm can be sped up further to $\mathcal{O}(L2^L)$.

Usage

FFPopSim is implemented in C++ with a Python2 wrapper. Documentation, a number of examples, and

test routines are provided. As an example, we discuss here the problem of fitness valley crossing, which has received attention recently in the population genetics literature (Lynch, 2010; Weissman *et al.*, 2010). Consider a fitness landscape where the wild-type genotype has (malthusian) fitness s_1 , while the quadruple mutant has fitness $s_1 + s_2$. All intermediate genotypes have the same slightly deleterious fitness 0 ($-s_1$ relative to wild-type). The time required for crossing the valley can be computed by the following routine:

```
# evolve until the quadruple mutant spreads
while c.get_genotype_frequency(0b1111)<0.5:
    c.evolve(100)
print c.generation</pre>
```

The runtime and memory requirements of 3^L still preclude the simulation of more than L = 20 loci. For this reason, we also include a streamlined individual based simulation package with the same interface that can simulate arbitrarily large number of loci and has an overall runtime and memory requirements $\mathcal{O}(NL)$ in the worst case scenario. To speed up the simulation in many cases of interest, identical genotypes are grouped into clones. This part of the library was developed for whole genome simulations of large HIV populations ($L = 10^4, N > 10^5$) and a specific wrapper class for HIV applications is provided. As of now, the library does not support dominance effects which would require a fitness function that depends on pairs of haploid genomes. Such an extension to diploid populations is straightforward.

Acknowledgement

We would like to thank Boris Shraiman for many stimulating discussion and pointing us at the FFT algorithm. This work is supported by the ERC though Stg-260686.

References

- Beazley, D. M., 2003, Future Gener. Comput. Syst. 19(5), 599, ISSN 0167-739X, URL http://dx.doi.org/10.1016/ S0167-739X(02)00171-1.
- Guillaume, F., and J. Rougemont, 2006, Bioinformatics **22**(20), 2556.

- Hunter, J. D., 2007, Computing in Science and Engineering 9(3), 90, ISSN 1521-9615, URL http://dx.doi.org/10. 1109/MCSE.2007.55.
- Lynch, M., 2010, Proceedings of the National Academy of Sciences of the United States of America 107(38), 16577.
- Neher, R., and B. Shraiman, 2011, Rev. Mod. Phys. **83**(4), 1283.
- Oliphant, T., 2006, A Guide to NumPy, volume 1 (Trelgol Publishing).
- Peng, B., and M. Kimmel, 2005, Bioinformatics 21(18), 3686.

Appendix A: Prerequisites and compiling

- Spencer, C. C. A., and G. Coop, 2004, Bioinformatics 20(18), 3673.
- Weinberger, E., 1991, Biological Cybernetics 65, 321.
- Weinreich, D. M., N. F. Delaney, M. A. Depristo, and D. L. Hartl, 2006, Science **312**(5770), 111.
- Weinreich, D. M., R. A. Watson, and L. Chao, 2005, Evolution 59(6), 1165.
- Weissman, D., M. Feldman, and D. Fisher, 2010, Genetics 186, 1389.

The toolbox makes extensive use of the GNU scientific library (http://www.gnu.org/software/gsl/) and the Boost C++ library (http://www.boost.org/). The Python wrapper further requires NumPy, SciPy and MatplotLib (http://www.scipy.org). If all of these are installed and the appropriate path are set, FFPopSim can be compiled using Make. Installation instructions are provided in the INSTALL file. The building process creates files inside the folder pkg; C++ headers are created in pkg/include, the static C++ library in pkg/lib, and the Python module files in pkg/python.

Appendix B: Description of FFPopSim

FFPopSim contains two packages of C++ classes and Python wrappers for forward population genetic simulations. One for large populations and relatively few loci (L < 20), another one for longer genomes. The former is called hapoid_lowd and tracks the abundance of all possible genotypes. The other one is called haploid_highd and tracks only genotypes present in the population. The latter only allows for limited complexity of fitness functions and crossover patterns. These two parts of the library have very similar syntax but work quite differently under the hood. We will therefore describe them separately below.

A complete documentation in html is generated automatically from the source using Doxygen and can be found in doc/html/index.html.

1. FFPopSim for few loci

a. Specification of the population and the fitness function

Since we assume that each locus is in one of two possible states $s_i = 0/1$, the genotype space is an L dimensional binary hypercube. The population is a distribution of individuals on that hypercube, and so are the mutant and recombinant genotypes. Also the fitness function F(g), which assigns a number to each genotype $g = \{s_1, \ldots, s_L\}$, is a function on the hypercube. For this reason, hapoid_lowd makes extensive use of a class hypercube_lowd that stores an L dimensional hypercube and implements a number of operations on the hypercube, including a fast-Fourier transform (FFT).

Every function on the hypercube can be expressed as

$$F(g) = f^{(0)} + \sum_{i} t_i f_i^{(1)} + \sum_{i < j} t_i t_j f_{ij}^{(2)} + \cdots$$
(B1)

where $t_i := 2s_i - 1$, i.e., simply a mapping from $\{0, 1\}$ to $\{-1, +1\}$. There are $\binom{L}{k}$ coefficients $f_{i_1...i_k}^{(k)}$ for every subset of k loci out of L loci, so in total 2^L coefficients (Weinberger, 1991). A coefficient $f_{i_1...i_k}^{(k)}$ is uniquely specified by

$$f_{i_1\dots i_k}^{(k)} = 2^{-L} \sum_g t_{i_1}\dots t_{i_k} F(g)$$
(B2)

These nominally 4^L operations (2^L for each coefficient) can be done in $L 2^L$ via the FFT scheme illustrated in Fig. 2. Both the forward and reverse transform are implemented in hypercube_lowd.

An instance of hypercube_lowd can be initialized with the function values of the hypercube or with its Fourier coefficients. The population class, haploid_lowd, holds instances of hypercube_lowd for the population, the mutant genotypes, the recombinant genotypes and the fitness function.

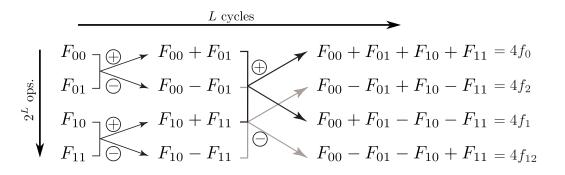


Figure 2 Calculating the Fourier transform in $L2^L$ operations. Arrow going up indicate addition, going down substraction. For the general L dimensional hypercubes L cycles are necessary where terms differing at different bits are combined.

From a practical point of view, an instance of a low-dimensional population is initialized in three steps,

(a) the class is instantiated

haploid_lowd::haploid_lowd(int L=1, int rng_seed=0)

where L is the number of loci and **rng_seed** is a seed for the random number generator (a random seed by default);

(b) the initial population structure is set by the functions

```
int haploid_lowd::set_allele_frequencies(double *freq, unsigned long N)
int haploid_lowd::set_genotypes(vector <index_value_pair_t> gt)
int haploid_lowd::set_wildtype(unsigned long N)
```

set the population size and composition. The first function initializes random genotypes in linkage equilibrium with the specifiec allele frequencies **freq**, the second explicitely sets a number of individuals for each genotype using the new type **index_value_pair**, and the last one sets a wildtype-only population of size N;

(c) the fitness hypercube is initialized directly by accessing the attribute

```
{\tt haploid\_lowd}::{\tt fitness}
```

in the population class.

b. Evolution

In traditional Wright-Fisher type models, in each generation, the expected frequencies of gametes with a particular genotype after mutation, selection, and recombination are calculated and then the population resampled from this gamete distribution. We will now outline the steps required to update the population. A more detailed discussion can be found in (Neher and Shraiman, 2011). All the following steps are called by either one of the following functions:

• int haploid_lowd::evolve(int gen=1)

updates the population looping over a specified number of generations gen;

• int haploid_lowd::evolve_norec(int gen=1)

is an alternative version that skips the resampling (deterministic evolution);

• int haploid_lowd::evolve_deterministic(int gen=1)

is another alternative that skips the recombination step (asexual evolution).

c. Mutation

Let P(g) be the genotype distribution at the beginning of a generation. Denoting the mutation rate towards the 1 or 0 state at locus *i* by $u_i^{1/0}$, the expected P(g) after mutation will be

$$P(g) \quad \longleftarrow \quad \left(1 - \sum_{i=0}^{L-1} u_i^{\overline{s_i}}\right) P(g) + \sum_{i=0}^{L-1} u_i^{s_i} P(\Pi_i g) \tag{B3}$$

where $\Pi_i g$ denotes genotype g with locus i flipped from 0 to 1 or vice versa. The first term is the loss due to mutation, while the second term is the gain due to mutation from neighbouring genotypes (in terms of Hamming distance).

The mutation rates can be specified by the following set of overloaded functions: either a single double rate (same for every position and in both forward and backward sense), two double rates (forward and backward rates), a L dimensional double array (site-specific, identical forward and backward rates), or a $2 \times L$ dimensional double array,

• int haploid_lowd::set_mutation_rate(double rate);

takes a single rate and sets it for every position and in both forward and backward sense;

• int haploid_lowd::set_mutation_rate(double rate_forward, double rate_backward);

takes two rates and sets rate_forward as the forward rate $(0 \rightarrow 1)$ and rate_backward as the backward rate $(1 \rightarrow 0)$

• int haploid_lowd::set_mutation_rate(double* rates);

takes the pointer to an array of length L and sets site-specific rates, the same for forward and backward mutations;

• int haploid_lowd::set_mutation_rate(double **rates)

takes a pointer to a pair of (pointers to) arrays, each of length L, which contain the site-specific rates for forward (rates[0]) and backward (rates[1]) mutations.

d. Selection

Selection reweighs different the population of different genotypes according to their fitness as follows

$$P(g) \leftarrow \frac{e^{F(g)}}{\langle e^F \rangle} P(g)$$
 (B4)

where $\langle e^F \rangle$ is the population average of $e^{F(g)}$, which is required to keep the population size constant. The corresponding function is

int haploid_lowd :: select_gametes()

e. Resampling and genetic drift

For deterministic modeling, one generation would be completed at this point and one would repeat the cycle, starting with mutation again. For stochastic population genetics, we still need to resample the population in a way that mimics the randomness of reproduction. The easiest and most generic way to do this is to resample a population of size N using a multinomial distribution with the current P(g) as sampling probabilities of different genotypes. Alternatively, one can sample individuals according to a Poisson distribution with mean NP(g) for each genotype, which will result in a population of approximately size $N \pm \mathcal{O}(\sqrt{N})$. For large populations, the two ways of resampling are equivalent and we chose the latter (much faster) alternative. The function

```
int haploid_lowd::resample()
```

samples the next generation the expected genotype frequencies. The expected population size used in the resampling is the carrying capacity.

f. Mating and recombination

The computationally expensive part of the dynamics is recombination, which needs to consider all possible pairs of pairs of parents and all different ways in which their genetic information can be combined. In a facultatively sexual population, a fraction r of the individuals undergo mating and recombination. In obligate sexual populations, r = 1. The genotype distribution is updated according to the following rule:

$$P(g) \quad \longleftarrow \quad (1-r) P(g) + rR(g) \tag{B5}$$

The distribution R(g) of recombinant gametes would naively be computed as follows:

$$R(g) = \sum_{\xi} \sum_{g'} C(\xi) P(g^m) P(g^p),$$
(B6)

where ξ specifies the particular way the parental genomes are combined: $\xi_i = 0$ (resp. 1) if locus *i* is derived from the mother (resp. father). The genotype g' is summed over; it represents the part of the maternal (g^m) and paternal (g^p) genotypes that is not passed on to the offspring. We can decompose each parent into successful loci that made it into the offspring and wasted loci, as follows: $g^p = \xi \wedge g + \overline{\xi} \wedge g'$ and $g^m = \overline{\xi} \wedge g + \xi \wedge g'$, where \wedge and a bar over a variable indicate respectively the elementwise AND and NOT operators (i.e., $\overline{\xi_i} := 1 - \xi_i$). The function *C* assigns a probability to each inheritance pattern. Depending on whether the entire population undergoes sexual reproduction or only a fraction *r* of it, the entire population or a fraction *r* is replaced with R(g). The central ingredient for the efficient computation of R(g) is the Fourier decomposition introduced above. The generic Fourier coefficient of R(g)is given by

$$r_{i_1\dots i_k}^{(k)} = 2^{-L} \sum_g t_{i_1}\dots t_{i_k} \left(\sum_{\xi} \sum_{g'} C(\xi) P(g^m) P(g^p) \right)$$
(B7)

Just as g^p and g^m can be expressed as a combination of g and g', we can invert the relation and express the generic t_i as a function of g^p and g^m , as follows: $t_i = \xi_i t_i^m + \overline{\xi_i} t_i^p$. Using this new basis and exchanging the order of summations, we obtain

$$r_{i_1\dots i_k}^{(k)} = 2^{-L} \sum_{\xi} C(\xi) \sum_{g^m, g^p} (\xi_{i_1} t_{i_1}^m + \overline{\xi_{i_1}} t_{i_1}^p) \dots (\xi_{i_k} t_{i_k}^m + \overline{\xi_{i_k}} t_{i_k}^p) P(g^m) P(g^p).$$
(B8)

Notice that $C(\xi)$ can be pulled out of the two inner sums, because the odds of inheriting a certain locus by the mother/father is independent of what their genetic makeup looks like. Next we expand the product and introduce new labels for compactness,

$$r_{i_1\dots i_k}^{(k)} = 2^{-L} \sum_{\xi} C(\xi) \sum_{g^m, g^p} P(g^m) P(g^p) \sum_{l=0}^k \sum_{\{j_i\}, \{h_i\}} \xi_{j_1} \dots \xi_{j_l} \overline{\xi_{h_1}} \dots \overline{\xi_{h_{k-l}}} t_{j_1}^m \dots t_{j_l}^m t_{h_1}^p \dots t_{h_{k-l}}^p, \tag{B9}$$

where l is the number of loci inherited from the mother among the k in (i_1, \ldots, i_k) . l runs from 0 (everything happens to be contributed by the father) to k (everything from the mother). $\{j_i\}$ and $\{h_i\}$ are all (unordered) partitions of iinto sets of size l and k-l, respectively. Now we can group all ξ_i in the inner sum with $C(\xi)$, all t_i^m with $P(g^m)$, and all t_i^p with $P(g^p)$. The three sums (over ξ , g^m , and g^p) are now completely decoupled. Moreover, the two sums over the parental genotypes happen to be the Fourier decomposition of P(g). Hence, we have

$$r_{i_1\dots i_k}^{(k)} = \sum_{l=0}^k \sum_{\{j_i\},\{h_i\}} C_{j_1\dots j_l,h_1\dots h_{k-l}}^{(k)} p_{j_1\dots j_l}^{(k)} p_{h_1\dots h_{k-l}}^{(k-l)}.$$
(B10)

The quantity

$$C_{j_1\dots j_l,h_1\dots h_{k-l}}^{(k)} = \sum_{\xi} C(\xi)\xi_{j_1}\dots\xi_{j_l}\overline{\xi_{h_1}}\dots\overline{\xi_{h_{k-l}}}$$
(B11)

can be calculated efficiently, for each pair of partitions $(\{j_i\}, \{h_i\})$, by realizing that (a) for k = L, there is exactly one term in the sum on the right that is non-zero and (b) all lower-order terms can be calculated by successive

marginalizations over unobserved loci. For instance, let us assume that k = L - 1 and that the only missing locus is the m-th one. We can compute

$$C_{j_1\dots j_l,h_1\dots h_{L-1-l}}^{(L-1)} = C_{j_1\dots j_l\,m,h_1\dots h_{L-1-l}}^{(L)} + C_{j_1\dots j_l,h_1\dots h_{L-1-l}\,m}^{(L)}.$$
(B12)

There are $\binom{L}{k}$ ways of choosing k loci out of L, which can be inherited in 2^k different ways (the partitions in j and h in Eq. (B11)) such that the total number of coefficients is 3^L . Note that these coefficients are only calculated when the recombination rates change. Furthermore, this can be done for completely arbitrary recombination patterns, not necessarily only those with independent recombination events at different loci.

haploid_lowd provides a function to calculate $C(\xi)$ from recombination rates between loci assuming a circular or linear chromosome. The probability of a particular crossover pattern is calculated assuming independent crossovers. The function

int haploid_lowd::set_recombination_rate(double *rec_rates)

assumes a double array of length L - 1 for a linear chromosome and of length L for a circular chromosome. For a linear (resp. circular) chromosome, the i-th element of the array is the probability of recombining after (resp. before) the i-th locus. Furthermore, the mating probability r must be specified explicitly via the attribute

haploid_lowd::outcrossing_rate

the default is obligate sexual reproduction.

The code offers a simpler alternative for free recombination. In this case, only the global mating probability r needs to be entered. If the user does not set the recombination rates via set_recombination_rate, free recombination is the default behaviour. Otherwise, this option is controlled by the following boolean attribute

 $haploid_lowd::free_recombination$

Note that, in a circular chromosome, there is effectively one more inter-locus segment (between the last and the first locus) in which crossovers can occur, and the total number of crossovers has to be even. Assuming independent crossovers, the global recombination rate of circular chromosomes is lower than a linear chromosome of the same length by a factor of $(1 - e^{-r_0})$, where r_0 is the recombination rate between the first and last loci.

The recombination process itself is initiated by

int haploid_lowd::recombine()

2. FFPopSim for many loci

For more than 20 loci, storing then entire genotype space and all possible recombinants becomes prohibitive. Hence we also include a streamlined individual based simulation package that can simulate arbitrarily large number of loci and has an overall runtime and memory requirements $\mathcal{O}(NL)$ in the worst case scenario. The many-loci package uses the same interface as the few-loci one. This makes it easy, for example, to first test an evolutionary scenario using many (all) loci and to focus on the few crucial ones afterwards.

To speed up the program in many cases of interest, identical genotypes are grouped into clones. This part of the library was developed for whole genome simulations of large HIV populations ($L = 10^4$, $N > 10^5$). A specific wrapper class for HIV applications is provided.

a. Specification of the population and the fitness func

For more than 20 loci, it becomes infeasible to store the entire hypercube. Instead, we store individual genotypes as bitsets. Each genotype, together with the number of individuals that carry it, as well as traits and fitness associated with it is stored for as long as it is present in the population. All of this is aggregated in the structure clone_t. The population is a vector of clones. Each generation clones size are updated and added to the new generation, new clones are produced, and empty ones deleted.

Fitness functions are again functions on the hypercube. The latter is implemented as hypercube_highd. Instead of storing all possible fitness values, hypercube_highd stores non-zero Fourier coefficients. Whenever a new genotype is produced, its fitness is calculated by summing the appropriate coefficients.

b. Mutation

To implement mutation, a Poisson distributed number n with mean $N\mu_i$ is drawn for each locus i and n mutations are introduced at locus i into n randomly chosen genotypes. Mutations are bit-flip operations in the bitset. Only a global mutation rate is currently supported.

c. Selection

Prior to selection, the population average $\overline{W} := \langle e^F \rangle$ and a growth rate adjustment $\exp(1 - N/N_0)$ are computed. The latter is used to keep the population size close to the carrying capacity N_0 . The size of each clone is then updated with a Poisson distributed number with mean $(1 - r)\overline{W}^{-1}\exp(1 - N/N_0)$, where r is the recombination rate. Another Poisson distributed number with mean $r\overline{W}^{-1}\exp(1 - N/N_0)$ is set aside for recombination later.

d. Recombination

The individuals marked for sexual reproduction during the selection step are shuffled and paired. For each pair, a bitset representing the crossover pattern is produced and two new clones are produced from the two parental genomes. Alternatively, all loci of the two genomes can be reassorted at random.

3. Python wrapper

The C++ library includes Python bindings that greatly simplify interactive use and testing. The wrapping itself is done by SWIG (Beazley, 2003). Most notably, the C++ classes haploid_lowd, haploid_highd and the HIV-specific subclass are fully exposed to Python, including all their public members. The performance speed for evolving a population is unchanged, since the evolve function iterates all steps internally for an arbitrary number of generations.

The bindings are not completely faithful to the C++ interface, to ensure a more intuitive user experience. For instance, C++ attribute set/get members are translated into Python properties via the builtin **property** construct. Furthermore, since direct access to the hypercube_lowd instances from Python is not straightforward, a few utility functions have been written to do common tasks. The fitness hypercube can be set easily by either one of

```
haploid_lowd.set_fitness_function(genotypes, fitnesses)
haploid_lowd.set_fitness_additive(fitness_main)
```

The former function is used to set specific points on the hypercube: it takes a sequence of genotypes genotypes (integers or binary literals using Ob notation) and a sequence of fitness values fitnesses, corresponding to those genotypes. Any missing point on the fitness hypercube will be consider neutral. The second function creates an additive fitness landscape, in which main effects are specified by the L-dimensional input sequence fitness_main.

After installation, the FFPopSim library can be used in Python as a module, e.g.

from FFPopSim import haploid_lowd

The bindings make heavy use of the NumPy library and its SWIG fragments and typemaps (Oliphant, 2006). We therefore recommend to import NumPy before FFPopSim, although this is not strictly necessary. Moreover, the Python binsings include a few functions for plotting features of the population, such as genetic diversity. The Python module Matplotlib is required for this purpose (Hunter, 2007).

The HIV-specific part of the code has been expanded further in Python to enable quick simulations of viral evolution under commonly studied conditions. In particular, random genotype-phenotype maps for viral replication capacity and drug resistance can be generated automatically from a few parameters, via the functions

```
hivpopulation.set_replication_landscape
hivpopulation.set_resistance_landscape
```

The input parameters reflect a number of typical properties of HIV populations, such as the fraction of sites carrying potentially adaptive mutations. See the inline Python documentation for further details on these functions. Moreover, since studies of HIV evolution often involve a large number of genotypic data, a function for saving the genotype of random individuals from the current population in a compressed format has been added. The syntax is the following:

hivpopulation.write_genotypes_compressed (filename, number_of_individuals)

where filename is the name of the file, in which the data are to be stored, and number_of_individuals if the size of the random sample. The data can be accessed again by the standard Numpy load function.

Appendix C: Examples

1. haploid_lowd: Valley crossing

One of the most striking effects of genetic epistasis is the slowdown of evolution when a combination of mutations is beneficial, but intermediate mutants are deleterious compared to wildtype. Such scenario is relevant in applications, for instance for the emergence of bacterial or viral resistance to drugs (Weinreich *et al.*, 2005). Not surprisingly, recombination plays a central role in this process. On the one hand, it enhances the production rate of multiple mutants, on the other it depletes the class of complete mutants by back-recombination with deleterious backgrounds. FFPopSim makes the efficient simulation of such processes as easy as the following script:

import FFPopSim L = 4 # number of loci N = 1e10 # population size s1=1e-5 # fitness of wildtype $s2=0.01 \ \#$ fitness of quadruple mutant $c = FFPopSim.haploid_lowd(L) \# create population$ c.set_genotypes([0b0],[N]) # start with wildtype c.set_recombination_rates ([1e-2] * (L-1)) # set recombination rates $c.set_mutation_rate(1e-5) \# set mutation rate$ # assign positive relative fitness to wildtype and quadruple mutant $c.set_fitness_function([0b0, 0b1111], [s1, s1+s2])$ # cross valley with an accuracy of 100 generations $gens_at_once = 100$ while c.get_genotype_frequency(0b1111)<0.5 and c.generation<1e7: c.evolve(gens_at_once) # print result print 'Time to cross the valley: '+str(c.generation)+' generations'

If the script is run with different recombination rates, the effect of this parameter on the time for valley crossing can be investigated, as shown in Fig. 3. The full scripts producing the figures is provides as separate file.

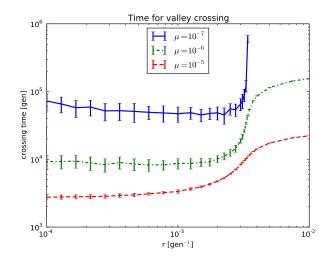


Figure 3 Example of the Python wrapper for haploid_lowd. The average time for crossing a 4 dimensional fitness valley is plotted against the recombination rate. Bars indicate the standard deviation across fifty repetitions. Crossing a valley becomes essentially impossible once the total recombination rate exceeds the fitness benefit, at least when mutation rates are small.

2. haploid_lowd: HIV immune escape

During an HIV infection, the host immune system targets several viral epitopes simultaneously via a diverse arsenal of cytotoxic T-cells (CTLs). Mutations at several loci are thus selected for and start to rise in frequency at the same time but, because of the limited amount of recombination, end up in wasteful competition (interference) at frequencies of order one.

The theoretical description of genetic interference is involved and often limited to two-loci models, but FFPopSim makes the simulation of this process straightforward. The following script evolves a 4-loci population under parallel positive selection and tracks its genotype frequencies:

```
import FFPopSim
L = 4 \# number of loci
N = 1e10 \# population size
c = FFPopSim.haploid_lowd(L) \# create population
c.set_genotypes([0b0],[N]) # start with wildtype
c.set_recombination_rates ([1e-4] * (L-1)) # set recombination rates
c.set_mutation_rate(1e-5) # set mutation rate
pop.set_fitness_additive ([0.3, 0.2, 0.1, 0.05]) # set an additive fitness landscape
# evolve until fixation of the quadruple mutant,
# storing times and genotype frequencies
times = []
genotype_frequencies = []
while pop.get_genotype_frequency (0b1111) < 0.99 and pop.generation <1e7:
    pop.evolve()
    times.append(pop.generation)
    genotype_frequencies.append(pop.get_genotype_frequencies())
```

The resulting genotype frequencies are shown in Fig. 4. The full scripts producing the figures is provides as separate file.

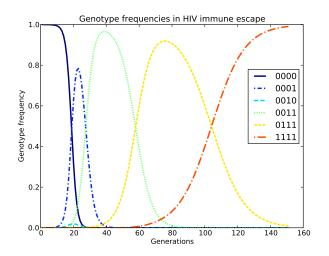


Figure 4 Example of the Python wrapper for haploid_lowd. The frequencies of some genotypes in the population during strong, parallel positive selection are shown.

3. haploid_highd: HIV chronic infection

HIV evolution during chronic infection is determined by a number of parallel processes, such as mutation, recombination, and selection imposed by the immune system. In combination, these processes give rise to a complicated dynamics and don't understand how population features such as population diversity depend on model parameters. Hence simulations are an important source of insight.

FFPopSim offers a specific double C++/Python interface to this problem via its class hivpopulation. The following script simulates an HIV population for one thousand generations, under a random static fitness landscape, and stores a hundred random genomes from the final population in a compressed file:

```
# evolve the HIV population
pop.evolve(1000)
```

```
# store final genomes in compressed format for further analysis
pop.write_genotypes_compressed('HIV_genomes.npz', 100)
```

NumPy can be used subsequently to analyze the genome sequences. Alternatively, the internal Python functions can be used, e.g. for calculating the fitness distribution directly using hivpopulation.get_fitness_histogram, as shown in Fig. 5. The full scripts producing the figures is provides as separate file.

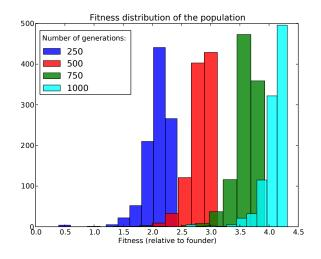


Figure 5 Example of the Python wrapper for hivpopulation. The fitness distribution of the population after 250, 500, 750, and 1000 generations from transmission is shown.