RapidRAID: Pipelined Erasure Codes for Fast Data Archival in Distributed Storage Systems

Lluis Pamies-Juarez, Anwitaman Datta and Frederique Oggier Nanyang Technological University (Singapore) Email: {lpjuarez,anwitaman,frederique}@ntu.edu.sg

Abstract—To achieve reliability in distributed storage systems, data has usually been replicated across different nodes. However the increasing volume of data to be stored has motivated the introduction of erasure codes, a storage efficient alternative to replication, particularly suited for archival in data centers, where old datasets (rarely accessed) can be erasure encoded, while replicas are maintained only for the latest data. Many recent works consider the design of new storage-centric erasure codes for improved repairability. In contrast, this paper addresses the migration from replication to encoding: traditionally erasure coding is an atomic operation in that a single node with the whole object encodes and uploads all the encoded pieces. Although large datasets can be concurrently archived by distributing individual object encodings among different nodes, the network and computing capacity of individual nodes constrain the archival process due to such atomicity.

We propose a new pipelined coding strategy that distributes the network and computing load of single-object encodings among different nodes, which also speeds up multiple object archival. We further present RapidRAID codes, an explicit family of pipelined erasure codes which provides fast archival without compromising either data reliability or storage overheads. Finally, we provide a real implementation of RapidRAID codes and benchmark its performance using both a cluster of 50 nodes and a set of Amazon EC2 instances. Experiments show that RapidRAID codes reduce a single object's coding time by up to 90%, while when multiple objects are encoded concurrently, the reduction is up to 20%.

Index Terms—archival, migration, erasure codes, distributed storage

I. INTRODUCTION

Networked distributed storage systems such as Google file-system (GFS) [1], Amazon S3 [2] or Hadoop file-system (HDFS) [3] spread data among several storage nodes and allow to scale out from hundreds to thousands of commodity storage servers able to accommodate the ever-growing volume of data to be stored. To ensure that data survives failures of some of the storage nodes, all data needs to be redundantly stored. The simplest way to introduce redundancy is to store multiple copies (or replicas) of each data across the system. But erasure codes, a more sophisticated type of redundancy, can provide equivalent or even better fault-tolerance than replication for significantly lower storage overhead [4], and hence have increasingly been embraced in recent times in systems such as Microsoft Azure [5], Hadoop FS [6], [7] and the new version of the Google File System [8] among others. Typical choices of erasure codes used

L. Pamies-Juarez and F. Oggier's research is supported by the Singapore National Research Foundation under Research Grant NRF-CRP2-2007-03. A. Datta's work is supported by A*Star TSRP grant number 1021580038.

in these systems have an overall overhead of $1.3\times-1.5\times$ the size of the original data [5], [7], [9], which allows to reduce up to 50% the typical overhead of storing three replicas.

Although erasure codes have the potential to significantly reduce storage costs in distributed storage systems, there are still two advantages of using replication to store newly introduced data:

- Pipelined Insertion: Replication allows to easily pipeline
 the redundancy generation process: data being stored in a
 node can be simultaneously forwarded to a second node,
 and from this second node to a third, and so on [1], [3].
 Such pipelining process allows to distribute the redundancy generation costs among different nodes, achieving
 a high storage throughout as well as an immediate data
 reliability.
- Data Locality: Freshly introduced data in the system is very likely to be accessed and used, e.g., in a batch process to carry out some analytics. Replicating the data in several storage nodes allows the task scheduler to exploit datalocality: jobs are scheduled on the same nodes where data is located [10], [11]. Such a scheduling strategy reduces network latencies and increases data and processing throughputs.

Due to these properties, distributed storage systems often store newly introduced data using replication, and rely on erasure codes to archive older and infrequently accessed data [6], [7], [12]. Such a pragmatic design allows systems to enjoy the benefits of replication (fast data insertion, data locality, etc.) when the data is in frequent use, as well as that of erasure codes (high fault-tolerance for lower storage cost) when the data is not accessed regularly, but still needs to be preserved.

The need to access a specific stored data reduces significantly within a short period of time [7], [12], which justifies replacing the replicas by an erasure code based archival. This migration usually consists of an atomic operation where a single storage node obtains the entire data object (by downloading blocks from different nodes if needed), encodes it, and finally uploads various parity blocks to different storage nodes [7], after which the number of replicas can be safely reduced to one. Although the encoding of one data object using this naive approach is inherently centralized, large datasets (containing several data objects) can sometimes be concurrently encoded by distributing individual encoding operations across different nodes. This does not change the fact that the limited network and computing

capacity of individual nodes remain a bottleneck that slows down the whole archival process.

While different aspects of erasure coding based distributed storage systems have been studied recently, which include maximizing the fault-tolerance of erasure codes [13], [14], reducing the costs of repairing failures [15]–[17], or deduplicating encoded data [18], this paper instead looks at a relatively unexplored problem, that of the efficiency of the migration from replication to erasure codes, aiming at optimizing the data archival in distributed storage systems.

Our main contributions are three-fold.

- (1) We propose a novel coding strategy that splits the single-object encoding operation into different tasks that can be concurrently executed in different nodes, thus distributing the network and computing load of the archival process across multiple nodes, which in turn speeds up the archival process. Our new encoding scheme is inspired by the *pipelined insertions* used in replication: First, the encoding process is distributed among those nodes storing replicated data of the object to be encoded, which exploits *data locality* and saves network traffic. We then arrange the encoding nodes in a pipeline where each node sends some partially encoded data to the next node, which creates parity data simultaneously on different storage nodes, avoiding the extra time required to distribute the parity after the encoding process is terminated.
- (2) We further present RapidRAID codes, an explicit family of erasure codes that realizes the pipelined erasure coding idea and provides fast archival without compromising either on data reliability or on storage overhead. Interestingly, RapidRAID codes only require the existence of two object replicas to execute a pipeline encoding, which makes them suitable for archiving data in reduced redundancy systems. Additionally, RapidRAID codes offer flexible parameter choices to realize different storage overheads (up to $2\times$ the size of the original data) and different data reliability guarantees.
- (3) We finally provide a real implementation of RapidRAID codes that we benchmark both in a small cluster of 50 HP ThinClients as well as in a set of Amazon EC2 virtual instances. Our experimental results show that RapidRAID coding reduces the coding time of single data objects by up to 90%, and by up to 20% for batch processing the coding of multiple objects. The benefits of RapidRAID codes are also visible when part of the network is congested. The presence of congested nodes has less detrimental effects on RapidRAID encoding times than on traditional encoding times.

The rest of the paper is organized as follows. In Section II we provide the basic background on distributed storage systems and classical erasure codes. In Section III we estimate the coding times of classical erasure codes and show how pipelined erasure coding speeds up the coding time by exploiting data locality. In Sections IV and V we present the family of RapidRAID codes and we experimentally evaluate its performance in Section VI. Finally, Sections VII and VIII respectively present the related work and our conclusions.

II. BACKGROUND ON ERASURE CODES

Distributed storage systems used in data centers have started to adopt a hybrid strategy for redundancy, where replicas of the newly inserted data are created, while erasure codes are preferred for archival of the same data once it does not need to be regularly accessed anymore, but still needs to be preserved. The number of replicas is then reduced. The use of erasure coding for archival increases the fault tolerance of the system while reducing storage overheads with respect to replication [5], though replication remains so far the best form of redundancy for new data since it is likely to be frequently manipulated.

Formally, the encoding process takes k blocks of data and computes m parity blocks (or redundancy blocks), which will be stored in m other different storage nodes. In most cases, since it is unlikely to find data objects that were exactly split into k blocks during the insertion process, the k blocks used in the encoding process might belong to different data objects. For example, in some systems files from the same directory are jointly encoded [7].

An optimal erasure code in terms of the trade-off between storage overhead and fault tolerance is called a maximum distance separable (MDS) code, and has the property that the original object can be reconstructed from any k out of the n=k+m stored blocks, tolerating the loss of any m=n-k blocks. The notation "(n,k) code" is often used to emphasize the code parameters. Examples of the most widely used MDS codes are the Reed-Solomon codes. Such codes will be referred to as *classical erasure codes*, to distinguish them from newly designed erasure codes.

We will denote a data object to be stored by a vector $\mathbf{o} = (o_1, \dots, o_k)$ of $k \times l$ bits, that is each o_i , $i = 1, \dots, k$, is a string of l bits. Operations are typically performed using finite field arithmetic, that is, the two bits $\{0,1\}$ are seen as forming the finite field \mathbb{F}_2 of two elements, while o_i , $i = 1, \ldots, k$, then belong to the binary extension field \mathbb{F}_{2^l} containing 2^l elements. Encoding of the object o is performed using an $(n \times k)$ generator matrix G such that $G \cdot \mathbf{o}^T = \mathbf{c}^T$, to obtain an ndimensional codeword $\mathbf{c} = (c_1, \dots, c_n)$, of size $n \times l$ bits. When the generator matrix G has the form $G = [I_k, G']^T$ where I_k is the identity matrix and G' is a $k \times (n-k)$ matrix, the codeword c becomes c = [o, r] where o is the original object, and **r** contains the $m \times l$ bits of redundancy. The code is then said to be systematic, in which case the k parts of the original object remain unaltered after the coding process. The data can then still be read without requiring a decoding process.

Due to the computational complexity of finite field arithmetic, erasure codes usually need to operate on small fields (with small l values) to guarantee a fast coding process. Usually \mathbb{F}_{2^8} or $\mathbb{F}_{2^{16}}$ (l=8 or l=16) are preferred due to their efficient manipulation using 8-bit and 16-bit CPU words. However, the size of the field also constrains the size of the object (which is of lk bits) to be either 8k or 16k bits long, for relatively small values of k. In distributed storage systems where the k blocks are usually tens of megabytes long, the coding is handled per part. The coding process iteratively takes k input words (l bit

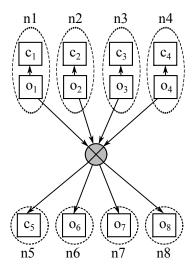


Fig. 1. Network flow required to encode a data object using a classical systematic (8,4) erasure code using nodes n1...n8. The \otimes symbol denotes a coding operation.

words) from each of the k original blocks to form a small object of size lk, which can be easily encoded.

III. PIPELINING THE REDUNDANCY GENERATION PROCESS

One of the main drawbacks of classical erasure codes is that the encoding process is an atomic operation in that a single node has the responsibility to download k blocks (from any of the existing replicas), encode them, and finally upload the resulting m parity blocks to m other nodes [7]. In this case the encoding node becomes a network and computing bottleneck that slows down the whole coding process.

To understand better why such an atomicity results in long encoding times, we depict in Fig. 1 an example of an object encoding using a classical systematic (8,4) erasure code: an object $\mathbf{o}=(o_1,o_2,o_3,o_4)$ is encoded into an 8-dimensional codeword $\mathbf{c}=(c_1,\ldots,c_8)=(\mathbf{o},c_5,\ldots,c_8)$. The node i (denoted by ni on the figure) stores a replica of the raw data block $c_i=o_i,$ $i=1,\ldots,4$. To migrate to an erasure encoded data, the node executing the encoding process (denoted by \otimes) downloads the k=4 original blocks from any of the existing replicas (here from node $1,\ldots,4$), and computes the redundancy blocks c_5,\ldots,c_8 which are then uploaded to nodes 5 to 8. The number of transmitted blocks is n=8, and it could have been reduced to n-1=7 if the coding process were run for example in node 4, which already stored c_4 locally. In this toy example, exploiting data locality could save a block transmission.

To analytically obtain an estimate of the time required for encoding one object using a classical erasure code, we consider the best possible scenario and assume that the coding process is done in a streamlined manner, meaning that the coding node downloads in parallel all the k original blocks and starts to generate parity data immediately after receiving the first few bytes from each of the k source nodes (e.g., once the first k network buffers are filled). Concurrently with the encoding of this data, the coding node continues to receive data from the

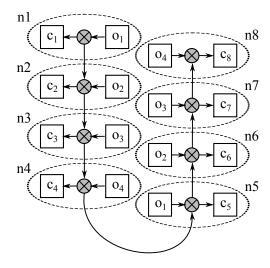


Fig. 2. Network flow required to encode a data object using a (8,4) pipelined erasure code using node n1...n8. The \otimes symbol denotes a coding operation.

k source nodes, and uploads the partially generated parity data to the m-1 destination nodes. The time required to encode an object can then be approximated by:

$$T_{\text{classical}} = \tau_{\text{block}} \cdot \max\{k, m-1\} + \tau_{\text{classical}},$$
 (1)

where $\tau_{\rm block}$ is the time needed to download a single data block under normal network conditions, and $\tau_{\rm classical}$ represents the time required to generate parity data from the first k network buffers. Since the size of the blocks to be encoded are relatively large we will assume that the time required to transfer a block between two nodes is several orders of magnitude longer than the time required to partially encode an amount of data equivalent to the size of a network buffer: i.e., $\tau_{\rm block} \gg \tau_{\rm classical}$.

One way to avoid the bottleneck of having a single coding node is to pipeline the creation of erasure code redundancy and distribute the redundancy generation costs among different storage nodes. The main idea behind our pipelined strategy is to take advantage of the fact that the data to be encoded is already spread and replicated over different nodes. Then, each of the nodes with one of the replicas can combine the data it stores with data from other nodes to generate part of the final codeword c. In Fig. 2 we depict an example of this idea using the same code parameters (8,4) used in Fig. 1, though here we do not insist on the code being systematic. Nodes 1 to 4 store together a replica of the stored object o as before (that is node i stores o_i , i = 1, ..., 4) but this time nodes 5 to 8 store a second replica of the same object as well. The coding process proceeds as follows. The first node sends a multiple of o_1 to the second node. The node 2 computes a linear combination of this multiple of o_1 with o_2 and forwards the result to the node 3. The node 3 has now its own data o_3 , and again computes a linear combination of o_3 with what it received. The process is iteratively repeated from node i to node i+1, $i=1,\ldots,7$. Simultaneously to this pipeline process, each node also generates its own redundancy block c_i , based on what it owns and receives, which does not have to be the same linear combination as that sent to the next node. The set of all the locally generated blocks constitutes the final codeword $\mathbf{c} = (c_1, \dots, c_8)$.

Assuming that only two replicas of o are used in the process, the maximum length of the final codeword should be constrained to n=2k, although we will see in next sections that any $n \leq 2k$ is possible. Additionally, note that the coding process only requires to transmit seven temporal blocks (in general n-1 blocks are transmitted) which entails the same network traffic as a classical encoding process. However, the coding time for the pipelined strategy is significantly reduced. In this case we can measure the coding time as the time required to transmit one block $\tau_{\rm block}$, plus n-1 times the delay taken to receive and encode a network buffer, denoted by $\tau_{\rm pipe}$ (we assume here the same streamlined coding strategy):

$$T_{\text{pipe}} = \tau_{\text{block}} + (n-1)\tau_{\text{pipe}}.$$
 (2)

Similarly, due to the large size of the blocks being encoded (of the order of tens of megabytes) we can also assume that the time required to transfer a block between two nodes is several orders of magnitude longer than the time required to partially encode an amount of data equivalent to the size of a network buffer: $\tau_{\rm block} \gg \tau_{\rm pipe}$. However, since $\tau_{\rm block} \gg \tau_{\rm pipe}$ and $\tau_{\rm block} \gg \tau_{\rm classical}$, it is easy to see when we compare (1) and (2) that the factor $\max\{k,m-1\}$ in (1) makes $T_{\rm classical}$ several times larger than $T_{\rm pipe}$. In Section VI we will support this claim with real experiments.

One possible criticism of the pipelined coding strategy is that unlike in classical erasure codes, the generated codeword does not contain a raw copy of the original data (i.e., it is not a systematic code). The immediate consequence is that accessing stored data will always require a decoding operation, which always comes with an associated CPU overhead. However, the benefits of a fast and less CPU-demanding encoding process (as we will see in Section VI) outweighs the relative inefficiency of data access, since the latter is infrequent. Furthermore, empirical studies have shown how erasure encoded data can be accessed with relatively low latencies, even when data needs to be decoded [5], and this latency can be further ameliorated by adopting pipelined decoding operations (faster than classical decoding operations), which are not reported here because of space restrictions.

IV. RAPIDRAID: MOTIVATING EXAMPLES

In this section we present RapidRAID codes, an explicit family of erasure codes that realize the idea of pipelined erasure codes presented in the previous section. We first illustrate the code construction through two simple examples, and in Section V we formalize the definition of RapidRAID codes.

A. Example for n = 2k

We continue with an (8,4) erasure code, as used in the previous section. An object $\mathbf{o}=(o_1,o_2,o_3,o_4),\ o_i\in\mathbb{F}_{2^l},$ of k=4 blocks is stored over n=8 nodes using a codeword

 $\mathbf{c} = (c_1, \dots, c_8)$, and two replicas of \mathbf{o} are initially scattered as follows (this is the same original placement as that of Fig. 2):

node 1:
$$o_1$$
, node 2: o_2 , node 3: o_3 , node 4: o_4 , node 5: o_1 , node 6: o_2 , node 7: o_3 , node 8: o_4 .

Based on this replica placement, we split the RapidRAID coding process in two phases:

Phase 1 (vertical coding): Following the pipeline depicted in Fig. 2, node 1 forwards some multiple of o_1 to node 2, which computes a linear combination of the received data with o_2 , and forwards it again to node 3, and so on. More generally, node i encodes the data it gets from the previous node together with the data it already has and forwards it to the next node. We denote the data forwarded from node i to its successor, node j, by $x_{i,j}$, which is defined as follows:

$$x_{1,2} = o_1\psi_1,$$

$$x_{2,3} = x_{1,2} + o_2\psi_2 = o_1\psi_1 + o_2\psi_2,$$

$$x_{3,4} = x_{2,3} + o_3\psi_3 = o_1\psi_1 + o_2\psi_2 + o_3\psi_3,$$

$$x_{4,5} = x_{3,4} + o_4\psi_4$$

$$= o_1\psi_1 + o_2\psi_2 + o_3\psi_3 + o_4\psi_4,$$

$$x_{5,6} = x_{4,5} + o_1\psi_5$$

$$= o_1(\psi_1 + \psi_5) + o_2\psi_2 + o_3\psi_3 + o_4\psi_4,$$

$$x_{6,7} = x_{5,6} + o_2\psi_6$$

$$= o_1(\psi_1 + \psi_5) + o_2(\psi_2 + \psi_6) + o_3\psi_3 + o_4\psi_4,$$

$$x_{7,8} = x_{6,7} + o_3\psi_7$$

$$= o_1(\psi_1 + \psi_5) + o_2(\psi_2 + \psi_6) + o_3(\psi_3 + \psi_7) + o_4\psi_4,$$

where $\psi_j \in \mathbb{F}_{2^l}$, $j = 1, \dots, 7$, are predetermined values.

Phase 2 (horizontal coding): Each of the n involved nodes also generates an element of the final codeword c_i by encoding the received data together with the locally stored data as follows:

$$\begin{aligned} c_1 &= o_1 \xi_1, \\ c_2 &= x_{1,2} + o_2 \xi_2 = o_1 \psi_1 + o_2 \xi_2, \\ c_3 &= x_{2,3} + o_3 \xi_3 = o_1 \psi_1 + o_2 \psi_2 + o_3 \xi_3, \\ c_4 &= x_{3,4} + o_4 \xi_4 = o_1 \psi_1 + o_2 \psi_2 + o_3 \psi_3 + o_4 \xi_4, \\ c_5 &= x_{4,5} + o_1 \xi_5 \\ &= o_1 (\psi_1 + \xi_5) + o_2 \psi_2 + o_3 \psi_3 + o_4 \psi_4, \\ c_6 &= x_{5,6} + o_2 \xi_6 \\ &= o_1 (\psi_1 + \psi_5) + o_2 (\psi_2 + \xi_6) + o_3 \psi_3 + o_4 \psi_4, \\ c_7 &= x_{6,7} + o_3 \xi_7 \\ &= o_1 (\psi_1 + \psi_5) + o_2 (\psi_2 + \psi_6) + o_3 (\psi_3 + \xi_7) + o_4 \psi_4, \\ c_8 &= x_{7,8} + o_4 \xi_8 \\ &= o_1 (\psi_1 + \psi_5) + o_2 (\psi_2 + \psi_6) + o_3 (\psi_3 + \psi_7) + o_4 (\psi_4 + \xi_8), \end{aligned}$$

where $\xi_j \in \mathbb{F}_{2^l}$, $j = 1, \dots, 8$, are also predetermined values.

Although we defined the coding process using two logically different phases, we want to highlight that when the coding process is implemented as a streamlined process, both phases can be executed simultaneously: as soon as node *i* receives the

first few bytes of $x_{i-1,i}$ it can start generating the first bytes of c_i , and concurrently forward $x_{i,i+1}$ to node i+1.

B. Object Reconstruction and Fault Tolerance

Using the notation of Section II, we can express the RapidRAID coding process of the (8,4) example using the standard linear coding notation $G \cdot \mathbf{o}^T = \mathbf{c}^T$ as

$$\begin{bmatrix} \xi_1 & 0 & 0 & 0 & 0 \\ \psi_1 & \xi_2 & 0 & 0 & 0 \\ \psi_1 & \psi_2 & \xi_3 & 0 & 0 \\ \psi_1 & \psi_2 & \psi_3 & \xi_4 & \\ \psi_1 + \xi_5 & \psi_2 & \psi_3 & \psi_4 & \\ \psi_1 + \psi_5 & \psi_2 + \xi_6 & \psi_3 & \psi_4 & \\ \psi_1 + \psi_5 & \psi_2 + \psi_6 & \psi_3 + \xi_7 & \psi_4 \\ \psi_1 + \psi_5 & \psi_2 + \psi_6 & \psi_3 + \psi_7 & \psi_4 + \xi_8 \end{bmatrix} \cdot \begin{bmatrix} c_1 \\ c_2 \\ c_3 \\ c_4 \\ c_5 \\ c_6 \\ c_7 \\ c_8 \end{bmatrix} = \begin{bmatrix} c_1 \\ c_2 \\ c_3 \\ c_4 \\ c_5 \\ c_6 \\ c_7 \\ c_8 \end{bmatrix}$$

It is easy to see that we can use the Gauss elimination method to reconstruct the original object, \mathbf{o} , from any subset of four linearly independent symbols of \mathbf{c} . Maximizing the number of linearly independent 4-subsets in \mathbf{c} can be done by exhaustive computational search of the values taken by ψ_i and ξ_i once the size 2^l of the field is fixed. When all k-subsets in \mathbf{c} are linearly independent, the code then becomes MDS, which achieves the highest possible fault tolerance given any k and n. Note that the larger the field \mathbb{F}_{2^l} , the more likely it is to remove the linear dependencies within \mathbf{c} [19].

However, even by selecting the optimal values of ψ_i and ξ_i , there could be some intrinsic dependencies introduced by the pipelined coding process itself that cannot be removed. In the example of the (8,4) code proposed, from all the $\binom{8}{4}=70$ possible 4-subsets, there is one single linearly dependent 4-subset, namely $\{c_1,c_2,c_5,c_6\}$, which cannot be removed, no matter the values taken by ξ_i and ψ_i in \mathbb{F}_{2^l} , for any l. Recall that $2\equiv 0$ in \mathbb{F}_{2^l} . Then the following linear combination of c_1,c_2,c_5 and c_6 always evaluates to zero:

$$c_{1} \left[(\psi_{1}\xi_{6}\xi_{2}^{-1} + \psi_{5} + \xi_{5})\xi_{1}^{-1} \right] + c_{2} \left[\xi_{6}\xi_{2}^{-1} \right] + c_{5} + c_{6}$$

$$= o_{1}\xi_{1}(\psi_{1}\xi_{6}\xi_{2}^{-2} + \psi_{5} + \xi_{5})\xi_{1}^{-1} + (o_{1}\psi_{1} + o_{2}\xi_{2})\xi_{6}\xi_{2}^{-1} + (o_{1}\psi_{1} + o_{1}\xi_{5} + o_{2}\psi_{2} + o_{3}\psi_{3} + o_{4}\psi_{4})$$

$$+ (o_{1}\psi_{1} + o_{1}\psi_{5} + o_{2}\psi_{2} + o_{2}\xi_{6} + o_{3}\psi_{3} + o_{4}\psi_{4})$$

$$= o_{1}\xi_{1}\psi_{1}\xi_{6}\xi_{2}^{-1}\xi_{1}^{-1} + o_{1}\xi_{1}\psi_{5}\xi_{1}^{-1} + o_{1}\xi_{1}\xi_{5}\xi_{1}^{-1} + o_{1}\psi_{1}\xi_{6}\xi_{2}^{-1} + o_{2}\xi_{2}\xi_{6}\xi_{2}^{-1} + o_{1}\psi_{1} + o_{1}\xi_{5} + o_{2}\psi_{2} + o_{3}\psi_{3} + o_{4}\psi_{4} + o_{1}\psi_{1} + o_{1}\psi_{5} + o_{2}\psi_{2} + o_{2}\xi_{6} + o_{3}\psi_{3} + o_{4}\psi_{4} = 0.$$

It shows that the code is not an MDS code: if all the redundant blocks but $\{c_1, c_2, c_5, c_6\}$ fail, it will be impossible to recover the original data \mathbf{o} . In Section V we will analyze in detail which are the (n,k) values that allow to obtain MDS codes, and for the rest of (n,k) values, we will quantify the impact that the non-MDS property has on the overall data reliability.

C. Example for n < 2k

The previous (8,4) code example enjoys a symmetric construction inherited from n=2k, but we can extend the RapidRAID coding scheme for $n \leq 2k$. As an example we

consider the case of a (6,4) code, which requires replicas of o to be initially overlapped on the n=6 nodes as follows:

node 1:
$$o_1$$
, node 3: o_3 , o_1 , node 5: o_3 , node 2: o_2 , node 4: o_4 , o_2 , node 6: o_4 ,

The rest of the coding process continues as previously explained. The basic difference will be on the computation made by nodes 3 and 4, which in this case corresponds to:

$$x_{3,4} = x_{2,3} + o_3\psi_3 + o_1\psi_4,$$
 $c_3 = x_{2,3} + o_3\xi_3 + o_1\xi_4,$
 $x_{4,5} = x_{3,4} + o_4\psi_5 + o_2\psi_6,$ $c_4 = x_{3,4} + o_4\xi_5 + o_1\xi_6.$

Note that some of the subindexes of coefficients ψ and ξ might need to be altered accordingly.

V. RAPIDRAID: GENERAL DEFINITION

Inspired by the examples of previous section, we now present a general definition of RapidRAID codes for any pair (n, k) of parameters, where $n \leq 2k$. We start by stating the requirements that RapidRAID imposes on how data must be stored:

- As shown in the (6,4) example code, when k < 2k two of the stored replicas should be overlapped between n storage nodes: a replica of o should be placed in nodes 1 to k, and a second replica of o in nodes from n - k to n.
- The final *n* redundancy blocks forming **c** have to be generated (and finally stored) in nodes that were already storing a replica of the original data.

We then formally define the temporal redundant block that each node i in the pipelined chain sends to its successor as:

$$x_{i,i+1} = x_{i-1,i} + \sum_{o_j \in \text{node i}} o_j \psi_i, \ 1 < i < n-1,$$
 (3)

with $x_{0,1}=0$, while the final redundant block c_i generated/stored in each node i is:

$$c_i = x_{i-1,i} + \sum_{o_j \in \text{node i}} o_j \xi_i, \ 1 < i < n,$$
 (4)

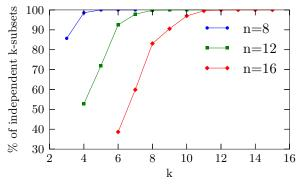
where $\psi_i, \xi_i \in \mathbb{F}_{2^l}$ are static predetermined values specifically chosen to guarantee maximum fault tolerance.

A. Fault Tolerance Analysis

As we already mentioned, the fault tolerance of the code depends on the number of linearly independent blocks within the codeword \mathbf{c} . Optimally, if the code is MDS, all the $\binom{n}{k}$ k-subsets of \mathbf{c} are linearly independent. In practice, achieving the MDS property is not always possible due to different types of linear dependencies generated during the construction of the RapidRAID code. We distinguish two different types of these linear dependencies:

- 1) **Natural dependencies** are introduced by the pipelined coding process itself and cannot be removed, no matter the values taken by ξ_i and ψ_i .
- 2) **Accidental dependencies** appear due to a bad choice of the values of ξ_i and ψ_i .

To evaluate the fault tolerance of an (n,k) RapidRAID code, we need to count the different linear dependencies in its



(a) Percentage of linearly independent k-subsets.

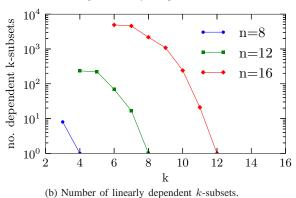


Fig. 3. Evaluation of the linear dependencies in (n,k) RapidRAID codewords. We consider three n values with all the possible k values such that $\frac{n}{2} \leq k < n$.

codewords. We first analytically detect *natural dependencies* by enumerating all the possible k-subsets, and for each k-subset, we determine by symbolic computation whether it contains linear dependencies. Once we know that there is no linear dependency, we pick values of ψ_i and ξ_i so as to avoid *accidental dependencies*. This can be done at random for relatively large fields such as $\mathbb{F}_{2^{16}}$, where almost any random set of coefficients guarantees the absence of accidental dependencies [19]. For small fields like \mathbb{F}_{2^8} , finding a set of coefficients without accidental dependencies might require long exhaustive searches.

Such an enumeration of all possible k-subsets is feasible only for small values of n, due to the fast growth of the number $\binom{n}{k}$ of k-subsets to test. In Fig. 3, we computed the number of natural linear dependencies of (n,k) RapidRAID codes with $n \in \{8,12,16\}$, and all the possible values of k, $\frac{n}{2} \le k < n$. In Fig. 3a we show the percentage of linearly independent k-subsets and in Fig. 3b the absolute number of linearly dependent k-subsets. We observe that RapidRAID codes achieve the MDS property when $k \ge n-3$.

After analyzing all the RapidRAID codes for $n \leq 16$, we propose the following conjecture:

Conjecture 1: An (n,k) RapidRAID code as defined by (3) and (4) is maximum distance separable (MDS) if $k \ge n-3$. However, we would like to highlight that some of the non-MDS codes (when k < n-3) still achieve high percentages of linearly independent k-subsets. This is the case for example of a (16,11) RapidRAID code, evaluated later in this paper.

TABLE I STATIC RESILIENCY OF THREE DIFFERENT REDUNDANCY SCHEMES (IN NUMBER OF 9'S) FOR DIFFERENT PROBABILITIES OF NODE FAILURE p.

	$p\!\!=\!\!0.2$	$p\!\!=\!\!0.1$	$p\!\!=\!\!0.01$	$p\!\!=\!\!0.001$
3-replica system	2	3	6	9
(16,11) classical EC	1	2	8	14
(16,11) RapidDAID	0	2	6	11

To complete the fault tolerance analysis of (n, k) RapidRAID codes, we now consider their static resilience, which is the probability of being able to reconstruct a given stored object when a fraction p of random storage nodes fail. This static resilience for different node failure probabilities using the "number of 9's" metric¹ is shown in Table I, where we compare three different codes: (i) a (16,11) RapidRAID code, which is non-MDS, (ii) a (16,11) classical MDS code, and (iii) the standard replication scheme with three replicas. We see that although the static resilience of the RapidRAID code is slightly lower than the classical erasure code, for storage systems with low node failure probabilities ($p \le 0.01$), RapidRAID codes achieve at least the same resiliency as the de-facto standard 3-way replication scheme. According to data center studies published in [20], [21], the annualized failure rate (AFR) of modern hard disk drives (HDD) is in the range of 2% to 5%, depending on the age of the disk. Since the time required to repair a disk failure (which includes the time to detect the disk failure plus the time to repair and restore the missing data) is in the range of minutes or a few hours [20], it is reasonable to expect less than 1% of simultaneous disk failures, making the RapidRAID codes family an attractive alternative to replace classical erasure codes in data centers. Besides, the actual trend in datacenters is to use solid state disks (SSD), which have even lower AFRs as compared to traditional HDD. Further note that the actual chance of data loss is much lower than the values indicated by static resilience analysis if the system is repaired and thus faults are not allowed to accumulate.

VI. EVALUATION

In this section we evaluate the coding performance of a RapidRAID code and compare it with that of classical erasure coding. The code that we choose for the evaluation is a (16,11) code, with parameters similar to those used in real distributed storage systems [5], which offer a data reliability comparable to a (16,11) classical erasure code (see Table I).

A. Implementation and Testbed

In order to fairly compare coding times of RapidRAID codes with those of classical erasure codes, we developed an experimental distributed storage system² which consists of a fast Python server infrastructure providing basic store/retrieve operations, as well as finite field arithmetic required to encode and forward data in pipelined erasure codes. The finite field arithmetic is implemented using the Jerasure [22] library, which

¹For example, 'three nines' represents a probability of 0.999.

²Available online: https://github.com/llpamies/ClusterDFS

TABLE II OVERALL CODING TIME OF THREE (16,11) CODE IMPLEMENTATIONS.

CPU	CEC	RR8	RR16
Intel Atom (N280) 1.66GHz; 512KB cache	17.81	5.06	27.33
Intel Xeon (E5645) 2.40GHz; 12,288KB cache	5.20	3.50	4.31
Intel Core2 Quad (Q9400) 2.66GHz; 3,072KB cache	4.13	1.47	1.95

contains a fast set of functions (optimized C code) designed to construct efficient erasure codes.

Over our distributed storage system we integrated two different erasure codes:

- A (16,11) classical Reed-Solomon erasure code using Cauchy generator matrices, as it is already implemented in the Jerasure library. We adjust the erasure code parameters to guarantee maximum performance as it is suggested in [23], which makes the Cauchy Reed Solomon code to clearly outperform other open source erasure coding libraries [23]. We will refer to this code implementation as *CEC* (*Classical Erasure Code*).
- A (16,11) RapidRAID code implemented using the finite field arithmetic from Jerasure. This implementation can either work with 8 bit or 16 bit arithmetic, with operations in \mathbb{F}_{2^8} or $\mathbb{F}_{2^{16}}$ respectively. In each case the values of all ϕ_i and ξ_i coefficients are chosen to maximize the obtained fault tolerance. We will refer to the 8bits and 16bits RapidRAID implementations as RR8 and RR16 respectively.

In the case of *RR8* the use of a small finite field makes it very difficult to find coefficient values guaranteeing the absence of accidental linear dependencies. In this case, the 8bit (16,11) RapidRAID implementation achieves data reliability values slightly lower than the ones depicted in Table I. Despite this lower reliability, we include the 8bit implementation in our evaluation to show the effects that the word size has in coding times. Note that our RapidRAID implementation also includes a fast pipelined decoding mechanism that is not discussed here because of space restrictions.

We evaluate the three coding settings, *CEC*, *RR8* and *RR16* in both a small cluster of 50 HP t5745 ThinClient computers, and a set of 16 small instances in the Amazon EC2 cloud computing service. We will refer to the ThinClient and Amazon EC2 testbed as *TPC* and *EC2* respectively. Finally, in all the experiments we assume that the size of all the k=11 original blocks is of 64MB, which is the default block size in GFS and HDFS [1], [3]. It means that the size of the original object to be stored is of 704MB (11×64 MB), and the final erasure encoded object takes 1024MB (16×64 MB), which represents a storage overhead of approximately $1.45 \times$ the size of the original data.

B. Computing Resource Usage

Before evaluating coding times we will measure the overall computing requirements of the three evaluated codes. This metric is of special interest in datacenters where an archiving process requiring little overall computing resources is preferred due to the low interference it has on the normal datacenter operations.

To measure the overall computing requirements of the CEC implementation we execute an encoding process where the k=11 original blocks and the m=5 parity are all stored in the local file system, avoiding all the network I/O. In that case the encoding time corresponds basically to the time the CPU is dedicated to execute the coding operations. Similarly, to measure the overall computing requirements of the RR8 and RR16 implementations, we run an encoding process where the execution of the n=16 nodes occur in a single node, avoiding also all the network I/O.

In Table II we depict the average encoding time of the three encoding implementations when all the computing is executed in a single node and no network communication is involved. We show the results for three different CPUs. The first case (Intel Atom) corresponds to the execution time in the Thinclient computers, the second case (Intel Xeon) is an Amazon EC2 *small instance*, and the last one (Intel Core2) a personal desktop computer. Except in the case of Atom, both RapidRAID implementations require less CPU time to encode the same amount of data (i.e., 704MB) than the *CEC* implementation. In the case of the Atom CPU, due to the small size of the cache memory, the Jerasure library cannot allocate the whole lookup table required to perform $\mathbb{F}_{2^{16}}$ arithmetic, which increases *RR16* coding times as compared to *RR8*.

We observe that RapidRAID codes can be computed faster than even one of the fastest implementation of classical erasure codes, and thus its impact on CPU usage is favorable.

C. General Coding Times

In Fig. 4 we measure the encoding times of the three different implementations for a single object encoding, as well as multiple object encodings.

In Fig. 4a a single data object is encoded in a totally idle system. We see how the two RapidRAID implementations have of the order of 90% shorter coding times as compared to the classical erasure code implementation. In this case, by distributing the network and computing load of the encoding process across 16 different nodes, RapidRAID codes significantly speed up the single data object's archival process.

However, this speedup is obtained at the expense of involving 16 nodes in the encoding process. It is then interesting to measure the encoding throughput of a classical erasure code involving the same number of nodes, i.e., when 16 encoding process are executed in parallel. In Fig. 4b we depict the perobject encoding times obtained by executing 16 concurrent classical encoding processes and 16 RapidRAID encoding processes on a group of 16 nodes. In the *EC2* setting, the two RapidRAID implementations achieve a reduction of the overall coding time by up to 20%. On the Thinclients, the 16bit RapidRAID implementation requires around 50% longer coding times than classical erasure codes due to problems with the small cache size.

CEC

RR8

16

12

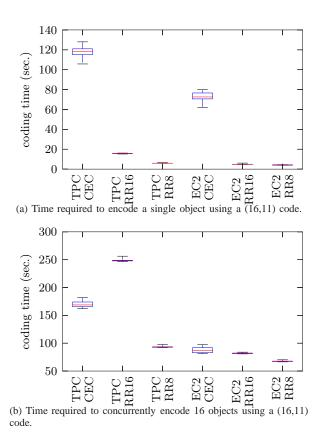
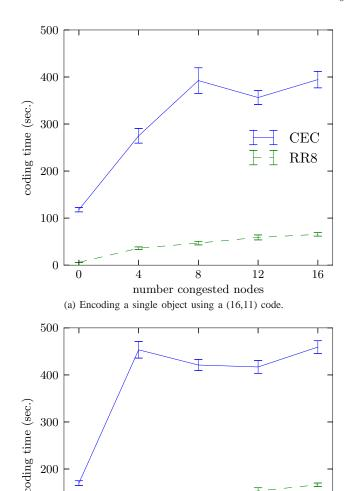


Fig. 4. Coding times of the three different code implementations. Each candle depicts the median value, the 25-75% percentiles and the max-min values.

D. Coding Times in Congested Networks

In practice, storage nodes might be executing other tasks concurrently with data archival processes, which might cause some nodes to experience network congestions that in turn might affect the coding times. Although nodes in the EC2 setting are already virtual computers subjected to real network congestions, we needed to be able to arbitrary reduce the network capacity of some nodes to evaluate the potential effects that severe network congestions can have on RapidRAID coding times. To evaluate such effects of congestion, we use the Linux *netem* driver to introduce arbitrary congestions in our cluster of ThinClients. Specifically, we use netem to reduce the network bandwidth of some nodes from 1GBps to 500MBps, and add to these nodes a 100ms network latency (with a deviation of up to ± 10 ms).

In Fig. 5 we depict the effects that different network congestion levels have in coding times of the CEC and RR8 implementations. Note that we only use the 8bits RapidRAID implementation due to the impossibility to run efficient $\mathbb{F}_{2^{16}}$ arithmetic in the ThinClient cluster. In Fig. 5a we show the time required to encode a single object. In the case of RapidRAID codes, coding times have a quasi-linear behavior when the number of congested nodes increases. However, in the case of classical erasure codes, we can see how a single congested node has major impacts to the coding times. Similarly, in Fig. 5b we depict the per-object coding times of 16 concurrently encoded objects. Compared with the single object coding time,



(b) Concurrently encode 16 objects using a (16,11) code.

8

number congested nodes

4

200

100

Fig. 5. Average time required to encode a 16 concurrent objects using a (16,11) Cauchy Reed-Solomon code and a 8bit (16,11) RapidRaid code. Nodes have 500Mbps connections with a latency of 100ms±10ms. Error bars depict the standard deviation value.

the presence of a single congested node has even more impact on the coding times of classical erasure codes. In general these results show how classical erasure codes have a worse resilience to congested networks than RapidRAID codes.

VII. RELATED WORK

Despite widespread use of erasure coding for archiving data in distributed storage systems, existing literature does not explore the process of migration from replication based redundancy to erasure code based redundancy. We thus discuss some peripherally related works.

The most relevant related work is that of Fan et al. [12], who propose to distribute the task of erasure coding using the Hadoop infrastructure, as MapReduce tasks. Any individual object is however encoded at a single node, and hence the parallelism achieved in their approach is only at the granularity of individual data objects. We note from our experiments that distributing the individual encoding tasks provide further performance benefits.

Decentralized erasure coding has also been explored in the context of sensor networks [24]. However, in such a setting, the (disjoint) data generated by k sensors is jointly stored over n>k storage sensors based on erasure coding redundancy. This is achieved using network coding techniques, and is relatively straight forward to achieve, since random linear combinations of the already distributed data needs to be stored over the additional nodes. Such a technique is inapplicable for the problem considered in this paper.

Li et al. [15] also used a similar pipelining based encoding strategy over a tree-structured topology to reduce the traffic required to repair lost redundancy. Redundancy replenishment is a very important and vigorously researched topic [15]–[17], however, as noted previously, it is an unrelated problem.

VIII. CONCLUSIONS

In this paper we introduced a novel pipelined erasure coding strategy to speedup the archival of data in distributed storage systems. We also presented RapidRAID, an explicit family of erasure codes that realizes the idea of pipelined erasure coding without compromising either data reliability or storage overheads. In particular, we showed that for equivalent storage overhead, RapidRAID codes can achieve a fault tolerance similar to that of existing erasure codes, and higher than replicated systems. Finally, we presented a real implementation of RapidRAID codes, and experiments with real system benchmarks demonstrate the efficacy of our proposed solution. For coding a single object, our approach achieved up to 90% reduction in time, while even when multiple objects are encoded, our approach is up to 20% faster than distributing classical erasure coding tasks for different objects. The benefits of RapidRAID codes are visible even when part of the network is congested, where RapidRAID codes enable shorter coding times and have a better scalability as compared to existing erasure codes when the network congestion increases. The current implementation source code is available at https://github.com/llpamies/ClusterDFS.

The design of pipelined erasure coding based RapidRAID codes is an important step towards more efficient mechanisms to archive "big-data" in distribute storage systems. As part of our future research, we aim to explore the performance of RapidRAID codes under different choice of code parameters k and n. It is specially challenging for large values of n where numerical evaluation of the fault tolerance becomes intractable. We also aim to explore how RapidRAID codes can be generalized to exploit the existence of more than two replicas, and particularly for the special case of three replicas, which is the de facto redundancy scheme used in most production systems.

REFERENCES

- [1] S. Ghemawat, H. Gobioff, and S. Leung, "The google file system," in *Proceedings of the ACM Symposium on Operating Systems Principles* (SOSP), 2003.
- [2] Amazon.com, "Amazon S3," http://aws.amazon.com/s3.
- [3] Apache.org, "HDFS," http://hadoop.apache.org/hdfs/.
- [4] R. Rodrigues and B. Liskov, "High availability in dhts: Erasure coding vs. replication," in *Proceedings of the 4th International Workshop on Peer-To-Peer Systems (IPTPS)*, 2005.
- [5] C. Huang, H. Simitci, Y. Xu, A. Ogus, B. Calder, P. Gopalan, J. Li, and S. Yekhanin, "Erasure coding in windows azure storage," in *Proceedings* of the USENIX Annual Technical Conference (ATC), 2012.
- [6] A. Thusoo, Z. Shao, S. Anthony, D. Borthakur, N. Jain, J. Sen Sarma, R. Murthy, and H. Liu, "Data warehousing and analytics infrastructure at facebook," in *Proceedings of the 2010 ACM SIGMOD International Conference on Management of data*, ser. SIGMOD '10, 2010.
- [7] B. Fan, W. Tantisiriroj, L. Xiao, and G. Gibson, "Diskreduce: Raid for data-intensive scalable computing," in *The 4th Annual Workshop on Petascale Data Storage (PDSW)*, 2009.
- [8] D. Ford, F. Labelle, F. I. Popovici, M. Stokely, V.-A. Truong, L. Barroso, C. Grimes, and S. Quinlan, "Availability in globally distributed storage systems," in *The 9th USENIX conference on Operating Systems Design* and Implementation (OSDI), 2010.
- [9] Apache.org, "HDFSRAID," http://wiki.apache.org/hadoop/HDFS-RAID.
- [10] J. Dean and S. Ghemawat, "Mapreduce: simplified data processing on large clusters," Commun. ACM, vol. 51, no. 1, 2008.
- [11] A. Thusoo, Z. Shao, S. Anthony, D. Borthakur, N. Jain, J. Sen Sarma, R. Murthy, and H. Liu, "Data warehousing and analytics infrastructure at facebook," in *Proceedings of the 2010 international conference on Management of data (SIGMOD)*, 2010.
- [12] L. X. Bin Fan, Wittawat Tantisiriroj and G. Gibson, "Diskreduce: Replication as a prelude to erasure coding in data-intensive scalable computing," Carnegie Mellon Univsersity, Parallel Data Laboratory, Tech. Rep. Technical Report CMU-PDL-11-112, 2011.
- [13] Y. Li, D. D. E. Long, and E. L. Miller, "Understanding data survivability in archival storage systems," 2012.
- [14] L. Pamies-Juarez, P. García-López, M. Sánchez-Artigas, and B. Herrera, "Towards the design of optimal data redundancy schemes for heterogeneous cloud storage infrastructures," *Computer Networks*, vol. 55, no. 5, pp. 1100–1113, 2011.
- [15] J. Li, S. Yang, X. Wang, and B. Li, "Tree-structured data regeneration in distributed storage systems with regenerating codes," in *The 29th IEEE Intl. Conference on Computer Communications (INFOCOM)*, 2010.
- [16] F. Oggier and A. Datta, "Self-repairing homomorphic codes for distributed storage systems," in *The 30th IEEE Intl. Conference on Computer Communications (INFOCOM)*, 2011.
- [17] A.-M. Kermarrec, N. LeScouarnec, and G. Straub, "Repairing multiple failures with coordinated and adaptive regenerating codes," in *Intl. Symp.* on Network Coding (NetCod), 2011.
- [18] X. Li, M. Lillibridge, and M. Uysal, "Reliability analysis of deduplicated and erasure-coded storage," in *Proceedings of the Workshop on Hot Topics* in Measurement Modeling of Computer Systems (HotMetrics), 2010.
- [19] S. Acedański, S. Deb, M. Médard, and R. Koetter, "How good is random linear coding based distributed networked storage," in Workshop on Network Coding, Theory, and Applications (NetCod), 2005.
- [20] B. Shroeder and G. A. Gibson, "Disk failures in the real world: What does an mttf of 1,000,000 hours mean to you?" in *The 5th USENIX Conference* on File and Storage Technologies (FAST), 2007.
- [21] E. Pinheiro, W.-D. Weber, and L. A. Barroso, "Failure trends in a large disk drive population," in *The 5th USENIX Conference on File and Storage Technologies (FAST)*, 2007.
- [22] J. S. Plank, S. Simmerman, and C. D. Schuman, "Jerasure: A library in c/c++ facilitating erasure coding for storage applications," University of Tennessee, Tech. Rep. Technical Report CS-08-627, 2008.
- [23] J. S. Plank, J. Luo, C. D. Schuman, L. Xu, and Z. Wilcox-O'Hearn, "A performance evaluation and examination of open-source erasure coding libraries for storage," in *Proceedings of the 7th conference on File and* storage technologies (FAST), 2009.
- [24] A. Dimakis, V. Prabhakaran, and K. Ramchandran, "Decentralized erasure codes for distributed networked storage," *IEEE/ACM Transactions on Networking*, vol. 14, 2006.