THE IMPACT OF CONTAMINATED RR LYRAE/GLOBULAR CLUSTER PHOTOMETRY ON THE DISTANCE SCALE

D. Majaess¹, D. G. Turner¹, W. Gieren², D. J. Lane¹ ¹Saint Mary's University, Halifax, NS, Canada. ²Universidad de Concepción, Concepción, Chile. dmajaess@cygnus.smu.ca

ABSTRACT

RR Lyrae variables and the stellar constituents of globular clusters are employed to establish the cosmic distance scale and age of the universe. However, photometry for RR Lyrae variables in the globular clusters M3, M15, M54, M92, NGC2419, and NGC6441 exhibit a dependence on the clustercentric distance. For example, variables and stars positioned near the crowded high-surface brightness cores of the clusters may suffer from photometric contamination, which invariably affects a suite of inferred parameters (e.g., distance, color excess, absolute magnitude, etc.). The impetus for this study is to mitigate the propagation of systematic uncertainties by increasing awareness of the pernicious impact of contaminated and radial-dependent photometry.

Subject headings: globular clusters: general—stars: distances, Hertzsprung-Russell and C-M diagrams, variables: RR Lyrae—techniques: photometric

1. INTRODUCTION

Extragalactic photometry for classical Cepheids in M33, M81, M101, and M106 implies that at a fixed pulsation period the variables brighten (W_{VI_c}) with decreasing galactocentric distance (e.g., Kennicutt et al. 1998). A debate persists as to whether the trend is tied to a metallicity gradient, or arises from photometric contamination (Majaess 2010; Majaess et al. 2009, 2011b; Kudritzki et al. 2012, and references therein). The degeneracy exists because the surface brightness, density, and metal abundance (Andrievsky et al. 2004, their Fig. 3) all increase with decreasing galactocentric distance. A similar behavior is observed in photometric data for RR Lyrae variables in the globular cluster M15 (Majaess et al. 2011a), whereby distance moduli established for the variables likewise exhibit a radial dependence (Fig. 1). However, no linear metallicity gradient exists across the globular cluster, and thus the degeneracy plaguing the extragalactic Cepheids is absent. Consequently, observations of variables near the core of M15 suffer from photometric contamination (see also Yanny et al. 1994; Stetson et al. 2005). A dependence of the photometry on the clustercentric distance may complicate conclusions drawn from Bailey (periodamplitude) diagrams for globular clusters (Corwin et al. 2008; Smith et al. 2011, and see also Kunder et al. 2011 who describe the impact of the Blazhko effect on that diagram).

In this study, photometry for RR Lyrae variables in the globular clusters M3, M54, M92, NGC2419, NGC6441, and M15 are shown to exhibit a dependence on clustercentric distance (Figs. 1, 2). It follows that the color-magnitude diagrams are compromised (Fig. 3). Clustercentric photometry has a direct impact on the establishment of Galactic/extragalactic distances (e.g., brightness of the Horizontal Branch), the Hubble constant (H_0), the age of the universe, and cosmological models (e.g., $\sigma_w \sim 2 \times H_0$, Macri & Riess 2009).

2. ANALYSIS

2.1. RR LYRAE VARIABLES

Distance moduli for RR Lyrae variables may be inferred from a reddening-free Wesenheit function (W_{VI_c}) . Soszyński et al. (2003) cite the following VI_c Wesenheit function for LMC RR Lyrae (ab) variables:

$$W_{VI_c} = (-2.75 \pm 0.04) \log P + (17.217 \pm 0.008)$$

The empirical slope of the function is consistent with that predicted by models (Di Criscienzo et al. 2004). The distance modulus for each RR Lyrae variable was evaluated via:

$$m - M = 5 \log d - 5$$
$$W_{VI_c} - W_{VI_c,0} = 5 \log d - 5$$
$$V - R_{VI_c}(V - I_c) - \alpha \log P_0 - \beta = \mu_0$$
$$V - 2.55(V - I_c) + 2.73 \log P_0 - \beta = \mu_0$$
(1)

 $R_{VI_c} = 2.55$ is the ratio of total to selective extinction (Di Criscienzo et al. 2004; Fouqué et al. 2007, and references therein), α is the slope of the Wesenheit

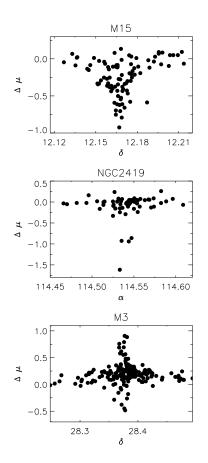


Fig. 1.— Relative distance moduli for RR Lyrae variables in M15, M3, and NGC2419 exhibit a positional dependence. The effect of photometric contamination becomes pronounced with decreasing clustercentric distance. The relative distance moduli were computed according to Eqn. (1).

function, and β is chosen to be arbitrary (relative distance). A mean of two estimates for the Wesenheit slope (LMC/IC4499) was adopted ($\alpha_{VI_c} = -2.73 \pm 0.03$). Only RR Lyrae variables sampled beyond the core of IC4499 were analyzed (Walker & Nemec 1996).

Relative distances were evaluated for RR Lyrae variables discovered in M15 (Corwin et al. 2008), M3 (Benkő et al. 2006), NGC2419 (Di Criscienzo et al. 2011), M92 (Kopacki 2001), M54 (Layden & Sarajedini 2000), and NGC6441 (Pritzl et al. 2003). The periods of RR Lyrae (c) variables pulsating in the first overtone were fundamentalized via $\log P_0 \sim \log P + 0.13$, where P_0 is the fundamental mode period. RA/DEC-distance diagrams were constructed for variables in M15, M3, and NGC2419 (Fig. 1). As expected the distances become particularly discrepant as the cluster core is approached. The stellar density and surface brightness increase markedly as a function of decreasing cluster-centric distance. For M15 and NGC2419 a similar trend is observed, namely that distances for stars near the

core appear underestimated. A significant fraction of the variables in M15 are contaminated, and numerous stars are likewise affected in M3. Four stars in NGC2419 appear particularly compromised (i.e., $\Delta \mu \leq -0.5$), and less-pronounced contamination persists to near the periphery. NGC2419 exhibits a low stellar density¹ relative to the other globular clusters analyzed, however, the density of stars per cubic arcminute is large since the cluster is distant ($d \sim 83$ kpc, §2.3).

Fig. 2 features parameters for RR Lyrae variables in M3, M92, M54, and NGC6441 plotted as a function of clustercentric distance. RR Lyrae variables in NGC6441 and M92 display an analogous trend to that noted for NGC2419 and M15. Stars near the core exhibit smaller distances than objects occupying the cluster periphery. Seven stars within $r \lesssim 0.5'$ (NGC6441) appear particularly contaminated (Fig. 2). NGC6441 is projected along a line of sight where the field density is high $(\ell, b \sim 354, -5^{\circ})$. RR Lyrae variables in M54 display a similar trend to those in M3, whereby the moduli and reddenings computed appear nearer and larger with increasing clustercentric distance, respectively. It is unclear whether effects associated with the edge of CCD detectors play a role. Thus photometric contamination is not the only source of concern that imposes a clustercentric dependence (further research is necessary). Stars in M3 located $r\gtrsim 3.5'$ appear closer than those near the core (Fig. 2). A period-reddening relation indicates the variables are redder than objects located near the core, which are anomalously blue (Fig. 2). The period-color relation does not account for the width of the instability strip, thus a symmetric distribution consisting of negative reddenings is expected for a population exhibiting $E(B-V) \sim 0$. However, deviations from symmetry are observed for stars $r \lesssim 1'$ (Fig. 2).

Table 1 highlights the difference between the distance computed using all RR Lyrae variables from those located near the periphery $(\bar{\mu}-\mu_r)$. The offset is largest for M15 ($\bar{\mu} - \mu_r \sim -0.25$) and smallest for M92. M3 exhibits a positive offset, and the average value for the five clusters featuring a negative offset is $\bar{\mu} - \mu_r \sim -0.1$. Admittedly, the differences evaluated are subjective and uncertain owing partly to the neglect of superposed trends (M54, Fig. 2), and an inability to overcome poor statistics and assess the extent of the compromised photometry (NGC6441, M92, Fig. 2). Nevertheless, the results imply a potential $\sim 10\%$ systematic uncertainty in age. The clustercentric dependence therefore hinders efforts to determine reliable parameters for RR Lyrae variables, and age estimates for the host clusters. The clusters and their RR Lyrae variable constituents are likewise employed to establish the distance scale, from which estimates of H_0 and the age of the universe stem. Globular clusters themselves set a crucial lower limit to the age

¹Globular Cluster Database, W. E. Harris, McMaster U.: http://physwww.mcmaster.ca/~harris/mwgc.dat

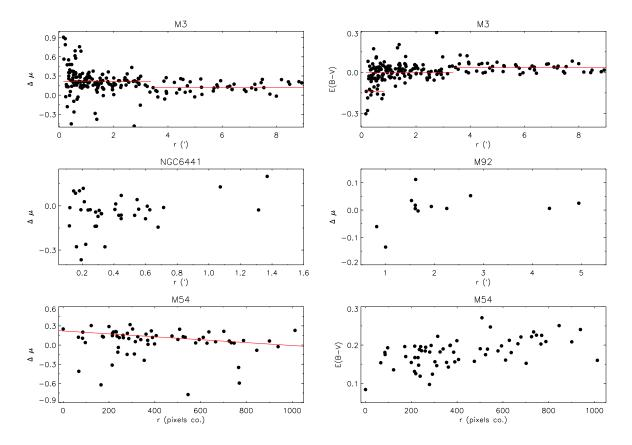


Fig. 2.— Relative distance moduli and reddenings for RR Lyrae variables in M3, NGC6441, M92, and M54 exhibit a dependence on clustercentric distance. Photometric contamination appears most pronounced near $r \sim 0'$. The relative distance moduli were computed according to Eqn. (1).

of the universe. All potential biases (regardless of their relative impact) must be assessed in the pursuit of precision cosmology.

2.2. GLOBULAR CLUSTER CMDS

Color-magnitude diagrams for globular clusters are used to determine their distance (e.g., horizontal branch, subdwarfs) and age (isochrone fitting). The radial dependencies noted for the RR Lyrae variables (Figs. 1, 2) promulgate into the color-magnitude diagrams. Colormagnitude diagrams are tabulated for M15 (Yanny et al. 1994), M2 (Lee & Carney 1999), M4 (Ibata et al. 1999; Mochejska et al. 2002), ω Cen (Rey et al. 2004), and NGC2808 (Fig. 3). Groups of stars sampling near the core and periphery of the clusters are overplotted. The severity of the contamination depends on the distance and stellar density (stars per cubic arcminute), dataprocessing software, and contribution to the seeing owing to the instrumentation (CCD, telescope, wavelength) and environment (e.g., ground or space-based observations), etc. (see also Yanny et al. 1994; Stetson et al. 2005). PSF photometry does not correct for multiple stars coincident well within the FWHM of the system. The clustercentric effects (Fig. 1, 2) impose a degeneracy which complicates the analysis of multiple populations and potential radial trends which are populationdependent (e.g., ω Cen), although for the latter mixing over such a large timescale and mass segregation likewise require consideration. The signatures of multiple populations may be mimicked by photometric contamination.

Photometry acquired for M13 from the Abbey Ridge Observatory (ARO²) confirms the trends observed in Fig. 3. For example, as expected photometry near the core is artificially brighter and less complete owing to the increased sky brightness. The ARO's comparatively small aperture telescope, in tandem with typically large local seeing, conspire to create a sizable FWHM (~ 2.5 - 3.0''). HST seeing is more than an order of magnitude smaller, and for that reason the ARO data were acquired to provide an empirical means to evaluate contamination effects directly. The trends observed are not unique to a given dataset cited, but may be present (to an extent) in most globular cluster photometry.

 $^{^2{\}rm The}$ ARO is a 0.3-m robotic optical facility used to detect supernovae and conduct variable star research (e.g., Lane & Gray 2005; Lane 2008).

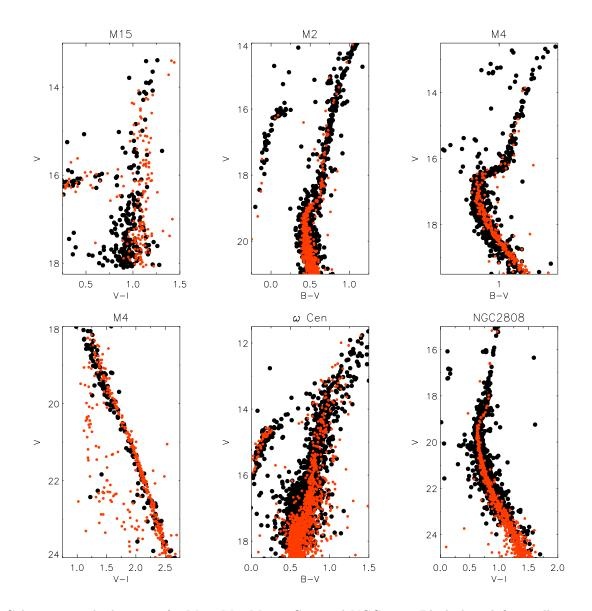


Fig. 3.— Color-magnitude diagrams for M15, M2, M4, ω Cen, and NGC2808. Black dots define stellar constituents closest to the cluster core, whereas red dots characterize a subset of stars beyond the core. The morphology displayed in the color-magnitude diagrams is sensitive to the clustercentric distance (see also discussion in Yanny et al. 1994; Stetson et al. 2005).

2.3. DISTANCE TO NGC2419

A distance to NGC2419 may be derived which is less sensitive to the trends highlighted in Fig. 1. Absolute distances may be secured by anchoring the Soszyński et al. (2003) RR Lyrae VI_c Wesenheit function to the LMC distance established by Majaess et al. $(2011a, \mu_{0,LMC} = 18.43 \pm 0.03)^3$:

$$W_{VI_c}(RRL, LMC) = (-2.75 \pm 0.04) \log P + (17.217 \pm 0.008)$$

$$W_{VI_c,0} = \alpha \log P_0 + \beta$$
$$W_{VI_c} - W_{VI_c,0} = 5 \log d - 5$$
$$(-2.75 \pm 0.04) \log P + (17.217 \pm 0.008) - (\alpha \log P_0 + \beta) = \mu_0$$

 β can be solved by re-arranging the aforementioned equation. The absolute Wesenheit function characterizing RR Lyrae variables is thus:

$$W_{VI_c,0} \simeq (-2.73 \pm 0.03) \log P_0 - (1.21 \pm 0.03)$$

Majaess et al. (2011a) derived the LMC distance via a universal Wesenheit template, which leverages the statistical weight of the entire variable star demographic to

 $^{^3\}mathrm{A}$ mean computed from $\sim 5\times 10^2$ LMC distance estimates tabulated in the NASA/IPAC Extragalactic Database of galaxy Distances (NED-D) supports that result (Steer & Madore 2011, see also Fig. 2 in Freedman & Madore 2010).

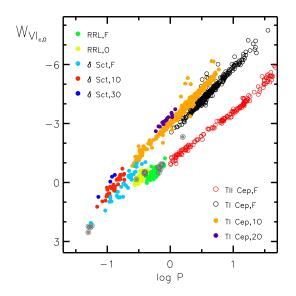


Fig. 4.— The universal Wesenheit template leverages the statistical weight of the entire variable star demographic to constrain distances and pulsation modes for target populations (e.g., NGC2419). SX Phe, RR Lyrae, and Type II Cepheid variables in NGC2419 which lie $r \gtrsim 2.5'$ are shown (gray dots).

establish precise (< 5%) distances. The template capitalizes upon HST (Benedict et al. 2007), VLBA, and HIP (van Leeuwen 2007) geometric distances for SX Phe, δ Scuti, RR Lyrae, Type II and classical Cepheid variables. Specifically, the template is anchored to 8 SX Phe and δ Sct variables (HIP, van Leeuwen 2007), 4 RR Lyrae variables (HIP and HST, Benedict et al. 2002; van Leeuwen 2007), 2 Type II Cepheids (HIP, van Leeuwen 2007), and 10 classical Cepheids (HST, Benedict et al. 2007). The template may be refined by employing new HST parallaxes for RZ Cep, XZ Cyg, SU Dra, UV Oct, VY Pyx, and κ Pav (Benedict et al. 2011). However, certain of the aforementioned stars lack reliable mean VI_c photometry, which is necessary for tabulating Wesenheit magnitudes. The desired observations are presently being acquired via facilities operated by the AAVSO (T. Krajci & A. Henden/BSM). Type II Cepheids detected in the less-crowded outer region of M106 (Macri et al. 2006; Majaess et al. 2009) were likewise incorporated into the Wesenheit template owing to the availability of a precise maser distance (Macri et al. 2006, and references therein). The Wesenheit approach obviates the need for uncertain reddening corrections, and thus the maser distance is used directly. Admittedly, the approach supersedes one of the authors (DM) prior first-order (vet ultimately incorrect) effort to unify variables of the instability strip in order to establish reliable distances (Majaess et al. 2011a, and references therein).

Equation 2 may be employed to establish the distance to NGC2419, however, a preferred approach is to simultaneously use the SX Phe, RR Lyrae, and Type II Cepheid variables discovered by Di Criscienzo et al. (2011). An advantage of the universal Wesenheit template is that known pulsation modes for RR Lyrae (ab) constituents may be employed to constrain that (potentially ambiguous) parameter for the SX Phe variables. The universal Wesenheit template is shown as Fig. 4. The template features Galactic (Majaess et al. 2011a, and references therein) and M106 data, in addition to LMC variables cataloged by OGLE (e.g., Udalski et al. 1999; Soszyński et al. 2008) which were incorporated into the template using the LMC distance derived by Majaess et al. (2011a). Designations for several variables tabulated in the OGLE survey are inconsistent with their Wesenheit magnitudes (e.g., overtone classical Cepheids on the fundamental mode ridge, etc.), yet these objects constitute the minority (see also the break between δ Scuti and overtone classical Cepheids).

To mitigate the effects of contaminated photometry stars $r \gtrsim 2.5'$ (subjective) from the core of NGC2419 were utilized to deduce the distance. Stars exhibiting anomalous Wesenheit positions were not included in the determination. The offset from the Wesenheit template implies $\mu_0 \gtrsim 19.56 \pm 0.05$ for NGC2419, which is consistent with estimates tabulated by Harris and Di Criscienzo et al. (2011). The distance is merely evaluated for illustrative purposes since the maximum extent of the contamination is unclear (Fig. 1). The analysis reveals that the Type II Cepheid (V18) is either contaminated, a binary system, anomalous, or not a cluster member (Fig. 4). The binary hypothesis is supported by the discovery of numerous binary classical and Type II Cepheids⁴ in the Galaxy and LMC (Evans 1991, 1992; Szabados 2003; Soszyński et al. 2008). The three SX Phe variables lie on the Wesenheit ridge tied to fundamental mode pulsators (Fig. 4). The stars are coincident with the absolute Wesenheit magnitude for the prototype of the class (SX Phe, see also Majaess et al. 2011a). SX Phe and other metal-poor population II δ Scutis lie toward the short-period extension of the Wesenheit ridge characterizing population I δ Scutis.

2.4. CONCLUSION

The analysis reaffirms that a (deleterious) clustercentric distance dependence exists in photometry associated with the globular clusters M15, M2, M3, M54, M92, NGC2419, NGC6441, ω Cen, M4, M13, and NGC2808 (Figs. 1, 2, 3). Distances inferred from RR Lyrae variables and cluster stars are aversely affected. The impact may be reduced by remaining cognisant of the trends exhibited in Figs. 1, 2, 3 (see also Yanny et al. 1994; Stetson et al. 2005). The principal impetus of the present work is to increase awareness concerning clustercentric photometry in order to mitigate the propagation of biases into research on RR Lyrae variables, and to serve as a catalyst for additional discussion and continued research. Photometric contamination, in harmony with the challenges of establishing precise, standardized, multi-epoch, multi-band photometry: are foremost among sources of uncertainty associated with the distance scale (see also Majaess 2010; Majaess et al. 2011b). Admittedly, the radial dependencies in the globular cluster photometry were partly overlooked by one of the authors (DM) previously (Majaess et al. 2011a, and references therein).

The conclusions do not mitigate the broader importance of the studies discussed. For example, the datasets contain sizable numbers of newly discovered variable stars (e.g., SX Phe, RR Lyrae, and Type II Cepheid variables, Clement et al. 2001; Samus et al. $2009).^{5}$ The pulsation periods determined place invaluable constraints on models since period-change is a proxy for stellar evolution (dR/dt). Such analyses have hitherto yielded seminal results for RR Lyrae and Cepheid variables (Lee & Carney 1999; Turner et al. 2006; Kunder et al. 2011; Jurcsik et al. 2012; Neilson et al. 2012).

ACKNOWLEDGEMENTS

DM is grateful to the following individuals and consortia whose efforts lie at the foundation of the research: OGLE (A. Udalski, I. Soszyński), H. Smith (RR Lyrae Stars), the Padova Globular Cluster Group, CDS, arXiv, and NASA ADS. WG is grateful for sup-port from the Chilean Center for Astrophysics FONDAP 15010003 and the BASAL Centro de Astrofísica y Tecnologias Afines (CATA) PFB-06/2007.

REFERENCES

- Andrievsky, S. M., Luck, R. E., Martin, P., & Lépine, J. R. D. 2004, A&A, 413, 159
- Benedict, G. F., McArthur, B. E., Fredrick, L. W., et al. 2002, AJ, 123, 473
- Benedict G. F. et al., 2007, AJ, 133, 1810
- Benedict, G. F., McArthur, B. E., Feast, M. W., et al. 2011, AJ, 142, 187
- Benkő, J. M., Bakos, G. Á., & Nuspl, J. 2006, MNRAS, 372, 1657 Clement, C. M., Muzzin, A., Dufton, Q., et al. 2001, AJ, 122, 2587 Corwin, T. M., Borissova, J., Stetson, P. B., et al. 2008, AJ, 135, 1459
- Di Criscienzo, M., Marconi, M., & Caputo, F. 2004, ApJ, 612, 1092
- Di Criscienzo, M., Greco, C., Ripepi, V., et al. 2011, AJ, 141, 81 Evans, N. R. 1991, ApJ, 372, 597

- Evans, N. R. 1992, ApJ, 389, 657 Freedman, W. L., & Madore, B. F. 2010, ARA&A, 48, 673
- Fouqué, P., Arriagada, P., Storm, J., et al. 2007, A&A, 476, 73
- Hartman, J. D., Kaluzny, J., Szentgyorgyi, A., & Stanek, K. Z. 2005, AJ, 129, 1596
- Ibata, R. A., Richer, H. B., Fahlman, G. G., et al. 1999, ApJS, 120, 265
- Jurcsik, J., Hajdu, G., Szeidl, B., et al. 2012, MNRAS, 419, 2173

Kennicutt, R. C., Jr., et al. 1998, ApJ, 498, 181

- Kopacki, G. 2001, A&A, 369, 862
- Kudritzki, R.-P., Urbaneja, M. A., Gazak, Z., et al. 2012, ApJ, 747,
- Kunder, A., Walker, A., Stetson, P. B., et al. 2011, AJ, 141, 15 Lane, D., & Gray, P. 2005, Central Bureau Electronic Telegrams, 224, 1
- Lane, D. J. 2008, JAAVSO, 36, 143

- Layden, A. C., & Sarajedini, A. 2000, AJ, 119, 1760 Lee, J.-W., & Carney, B. W. 1999, AJ, 117, 2868 Macri, L. M., Stanek, K. Z., Bersier, D., Greenhill, L. J., & Reid, M. J. $2006,\,{\rm ApJ},\,652,\,1133$
- Macri, L. M., & Riess, A. G. 2009, American Institute of Physics Conference Series, 1170, 23
- Majaess, D., Turner, D., & Lane, D. 2009, Acta Astronomica, 59, 403 Majaess, D. J. 2010, Acta Astronomica, 60, 121
- Majaess, D. J., Turner, D. G., Lane, D. J., Henden, A. A., & Krajci, T. 2011 (a), JAAVSO, 39, 122
- Majaess, D., Turner, D., & Gieren, W. 2011 (b), ApJ, 741, L36 Mochejska, B. J., Kaluzny, J., Thompson, I., & Pych, W. 2002, AJ,
- 124, 1486
- Neilson, H. R., Engle, S. G., Guinan, E., et al. 2012, ApJ, 745, L32 Pietrzyński, G., Thompson, I. B., Gieren, W., et al. 2012, Nature, 484,
- Pritzl, B. J., Smith, H. A., Stetson, P. B., et al. 2003, AJ, 126, 1381
- Prša, A., Guinan, E. F., Devinney, E. J., & Engle, S. G. 2008, A&A, 489, 1209
- Rey, S.-C., Lee, Y.-W., Ree, C. H., et al. 2004, AJ, 127, 958 Samus, N. N., Kazarovets, E. V., Pastukhova, E. N., Tsvetkova, T. M.,
- & Durlevich, O. V. 2009, PASP, 121, 1378 Smith, H. A., Catelan, M., & Kuehn, C. 2011, RR Lyrae Stars, Metal-Poor Stars, and the Galaxy, 17
- Sollima, A., Cacciari, C., Bellazzini, M., & Colucci, S. 2010, MNRAS, 406. 329
- Soszyński, I., Udalski, A., Szymanski, M., et al. 2003, Acta A, 53, 93 Soszyński, I., Udalski, A., Szymański, M. K., et al. 2008, Acta A, 58, 293
- Steer, Madore. В. 2011. NED-D: Master Α Redshift-Independent of Extragalactic Distance, List
- http://ned.ipac.caltech.edu/Library/Distances/
- Stetson, P. B., Catelan, M., & Smith, H. A. 2005, PASP, 117, 1325
- Szabados, L. 2003, Information Bulletin on Variable Stars, 5394, 1
- Turner, D. G., Abdel-Sabour Abdel-Latif, M., & Berdnikov, L. N. 2006, PASP, 118, 410
- Udalski, A., Soszynski, I., Szymanski, M., et al. 1999, Acta A, 49, 223 van Leeuwen, F. 2007, A&A, 474, 653
- Walker, A. R., & Nemec, J. M. 1996, AJ, 112, 2026
- Yanny, B., Guhathakurta, P., Bahcall, J. N., & Schneider, D. P. 1994, AJ, 107, 1745

⁴No bona fide binary RR Lyrae variables have been discovered/established in the LMC (Prša et al. 2008, see also Pietrzyński et al. 2012).

⁵http://www.astro.utoronto.ca/~cclement/read.html

This 2-column preprint was prepared with the AAS IATEX macros v5.2.

Cluster	$\bar{\mu} - \mu_r$
M15	-0.25:
NGC2419	-0.11:
M3	0.07:
M54	-0.08:
NGC6441	-0.08:
M92	-0.01:

TABLE 1Relative RR Lyrae Distances

 ${}^{1}\bar{\mu} - \mu_{\tau}$ defines the distance spread between the average computed using all RR Lyrae variables and only those near the periphery.